CAT-probing: A Metric-based Approach to Interpret How Pre-trained Models for Programming Language Attend Code Structure

Nuo Chen*, Qiushi Sun*, Renyu Zhu*, Xiang Li[†], Xuesong Lu, and Ming Gao School of Data Science and Engineering, East China Normal University, Shanghai, China {nuochen,qiushisun,renyuzhu}@stu.ecnu.edu.cn, {xiangli,xslu,mgao}@dase.ecnu.edu.cn

Abstract

Code pre-trained models (CodePTMs) have recently demonstrated significant success in code intelligence. To interpret these models, some probing methods have been applied. However, these methods fail to consider the inherent characteristics of codes. In this paper, to address the problem, we propose a novel probing method CAT-probing to quantitatively interpret how CodePTMs attend code structure. We first denoise the input code sequences based on the token types pre-defined by the compilers to filter those tokens whose attention scores are too small. After that, we define a new metric CAT-score to measure the commonality between the tokenlevel attention scores generated in CodePTMs and the pair-wise distances between corresponding AST nodes. The higher the CATscore, the stronger the ability of CodePTMs to capture code structure. We conduct extensive experiments to integrate CAT-probing with representative CodePTMs for different programming languages. Experimental results show the effectiveness of CAT-probing in CodePTM interpretation. Our codes and data are publicly available at https://github. com/nchen909/CodeAttention.

1 Introduction

In the era of "Big Code" (Allamanis et al., 2018), the programming platforms, such as *GitHub* and *Stack Overflow*, have generated massive open-source code data. With the assumption of "Software Naturalness" (Hindle et al., 2016), pre-trained models (Vaswani et al., 2017; Devlin et al., 2019; Liu et al., 2019) have been applied in the domain of code intelligence.

Existing code pre-trained models (CodePTMs) can be mainly divided into two categories: *structure-free* methods (Feng et al., 2020; Svy-

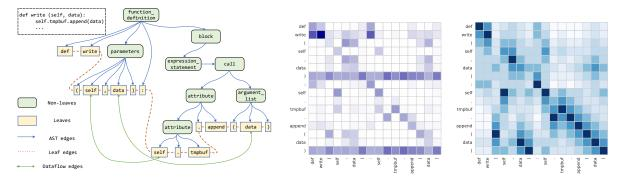
atkovskiy et al., 2020) and structure-based methods (Wang et al., 2021b; Niu et al., 2022b). The former only utilizes the information from raw code texts, while the latter employs code structures, such as data flow (Guo et al., 2021) and flattened AST¹ (Guo et al., 2022), to enhance the performance of pre-trained models. For more details, readers can refer to Niu et al. (2022a). Recently, there exist works that use probing techniques (Clark et al., 2019a; Vig and Belinkov, 2019; Zhang et al., 2021) to investigate what CodePTMs learn. For example, Karmakar and Robbes (2021) first probe into CodePTMs and construct four probing tasks to explain them. Troshin and Chirkova (2022) also define a series of novel diagnosing probing tasks about code syntactic structure. Further, Wan et al. (2022) conduct qualitative structural analyses to evaluate how CodePTMs interpret code structure. Despite the success, all these methods lack quantitative characterization on the degree of how well CodePTMs learn from code structure. Therefore, a research question arises: Can we develop a new probing way to evaluate how CodePTMs attend code structure quantitatively?

In this paper, we propose a metric-based probing method, namely, CAT-probing, to quantitatively evaluate how CodePTMs Attention scores relate to distances between AST nodes. First, to denoise the input code sequence in the original attention scores matrix, we classify the rows/cols by token types that are pre-defined by compilers, and then retain tokens whose types have the highest proportion scores to derive a filtered attention matrix (see Figure 1(b)). Meanwhile, inspired by the works (Wang et al., 2020; Zhu et al., 2022), we add edges to improve the connectivity of AST and calculate the distances between nodes corresponding to the selected tokens, which generates a distance matrix as shown in Figure 1(c). After that, we define CAT-score to measure the matching degree between the filtered

^{*}Equal contribution, authors are listed alphabetically.

[†]Corresponding author.

¹Abstract syntax tree.



- (a) A Python code snippet with its U-AST
- (b) The attention matrix (filtered) (c) The distance matrix (filtered)

Figure 1: Visualization on the U-AST structure, the attention matrix generated in the last layer of CodeBERT (Feng et al., 2020) and the distance matrix. (a) A Python code snippet with its corresponding U-AST. (b) Heatmaps of the averaged attention weights after attention matrix filtering. (c) Heatmaps of the pair-wise token distance in U-AST. In the heatmaps, the darker the color, the more salient the attention score, or the closer the nodes. In this toy example, only the token "." between "tmpbuf" and "append" is filtered. More visualization examples of filtering are given in Appendix D.

attention matrix and the distance matrix. Specifically, the point-wise elements of the two matrices are *matched* if both the two conditions are satisfied:
1) the attention score is larger than a threshold; 2) the distance value is smaller than a threshold. If only one condition is reached, the elements are *unmatched*. We calculate the CAT-score by the ratio of the number of matched elements to the summation of matched and unmatched elements. Finally, the CAT-score is used to interpret how CodePTMs attend code structure, where a higher score indicates that the model has learned more structural information.

Our main contributions can be summarized as follows:

- We propose a novel metric-based probing method CAT-probing to quantitatively interpret how CodePTMs attend code structure.
- We apply CAT-probing to several representative CodePTMs and perform extensive experiments to demonstrate the effectiveness of our method (See Section 4.3).
- We draw two fascinating observations from the empirical evaluation: 1) The token types that PTMs focus on vary with programming languages and are quite different from the general perceptions of human programmers (See Section 4.2). 2) The ability of CodePTMs to capture code structure dramatically differs with layers (See Section 4.4).

2 Code Background

2.1 Code Basics

Each code can be represented in two modals: the source code and the code structure (AST), as shown in Figure 1(a). In this paper, we use Tree-sitter ² to generate ASTs, where each token in the raw code is tagged with a unique type, such as "identifier", "return" and "=". Further, following these works (Wang et al., 2020; Zhu et al., 2022), we connect adjacent leaf nodes by adding data flow edges, which increases the connectivity of AST. The upgraded AST is named as U-AST.

2.2 Code Matrices

There are two types of code matrices: the attention matrix and the distance matrix. Specifically, the attention matrix denotes the attention score generated by the Transformer-based CodePTMs, while the distance matrix captures the distance between nodes in U-AST. We transform the original subtoken-level attention matrix into the token-level attention matrix by averaging the attention scores of subtokens in a token. For the distance matrix, we use the shortest-path length to compute the distance between the leaf nodes of U-AST. Our attention matrix and distance matrix are shown in Figure 1(b) and Figure 1(c), respectively.

²github.com/tree-sitter

3 CAT-probing

3.1 Code Matrices Filtering

As pointed out in (Zhou et al., 2021), the attention scores in the attention matrix follow a long tail distribution, which means that the majority of attention scores are very small. To address the problem, we propose a simple but effective algorithm based on code token types to remove the small values in the attention matrix. For space limitation, we summarize the pseudocodes of the algorithm in Appendix Alg.1. We only keep the rows/cols corresponding to frequent token types in the original attention matrix and distance matrix to generate the selected attention matrix and distance matrix.

3.2 CAT-score Calculation

After the two code matrices are filtered, we define a metric called CAT-score, to measure the commonality between the filtered attention matrix **A** and the distance matrix **D**. Formally, the CAT-score is formulated as:

$$\text{CAT-score} = \frac{\sum_{C} \sum_{i=1}^{n} \sum_{j=1}^{n} \mathbb{1}_{\mathbf{A}_{ij} > \theta_A \text{ and } \mathbf{D}_{ij} < \theta_D}}{\sum_{C} \sum_{i=1}^{n} \sum_{j=1}^{n} \mathbb{1}_{\mathbf{A}_{ij} > \theta_A \text{ or } \mathbf{D}_{ij} < \theta_D}}$$
(1)

where C is the number of code samples, n is the length of \mathbf{A} or \mathbf{D} , $\mathbb{1}$ is the indicator function, θ_A and θ_D denotes the thresholds to filter matrix \mathbf{A} and \mathbf{D} , respectively. Specifically, we calculate the CAT-score of the last layer in CodePTMs. The larger the CAT-score, the stronger the ability of CodePTMs to attend code structure.

4 Evaluation

4.1 Experimental Setup

Task We evaluate the efficacy of CAT-probing on code summarization, which is one of the most challenging downstream tasks for code representation. This task aims to generate a natural language (NL) comment for a given code snippet, using smoothed BLEU-4 scores (Lin and Och, 2004) as the metric.

Datasets We use the code summarization dataset from CodeXGLUE (Lu et al., 2021) to evaluate the effectiveness of our methods on four programming languages (short as PLs), which are JavaScript, Go, Python and Java. For each programming language, we randomly select C=3,000 examples from the training set for probing.

Pre-trained models We select four models, including one PTM, namely RoBERTa (Liu et al., 2019), and three RoBERTa-based CodePTMs, which are CodeBERT (Feng et al., 2020), Graph-CodeBERT (Guo et al., 2021), and UniX-coder (Guo et al., 2022). All these PTMs are composed of 12 layers of Transformer with 12 attention heads. We conduct layer-wise probing on these models, where the layer attention score is defined as the average of 12 heads' attention scores in each layer. The comparison of these models is introduced in Appendix B. And the details of the experimental implementation are given in Appendix C.

In the experiments, we aim to answer the three research questions in the following:

- **RQ1**(**Frequent Token Types**): What kind of language-specific frequent token types do these CodePTMs pay attention to?
- RQ2(CAT-probing Effectiveness): Is CATprobing an effective method to evaluate how CodePTMs attend code structure?
- **RQ3(Layer-wise CAT-score**): How does the CAT-score change with layers?

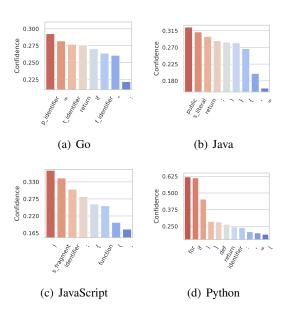


Figure 2: Visualization of the frequent token types on four programming languages.

4.2 Frequent Token Types

Figure 2(a)-(d) demonstrates the language-specific frequent token types for four PLs, respectively. From this figure, we see that: 1) Each PL has its language-specific frequent token types and

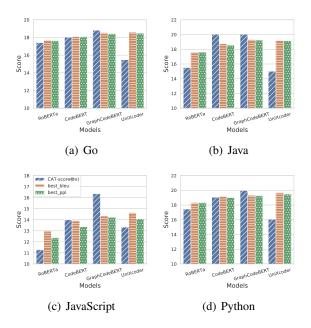


Figure 3: Comparisons between the CAT-score and the performance on code summarization task.

these types are quite different. For example, the Top-3 frequent token types for Java are "public", "s_literal" and "return", while Python are "for", "if", ")". 2) There is a significant gap between the frequent token types that CodePTMs focus on and the general perceptions of human programmers. For instance, CodePTMs assigned more attention to code tokens such as brackets. 3) Attention distribution on Python code snippets significantly differs from others. This is caused by Python having lesser token types than other PLs; thus, the models are more likely to concentrate on a few token types.

4.3 CAT-probing Effectiveness

To verify the effectiveness of CAT-probing, we compare the CAT-scores with the models' performance on the test set (using both best-bleu and best-ppl checkpoints). The comparison among different PLs is demonstrated in Figure 3. We found strong concordance between the CAT-score and the performance of encoder-only models, including RoBERTa, CodeBERT, and GraphCodeBERT. This demonstrates the effectiveness of our approach in bridging CodePTMs and code structure. Also, this result (GraphCodeBERT > CodeBERT > RoBERTa) suggests that for PTMs, the more code features are considered in the input and pre-training tasks, the better structural information is learned.

In addition, we observe that UniXcoder has com-

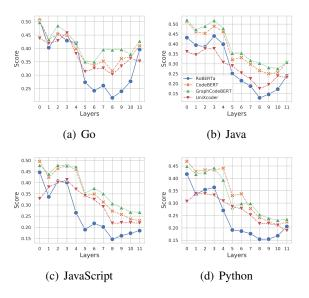


Figure 4: Layer-wise CAT-score results.

pletely different outcomes from the other three CodePTMs. This phenomenon is caused by UniX-coder utilizing three modes in the pre-training stage (encoder-only, decoder-only, and encoder-decoder). This leads to a very different distribution of learned attention and thus different results in the CAT-score.

4.4 Layer-wise CAT-score

We end this section with a study on layer-wise CATscores. Figure 4 gives the results of the CAT-score on all the layers of PTMs. From these results, we observe that: 1) The CAT-score decreases in general when the number of layers increases on all the models and PLs. This is because attention scores gradually focus on some special tokens, reducing the number of matching elements. 2) The relative magnitude relationship (GraphCodeBERT > Code-BERT > RoBERTa) between CAT-score is almost determined on all the layers and PLs, which indicates the effectiveness of CAT-score to recognize the ability of CodePTMs in capturing code structure. 3) In the middle layers (4-8), all the results of CAT-score change drastically, which indicates the middle layers of CodePTMs may play an important role in transferring general structural knowledge into task-related structural knowledge. 4) In the last layers (9-11), CAT-scores gradually converge, i.e., the models learn the task-specific structural knowledge, which explains why we use the score at the last layer in CAT-probing.

5 Conclusion

In this paper, we proposed a novel probing method named CAT-probing to explain how CodePTMs attend code structure. We first denoised the input code sequences based on the token types predefined by the compilers to filter those tokens whose attention scores are too small. After that, we defined a new metric CAT-score to measure the commonality between the token-level attention scores generated in CodePTMs and the pairwise distances between corresponding AST nodes. Experiments on multiple programming languages demonstrated the effectiveness of our method.

6 Limitations

The major limitation of our work is that the adopted probing approaches mainly focus on encoder-only CodePTMs, which could be just one aspect of the inner workings of CodePTMs. In our future work, we will explore more models with encoder-decoder architecture, like CodeT5 (Wang et al., 2021b) and PLBART (Ahmad et al., 2021), and decoder-only networks like GPT-C (Svyatkovskiy et al., 2020).

Acknowledgement

This work has been supported by the National Natural Science Foundation of China under Grant No. U1911203, the National Natural Science Foundation of China under Grant No. 62277017, Alibaba Group through the Alibaba Innovation Research Program, and the National Natural Science Foundation of China under Grant No. 61877018, The Research Project of Shanghai Science and Technology Commission (20dz2260300) and The Fundamental Research Funds for the Central Universities. And the authors would like to thank all the anonymous reviewers for their constructive and insightful comments on this paper.

References

- Wasi Ahmad, Saikat Chakraborty, Baishakhi Ray, and Kai-Wei Chang. 2021. Unified pre-training for program understanding and generation. In *Proceedings* of the 2021 Conference of the North American Chapter of the Association for Computational Linguistics: Human Language Technologies, pages 2655–2668, Online. Association for Computational Linguistics.
- Miltiadis Allamanis, Earl T Barr, Premkumar Devanbu, and Charles Sutton. 2018. A survey of machine learning for big code and naturalness. *ACM Computing Surveys (CSUR)*, 51(4):81.

- Kevin Clark, Urvashi Khandelwal, Omer Levy, and Christopher D. Manning. 2019a. What does BERT look at? an analysis of BERT's attention. In *Proceedings of the 2019 ACL Workshop BlackboxNLP: Analyzing and Interpreting Neural Networks for NLP*, pages 276–286, Florence, Italy. Association for Computational Linguistics.
- Kevin Clark, Urvashi Khandelwal, Omer Levy, and Christopher D Manning. 2019b. What does bert look at? an analysis of bert's attention. In *Proceedings of the 2019 ACL Workshop BlackboxNLP: Analyzing and Interpreting Neural Networks for NLP*, pages 276–286.
- Jacob Devlin, Ming-Wei Chang, Kenton Lee, and Kristina Toutanova. 2019. BERT: Pre-training of deep bidirectional transformers for language understanding. In Proceedings of the 2019 Conference of the North American Chapter of the Association for Computational Linguistics: Human Language Technologies, Volume 1 (Long and Short Papers), pages 4171–4186, Minneapolis, Minnesota. Association for Computational Linguistics.
- Zhangyin Feng, Daya Guo, Duyu Tang, Nan Duan, Xiaocheng Feng, Ming Gong, Linjun Shou, Bing Qin, Ting Liu, Daxin Jiang, and Ming Zhou. 2020. Code-BERT: A pre-trained model for programming and natural languages. In *Findings of the Association for Computational Linguistics: EMNLP 2020*, pages 1536–1547, Online. Association for Computational Linguistics.
- Daya Guo, Shuai Lu, Nan Duan, Yanlin Wang, Ming Zhou, and Jian Yin. 2022. UniXcoder: Unified cross-modal pre-training for code representation. In *Proceedings of the 60th Annual Meeting of the Association for Computational Linguistics (Volume 1: Long Papers)*, pages 7212–7225, Dublin, Ireland. Association for Computational Linguistics.
- Daya Guo, Shuo Ren, Shuai Lu, Zhangyin Feng, Duyu Tang, Shujie LIU, Long Zhou, Nan Duan, Alexey Svyatkovskiy, Shengyu Fu, Michele Tufano, Shao Kun Deng, Colin Clement, Dawn Drain, Neel Sundaresan, Jian Yin, Daxin Jiang, and Ming Zhou. 2021. GraphCodeBERT: Pre-training code representations with data flow. In *International Conference on Learning Representations*.
- Abram Hindle, Earl T. Barr, Mark Gabel, Zhendong Su, and Premkumar T. Devanbu. 2016. On the naturalness of software. *Commun. ACM*, 59(5):122–131.
- Hamel Husain, Ho-Hsiang Wu, Tiferet Gazit, Miltiadis Allamanis, and Marc Brockschmidt. 2019. Codesearchnet challenge: Evaluating the state of semantic code search. *CoRR*, abs/1909.09436.
- Aditya Kanade, Petros Maniatis, Gogul Balakrishnan, and Kensen Shi. 2020. Learning and evaluating contextual embedding of source code. In *Proceedings of the 37th International Conference on Machine Learning, ICML 2020, 13-18 July 2020, Vir-*

- tual Event, volume 119 of Proceedings of Machine Learning Research, pages 5110–5121. PMLR.
- Anjan Karmakar and Romain Robbes. 2021. What do pre-trained code models know about code? In 2021 36th IEEE/ACM International Conference on Automated Software Engineering (ASE), pages 1332–1336. IEEE.
- Taeuk Kim, Jihun Choi, Daniel Edmiston, and Sang goo Lee. 2020. Are pre-trained language models aware of phrases? simple but strong baselines for grammar induction. In *International Conference on Learning Representations*.
- Chin-Yew Lin and Franz Josef Och. 2004. ORANGE: a method for evaluating automatic evaluation metrics for machine translation. In *COLING 2004: Proceedings of the 20th International Conference on Computational Linguistics*, pages 501–507, Geneva, Switzerland. COLING.
- Yinhan Liu, Myle Ott, Naman Goyal, Jingfei Du, Mandar Joshi, Danqi Chen, Omer Levy, Mike Lewis, Luke Zettlemoyer, and Veselin Stoyanov. 2019. Roberta: A robustly optimized bert pretraining approach. *arXiv preprint arXiv:1907.11692*.
- Shuai Lu, Daya Guo, Shuo Ren, Junjie Huang, Alexey Svyatkovskiy, Ambrosio Blanco, Colin B. Clement, Dawn Drain, Daxin Jiang, Duyu Tang, Ge Li, Lidong Zhou, Linjun Shou, Long Zhou, Michele Tufano, Ming Gong, Ming Zhou, Nan Duan, Neel Sundaresan, Shao Kun Deng, Shengyu Fu, and Shujie Liu. 2021. Codexglue: A machine learning benchmark dataset for code understanding and generation. *CoRR*, abs/2102.04664.
- Changan Niu, Chuanyi Li, Bin Luo, and Vincent Ng. 2022a. Deep learning meets software engineering: A survey on pre-trained models of source code. *CoRR*, abs/2205.11739.
- Changan Niu, Chuanyi Li, Vincent Ng, Jidong Ge, Liguo Huang, and Bin Luo. 2022b. Spt-code: Sequence-to-sequence pre-training for learning the representation of source code. *arXiv preprint arXiv:2201.01549*.
- Ankita Nandkishor Sontakke, Manasi Patwardhan, Lovekesh Vig, Raveendra Kumar Medicherla, Ravindra Naik, and Gautam Shroff. 2022. Code summarization: Do transformers really understand code? In *Deep Learning for Code Workshop*.
- Alexey Svyatkovskiy, Shao Kun Deng, Shengyu Fu, and Neel Sundaresan. 2020. Intellicode compose: code generation using transformer. Proceedings of the 28th ACM Joint Meeting on European Software Engineering Conference and Symposium on the Foundations of Software Engineering.
- Sergey Troshin and Nadezhda Chirkova. 2022. Probing pretrained models of source code. *arXiv* preprint *arXiv*:2202.08975.

- Ashish Vaswani, Noam Shazeer, Niki Parmar, Jakob Uszkoreit, Llion Jones, Aidan N Gomez, Łukasz Kaiser, and Illia Polosukhin. 2017. Attention is all you need. In *Advances in neural information processing systems*, pages 5998–6008.
- Jesse Vig and Yonatan Belinkov. 2019. Analyzing the structure of attention in a transformer language model. In *Proceedings of the 2019 ACL Workshop BlackboxNLP: Analyzing and Interpreting Neural Networks for NLP*, pages 63–76, Florence, Italy. Association for Computational Linguistics.
- Yao Wan, Wei Zhao, Hongyu Zhang, Yulei Sui, Guandong Xu, and Hai Jin. 2022. What do they capture? A structural analysis of pre-trained language models for source code. *CoRR*, abs/2202.06840.
- Wenhan Wang, Ge Li, Bo Ma, Xin Xia, and Zhi Jin. 2020. Detecting code clones with graph neural network and flow-augmented abstract syntax tree. In 2020 IEEE 27th International Conference on Software Analysis, Evolution and Reengineering (SANER), pages 261–271.
- Xin Wang, Yasheng Wang, Fei Mi, Pingyi Zhou, Yao Wan, Xiao Liu, Li Li, Hao Wu, Jin Liu, and Xin Jiang. 2021a. Syncobert: Syntax-guided multimodal contrastive pre-training for code representation. *arXiv* preprint arXiv:2108.04556.
- Yanlin Wang and Hui Li. 2021. Code completion by modeling flattened abstract syntax trees as graphs. In *Proceedings of the AAAI Conference on Artificial Intelligence*, volume 35, pages 14015–14023.
- Yue Wang, Weishi Wang, Shafiq Joty, and Steven C.H. Hoi. 2021b. CodeT5: Identifier-aware unified pre-trained encoder-decoder models for code understanding and generation. In *Proceedings of the 2021 Conference on Empirical Methods in Natural Language Processing*, pages 8696–8708, Online and Punta Cana, Dominican Republic. Association for Computational Linguistics.
- Sheng Zhang, Xin Zhang, Weiming Zhang, and Anders Søgaard. 2021. Sociolectal analysis of pretrained language models. In *Proceedings of the 2021 Conference on Empirical Methods in Natural Language Processing*, pages 4581–4588, Online and Punta Cana, Dominican Republic. Association for Computational Linguistics.
- Haoyi Zhou, Shanghang Zhang, Jieqi Peng, Shuai Zhang, Jianxin Li, Hui Xiong, and Wancai Zhang.
 2021. Informer: Beyond efficient transformer for long sequence time-series forecasting. In *Proceedings of the AAAI Conference on Artificial Intelligence*, volume 35, pages 11106–11115.
- Renyu Zhu, Lei Yuan, Xiang Li, Ming Gao, and Wenyuan Cai. 2022. A neural network architecture for program understanding inspired by human behaviors. In *Proceedings of the 60th Annual Meeting of the Association for Computational Linguistics*

(Volume 1: Long Papers), pages 5142–5153, Dublin, Ireland. Association for Computational Linguistics.

Daniel Zügner, Tobias Kirschstein, Michele Catasta, Jure Leskovec, and Stephan Günnemann. 2021. Language-agnostic representation learning of source code from structure and context. In 9th International Conference on Learning Representations, ICLR 2021, Virtual Event, Austria, May 3-7, 2021. OpenReview.net.

A Frequent Token Types Filtering Algorithm

Algorithm 1 describes the procedure to generate frequent token types.

B Comparison of CodePTMs

Table 2 gives the comparison of the PTMs used in our experiments from three perspectives: the inputs of the model, the pre-training task, and the training mode.

C Experimental Implementation

We keep the same hyperparameter setting for all CodePTMs. The detailed hyperparameters are given in Table 1.

Our codes are implemented based on PyTorch. All the experiments were conducted on a Linux server with two interconnected NVIDIA-V100 GPUs.

Hyperparameter	value	
Batch Size	48	
Learning Rate	5e-5	
Weight Decay	0.0	
Epsilon	1e-8	
Epochs	15	
Max Source Length	256	
$ heta_A$	third quartile of values in A	
$ heta_D$	first quartile of values in D	

Table 1: Hyperparameters for CAT-probing

D Case Study

In addition to the example visualized in Figure 1, we have carried out three new examples to show the effectiveness of the filtering strategy in Section 3.1, The visualizations are shown in Table 3.

Algorithm 1 Frequent Token Type Selection

```
Input: Language lang
Output: Frequent token type list type_list
 1: rank = len(token types) * [0]
                                                                   ▶ Initialize rank for each token type
 2: for t in token types do
       for m in CodePTM models do
 3:
 4:
           confidence[t,m] = 0
           for c in code cases do
 5:
               att = get_att(m, lang, c)
                                                                                 6:
               mask\_theta = is\_gt\_theta(att)
                                                    \triangleright Set att position greater than \theta_A to 1, otherwise 0
 7:
                                                           \triangleright Set att position is type t to 1, otherwise 0
 8:
               mask\_type = is\_type\_t(att)
              part = sum_mat(mask_theta\&mask_type)
                                                                      ⊳ Sum all elements of the matrix
 9:
10:
               overall = sum\_mat(mask\_type)
               confidence[t,m] \leftarrow confidence[t,m] + part / overall
                                                                                11:
           end for
12:
           confidence[t,m] \leftarrow confidence[t,m] / len(c)
13:
                                                                                 14:
           rank[t] \leftarrow rank[t] + get\_rank(confidence, m)
                                                         \triangleright Rank confidence for m, and sum rank for t
15:
       end for
16: end for
Return: token type list includes those t with rank[t]<40
```

Models	Inputs	Pre-training Tasks	Training Mode
RoBERTa	Natural Language (NL)	Masked Language Modeling (MLM)	Encoder-only
CodeBERT	NL-PL Pairs	MLM+Replaced Token Detection (RTD)	Encoder-only
GraphCodeBERT	NL-PL Pairs & AST	MLM+Edge Prediction+Node Alignment	Encoder-only
UniXcoder	NL-PL Pairs & Flattened AST	MLM ULM (Unidirectional Language Modeling) Denoising Objective (DNS)	Encoder & Decoder & Encoder-decoder

Table 2: The comparison of different language models mentioned in this paper.




Table 3: Heatmaps of the averaged attention weights in the last layer before and after using token selection, including Go, Java, and JavaScript code snippets (from top to bottom).