LEARNING TO DECOMPOSE VISUAL FEATURES WITH LATENT TEXTUAL PROMPTS

Feng Wang¹, Manling Li², Xudong Lin³, Hairong Lv¹, Alexander G. Schwing² & Heng Ji²
¹Tsinghua University
²University of Illinois at Urbana-Champaign
³Columbia University

ABSTRACT

Recent advances in pre-training vision-language models like CLIP (Radford et al., 2021) have shown great potential in learning transferable visual representations. Nonetheless, for downstream inference, CLIP-like models suffer from either 1) degraded accuracy and robustness in the case of inaccurate text descriptions during retrieval-based inference (the challenge for zero-shot protocol); or 2) breaking the well-established vision-language alignment (the challenge for linear probing). To address them, we propose **Decomposed Feature Prompting (DeFo)**. DeFo leverages a flexible number of learnable embeddings as textual input while maintaining the vision-language dual-model architecture, which enables the model to learn decomposed visual features with the help of feature-level textual prompts. We further use an additional linear layer to perform classification, allowing a scalable size of language inputs. Our empirical study shows DeFo's significance in improving the vision-language models. For example, DeFo obtains 73.2% test accuracy on ImageNet with a ResNet-50 backbone without tuning any pretrained weights of both the vision and language encoder, outperforming zero-shot CLIP by a large margin of 15.0%, and outperforming state-of-the-art vision-language prompt tuning method by 7.6%.

1 Introduction

Language-guided visual pretraining has gained a lot of attention and shows great promise in learning transferable image representations. By establishing a connection between images and natural language, recent vision-language models are able to turn visual inference over a restricted number of classes into zero-shot open-vocabulary inference (Radford et al., 2021; Jia et al., 2021; Pham et al., 2021).

One of the recent successes for zero-shot inference is the contrastive language-image pretraining (CLIP) model (Radford et al., 2021). It uses 400 million image-text pairs to learn an alignment between visual and textual representations obtained from a vision encoder and a language encoder respectively. In downstream applications, CLIP-like models (Radford et al., 2021; Jia et al., 2021; Pham et al., 2021) then perform zero-shot inference by **hard-target retrieval**, i.e., they directly compute the distance between a vectorial image representation obtained from the vision encoder, and representations of text prompts (e.g., "a photo of an airplane" or "a photo of an automobile") obtained from the language encoder, while the target class (e.g., "airplane" or "automobile") corresponding to the text prompt with the smallest distance to the vector representing the image constitutes the zero-shot inference result. When annotations are given, simple linear probing (i.e., removing the language encoder, fine-tuning of the vision encoder and training of a classifier on top of the vision encoder) further improves the results (Radford et al., 2021). Moreover, context optimization (CoOp) (Zhou et al., 2021) replaces the hand-crafted prefix or suffix (e.g., "a photo of a") of the text prompts by trainable embedding vectors.

However, the zero-shot CLIP and CoOp infer using hard textual targets, i.e., the class names, which results in two main challenges. First, class names in text prompts (e.g., "airplane" or "automobile"), as used in zero-shot CLIP and CoOp inference, do not permit to accurately summarize the semantic information of an image. Therefore, it makes inference very sensitive to the words chosen for class names. We refer to this challenge as **expressive sensitivity**. Empirically, this challenge causes zero-shot CLIP and CoOp to struggle to achieve as competitive results as linear probing with the

same image encoder when downstream training data is available (e.g., 58.2% accuracy vs. 72.3% on ImageNet (Deng et al., 2009)). Moreover, this sensitivity can be observed by modifying class names. Fore example, for zero-shot inference on CIFAR-10 (Krizhevsky et al., 2009), CLIP obtains an accuracy of 63.7% when the original class names are used. Notably, simply replacing or extending the class names with suitable synonyms¹ (e.g., "plane" and "car" rather than "airplane" and "automobile") can improve accuracy to 79.6%, which highlights the challenge of expressive sensitivity.

Second, despite the fact that hundreds of millions of pretraining samples cover a large number of concepts that can possibly appear in downstream datasets, zero-shot inference continues to struggle to recognize rare objects. We refer to this as the **conceptual sensitivity**. For example, zero-shot CLIP is only 38.5% accurate when classifying EuroSAT satellite images (Helber et al., 2019), which is much lower than the result of a supervised ResNet-50 (He et al., 2016) encoder (93.4%). Also, zero-shot CLIP with a ResNet-50 encoder achieves less than 90% accuracy on MNIST (LeCun, 1998), which can even be outperformed by a simple logistic regression model. While linear probing is a straightforward way to improve results, removing of the language encoder breaks the vision-language alignment that is learned from the pretraining data, and therefore degrades few-shot and transfer learning performance.

In this paper, we propose $\underline{\mathbf{De}}$ composed $\underline{\mathbf{F}}$ eature Prompting (DeFo), which turns the hard-target-retrieval paradigm of CLIP and CoOp into dual-model feature prompting. Specifically, DeFo 1) provides to the language encoder with a flexible set of learnable embedding sequences which are independent of the hard semantic targets; and 2) performs classification by tuning an additional layer to allow a scalable number of prompts. As a result, DeFo does not rely on the textual representations of class names being classification targets, which addresses the issues of **expressive sensitivity** and **conceptual sensitivity**. Meanwhile, DeFo maintains the dual-model architecture, which enables the model to leverage the language information, so that few-shot and transfer learning performance can be boosted.

DeFo results show the significance of addressing the sensitivity challenges of CLIP-like models. For example, with a ResNet-50 backbone, DeFo achieves 73.2% test accuracy on ImageNet without modifying any pretrained weight of the image and text encoders, outperforming vanilla CLIP by a large margin of 15.0% and outperforming CoOp by 7.6%. In a variety of visual contexts, DeFo attains an average accuracy of 79.9% over 11 image classification benchmarks, which is 21.0% higher than that of zero-shot CLIP and 6.2% higher than CoOp.

2 RELATED WORK

Pretraining-finetuning has long been a dominant paradigm of transfer learning in machine learning, computer vision, and natural language processing. Generally, pretraining a vision encoder by generative objectives (Bao et al., 2021; He et al., 2022) or discriminative objectives (He et al., 2020; Chen et al., 2020; Grill et al., 2020; Caron et al., 2021) at the scale of one to ten million images (Deng et al., 2009) is sufficient to yield good visual representations and strong predictive performance in downstream visual tasks. However, without the supervision from other modalities, such pretrained models require task-specific finetuning (Bao et al., 2021; He et al., 2022; O Pinheiro et al., 2020; Wang et al., 2022) or linear probing He et al. (2020); Chen et al. (2020) for reasonably domain-adapted predictions.

The contrastive language-image pretraining (CLIP) (Radford et al., 2021) method instead jointly pretrains a vision encoder and a language encoder on 400 million curated image-text pairs, with a contrastive objective (Gutmann & Hyvärinen, 2010) that encourages to match the visual and textual representations. In downstream applications, CLIP achieves competitive results in a series of vision or vision-language tasks such as image classification (Zhou et al., 2021; Gao et al., 2021), visual dense prediction (Rao et al., 2022), video-text retrieval (Luo et al., 2021), image manipulation (Patashnik et al., 2021), as well as vision-language event extraction (Li et al., 2022).

Following the success of CLIP, the ALIGN (Jia et al., 2021) model leverages a noisy dataset of 1.8 billion image-text pairs to scale up vision-language representation learning, and the BASIC (Pham et al., 2021) model further scales up this approach in terms of data and model size. Based on

¹We use WordNet (Fellbaum, 2010) to find synonyms.

the success of CLIP-like vision-language pretraining, a series of follow-up inference approaches are proposed to improve classification results. For example, Zhou et al. (2021) propose CoOp to learn context information in downstream datasets, and Gao et al. (2021) propose CLIP-Adapter to learn domain-adaptation for vision-language models. Further, Zhou et al. (2022) propose an enhanced approach for CoOp to generalize the vision-language representations. Despite the progress these methods (Zhou et al., 2021; Gao et al., 2021; Zhou et al., 2022) have achieved in downstream predictive performance, they do not change the CLIP's inference paradigm of retrieving class names so the challenge of the expressive sensitivity and conceptual sensitivity remains.

3 METHODOLOGY

As shown in Figure 1, our DeFo follows the dual-model architecture of CLIP, i.e., we use a vision encoder and a language encoder which map the visual inputs and textual inputs into the same latent space. However, in DeFo, the language encoder plays a different role from that in the zeroshot CLIP. Specifically, CLIP directly constructs hard targets for classification by feeding the language encoder with k textual queries (e.g., "a photo of cat", "a photo of dog", ...), where k is the number of classes and each query corresponds to a specific one. As explained in Section 1, this inference protocol leads to expressive sensitivity and conceptual sensitivity challenges which incurs degradation of accuracy and robustness.

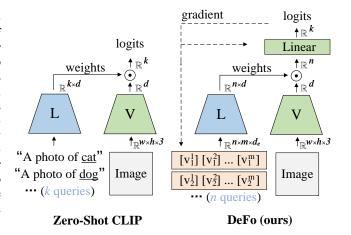


Figure 1: An architectural comparison between our DeFo and CLIP. "V" and "L" denotes vision and language encoder respectively and their weights are fixed. DeFo leverages sequences of trainable embedding vectors ($[\mathbf{v}_i^j]$) as textual input and maps decomposed visual features by a linear layer.

In contrast, in DeFo, we change the existing paradigm of hard-target retrieval while maintaining the vision-language encoder architecture to learn decomposed visual features. Specifically, DeFo aims to utilize the language encoder to construct a projection matrix that maps the visual features from the d-dimensional CLIP latent space to a new n-dimensional feature space. To this end, we feed the language encoder with n trainable text queries and then perform classification by an additional linear layer. By jointly tuning both the text queries and the classification layer, DeFo is able to learn textual prompts of detailed visual features and a robust feature mapping for classification.

Overall, DeFo has two main benefits compared to CLIP-like models. First, compared with hard-target-based inference protocols such as the zero-shot CLIP and CoOp (Zhou et al., 2021), DeFo removes the expressive and conceptual sensitivity challenges which significantly improves accuracy and robustness of downstream performance (see Table 1 and 4). Next, compared with linear probing which discards textual information, the optimization of the projection matrix in DeFo is bounded by the text encoder which results in the need for much fewer training samples to achieve good performance (see Table 2). Moreover, also note that in DeFo the number of textual queries n is independent of the number of classes k, so the query size is scalable to fit specific downstream tasks. Next, we detail the DeFo and compare it to existing methods.

3.1 DUAL-MODEL INFERENCE

As shown in Figure 1, DeFo uses a visual encoder $g_V: \mathbb{R}^{w \times h \times 3} \to \mathbb{R}^d$ and a language encoder $g_L: \mathbb{R}^{m \times d_e} \to \mathbb{R}^d$ to extract image and text representations, respectively. For this, the visual inputs are 3-channel images of shape $w \times h$, and the language inputs are sentences with m words where each word is embedded into a d_e -dimensional vector. Both the visual and textual features are then mapped into a d-dimensional latent space, i.e., we get an image representation vector $\mathbf{f}_I \in \mathbb{R}^d$ and n text representation vectors $\mathbf{f}_T^1, \mathbf{f}_T^2, \ldots, \mathbf{f}_T^n \in \mathbb{R}^d$, where n denotes the number of query sentences

used for the encoder g_L . By applying the dot product between f_I and each of the f_T^i (note that both f_I and f_T^i are ℓ_2 normalized vectors, i.e., $||f_I||_2 = ||f_T^i||_2 = 1$), we get an n-dimensional vector, where the i-th element measures the similarity between the image and the i-th text query.

CLIP and CoOp directly use this vector to predict the label of the image, because each text query in their settings corresponds to a specific class. Formally, CLIP and CoOp have n=k, where k is the number of classes to be inferred, and the probability of the image belonging to the i-th class is computed by

$$p_i = \frac{\exp(\langle \mathbf{f}_I, \mathbf{f}_T^i \rangle / \tau)}{\sum_{j=1}^k \exp(\langle \mathbf{f}_I, \mathbf{f}_T^j \rangle / \tau)},$$
(1)

where $\langle \cdot, \cdot \rangle$ denotes the dot product and τ is a temperature coefficient.

Instead, DeFo decouples the text queries from specific classes. Specifically, we use a scalable number of queries, i.e., the number n is not limited to be equal to k, and perform classification by an additional linear layer that maps the n-dimensional feature vectors to k-dimensional vectors. The probabilities are then computed by the softmax of the k-dimensional vector. Note that only this linear classification layer and the textual queries are trainable in DeFo. We fix the weights of both the text encoder and the image encoder to maintain the vision-language alignment.

3.2 Trainable Text Embeddings

The language encoder g_L receives sequences of d_e -dimensional embedding vectors as input. When natural language is used, each word in the vocabulary first needs to be encoded into a d_e -dimensional embedding. In DeFo, we skip the process of designing hand-crafted prompts with natural language. Instead, we directly optimize the word embeddings via back-propagation. Specifically, we initialize n independent sequences of text embeddings where each sequence consists of m d_e -dimensional vectors in the form of " $[v^1]$ $[v^2]$... $[v^m]$ ". The total "textual" input of DeFo can be written as a tensor $\mathbf{X}_L \in \mathbb{R}^{n \times m \times d_e}$. Note that here we assign the same length m to each query for easy comprehension and implementation. In practice, the design of DeFo's input is more flexible and the length of each query is not required to be identical.

By optimizing \mathbf{X}_L , DeFo makes CLIP-like vision-language models free from both hand-crafted prompts and annotations such as class names. In this way we address the issues of expressive and conceptual sensitivity caused by using class names as hard targets.

3.3 Comparison to Existing Methods

As illustrated in Figure 1, zero-shot CLIP has no trainable parameters. The textual queries are composed by a hand-crafted prompt and class names that describe the semantic targets of the categories. The linear-probing CLIP uses only the vision encoder for classification. Without the assistance of textual representations, this method has to utilize an additional linear layer to map the visual features from the latent space (d-dimensional) to the output space (k-dimensional). The trainable parameters of linear-probing are the weights in the linear layer. CoOp (Zhou et al., 2021) mostly follows the architecture of zero-shot CLIP, yet replaces CLIP's hand-crafted prompt by a sequence of trainable text embeddings.

Compared to CoOp, intuitively, both CoOp and our DeFo use trainable text embeddings as inputs of the language encoder. Both methods differ in that the number of textual queries n is independent from the number of classes k for DeFo, and the queries are not composed using class names. Substantially, CoOp and zero-shot CLIP share the same paradigm of classification, i.e., retrieving the representations of class names. Thus, the trainable word embeddings in CoOp are used to assist the language encoder to produce better representations of class names. In contrast, such embeddings in DeFo are used to generate a projection matrix and map the visual features. Note that DeFo is not a method that jointly optimizes the prompts and the class names, because the textual queries of DeFo are not corresponded to specific categories.

Compared to linear probing which directly maps the d-dimensional latent features to output logits, DeFo also uses a linear layer but maps n-dimensional features. In this way, DeFo is able to first project visual features with the assistance of n textual representation vectors, which provides DeFo with significantly better few-shot performance and interpretability than linear probing.

Table 1: Test accuracy on ImageNet (%). Results with \dagger are taken from (Zhou et al., 2021), and those with \ddagger are taken from (Gao et al., 2021). Our results are marked in gray . The best results are **bolded**. The results without using text encoder are de-emphasized.

Method	RN-50	RN-101	ViT-B/32	ViT-B/16
Zero-Shot CLIP (Radford et al., 2021)	58.2	61.5	62.0	66.9
Linear-Probing CLIP	72.8	75.5	76.0	79.5
Prompt Ensembling	60.4†	62.5 [†]	63.7 [†]	68.7 [†]
CoOp (Zhou et al., 2021)	65.6	67.8	68.0	72.4
Target Optimization	71.4	73.2	74.0	78.1
CLIP-Adapter (Gao et al., 2021)	61.3 [‡]	-	-	-
DeFo (ours)	73.2	75. 5	76.2	80.2

4 EXPERIMENTS

4.1 EXPERIMENTAL SETUP

4.1.1 BASELINE MODELS

DeFo is based on CLIP (Radford et al., 2021) for an easy comparison to the other baselines (Zhou et al., 2021; 2022; Gao et al., 2021). For CLIP, we mainly explore two inference protocols, zero-shot and linear probing. Zero-shot CLIP requires no extra training data and it infers by directly matching image representation to the text representation of class names with hand-crafted prompts. Linear-probing CLIP drops the text encoder and instead attaches a randomly initialized linear layer to the image encoder, and then tunes only this linear layer with downstream training data for domain-adapted classification.

A recent baseline CoOp (Zhou et al., 2021) succeeds in improving CLIP inference performance by optimizing the prefix or suffix of text queries. For a direct comparison, we conduct another baseline which optimizes the semantic target (class names) while using a hand-crafted prefix. We denote this new baseline as "Target Optimization". In addition, we also compare our DeFo with CLIP-Adapter (Gao et al., 2021), which improves CLIP by inserting domain-adaptation layers into the CLIP encoders.

We evaluate using a ResNet-50, ResNet-101 (He et al., 2016), and ViT-Base (Dosovitskiy et al., 2021) with a path-size of 32 or 16 as the image encoder. If not specified, the results are based on the ResNet-50 image encoder by default. The reported numbers of CLIP (both zero-shot and linear-probing) and CoOp are re-produced results with their official codes (Radford et al., 2021; Zhou et al., 2021), and the results of Target Optimization are based on our implementation. All the reported results are averaged numbers over three trials.

4.1.2 Datasets

We follow prior methods to select 11 publicly available datasets, i.e., ImageNet (Deng et al., 2009), Food101 (Bossard et al., 2014), OxfordPets (Parkhi et al., 2012), Caltech101 (Fei-Fei et al., 2004), SUN397 (Xiao et al., 2010), UCF101 (Soomro et al., 2012), StanfordCars (Krause et al., 2013), FGVCAircraft (Maji et al., 2013), DTD (Cimpoi et al., 2014), Flowers102 (Nilsback & Zisserman, 2008), and EuroSAT (Helber et al., 2019). The categories in these 11 datasets include natural objects, scenes, human actions and fine-grained features such as textures and satellite imagery, which could cover general semantic targets of visual understanding tasks.

For the domain-generalization study, we also evaluate the models on four ImageNet-variant datasets, namely, ImageNet-v2 (Recht et al., 2019), ImageNet-Adversarial (Hendrycks et al., 2021b), ImageNet-Retention (Hendrycks et al., 2021a), and ImageNet-Sketch (Wang et al., 2019). These four datasets do not have training images and their categories correspond to ImageNet (Deng et al., 2009). We train on ImageNet and test on these variant datasets to evaluate domain-generalization performance.

Table 2: Few-shot accuracy on ImageNet (%). n-shot denotes training with n samples per class. †: Note that the Zero-Shot CLIP uses no training data of ImageNet. We put this result to the column "Full" for easy comparison. Our results are marked in gray . The best results are **bolded**.

Method	L Encoder	Full	1-shot	2-shot	4-shot	8-shot	16-shot
Zero-Shot CLIP	✓	58.2 [†]	-	-	-	-	-
Linear Prob. CLIP	X	72.8	23.6	32.2	40.8	48.9	54.3
CoOp	✓	65.6	59.2	59.4	59.7	61.0	63.3
DeFo (ours)	/	73.2	59.4	59.7	60.3	61.7	64.0

4.1.3 TECHNICAL DETAILS

The experiments are built upon CLIP pretrained models. During training, the weights of both image and text encoders are frozen. In this paper, we explore both few-shot and full-dataset training. The few-shot setting follows CLIP (Radford et al., 2021) and CoOp (Zhou et al., 2021), i.e., training with 1, 2, 4, 8, and 16 samples per class that are randomly selected from the training set. By default, we use simple data augmentation of random crop and flip, and train with a SGD optimizer with a minibatch size of 32, 2e-3 learning rate, 0.9 momentum, and 0.01 weight decay (following CoOp (Zhou et al., 2021)) for 50 epochs. For full-dataset training on ImageNet, we use a batch size of 256 and a learning rate of 0.01, which yields similar accuracy to the default setting but significantly reduces training time.

The number of text queries (n) is naturally fixed to the number of classes (k) for zero-shot CLIP, CoOp and Target Optimization. We set the length of learnable prompt to 16 words for CoOp, and set the length of learnable class name to two words for Target Optimization. The query size of DeFo is scalable in terms of both the length and quantity of text, so we have flexible choices. We empirically find that a larger query size (the number of text queries n) generally yields better predictive performance, in particular for large-scale datasets such as ImageNet (Deng et al., 2009). For example, with a similar number of text queries, i.e., n=1000 for CLIP and n=1024 for DeFo, DeFo outperforms the zero-shot CLIP by 14.1% (top-1 acc.) on ImageNet, while this improvement can be further boosted to 15.0% by using 2048 queries in DeFo.

When training on full ImageNet, we use n=2048 text queries and m=16 words (following CoOp (Zhou et al., 2021)) to fully exploit its learning capacity. For few-shot training on ImageNet, we use a smaller query size, i.e., n=1024 and m=4, to prevent over-fitting. For the other 10 datasets, the text length is set to 16, and we find that a smaller number of queries could be sufficient to yield good performance. Specifically, considering the scale of each dataset, we set n=1024 for SUN397 (Xiao et al., 2010), n=512 for StanfordCars (Krause et al., 2013), Food101 (Bossard et al., 2014), and UCF101 (Soomro et al., 2012), n=256 for Caltech101 (Fei-Fei et al., 2004), Flowers102 (Nilsback & Zisserman, 2008), and FGVCAircraft (Maji et al., 2013), and n=128 for OxfordPets (Parkhi et al., 2012), DTD (Cimpoi et al., 2014), and EuroSAT (Helber et al., 2019).

For CoOp, we follow its default setup to initialize the trainable text embeddings from randomness, as we find that the random initialization and manual initialization (e.g., initialize from "a photo of a") yield almost the same performance. When training on full datasets, this phenomenon also works for DeFo and Target Optimization, so we randomly initialize the parameters as well. For few-shot training of DeFo, we initialize the first k text queries by the k class names with random prefix, and fix the corresponding weights ($\mathbf{W} \in \mathbb{R}^{k \times k}$) of the classification layer to an identity matrix. In this way we further reduce the number of trainable parameters and make use of language supervision via the text encoder, which consequently yields robust performance when training data is limited.

4.2 MAIN RESULTS

4.2.1 COMPARISON ON IMAGENET

We first compare our DeFo with the baselines on ImageNet under both full-dataset training and few-shot settings. As shown in Table 1, by training on the entire ImageNet data, our method obtains the highest test accuracy with both ResNet and Vision Transformer backbones. Notably, with a ResNet-50 image encoder, our DeFo outperforms the zero-shot CLIP by 15.0%. It is also ob-

Table 3: Domain transfer accuracy on ImageNet variants (%). Our results are marked in gray.

Method	L Encoder	ImageNet-v2	ImageNet-A	ImageNet-R	ImageNet-S
Zero-Shot CLIP	✓	51.5	21.7	56.0	32.9
Lin-Probe CLIP	X	52.1 (+0.6)	13.6 (-8.1)	35.5 (-20.5)	21.8 (-11.1)
CoOp	✓	55.3 (+3.8)	22.4 (+0.7)	55.9 (-0.1)	33.5 (+0.6)
DeFo (ours)	✓	58.4 (+6.9)	21.7 (+0.0)	55.8 (-0.2)	33.2 (+0.3)

Table 4: Average test accuracy (%) on 11 datasets. Results with † are taken from (Gao et al., 2021). Our results are marked in gray . The best results are **bolded**. The results without using text encoder are de-emphasized.

Method	RN-50	RN-101	ViT-B/32	ViT-B/16
Zero-Shot CLIP (Radford et al., 2021)	58.9	59.9	61.6	65.2
Linear-Probing CLIP	79.2	81.9	74.7	80.0
CoOp (Zhou et al., 2021)	73.7	76.2	75.5	79.7
Target Optimization	76.1	78.2	76.3	80.8
CLIP-Adapter (Gao et al., 2021)	74.6 [†]	-	-	-
DeFo (ours)	79.9	82.5	80.8	82.8

served that by using better prompts (i.e., Prompt Ensembling and CoOp), the accuracy is improved by a relatively small margin. This result demonstrates the issues of **expressive sensitivity**, i.e., the human-annotated class names cannot define or well describe the semantic information of the images in each category, even if the prompt has been optimized. Notably, using a simple prompt but optimizing the class names (Target Optimization) yields more competitive performance (e.g., 71.4% vs. 65.6%).

Overall, our DeFo continues to yield superior performance than the baselines for both full-dataset and few-shot training as shown in Table 2. The linear-probing protocol achieves close accuracy to DeFo with sufficient training samples (e.g., 72.8% vs. 73.2%). However, its drawback is obvious when training data is limited. Typically, as reported in Table 2, the linear probing protocol with one sample per class yields only 23.6% accuracy, which is much lower than that of zero-shot CLIP (58.2%), CoOp (59.2%), and our DeFo (59.4%).

4.2.2 GENERALIZED PERFORMANCE

We evaluate the domain-transfer performance by 16-shot training on ImageNet and testing on ImageNet-v2 (Recht et al., 2019), ImageNet-Adversarial (Hendrycks et al., 2021b), ImageNet-Retention (Hendrycks et al., 2021a), and ImageNet-Sketch (Wang et al., 2019). As shown in Table 3, compared with the baseline of zero-shot CLIP, DeFo attains 6.9% higher accuracy on ImageNet-v2. Also, DeFo yields a similar level of transfer performance as zero-shot CLIP and CoOp did on the other three datasets. In contrast, the linear probing protocol incurs significantly degraded performance on ImageNet-A, -R, and -S, as it forgoes assistance of language information.

For a wider range of classification tasks, we further evaluate DeFo on a total of 11 datasets. As shown in Table 4, our DeFo achieves the highest average test accuracy over the 11 benchmarks with different image encoders. A specific comparison to CLIP and CoOp on each of the datasets is also provided in Figure 2. We note that CLIP favors the common and generic objects such as the images in Food101, OxfordPets, and Caltech101, for which our DeFo outperforms CLIP by < 10% accuracy and CoOp even fails to improve upon CLIP on Food101. However, when it comes to fine-grained feature recognition tasks such as classifying the type of aircraft (Maji et al., 2013), CLIP and CoOp are shown to be very sensitive to the objects. Consequently, DeFo outperforms CLIP by 25.4% accuracy and outperforms CoOp by 11.2% on this dataset. The different robustness between CLIP and DeFo on the 11 datasets indicates the issue of **sensitivity challenge** for CLIP, and indicates that DeFo successfully addresses this issue by decomposing and then combining the visual features.

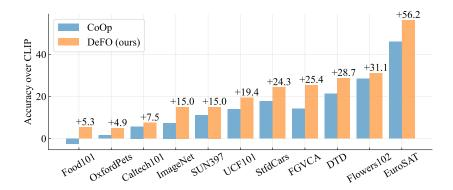


Figure 2: Accuracy improvements over zero-shot CLIP. On all the 11 classification benchmarks, our method outperforms the CLIP and CoOp baselines by non-trivial margins.




Figure 3: Interpretation (nearest words) of the learned text embeddings of DeFo. We highlight the key words and replace the symbols and meaningless words by "[s]". We surprisingly find that our DeFo is able to learn detailed visual features such as color (a), shape (b), texture (c), and context (d). Also, DeFo is able to directly learn a precise semantic target (f, sunflower is a category of Caltech-101) or a generalized semantic target (e).

4.3 Interpretation of Text Queries

One benefit of CLIP-like models is that they are able to provide interpretable visual predictions, as the visual features are highly aligned with the representations of natural language. A simple way to interpret the learned word embeddings, i.e., the n sequences of m embedding vectors in \mathbf{X}_L , is searching the nearest natural words within the vocabulary by measuring their Euclidean distance. However, as this approach directly maps the continuous embedding vectors into discrete codes of words, the interpreted sentences do not necessarily "make sense" and may contain meaningless words or symbols, which is also observed in prior work (Zhou et al., 2021).

Nonetheless, we still find very interesting evidence from the interpretation of DeFo. We observe that some of the interpreted query sentences include meaningful key words that describe specific visual features such as color, shape, and texture. As illustrated in Figure 3 (a)-(c), in Caltech-101 dataset (Fei-Fei et al., 2004), DeFo learns the words "red", "ring", and "stripe", while the well-matched (based on the consine similarity in the latent space) images in the dataset look consistent with human understanding of these features. For example, DeFo matches the word "red" with the objects such as a lotus flower and a bird in this color. For the word "ring", we can find the ring or circle shapes in the corresponded images. Also, DeFo is able to extract background information such as "snow" (see Figure 3 (d)). And surprisingly, DeFo sometimes directly learns the semantic targets that are closely related to the categories of the dataset. For example, it learns the word "dogs" which is a parent category in OxfordPets (Parkhi et al., 2012), and the word "sunflowers" which is an exact category in Caltech-101 (Fei-Fei et al., 2004).

Despite the fact that this interpretation approach is not rigorous enough, because the text features learned by DeFo possibly exceed the existing vocabulary, it still provides very strong evidence that DeFo features are meaningful. We hope this result will yield greater insights in a follow-up study on interpretable vision-language inference.

4.4 ABLATION STUDY

In this section, we present additional results to ablate the gains of DeFo. First, the size of the textual input, including the number of queries n and the length m of each query sentence, may affect the performance. We compare the accuracy of a DeFo model with different n and m and summarize the results in Table 5a and 5b, where we use a ResNet-50 image encoder and train our model on the entire ImageNet data. As reported in the two tables, a smaller size of textual input slightly reduces the performance within an acceptable margin. For example, with n=256 queries it yields 72.5% accuracy on ImageNet, which is only 0.7% lower than that of the default setup of n=2048. Also, using m=4 words per query yields only 0.5% lower accuracy than that of m=16, and further increasing m (e.g., m=32) cannot obtain clear improvements. These results indicate that DeFo is robust to its hyper-parameters, and DeFo improvements of accuracy do not rely on large-scale trainable parameters.

There is another concern that DeFo uses an additional classification layer which introduces $n \times k$ more parameters, where n and k denote the number of queries and classes, respectively. To ablate the gain of the additional parameters, we add the same layer on top of CLIP and CoOp, and compare their performance with DeFo. Specifically, we attach a $k \times k$ -dimensional linear layer to the logits of CLIP and CoOp, so their model size is identical to DeFo if we set n=k. We conduct this experiment on ImageNet as well, and the results are summarized in Table 5c. As is shown, with the help of the linear layer, the accuracy of CLIP is improved to 62.4%, which is still significantly lower than that of DeFo. Notably, the "CLIP + linear" model is equivalent to our DeFo model with n=k and fixing the textual inputs to the queries used in CLIP. This indicates that the classification layer yields a very limited improvement (<4%), and the superior performance of DeFo mainly comes from it learning decomposed features.

Table 5: Ablation studies of DeFo. Our results with default setup are marked in gray.

(a) Accuracy wit	Accuracy with $m=16$. (b) Accuracy with $n=16$.		n=2048. (c) Gain of line		layer.
Queries (n)	Acc.	Length (m)	Acc.	Model	Acc.
256	72.3	2	72.5	CLIP	58.2
512	72.5	4	72.7	CLIP + linear	62.0
1024	72.9	8	73.0	CoOp	65.6
2048	73.2	16	73.2	CoOp + linear	69.8
		32	73.2	DeFo (n=1000)	72.9

5 CONCLUSION

In this paper, we identify two main issues of existing vision-language inference protocols, i.e., the expressive sensitivity and the conceptual sensitivity. To address them, we propose DeFo which maintains the dual-model architecture but infers by decomposed visual features. Specifically, it leverages trainable text prompts and decouples visual features from hard semantic targets. We demonstrate the significance of DeFo by showing its two benefits. First, DeFo gets rid of the textual descriptions of class names and instead infers via a linear classifier, which yields superior performance in the full-dataset scenarios compared with zero-shot CLIP and CoOp. Next, DeFo keeps the language encoder, which we find is able to bound the projection of visual features and therefore achieves competitive results in few-shot learning and domain transfer. Overall, DeFo provides a new vision-language learning and inference paradigm, i.e., prompting the decomposed visual features, which we hope is of practical importance in fully exploiting the learning capacity of vision-language models.

REFERENCES

- Hangbo Bao, Li Dong, and Furu Wei. BEiT: BERT pre-training of image transformers. *arXiv* preprint arXiv:2106.08254, 2021. 2
- Lukas Bossard, Matthieu Guillaumin, and Luc Van Gool. Food-101–mining discriminative components with random forests. In *ECCV*, 2014. 5, 6
- Mathilde Caron, Hugo Touvron, Ishan Misra, Hervé Jégou, Julien Mairal, Piotr Bojanowski, and Armand Joulin. Emerging properties in self-supervised vision transformers. In *ICCV*, 2021. 2
- Ting Chen, Simon Kornblith, Mohammad Norouzi, and Geoffrey Hinton. A simple framework for contrastive learning of visual representations. In *ICML*, 2020. 2
- Mircea Cimpoi, Subhransu Maji, Iasonas Kokkinos, Sammy Mohamed, and Andrea Vedaldi. Describing textures in the wild. In *CVPR*, 2014. 5, 6
- Jia Deng, Wei Dong, Richard Socher, Li-Jia Li, Kai Li, and Li Fei-Fei. ImageNet: A large-scale hierarchical image database. In *CVPR*, 2009. 2, 5, 6
- Alexey Dosovitskiy, Lucas Beyer, Alexander Kolesnikov, Dirk Weissenborn, Xiaohua Zhai, Thomas Unterthiner, Mostafa Dehghani, Matthias Minderer, Georg Heigold, Sylvain Gelly, Jakob Uszkoreit, and Neil Houlsby. An image is worth 16x16 words: Transformers for image recognition at scale. In *ICLR*, 2021. 5
- Li Fei-Fei, Rob Fergus, and Pietro Perona. Learning generative visual models from few training examples: An incremental bayesian approach tested on 101 object categories. In *CVPR Workshop*, 2004. 5, 6, 8
- Christiane Fellbaum. Wordnet. In *Theory and applications of ontology: computer applications*. Springer, 2010. 2
- Peng Gao, Shijie Geng, Renrui Zhang, Teli Ma, Rongyao Fang, Yongfeng Zhang, Hongsheng Li, and Yu Qiao. Clip-adapter: Better vision-language models with feature adapters. *arXiv* preprint *arXiv*:2110.04544, 2021. 2, 3, 5, 7
- Jean-Bastien Grill, Florian Strub, Florent Altché, Corentin Tallec, Pierre Richemond, Elena Buchatskaya, Carl Doersch, Bernardo Avila Pires, Zhaohan Guo, Mohammad Gheshlaghi Azar, Bilal Piot, koray kavukcuoglu, Remi Munos, and Michal Valko. Bootstrap your own latent a new approach to self-supervised learning. In *NeurIPS*, 2020.
- Michael Gutmann and Aapo Hyvärinen. Noise-contrastive estimation: A new estimation principle for unnormalized statistical models. *JMLR*, 2010. 2
- Kaiming He, Xiangyu Zhang, Shaoqing Ren, and Jian Sun. Deep residual learning for image recognition. In *CVPR*, 2016. 2, 5
- Kaiming He, Haoqi Fan, Yuxin Wu, Saining Xie, and Ross Girshick. Momentum contrast for unsupervised visual representation learning. In *CVPR*, 2020. 2
- Kaiming He, Xinlei Chen, Saining Xie, Yanghao Li, Piotr Dollár, and Ross Girshick. Masked autoencoders are scalable vision learners. In *CVPR*, 2022. 2
- Patrick Helber, Benjamin Bischke, Andreas Dengel, and Damian Borth. Eurosat: A novel dataset and deep learning benchmark for land use and land cover classification. *IEEE Journal of Selected Topics in Applied Earth Observations and Remote Sensing*, 2019. 2, 5, 6
- Dan Hendrycks, Steven Basart, Norman Mu, Saurav Kadavath, Frank Wang, Evan Dorundo, Rahul Desai, Tyler Zhu, Samyak Parajuli, Mike Guo, et al. The many faces of robustness: A critical analysis of out-of-distribution generalization. In *Proceedings of the IEEE/CVF International Conference on Computer Vision*, pp. 8340–8349, 2021a. 5, 7
- Dan Hendrycks, Kevin Zhao, Steven Basart, Jacob Steinhardt, and Dawn Song. Natural adversarial examples. In *CVPR*, 2021b. 5, 7

- Chao Jia, Yinfei Yang, Ye Xia, Yi-Ting Chen, Zarana Parekh, Hieu Pham, Quoc Le, Yun-Hsuan Sung, Zhen Li, and Tom Duerig. Scaling up visual and vision-language representation learning with noisy text supervision. In *ICML*, 2021. 1, 2
- Jonathan Krause, Michael Stark, Jia Deng, and Li Fei-Fei. 3d object representations for fine-grained categorization. In *ICCV Workshop*, 2013. 5, 6
- Alex Krizhevsky, Geoffrey Hinton, et al. Learning multiple layers of features from tiny images. 2009. 2
- Yann LeCun. The mnist database of handwritten digits. http://yann. lecun. com/exdb/mnist/, 1998.
- Manling Li, Ruochen Xu, Shuohang Wang, Luowei Zhou, Xudong Lin, Chenguang Zhu, Michael Zeng, Heng Ji, and Shih-Fu Chang. Clip-event: Connecting text and images with event structures. In *CVPR*, 2022. 2
- Huaishao Luo, Lei Ji, Ming Zhong, Yang Chen, Wen Lei, Nan Duan, and Tianrui Li. Clip4clip: An empirical study of clip for end to end video clip retrieval. *arXiv preprint arXiv:2104.08860*, 2021.
- Subhransu Maji, Esa Rahtu, Juho Kannala, Matthew Blaschko, and Andrea Vedaldi. Fine-grained visual classification of aircraft. *arXiv preprint arXiv:1306.5151*, 2013. 5, 6, 7
- Maria-Elena Nilsback and Andrew Zisserman. Automated flower classification over a large number of classes. In *ICVGIP*, 2008. 5, 6
- Pedro O O Pinheiro, Amjad Almahairi, Ryan Benmalek, Florian Golemo, and Aaron C Courville. Unsupervised learning of dense visual representations. *NeurIPS*, 2020. 2
- Omkar M Parkhi, Andrea Vedaldi, Andrew Zisserman, and CV Jawahar. Cats and dogs. In *CVPR*, 2012. 5, 6, 8
- Or Patashnik, Zongze Wu, Eli Shechtman, Daniel Cohen-Or, and Dani Lischinski. Styleclip: Text-driven manipulation of stylegan imagery. In *Proceedings of the IEEE/CVF International Conference on Computer Vision*, 2021. 2
- Hieu Pham, Zihang Dai, Golnaz Ghiasi, Kenji Kawaguchi, Hanxiao Liu, Adams Wei Yu, Jiahui Yu, Yi-Ting Chen, Minh-Thang Luong, Yonghui Wu, et al. Combined scaling for open-vocabulary image classification. *arXiv* preprint arXiv:2111.10050, 2021. 1, 2
- Alec Radford, Jong Wook Kim, Chris Hallacy, Aditya Ramesh, Gabriel Goh, Sandhini Agarwal, Girish Sastry, Amanda Askell, Pamela Mishkin, Jack Clark, et al. Learning transferable visual models from natural language supervision. In *ICML*, 2021. 1, 2, 5, 6, 7
- Yongming Rao, Wenliang Zhao, Guangyi Chen, Yansong Tang, Zheng Zhu, Guan Huang, Jie Zhou, and Jiwen Lu. Denseclip: Language-guided dense prediction with context-aware prompting. In *CVPR*, 2022. 2
- Benjamin Recht, Rebecca Roelofs, Ludwig Schmidt, and Vaishaal Shankar. Do imagenet classifiers generalize to imagenet? In *ICML*, 2019. 5, 7
- Khurram Soomro, Amir Roshan Zamir, and Mubarak Shah. A dataset of 101 human action classes from videos in the wild. *Center for Research in Computer Vision*, 2012. 5, 6
- Feng Wang, Huiyu Wang, Chen Wei, Alan Yuille, and Wei Shen. Cp2: Copy-paste contrastive pretraining for semantic segmentation. *ECCV*, 2022. 2
- Haohan Wang, Songwei Ge, Zachary Lipton, and Eric P Xing. Learning robust global representations by penalizing local predictive power. *NeurIPS*, 2019. 5, 7
- Jianxiong Xiao, James Hays, Krista A Ehinger, Aude Oliva, and Antonio Torralba. Sun database: Large-scale scene recognition from abbey to zoo. In *CVPR*, 2010. 5, 6

Kaiyang Zhou, Jingkang Yang, Chen Change Loy, and Ziwei Liu. Learning to prompt for vision-language models. *arXiv preprint arXiv:2109.01134*, 2021. 1, 2, 3, 4, 5, 6, 7, 8

Kaiyang Zhou, Jingkang Yang, Chen Change Loy, and Ziwei Liu. Conditional prompt learning for vision-language models. In *CVPR*, 2022. 3, 5

APPENDIX

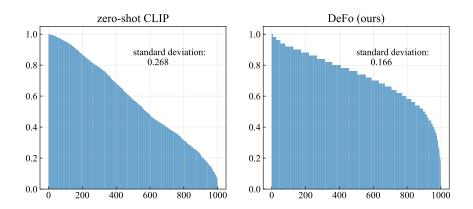


Figure 4: Class-wise accuracy distribution on ImageNet.

Quantitative analysis of the expressive sensitivity challenge. Here we give further evidence of the expressive sensitivity challenge for CLIP and how DeFo addresses it. As shown in Figure 4, CLIP yields unstable performance over the 1000 classes in ImageNet, with 0.268 standard deviation of class-wise accuracy. In contrast, the deviation is decreased to 0.166 when DeFo is utilized. While the predicted probabilities of CLIP are directly decided by the textual targets (i.e., the class names, see Equation 1), this high-deviation result indicates that the weak predictive performance of the zero-shot CLIP is caused by the intrinsic limitations of textual targets, rather than the limitation of the image encoder's capacity in visual representation.

Examples of CLIP's and DeFo's predictions. We also give some examples of the predicted probabilities of DeFo and compare them with the zero-shot CLIP. As shown in Figure 5, the examples are randomly selected from the test splits of the eight datasets and we report their top-5 predictions. We observe that aside from CLIP's higher mis-classification rate over the eight datasets, its failed cases are often rare or very abstract objects. For example, CLIP fails to recognize the satellite image (Figure 5b) and the type of aircraft (Figure 5c). Also, despite CLIP correctly classifies the type of cars (Figure 5g), the gap between the predicted probabilities of the top two classes is unclear. These results show the challenge of conceptual sensitivity to CLIP-like inference protocols, while our DeFo in contrast performs robustly in recognizing a variety of visual objects.

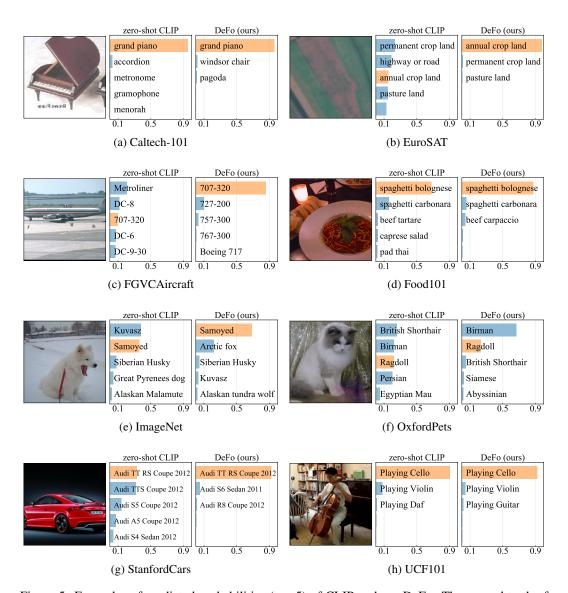


Figure 5: Examples of predicted probabilities (top-5) of CLIP and our DeFo. The ground truth of each image is in orange.