Time Will Change Things: An Empirical Study on Dynamic Language Understanding in Social Media Classification

Yuji Zhang, Jing Li

Department of Computing, The Hong Kong Polytechnic University, HKSAR, China yu-ji.zhang@connect.polyu.hk jing-amelia.li@polyu.edu.hk

Abstract

Language features are ever-evolving in the real-world social media environment. Many trained models in natural language understanding (NLU), ineffective in semantic inference for unseen features, might consequently struggle with the deteriorating performance in dynamicity. To address this challenge, we empirically study social media NLU in a dynamic setup, where models are trained on the past data and test on the future. It better reflects the realistic practice compared to the commonly-adopted static setup of random data split. To further analyze model adaption to the dynamicity, we explore the usefulness of leveraging some unlabeled data created after a model is trained. The performance of unsupervised domain adaption baselines based on auto-encoding and pseudo-labeling and a joint framework coupling them both are examined in the experiments. Substantial results on four social media tasks imply the universally negative effects of evolving environments over classification accuracy, while auto-encoding and pseudo-labeling collaboratively show the best robustness in dynamicity.

1 Introduction

The advance of natural language understanding (NLU) automates the learning of text semantics, exhibiting the potential to broadly benefits social media applications. As shown in the previous work (Tong et al., 2021; Heidari and Jones, 2020; Salminen et al., 2020), the pre-trained models from the BERT family (Devlin et al., 2019; Liu et al., 2019; Nguyen et al., 2020) have championed the benchmark results in many social media tasks. Nevertheless, will good benchmark results also indicate good real-world performance on social media?

In view of our dynamic world, it is not hard to envision an ever-evolving environment on social media, which is shaped by what and how things are discussed there in real time. As a result, language features, formed by word patterns appearing there, might also rapidly change over time. However, many trendy NLU models, including the state-ofthe-art (SOTA) ones based on pre-training, demonstrate compromised empirical results facing shifted features (Hendrycks et al., 2020). The possible reason lies in the widely-argued limitation of existing NLU solutions on inferring meanings of new or shifted features compared to what the models have seen in the training data (Duchi and Namkoong, 2018; Arjovsky et al., 2019; Creager et al., 2021; Shen et al., 2020; Liu et al., 2021b).

Consequently, the dynamic social media environment in the realistic scenarios will continuously challenge a trained NLU model with timelyincreasing unseen features (Nguyen et al., 2012), further resulting in a deteriorating performance as time goes by. To better illustrate this challenge, we take the task and dataset of Twitter stance detection for COVID-19 topics as an example (Glandt et al., 2021). Two models based on LSTM and BERT are trained on the past data and test on five datasets with varying spans to the training set. The setup and results are detailed in Figure 1 (right).

Both models exhibit dropping accuracy scores over time, implying the concrete challenge for them to tackle dynamicity. To further analyze the reasons, we employ variational auto-encoder (VAE) (Kingma and Welling, 2014) to learn the latent topics (word clusters) from varying test sets and display the words indicating the largest correlation with each cluster in Figure 1 (left). It is observed that users' discussion points change over time, where the focus gradually shifted from the concern to the virus itself (indicated by words like "Mask", "Immune Compromise", "Lock Down") to the disappointment to the former US President Trump (e.g., "Trump Land Slid" and "Lying Trump"). Because of the topic evolution, it might not be easy for models trained with the t_0 data to connect the latergathered "Trump"-patterns to an "against" stance

Time	Topics	
t_0	Scientist Doctor, Covid, Corona Virus, No Mask, Return To Work,	
	Govern, Nose, Mouth, Dread	
t_1	Real Patriots Wear Mask, Failed Lock Down, 2020 US Election, Save,	0.90
	Immune Compromise, Covid19 Outbreak, Schools Wear a Mask, Corona	ਨੇ 0.75
	Virus Pakistan, Corona Virus Canada	cura
t_2	Symptom, Temperature, Lock Down, Panic Buy, Cough, I m With Fauci,	¥ 0.60
	Trump Kills Us, Mask Up	0.45
t_3	Therapy, Inject, Wear Your Mask, Trump Is A National Disgrace, Trump	0.45
	Land Slid, Surgeon, Covid 2019 India, Wear You Masks Dont Work	0.30
t_4	Red State, Blue State, Trump Lies Americans, Lying Trump, Trump	t0 t1 t2 Test Sets over Varyin
	Melt Down, End Lock Down	

Figure 1: Results from the Twitter stance detection dataset for COVID-19 topics (Glandt et al., 2021). t_0 refers to the time span of the earliest 40% tweets and the rest are equally split into 4 segments in the chronological order corresponding to t_1 , t_2 , t_3 , and t_4 , respectively. Latent topics from t_0 to t_4 are shown on the left and topic words are learned by VAE. Stance detection results over time are shown on the right, where x-axis indicates test sets from t_0 to t_4 and y-axis the prediction accuracy. LSTM results are displayed in the light blue line and BERT dark blue.

for topics related to his COVID-19 policies.

To empirically examine how dynamicity affects NLU performance, we experiment in a **dynamic setup**: the data is split with an absolute time, where the messages posted beforehand are used for training while those afterwards are for test. On the contrary, most social media benchmarks adopt the **static setup**, where training and test sets are randomly split and tend to exhibit similar data distributions (Glandt et al., 2021; Hansen et al., 2021; Mathew et al., 2021). It is thus incapable of reflecting the realistic application scenarios — a model should usually learn to tackle the data created after it is trained while the evolving features would continuously shift the data distributions.

Language learning with distribution shift (a.k.a., OOD, short for out-of-distribution) has drawn a growing attention in the NLP community (Shen et al., 2021; Arora et al., 2021). Most previous work focuses on OOD in different domains (Muandet et al., 2013; Ganin et al., 2015) and studies how to learn generalizable cross-domain features. Here we experiment OOD in the dynamic environment — whose time-sensitive nature renders the data evolution to occur progressively and continuously; whereas most prior empirical studies discuss OOD across domains and hence focus on the relatively discrete shifts from the source to target domains (Volpi et al., 2018; Krueger et al., 2021).

To further examine NLU adaption to time evolution (henceforth **time-adaptive learning**), we exploit a small set of unlabeled data posted after a model is trained (henceforth **trans-data**) and investigate its potential in mitigating the time-shaped feature gap. For methodology, we start with the existing solutions in unsupervised domain adaption (UDA) (Ramponi and Plank, 2020) and employ two popular baselines in this line, one is feature-centric based on auto-encoding (specifically VAE) and the other data-centric pseudo-labeling (PL). Furthermore, a joint-training framework is explored to study their coupled effects in fighting against the possible performance deterioration over time.

BERT

t3 In Time Spans

The experiments are based on three trendy social media tasks about the detection of COVID-19 stance (Glandt et al., 2021), fake news (Hansen et al., 2021), and hate speech (Mathew et al., 2021) with the benchmark data from Twitter. We also gather a new corpus for hashtag prediction to broaden our scope to noisy user-generated labels tremendous on social media.¹ Dynamic setup is adopted and models are tested on multiple datasets varying in the time gap to the training data to quantify the model sensitivity to the time evolution.

In the main results, the performance of all models are gradually worse in general over time. It implies dynamic social media environment may universally and negatively affect the NLU effectiveness. With some trans-data, both VAE and PL can helpfully tackle dynamicity and the their joint framework achieves the best results consistently over time. We then analyze the effects of trans-data scale and create time and find both PL and VAE might benefit from trans-data with larger scales and smaller time gap to the training data. At last, case studies interpret how VAE and PL collaboratively handle the dynamic environments.

To conclude, we present the first empirical study, to the best of our knowledge, on the universal effects of dynamic social media environment on NLU, and provide insights to when and how UDA methods help advance model robustness over time.

¹Hashtags are tagged by the author of a post to indicate its topic label and start with an hash "#", e.g., "#COVID19".

2 Related Work

This paper is in line with previous work for the out-of-distribution (OOD) issue, aiming to mitigate the distribution gap between training and test data (Xie et al., 2021; Shen et al., 2021; Liu et al., 2021a). Most prior OOD studies experiment on domain gaps which tend to exhibit intermittent change, while that shaped by time usually happen step by step and hence forms a successive process. Limited attention has been paid to examine NLU models' practical and general performance in handling evolving social media environment, while our empirical study is an initiate to fill in the gap.

In previous OOD work, various domain adaptation methods are explored (Chu and Wang, 2018; Ramesh Kashyap et al., 2021), e.g., adversarial learning (Liu et al., 2020), pre-training (Hendrycks et al., 2020; Goyal and Durrett, 2020; Kong et al., 2020), and data augmentation (Chen et al., 2021). Some of them require labeled data from both source and target domains (Arora et al., 2021) to learn cross-domain features. It is however infeasible in our time-shaped OOD scenarios because of the difficulties to continuously label data.

Our baseline solutions are inspired by existing methods in unsupervised domain adaption (UDA), employing labeled source data and unlabeled target data for model training. Popular UDA baselines mostly fall into feature-centric and data-centric categories (Ramponi and Plank, 2020). The former explores implicit clusters to bridge semantic features across domains (Gururangan et al., 2019), while the latter transfers knowledge gained from the source to target via self-training (Axelrod et al., 2011). In our experiments, VAE and pseudo-labeling (PL) are popular baselines respectively selected to represent feature- and data-centric UDA, whereas their individual and collaborative performance in advancing NLU robustness in dynamicity have never been studied before and will be explored here.

This work is also inspired by the previous studies applying a dynamic setup on certain social media tasks, such as content recommendation (Zeng et al., 2020; Zhang et al., 2021). Based on their efforts, we take a step further to broadly examine various classification tasks in order to draw a more general conclusion on how dynamicity affects NLU.

3 Time-Adaptive Learning Baselines

Here we discuss time-adaptive learning baselines and how we leverage them with social media clas-

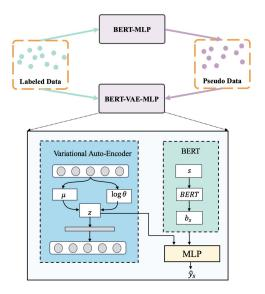


Figure 2: Our integrated framework of VAE and PL. VAE-learned features (\mathbf{z}_s) are injected into MLP with BERT-encoded \mathbf{b}_s (indicated as BERT-VAE-MLP). PL-predicted trans-data (pseudo data) and the labeled data from the past are both used to train BERT-VAE-MLP.

sification in dynamicity. We will start with the classification overflow, followed by the introduction to VAE- and PL-based baselines ($\S3.1$) and how they can collaboratively work via joint training ($\S3.2$).

Classification Overflow. The NLU in a dynamic setup will be examined on multiple tasks, all formulated as post-level single-label classification. The input is a social media post s and output a label l specified by a task. Here we assume the availability of two data types: (1) posts with gold-standard labels created in the past (henceforth **history labeled data**), which can be employed to train a supervised classifier; (2) posts created after the classifier is trained and without labels (i.e., trans-data).

For classification, following the advanced practice (Devlin et al., 2019), the representation for language understanding will be built in a pre-trained BERT encoder, where we feed in the input s and obtain a latent vector \mathbf{b}_s as the post embedding.

At the output, the learned classification features are mapped to a specific label \hat{y}_s with the formula:

$$\hat{y}_s = f_{out} (\mathbf{W}_{out} \cdot \mathbf{r}_s + \mathbf{b}_{out}) \tag{1}$$

 $f_{out}(\cdot)$ is the activation function for classification output (e.g., softmax). \mathbf{W}_{out} and \mathbf{b}_{out} are learnable parameters for training. \mathbf{r}_s couples the BERTencoded latent semantics (\mathbf{b}_s) and the implicit cross-time features gained by VAE (as a featurecentric UDA) via a multi-layer perceptron (MLP):

$$\mathbf{r}_s = f_{MLP} (\mathbf{W}_{MLP} [\mathbf{b}_s; \mathbf{z}_s] + \mathbf{b}_{MLP})$$
(2)

 \mathbf{z}_s is yielded by VAE through the process to be later discussed in §3.1. $f_{MLP}(\cdot)$ is the ReLU activation function. \mathbf{W}_{MLP} and \mathbf{b}_{MLP} are both learnable.

3.1 Time-Adaptive Learning Methods

Here we first describe two UDA baselines to be tailor-made to our setup, feature-centric VAE and data-centric PL. Then we discuss how we integrate them to explore their collaborative effects.

VAE. The potential of VAE to deal with dynamicity comes from its capability of clustering posts exhibit similar word statistics and forming latent topics to reflect their shared discussion point. Therefore, the intra-cluster content, though varying in the generation time, reflects the implicit semantic consistency throughout the time and enables the learning of underlying past-to-future connection.

In the following, we detail how VAE is applied to tackle dynamicity. First, both the history data (has labels and used to train the classifier) and unlabeled trans-data (created after the classifier is trained) are gathered together to form a corpus. Then, VAE is employed to explore the global word statistics throughout the entire the corpus via clustering. Here we implement VAE following the widely-used design from Miao et al. (2017), where a post *s* is fed into the auto-encoder in the bag-ofword (BoW) vector form, denoted as v_s , for easier statistical measure.

Given the BoW input \mathbf{v}_s , the clustering is conducted through auto-encoding, which contains an encoding process to map \mathbf{v}_s into a latent topic indicator \mathbf{z}_s , followed by a decoding to rebuild \mathbf{v}_s conditioned on the topic (\mathbf{z}_s). \mathbf{z}_s is a K dimensional vector; each entry reflects the chance s should be clustered into a certain topic and K is a hyperparameter indicating the total topic number in the corpus. Below presents the concrete steps.

For encoding, v_s is embedded into the latent topic space to generate \mathbf{z}_s via Gaussian sampling, where the mean μ and standard deviation σ are learned with the following formula:

$$\mu = f_{\mu}(f_e(\mathbf{v}_s)), \log \sigma = f_{\sigma}(f_e(\mathbf{v}_s))$$
(3)

 $f_*(\cdot)$ is a ReLU-activated neural perceptron. Then \mathbf{z}_s is drawn from the normal distribution below:

$$\mathbf{z}_s = \mathcal{N}(\mu, \sigma) \tag{4}$$

It is later transformed to a distributional vector via softmax to yield θ_s , representing the topic mixture of s. It initiated decoding step to re-construct \mathbf{v}_s by predicting $\hat{\mathbf{v}}_s$ below:

$$\hat{\mathbf{v}}_s = softmax(f_\phi(\theta_s)) \tag{5}$$

 $f_{\phi}(\cdot)$ is another ReLU-activated perceptron mapping information in topic space back to the BoW. The weights of $f_{\phi}(\cdot)$ (after softmax normalization) are employed to represent the topic-word distributions and the latent topic vector \mathbf{z}_s (with cross-time views gained in clustering) can be engaged in classification (Eq. 2) to advance robustness over time.

PL. As discussed above, VAE, as a featurecentric baseline, tends to explore shared features across time to mitigate the OOD. However, supervision from history data labels, is not explicitly leveraged in the modeling of cross-time features. The potential to further engage data labels can be explored in the data-centric baselines, among which pseudo-labeling (PL) demonstrates simpleyet-effective in previous OOD experiments in domain adaption (Axelrod et al., 2011).

Here, the priorly trained classifier (with the labeled data from the past) is first pseudo-label the trans-data without labels. Then, pseudo-labels later engage in the task supervision and work together with the labeled history data to continuously train the classifier. In this way, the models may selflearn how to adapt the knowledge gained from the past supervision to the future scenarios through the pseudo-labeled trans-data, and therefore enable a "dynamic supervision" in the time evolution.

Integrating VAE and PL. We have shown the potential of VAE and PL baselines in tackling dynamicity, where the former gains a time-adaptive view through features and the latter labels. It is thus interesting to explore how they can collaborate with each other to enable a better robustness.

We therefore design a integrated framework to couple the effects of both VAE-learned features and PL-predicted trans-data. The framework architecture is shown in Figure 2. As can be seen, "time-adaptive features" are formed via concatenating the BERT-encoded post embedding (\mathbf{b}_s) and VAE-encoded cross-time features (\mathbf{z}_s), which are fed into MLP for classification (Eq. 2). Meanwhile, the priorly-trained classifier is employed to predict pseudo labels on trans-data, which joint hands with the labeled history data to form the "time-adaptive

Dataset	Scale	Time Span
STANCE	7,122	2020/Feb-2020/Aug
FAKE-NEWS	8,847	2006/May-2018/Nov
HATE-SPEECH	8,773	2018/Oct-2019/Oct
HASHTAG	30,018	2011/Sep-2011/Dec

Table 1: Statistics of the four experimental datasets.

data". The classifier with "time-adaptive features" is then continuously trained on the "time-adaptive data" to gain the joint advances of VAE and PL.

3.2 Joint Training

We have discussed how to leverage the pre-trained VAE features in an integrated PL+VAE (PV) framework (in Figure 2). We are further interested in whether we can jointly explore the classification training of PV and the unsupervised learning of VAE, which may enable VAE to learn cross-time features in aware of the PL-enhanced view from PV. The joint training is conducted via optimizing the training losses of PV classification and VAE.

For PV, the loss is based on the cross-entropy. The training set τ consists of post-label pairs (s, l) from both history data with gold-standard labels and trans-data with pseudo-labels. The PV training loss \mathcal{L}_p is defined as:

$$\mathcal{L}_p = -\sum_{(s,l)\in\tau} (y_{s,l} log(\hat{y}_{s,l}) + (1 - y_{s,l}) log(1 - \hat{y}_{s,l}))$$
(6)

For the VAE loss, we use variational inference to approximate a posterior distribution over a post's topic \mathbf{z}_s given word statistics observed in its context. Here we formulate the VAE loss \mathcal{L}_{vae} as:

$$\mathcal{L}_{vae} = D_{KL}(p(\mathbf{z}_s) || q(\mathbf{z}_s|s)) - \mathbf{E}_{p(\mathbf{z}_s)}[p(h|\mathbf{z}_s)]$$
(7)

Here $D_{KL}(\cdot)$ is the Kullback-Leibler divergence loss and $\mathbf{E}_*[\cdot]$ measures the VAE reconstruction.

PV and VAE losses are then added with weights to produce the joint-training loss:

$$\mathcal{L} = \mathcal{L}_p + \mu \cdot \mathcal{L}_{vae} \tag{8}$$

where μ trades-off the PV and VAE effects. In this way, parameters of VAE and PV are updated together to jointly tackle time-adaptive learning.

4 Datasets and Experimental Setup

4.1 Experimental Datasets

We experiment models' performance in dynamic on four popular tasks for the detection of stance, fake news, hate speech, and hashtags. Their corresponding datasets are all from Twitter and each sample is a tweet with a classification label. For the tweets with missing information, e.g., the time stamp, we adopt the Twitter API for a recover.²

The STANCE detection dataset contains tweets with annotated stance about various COVID-19 topics (Glandt et al., 2021). For a straightforward comparison to other tasks, we employ models to only predict the stance labels of "favor", "against", and "none", regardless of the topics.

For the FAKE-NEWS, we employ the Twitter dataset from Hansen et al. (2021). Due to the imbalanced labels in small-scaled data, we only consider the coarse-grained classification of whether the a tweet stated "true" or "false" information.

The HATE-SPEECH data is released by Mathew et al. (2021) with binary labels indicating whether or not the hate speech exists in a tweet.

The above three datasets are from publicly available benchmarks with relatively clean annotations. However, many social media applications are built upon noisy user-generated labels (Wang et al., 2019; Zhang et al., 2021). Here we take hashtag prediction as an example and newly construct a dataset, namely HASHTAG, where the input is a tweet and output a hashtag tagged by its author.

For the data collection, we first follow Nguyen et al. (2020) to gather large-scale tweets and those posted during September - December, 2011 were selected, to roughly allow a balanced year coverage across different datasets. Following previous practice (Zeng et al., 2018), the top 50 hashtags with the highest frequency are selected to be the labels.

Table 1 shows an overview of the dataset, all reflecting varying statistics and characteristics. It allows us to experiment with various scenarios.

4.2 Dynamic Setup and Data Analysis

As discussed above, instead of the random dataset split, we adopt a more realistic dynamic setup. A specific cut is applied over the chronologically ordered tweets, where the earliest samples (their posting time span in t_0 period) are for training, and the rest for test. For datasets with imbalanced distribution over time, the cut is customized to avoid too small test sets. Specifically, the cut over STANCE results in a 4:6 split (t_0 corresponds to the earliest 40% tweets) while that over FAKE-NEWS and

²https://developer.twitter.com/en/docs/ twitter-api

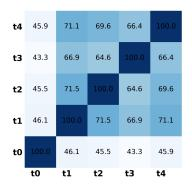


Figure 3: Pairwise vocabulary overlap (%) within t_0 - t_4 test sets. The vocabulary gathers the top 1K most frequent words (excluding stop words) from each set.

HATE-SPEECH is 6:4. For HASHTAG with much more balanced time distribution, we employ an absolute cut and take the September data for t_0 .

To further test models in varying degrees of data freshness, the tweets posted after t_0 are split into four slices (with equal size and ordered by time), corresponding to t_1 , t_2 , t_3 , and t_4 . Tweets posted in each period form a test set thereby exhibits a gradually larger time gap to the training data.

Finally, for a comparison with a common-used static step, the t_0 data is randomly split into 80% training, 10% validation, and 10% test, where t_0 test set may distribute similarly to the training.

We preliminarily analyze test data in HASHTAG, the largest dataset, and examine the vocabulary overlap between pair-wise periods following Gururangan et al. (2020). Results are shown in Figure 3 and longer time gap in general exhibits a smaller overlap. It challenges a priorly-trained model with more unseen features, while trans-data, statistically closer to the test, helpfully mitigate the gap.

4.3 Comparisons and Model Settings

In baseline setups, we first considered supervised classifiers LSTM (initialized with GloVe embeddings (Pennington et al., 2014)) and BERT (pretrained BERTweet (Nguyen et al., 2020)). The hidden layer size of MLP was set to 2048. For timeadaptive baselines, VAE was implemented based on Vampire (Gururangan et al., 2019) with topic number K set to 50. The hyperparameters were set via grid search on validation with 40 epochs.

For PV, the integrated PL+VAE time-adaptive learning framework, we compare two training strategies: S-PV (PV with priorly-trained VAE) and J-PV (PV and VAE are jointly trained following description in §3.2) In J-PV, PV and VAE loss are added with the weight μ set to 1e-2 (Eq. 8).

For time-adaptive learning evaluation, inductive learning is set up for $t_0 - t_3$, assuming the availability of unlabeled test data as the trans-data; while for t_4 , we follow transductive learning setup to employ $t_1 - t_3$ data as the trans-data and test on t_4 , which reflects the realistic scenarios where transdata should be gathered before the application.

5 Results and Analysis

In this section, we first present the comparison results test over t_0 to t_4 (§5.1). Then we discuss more about trans-data via quantifying the data scale and freshness (§5.2). At last, §5.3 shows a case study to interpret how VAE and PL work together to enable model adaption to the feature change.

5.1 Main Results in Dynamic Setup

Table 2 shows the comparison results over time and the following observations can be drawn.

Tim	e LSTM	BERT	VAE	PL	S-PV	J-PV		
STANCE								
t_0	0.659	0.902	0.884	0.899	0.906	0.891		
t_1	0.491	0.828	0.840	0.831	0.830	0.839		
t_2	0.440	0.840	0.839	0.840	0.817	0.850		
t_3	0.478	0.826	0.830	0.826	0.821	0.840		
t_4	0.470	0.784	0.794	0.799	0.785	0.804		
Fake-News								
t_0	0.576	0.629	0.633	0.617	0.600	0.596		
t_1	0.557	0.615	0.634	0.607	0.607	0.605		
t_2	0.562	0.656	0.654	0.653	0.648	0.652		
t_3	0.550	0.622	0.620	0.630	0.631	0.631		
t_4	0.514	0.636	0.659	0.669	0.676	0.685		
HATE-SPEECH								
t_0	0.683	0.679	0.698	0.676	0.687	0.677		
t_1	0.772	0.783	0.771	0.779	0.762	0.745		
t_2	0.755	0.768	0.779	0.769	0.772	0.771		
t_3	0.621	0.648	0.640	0.649	0.647	0.661		
t_4	0.539	0.612	0.616	0.622	0.613	0.632		
HASHTAG								
t_0	0.716	0.771	0.781	0.646	0.679	0.664		
t_1	0.563	0.602	0.619	0.622	0.642	0.635		
t_2	0.540	0.612	0.612	0.654	0.671	0.664		
t_3	0.520	0.648	0.653	0.708	0.722	0.717		
t_4	0.531	0.649	0.654	0.684	0.704	0.689		

Table 2: The classification accuracy over time (through t_0 - t_4 test), where higher scores indicate better results. J-PV champions transductive test on t_4 over three datasets, though slightly outperformed by S-PV on HASHTAG.

First, all models perform the best on t_0 and after that roughly exhibit a gradually worse accuracy over time. It demonstrates the evolving environment would indeed negatively affect the social media classification, which may universally happen to various tasks; furthermore, such negative effects may be enlarged as time goes by. The possible reason lies in the ever-changing features, continuously providing something a model, trained on the history data, has never learned (as we induced from Figure 3). Between BERT and LSTM, the former seems to exhibit a better over-time robustness, probably because the generic NLU capability gained through large-scale pre-training might offer some help. And BERT, unsurprisingly, handles t_0 test (static setup) excellently; its results over $t_1 - t_4$ (dynamic setup) are still compromised, calling for our community's collaborative efforts on a time-adaptive NLU.

Second, both VAE and PL, in general, help mitigate the performance drop over time, whereas they are superior in different scenarios. VAE seems to better perform in inductive learning (t_0-t_3) while PL works better in transductive learning (t_4) . It might be because VAE explores featurelevel connection across time, while the inductive data, though without labels, may allow models to better fit their feature space to the test. On the contrary, PL gains time-adaptive knowledge through the pseudo labels and is therefore less sensitive to whether the trans-data is inductive or transductive.

Third, our proposed J-PV, outperforms its variant S-PV and champion three tasks except HASHTAG on transductive evaluation over t_4 . For HASHTAG, it also obtains the second best accuracy though outperformed by S-PV. The possible reason is that HASHTAG requires the learning of noisy and diversely distributed user-generated labels (§4.1). It may somehow challenges the joint training with unsupervised VAE; instead, the pre-trained VAE in S-PV enables models to priorly gain a global overview of the dataset exhibits various topics, and hence result in the best test accuracy on $t_1 - t_4$ (all dynamic setups). However, for the other three datasets, S-PV fails to well coordinate PL and VAE (sometimes even worse than either of them).

From the last two points above, we further learn that PL and VAE, skilled differently, may potentially enable positive collaborative effects, whereas a well-designed method is also needed to better couple their advantages. A simple-yet-effective joint training has shown some initially promising results, which can be carried on in future work.

5.2 Further Discussions on Trans-Data

We have shown, in §5.1, the promising results of time-adaptive learning with some trans-data. As a pilot experiment here, it is assumed that transdata is available (set up with tweets from the same dataset and created after t_0). However, in the real

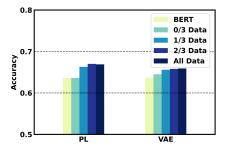


Figure 4: Test accuracy on t_4 (y-axis). The left bar group refer to PL results and right VAE. In each group, from left to right shows BERT (leftmost) and that with PL/VAE over 0/3 (none), 1/3, 2/3, and all trans-data.

world, how to automatically gather and select transdata might become another research question.

To provide some insight to trans-data study, we further discuss how the trans-data scales and freshness (time gap to the training) affect transductive test results on t_4 . In the following, HATE-SPEECH is taken as an example to discuss here while similar observations are drawn from other datasets.

Effects of Data Scale. Here we randomly shuffle the trans-data and feed varying it in varying scales to VAE and PL baselines. The results are shown in Figure 4 and we observe both PL and VAE, in general, benefit from relatively more trans-data.

Compared to PL, VAE seems to flatten its trends after 1/3 data is given. Also, interesting, VAE helps BERT perform better even without trans-data, probably because its latent clusters enable better semantic learning from noisy tweets with sparse context.

For PL, it offers no benefit with no trans-data whereas it peaks its accuracy at 2/3 data. It is possibly because, PL leverages labeled data from the past and unlabeled trans-data, to capture timeadaptive skills; additional data may allow the model to see more data while also higher the risk of being affected by pseudo-labeling errors.

To further probe how sensitive PL is to the pseudo-labeling accuracy, we quantify PL's test results, in Figure 5, through the learning with varying accuracy groups of pseudo-labeled samples. We observe the wrongly-labeled negative samples result in worse accuracy compared to PL learning without trans-data. It shows the errors in pseudo-labeling, unavoidable in self-training, would indeed risk the PL effectiveness. However, when working together with the positive samples, PL achieves promising results, only slightly worse than the upper-bound results (with correctly-labeled data only).

Effects of Data Freshness. We then analyze the effects of trans-data freshness (time gap to the train-

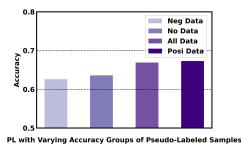


Figure 5: PL accuracy tested on t_4 (y-axis). The bars from left to right show PL learned with all negative samples, no sample, all samples, and all positive samples.

ing data), where t_1 , t_2 , and t_3 data take turns to be used to train PL and VAE. As can be seen, for both PL and VAE, trans-data, regardless of its freshness, enables obvious performance gain over the BERT ablation trained without trans-data.

It is also observed that PL seems to benefit more from trans-data with relatively smaller time gap to the training. The reason is such trans-data enables easier pseudo-labeling, resulting in more positive samples and better overall performance (as we discussed in Figure 5). For VAE, the training with t_1 or t_3 data is more effective than t_2 . It is possibly because the trans-data, temporally closer to either training or test data, would allow a model to better connect its embedded semantics with what is seen in training or test, either would help signal the past-to-future change to shape cross-time features.

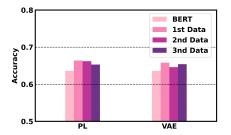


Figure 6: PL (left group) and VAE (right group) test accuracy on t_4 (y-axis). Within a group, each bar from left to right shows the learning with no trans-data (BERT only) and that from t_1 , t_2 , and t_3 , varying in freshness.

5.3 Case Study

We have shown in Table 2 a jointly-trained VAE and PL (J-PV) can effectively deal with changing features. Here we take cases from the STANCE to interpret model output and discuss how it works. Recall that the dataset contains tweets reflect user stances on COVID-19 topics and we have observed a change of users' focuses from t_0 to t_4 through the VAE clustered topics (Figure 1).




Figure 7: The heatmap visualization of self-attention weights for trans-data samples from t_1 (S_1), t_2 (S_2), and t_3 (S_3). Darker colors indicate higher weights.

Here we specifically examine the cases related to Dr. Anthony Fauci, to whom we notice an obvious increasing supporting rate, with 56%, 54%, 89%, and 74% tweets containing "fauci" and in favor of him through t_0 to t_3 . Our J-PV model, via collaborating PL and VAE over t_1 -to- t_3 trans-data, is able to better predict the "favor" stance to Fauci-tweets compared to the BERT ablation trained on t_0 only.

We qualitative analyze the reasons and draw three samples S_1 , S_2 , and S_3 , respectively from t_1, t_2 , and t_3 . Their self-attention weights are visualized in Figure 7, where the model obviously highlights "CoVirus" and "Trump"-words together with "Fauci"-words. It is possibly because, when J-PV self-trains on trans-data, it tries to align the stance learned from the dominant "CoVirus"-tweets in t_0 (Figure 1) via pseudo-labeling. Meanwhile, from t_1 to t_3 , VAE detects trendy topics in "CoVirus", "Trump", and "Fauci", as their their related words frequently co-occur. Further, the "usually-against" stance gained for "Trump" might in return indicates the "favor" in "Fauci", when they two are both discussed. Interestingly, we do observe a higher "for-Fauci" stance rate in tweets mentioning both Trump and Fauci, from 35% in t_0 to 68% in t_2 .

6 Conclusion

We have presented an empirical study to substantially experiment NLU in a dynamic social media environment. Results on four popular tasks in social media classification shed light on the following findings. (1) Time evolution indeed exhibits changing features, which may negatively and universally affect social media NLU effectiveness. (2) Popular UDA baselines PL and VAE are potentially helpful with some trans-data hinting the past-to-future correlations. (3) Collaborating VAE and PL, varying in pros and cons, exhibits promising preliminary result, although it requires careful research design.

Limitations

In the following, we summarize the limitations of our study in three points.

First, this work is studied in a relatively idealistic setup where we assume the availability of transdata. However, in the real world, there may be challenges that hinder us from acquiring the related data as the trans-data. Second, in real world, VAE has to learn word statistics from noisy data consisting of a broad range of topics. The noisy data may pose challenges for VAE to capture the word co-occurrence pattern. We should provide more contextual information and knowledge to make better use of the trans-data in the future. Third, according to our analysis on label effect, PL relies heavily on its pseudo labels accuracy. Future work may consider how to encode a robust learning with imperfect pseudo labeling.

Ethics Statement

We declare this work will not present any ethical problem. In our empirical study, datasets STANCE, FAKE-NEWS, and HATE-SPEECH are publicly available with well-reputed previous work, where the ethical concerns have been addressed by the authors of these original papers.

For the data collection of HASHTAG and missing data in previous benchmarks, Twitter official API was employed strictly following the Twitter terms of use. The newly gathered data was thoroughly examined to exclude any possible ethical risks, e.g., toxic language and user privacy. We also conducted data anonymization in pre-processing by removing user identities and replacing @mention with a generic tag.

References

- Martín Arjovsky, Léon Bottou, Ishaan Gulrajani, and David Lopez-Paz. 2019. Invariant risk minimization. *CoRR*, abs/1907.02893.
- Udit Arora, William Huang, and He He. 2021. Types of out-of-distribution texts and how to detect them. In *Proceedings of the 2021 Conference on Empirical Methods in Natural Language Processing*, pages 10687–10701, Online and Punta Cana, Dominican Republic. Association for Computational Linguistics.

- Amittai Axelrod, Xiaodong He, and Jianfeng Gao. 2011. Domain adaptation via pseudo in-domain data selection. In Proceedings of the 2011 Conference on Empirical Methods in Natural Language Processing, pages 355–362, Edinburgh, Scotland, UK. Association for Computational Linguistics.
- Jiefeng Chen, Yixuan Li, Xi Wu, Yingyu Liang, and Somesh Jha. 2021. ATOM: robustifying out-ofdistribution detection using outlier mining. In Machine Learning and Knowledge Discovery in Databases. Research Track - European Conference, ECML PKDD 2021, Bilbao, Spain, September 13-17, 2021, Proceedings, Part III, volume 12977 of Lecture Notes in Computer Science, pages 430–445. Springer.
- Chenhui Chu and Rui Wang. 2018. A survey of domain adaptation for neural machine translation. In *Proceedings of the 27th International Conference on Computational Linguistics*, pages 1304–1319, Santa Fe, New Mexico, USA. Association for Computational Linguistics.
- Elliot Creager, Jörn-Henrik Jacobsen, and Richard S. Zemel. 2021. Environment inference for invariant learning. In Proceedings of the 38th International Conference on Machine Learning, ICML 2021, 18-24 July 2021, Virtual Event, volume 139 of Proceedings of Machine Learning Research, pages 2189– 2200. PMLR.
- Jacob Devlin, Ming-Wei Chang, Kenton Lee, and Kristina Toutanova. 2019. BERT: Pre-training of deep bidirectional transformers for language understanding. In Proceedings of the 2019 Conference of the North American Chapter of the Association for Computational Linguistics: Human Language Technologies, Volume 1 (Long and Short Papers), pages 4171–4186, Minneapolis, Minnesota. Association for Computational Linguistics.
- John C. Duchi and Hongseok Namkoong. 2018. Learning models with uniform performance via distributionally robust optimization. *CoRR*, abs/1810.08750.
- Yaroslav Ganin, Evgeniya Ustinova, Hana Ajakan, Pascal Germain, Hugo Larochelle, François Laviolette, Mario Marchand, and Victor S. Lempitsky. 2015. Domain-adversarial training of neural networks. *CoRR*, abs/1505.07818.
- Kyle Glandt, Sarthak Khanal, Yingjie Li, Doina Caragea, and Cornelia Caragea. 2021. Stance detection in COVID-19 tweets. In Proceedings of the 59th Annual Meeting of the Association for Computational Linguistics and the 11th International Joint Conference on Natural Language Processing (Volume 1: Long Papers), pages 1596–1611, Online. Association for Computational Linguistics.
- Tanya Goyal and Greg Durrett. 2020. Evaluating factuality in generation with dependency-level entailment. In *Findings of the Association for Computa*-

tional Linguistics: EMNLP 2020, pages 3592–3603, Online. Association for Computational Linguistics.

- Suchin Gururangan, Tam Dang, Dallas Card, and Noah A. Smith. 2019. Variational pretraining for semi-supervised text classification. In *Proceedings* of the 57th Annual Meeting of the Association for Computational Linguistics, pages 5880–5894, Florence, Italy. Association for Computational Linguistics.
- Suchin Gururangan, Ana Marasović, Swabha Swayamdipta, Kyle Lo, Iz Beltagy, Doug Downey, and Noah A. Smith. 2020. Don't stop pretraining: Adapt language models to domains and tasks. In *Proceedings of the 58th Annual Meeting of the Association for Computational Linguistics*, pages 8342–8360, Online. Association for Computational Linguistics.
- Casper Hansen, Christian Hansen, and Lucas Chaves Lima. 2021. Automatic fake news detection: Are models learning to reason? In Proceedings of the 59th Annual Meeting of the Association for Computational Linguistics and the 11th International Joint Conference on Natural Language Processing (Volume 2: Short Papers), pages 80–86, Online. Association for Computational Linguistics.
- Maryam Heidari and James H. Jones. 2020. Using BERT to extract topic-independent sentiment features for social media bot detection. In 11th IEEE Annual Ubiquitous Computing, Electronics & Mobile Communication Conference, UEMCON 2020, New York City, NY, USA, October 28-31, 2020, pages 542–547. IEEE.
- Dan Hendrycks, Xiaoyuan Liu, Eric Wallace, Adam Dziedzic, Rishabh Krishnan, and Dawn Song. 2020. Pretrained transformers improve out-of-distribution robustness. In *Proceedings of the 58th Annual Meeting of the Association for Computational Linguistics*, pages 2744–2751, Online. Association for Computational Linguistics.
- Diederik P. Kingma and Max Welling. 2014. Autoencoding variational bayes. In 2nd International Conference on Learning Representations, ICLR 2014, Banff, AB, Canada, April 14-16, 2014, Conference Track Proceedings.
- Lingkai Kong, Haoming Jiang, Yuchen Zhuang, Jie Lyu, Tuo Zhao, and Chao Zhang. 2020. Calibrated language model fine-tuning for in- and out-ofdistribution data. In *Proceedings of the 2020 Conference on Empirical Methods in Natural Language Processing (EMNLP)*, pages 1326–1340, Online. Association for Computational Linguistics.
- David Krueger, Ethan Caballero, Jörn-Henrik Jacobsen, Amy Zhang, Jonathan Binas, Dinghuai Zhang, Rémi Le Priol, and Aaron C. Courville. 2021. Outof-distribution generalization via risk extrapolation (rex). In *Proceedings of the 38th International Conference on Machine Learning, ICML 2021, 18-24*

July 2021, Virtual Event, volume 139 of Proceedings of Machine Learning Research, pages 5815–5826. PMLR.

- Han Liu, Vivian Lai, and Chenhao Tan. 2021a. Understanding the effect of out-of-distribution examples and interactive explanations on human-ai decision making. *CoRR*, abs/2101.05303.
- Jiashuo Liu, Zheyuan Hu, Peng Cui, Bo Li, and Zheyan Shen. 2021b. Heterogeneous risk minimization. In Proceedings of the 38th International Conference on Machine Learning, ICML 2021, 18-24 July 2021, Virtual Event, volume 139 of Proceedings of Machine Learning Research, pages 6804–6814. PMLR.
- Xiaodong Liu, Hao Cheng, Pengcheng He, Weizhu Chen, Yu Wang, Hoifung Poon, and Jianfeng Gao. 2020. Adversarial training for large neural language models. *CoRR*, abs/2004.08994.
- Yinhan Liu, Myle Ott, Naman Goyal, Jingfei Du, Mandar Joshi, Danqi Chen, Omer Levy, Mike Lewis, Luke Zettlemoyer, and Veselin Stoyanov. 2019. Roberta: A robustly optimized BERT pretraining approach. *CoRR*, abs/1907.11692.
- Binny Mathew, Punyajoy Saha, Seid Muhie Yimam, Chris Biemann, Pawan Goyal, and Animesh Mukherjee. 2021. Hatexplain: A benchmark dataset for explainable hate speech detection. In Thirty-Fifth AAAI Conference on Artificial Intelligence, AAAI 2021, Thirty-Third Conference on Innovative Applications of Artificial Intelligence, IAAI 2021, The Eleventh Symposium on Educational Advances in Artificial Intelligence, EAAI 2021, Virtual Event, February 2-9, 2021, pages 14867–14875. AAAI Press.
- Yishu Miao, Edward Grefenstette, and Phil Blunsom. 2017. Discovering discrete latent topics with neural variational inference. In Proceedings of the 34th International Conference on Machine Learning, ICML 2017, Sydney, NSW, Australia, 6-11 August 2017, volume 70 of Proceedings of Machine Learning Research, pages 2410–2419. PMLR.
- Krikamol Muandet, David Balduzzi, and Bernhard Schölkopf. 2013. Domain generalization via invariant feature representation. In Proceedings of the 30th International Conference on Machine Learning, ICML 2013, Atlanta, GA, USA, 16-21 June 2013, volume 28 of JMLR Workshop and Conference Proceedings, pages 10–18. JMLR.org.
- Dat Quoc Nguyen, Thanh Vu, and Anh Tuan Nguyen. 2020. BERTweet: A pre-trained language model for English tweets. In *Proceedings of the 2020 Conference on Empirical Methods in Natural Language Processing: System Demonstrations*, pages 9– 14, Online. Association for Computational Linguistics.
- Le T Nguyen, Pang Wu, William Chan, Wei Peng, and Ying Zhang. 2012. Predicting collective sentiment

dynamics from time-series social media. In *Proceed*ings of the first international workshop on issues of sentiment discovery and opinion mining, pages 1–8.

- Jeffrey Pennington, Richard Socher, and Christopher Manning. 2014. GloVe: Global vectors for word representation. In Proceedings of the 2014 Conference on Empirical Methods in Natural Language Processing (EMNLP), pages 1532–1543, Doha, Qatar. Association for Computational Linguistics.
- Abhinav Ramesh Kashyap, Devamanyu Hazarika, Min-Yen Kan, and Roger Zimmermann. 2021. Domain divergences: A survey and empirical analysis. In Proceedings of the 2021 Conference of the North American Chapter of the Association for Computational Linguistics: Human Language Technologies, pages 1830–1849, Online. Association for Computational Linguistics.
- Alan Ramponi and Barbara Plank. 2020. Neural unsupervised domain adaptation in NLP—A survey. In *Proceedings of the 28th International Conference on Computational Linguistics*, pages 6838–6855, Barcelona, Spain (Online). International Committee on Computational Linguistics.
- Joni Salminen, Maximilian Hopf, Shammur A. Chowdhury, Soon-Gyo Jung, Hind Almerekhi, and Bernard J. Jansen. 2020. Developing an online hate classifier for multiple social media platforms. *Hum. centric Comput. Inf. Sci.*, 10:1.
- Zheyan Shen, Peng Cui, Tong Zhang, and Kun Kuang. 2020. Stable learning via sample reweighting. In The Thirty-Fourth AAAI Conference on Artificial Intelligence, AAAI 2020, The Thirty-Second Innovative Applications of Artificial Intelligence Conference, IAAI 2020, The Tenth AAAI Symposium on Educational Advances in Artificial Intelligence, EAAI 2020, New York, NY, USA, February 7-12, 2020, pages 5692–5699. AAAI Press.
- Zheyan Shen, Jiashuo Liu, Yue He, Xingxuan Zhang, Renzhe Xu, Han Yu, and Peng Cui. 2021. Towards out-of-distribution generalization: A survey. *CoRR*, abs/2108.13624.
- Xiaoyu Tong, Ekaterina Shutova, and Martha Lewis. 2021. Recent advances in neural metaphor processing: A linguistic, cognitive and social perspective. In Proceedings of the 2021 Conference of the North American Chapter of the Association for Computational Linguistics: Human Language Technologies, pages 4673–4686, Online. Association for Computational Linguistics.
- Riccardo Volpi, Hongseok Namkoong, Ozan Sener, John C. Duchi, Vittorio Murino, and Silvio Savarese. 2018. Generalizing to unseen domains via adversarial data augmentation. In Advances in Neural Information Processing Systems 31: Annual Conference on Neural Information Processing Systems 2018, NeurIPS 2018, December 3-8, 2018, Montréal, Canada, pages 5339–5349.

- Yue Wang, Jing Li, Hou Pong Chan, Irwin King, Michael R. Lyu, and Shuming Shi. 2019. Topicaware neural keyphrase generation for social media language. In Proceedings of the 57th Annual Meeting of the Association for Computational Linguistics, pages 2516–2526, Florence, Italy. Association for Computational Linguistics.
- Sang Michael Xie, Ananya Kumar, Robbie Jones, Fereshte Khani, Tengyu Ma, and Percy Liang. 2021. In-n-out: Pre-training and self-training using auxiliary information for out-of-distribution robustness. In 9th International Conference on Learning Representations, ICLR 2021, Virtual Event, Austria, May 3-7, 2021. OpenReview.net.
- Jichuan Zeng, Jing Li, Yan Song, Cuiyun Gao, Michael R. Lyu, and Irwin King. 2018. Topic memory networks for short text classification. In Proceedings of the 2018 Conference on Empirical Methods in Natural Language Processing, pages 3120– 3131, Brussels, Belgium. Association for Computational Linguistics.
- Xingshan Zeng, Jing Li, Lu Wang, Zhiming Mao, and Kam-Fai Wong. 2020. Dynamic online conversation recommendation. In *Proceedings of the 58th Annual Meeting of the Association for Computational Linguistics*, pages 3331–3341, Online. Association for Computational Linguistics.
- Yuji Zhang, Yubo Zhang, Chunpu Xu, Jing Li, Ziyan Jiang, and Baolin Peng. 2021.
 #HowYouTagTweets: Learning user hashtagging preferences via personalized topic attention. In Proceedings of the 2021 Conference on Empirical Methods in Natural Language Processing, pages 7811–7820, Online and Punta Cana, Dominican Republic. Association for Computational Linguistics.