CALIBRATING SEQUENCE LIKELIHOOD IMPROVES CONDITIONAL LANGUAGE GENERATION

Yao Zhao

yaozhaoyz@google.com

Misha Khalman khalman@google.com Rishabh Joshi rishabhjoshi@google.com

Shashi Narayan

shashinarayan@google.com

Mohammad Saleh msaleh@google.com Peter J. Liu peterjliu@google.com

Google Research, Brain Team

ABSTRACT

Conditional language models are predominantly trained with maximum likelihood estimation (MLE), giving probability mass to sparsely observed target sequences. While MLE trained models assign high probability to plausible sequences given the context, the model probabilities often do not accurately rank-order generated sequences by quality. This has been empirically observed in beam search decoding as output quality degrading with large beam sizes, and decoding strategies benefiting from heuristics such as length normalization and repetition-blocking. In this work, we introduce sequence likelihood calibration (SLiC) where the likelihood of model generated sequences are calibrated to better align with reference sequences in the model's latent space. With SLiC, decoding heuristics become unnecessary and decoding candidates' quality significantly improves regardless of the decoding method. Furthermore, SLiC shows no sign of diminishing returns with model scale, and presents alternative ways to improve quality with limited training and inference budgets. With SLiC, we exceed or match SOTA results on a wide range of generation tasks spanning abstractive summarization, question generation, abstractive question answering and data-to-text generation, even with modest-sized models.

1 INTRODUCTION

Conditional language generation aims to generate natural language text based on input context, and includes many useful and hard tasks such as abstractive summarization (Mani, 2001; Nenkova and McKeown, 2011), generative question answering (Bajaj et al., 2016), question generation (Zhou et al., 2017) and data-to-text (Wiseman et al., 2017; Gardent et al., 2017) tasks. Pretraining large Transformer encoder-decoder models and fine-tuning them on downstream tasks is the common paradigm to address these tasks (Raffel et al., 2020; Lewis et al., 2019; Tay et al., 2022; Zhang et al., 2019a).

Conditional language generation tasks are modeled by learning the probability of a target sequence \mathbf{y} given a context sequence \mathbf{x} . Since directly modeling sequence probability $P(\mathbf{y}|\mathbf{x})$ over all possible generated text sequences is intractable, the canonical solution is to auto-regressively factor the probability and share the parameters at all token prediction steps as $P_{\theta}(\mathbf{y}|\mathbf{x}) = \prod_{t=0}^{l} P_{\theta}(y^{t}|y^{0}...y^{t-1},\mathbf{x})$, where l is the sequence length. These models are often trained with maximum likelihood estimation (MLE) over observed target sequences. The learning objective thus becomes $L = \sum_{i}^{N} -log(P_{\theta}(y_{i}|\mathbf{x}_{i})) = \sum_{i}^{N} \sum_{t=0}^{l} -log(P_{\theta}(y_{i}^{t}|y_{0}^{0}...y_{i}^{t-1},\mathbf{x}))$, where N is the number of training instances. It is also referred to as next token prediction loss as it is mathematically equivalent.

In the ideal setting of MLE training, a large number of target sequences are observed for each context, and the relative frequencies of output sequences can calibrate the assigned model probabilities. However, in practice most language generation training datasets have only a single target sequence

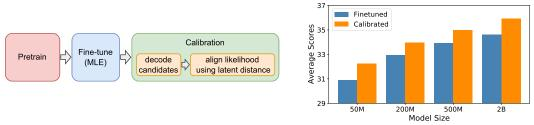


Figure 1: Calibrating sequence likelihood improves language generation across model scales. Scores are averaged ROUGE across 4 datasets (R_m in subsection 3.2)

given the context. While the subsequent MLE trained models learn to assign relatively high probability to plausible sequences, they lack the direct supervision to compare such sequences, and solely rely on models' generalization capability. We refer to this phenomenon as models' sequence likelihood not being *calibrated*. Prior works (Liu and Liu, 2021; Liu et al., 2022) has shown that the correlation between sequence probability and its quality for MLE trained models can be low. Liu et al. (2022) attributed this similarly as the deterministic (one-point) target distribution problem. Exposure bias (Ranzato et al., 2016) further aggravates the problem, as sequence likelihood estimation is noisier when models' decoded sequences shift from exposed training data distribution.

Many effective heuristics have been proposed during training and decoding to combat the problem of uncalibrated sequence likelihood. Label smoothing (Szegedy et al., 2016) prevents the network from becoming over-confident towards the observed target. This is particularly necessary in language generation, since the gold target represents just one of many possibilities. It has been observed that increasing number of decoding candidates past a certain point leads to worse quality for beam search decoding (Yang et al., 2018; Koehn and Knowles, 2017) and sampling (Adiwardana et al., 2020). An optimal number of decoding candidates is often determined empirically by decoding models on the validation set and measuring their performance. Using length normalization is also essential for beam search decoding (Wu et al., 2016) and sampling (Adiwardana et al., 2020) as models tend to underestimate sequence likelihood of longer sentences. Repetition is another common failure mode when models overestimate the probability of repeated sequences (Holtzman et al., 2019). Trigram blocking (Paulus et al., 2018) and nucleus sampling (Holtzman et al., 2020) have been used to interrupt repeating sequences. These techniques are pervasive and often the default in modern Transformer libraries (Wolf et al., 2020; Lewis et al., 2019; Raffel et al., 2020; Zhang et al., 2019a).

Since the lack of observed target sequences in MLE training is the root problem, solutions involving learning with multiple sequence candidates have been proposed to directly address it. They can be loosely put in three categories: (1) reinforcement learning with sequence-level rewards (Paulus et al., 2018; Ziegler et al., 2019; Stiennon et al., 2020); (2) two-stage systems that generate and rerank candidates (Liu and Liu, 2021; Ravaut et al., 2022b; Liu et al., 2022); and (3) multi-task learning with sequence-level losses (Edunov et al., 2018; Liu et al., 2022). Refer to Related Works (section 4) for a more comprehensive discussion.

In this paper, we propose to first decode candidates from a fine-tuned model on its own training dataset, and then continue training the model with a new objective. The new objective aims to align candidates' sequence likelihoods according to their similarities to the target sequence in the model's latent space. We refer to this process as **sequence likelihood calibration** (SLiC). Our approach is related to multi-task learning with sequence-level losses in Liu et al. (2022). However, we propose a simple yet effective recipe that eliminates decoding heuristics and doesn't risk directly optimizing the same metrics that are used to report text generation quality. Unlike reinforcement learning, it is a one-time offline process that avoids costly online decoding processes. Also, when compared to two-stage reranking systems, it doesn't require a separate reranking model that incurs additional complexity and compute. As depicted in Figure 1, our calibration stage naturally extends the current paradigm of pretraining and fine-tuning, and we show that calibrated models have strong improvements over fine-tuned-only models across model sizes.

Our main contributions include:

• Proposed a sequence likelihood calibration (SLiC) stage that consistently improves model quality, exceeding or matching state-of-the-art results on abstractive summarization, generative question answering, question generation and data-to-text generation tasks.

- Proposed a novel calibration similarity metric between model decodes and targets measured in the model's latent space rather than resorting to external metrics or human feedback.
- Demonstrated that SLiC eliminates the need for popular decoding heuristics, such as beam size optimization, length normalization and repetition prevention for the calibrated models.
- Demonstrated that SLiC has persistent significant benefits on model performance even as the number of model parameters scales up. Under the same inference budget, smaller calibrated models might outperform larger counterparts by decoding more candidates.

2 CALIBRATING SEQUENCE LIKELIHOOD

We extend the common paradigm of pretraining and fine-tuning by introducing a third calibration stage, SLiC. As shown in Algorithm 1, we first decode *m* candidates $\{\hat{\mathbf{y}}\}_m$ from a fine-tuned model $P_{\theta_{ft}}(\mathbf{y}|\mathbf{x})$ on fine-tuning dataset $\{\mathbf{x}, \bar{\mathbf{y}}\}_n$ and then calibrate the fine-tuned model by continuing training on our proposed loss: $\mathcal{L}(\theta) = \sum_b L^{\text{cal}}(\theta, s; \mathbf{x}, \bar{\mathbf{y}}, \{\hat{\mathbf{y}}\}_m) + \lambda L^{\text{reg}}(\theta, \theta_{ft}; \mathbf{x}, \bar{\mathbf{y}})$, where L^{cal} and L^{reg} are the calibration and regularization losses. $s = s(\hat{\mathbf{y}}, \bar{\mathbf{y}}; \mathbf{x})$ measures the similarity between the candidate $\hat{\mathbf{y}}$ and the target $\bar{\mathbf{y}}$ conditioned on the context \mathbf{x} . We discuss choices of *s*, L^{cal} , L^{reg} and decode strategies $\hat{\mathbf{y}} \sim P_{\theta}(\mathbf{y}|\mathbf{x})$ in the following sections.

Algorithm 1 Calibrating Sec	juence Likelihood
-----------------------------	-------------------

2.1 SIMILARITY FUNCTION

For a given output sequence \mathbf{y} , we take the decoder output hidden states $\mathbf{e}^{L \times D} = emb(\mathbf{y}, \mathbf{x})$ as its representations, where L is the number of tokens and D is the hidden states dimension. Between a candidate $\hat{\mathbf{y}}$'s representations $\hat{\mathbf{e}}$ and the target $\bar{\mathbf{y}}$'s representations $\bar{\mathbf{e}}$, we calculate their cosine similarities on spans of n tokens and aggregate them across the sequences with a F-measured based function F_n . Notation of F_n , P_n , R_n are same as in BERTScore (Zhang et al., 2019b).

$$s_{\theta}(\hat{\mathbf{y}}, \bar{\mathbf{y}}; \mathbf{x}) = \sum_{n} F_{n}(\hat{\mathbf{e}}, \bar{\mathbf{e}}) = \sum_{n} F_{n}(emb(\hat{\mathbf{y}}, \mathbf{x}), emb(\bar{\mathbf{y}}, \mathbf{x})) \qquad F_{n} = 2\frac{P_{n} \times R_{n}}{P_{n} + R_{n}}$$
$$P_{n}(\hat{\mathbf{e}}, \bar{\mathbf{e}}) = \frac{1}{|\hat{\mathbf{e}}|} \sum_{\hat{\mathbf{e}}_{i:i+n}} \max_{\bar{\mathbf{e}}_{j:j+n}} \hat{\mathbf{e}}_{i:i+n}^{T} \bar{\mathbf{e}}_{j:j+n} \qquad R_{n}(\hat{\mathbf{e}}, \bar{\mathbf{e}}) = \frac{1}{|\bar{\mathbf{e}}|} \sum_{\bar{\mathbf{e}}_{j:j+n}} \max_{\hat{\mathbf{e}}_{i:i+n}} \hat{\mathbf{e}}_{i:i+n}^{T} \bar{\mathbf{e}}_{j:j+n}$$

Compared to BERTScore, we use our models' decoder output representations instead of BERT encoder representations and also consider matching on spans of n = 1, 2, 4, 8 tokens rather than 1.

Compared to using external metrics, such as ROUGE, BERTScore, this scoring function has a few advantages: (1) it adds very little compute cost, does not require extra model or out-of-graph computation; (2) it differs from the metrics that we evaluate the generation systems with and mitigates the risk of directly optimizing towards those imperfect metrics (Paulus et al., 2018; Stiennon et al., 2020); (3) it is conditioned on the context $s(\hat{\mathbf{y}}, \bar{\mathbf{y}}; \mathbf{x})$, as opposed to metrics in the form of $s(\hat{\mathbf{y}}, \bar{\mathbf{y}})$.

2.2 CALIBRATION LOSS

The calibration loss $L^{cal}(\theta, s; \mathbf{x}, \bar{\mathbf{y}}, \{\hat{\mathbf{y}}\}_m)$ aims to align models' decoded candidates' sequence likelihood $P_{\theta}(\hat{\mathbf{y}}|\mathbf{x})$ according to their similarity with the target sequence $s(\hat{\mathbf{y}}, \bar{\mathbf{y}}; \mathbf{x})$. Given the context \mathbf{x} , target $\bar{\mathbf{y}}$ and a set of candidates $\{\hat{\mathbf{y}}\}_m$, we consider the following 4 loss types. **Rank** loss optimizes the ranking order of positive and negative candidates pairs $\hat{\mathbf{y}}_+, \hat{\mathbf{y}}_-$ uniformly sampled from $\{\hat{\mathbf{y}}\}_m$ where $s(\hat{\mathbf{y}}_+, \bar{\mathbf{y}}; \mathbf{x}) > s(\hat{\mathbf{y}}_-, \bar{\mathbf{y}}; \mathbf{x})$. **Margin** loss maximizes the sequence probability gap of positive and negative candidates pairs. List-wise rank loss optimizes the ranking orders of a list of candidates, where i, j are positions of $\hat{\mathbf{y}}_i, \hat{\mathbf{y}}_j$ in the set $\{\hat{\mathbf{y}}\}_m$ sorted by $s(\hat{\mathbf{y}}, \bar{\mathbf{y}}; \mathbf{x})$. It is the contrastive loss used in BRIO (Liu et al., 2022). Expected reward loss (or expected minimum risk) maximizes the expected similarity of a list of candidates (Edunov et al., 2018).

$$L_{\text{rank}}^{\text{cal}} = \max(0, \beta - \log P_{\theta}(\hat{\mathbf{y}}_{+}|\mathbf{x}) + \log P_{\theta}(\hat{\mathbf{y}}_{-}|\mathbf{x}))$$

$$L_{\text{margin}}^{\text{cal}} = \max(0, \beta(s(\hat{\mathbf{y}}_{+}, \bar{\mathbf{y}}; \mathbf{x}) - s(\hat{\mathbf{y}}_{-}, \bar{\mathbf{y}}; \mathbf{x})) - \log P_{\theta}(\hat{\mathbf{y}}_{+}|\mathbf{x}) + \log P_{\theta}(\hat{\mathbf{y}}_{-}|\mathbf{x}))$$

$$L_{\text{list rank}}^{\text{cal}} = \sum_{i < j} \max(0, \beta|i - j| - \log P_{\theta}(\hat{\mathbf{y}}_{i}|\mathbf{x}) + \log P_{\theta}(\hat{\mathbf{y}}_{j}|\mathbf{x})) \qquad (1)$$

$$L_{\text{reward}}^{\text{cal}} = \sum_{i} \left[-s(\hat{\mathbf{y}}_{i}, \bar{\mathbf{y}}; \mathbf{x}) * \frac{P_{\theta}(\hat{\mathbf{y}}_{i}|\mathbf{x})}{\sum_{i} P_{\theta}(\hat{\mathbf{y}}_{i}|\mathbf{x})} \right]$$

 β values for all losses are chosen empirically for each loss type in subsection 3.3.

2.3 REGULARIZATION LOSS

We consider two alternate types of regularization loss L^{reg} to prevent models from deviating significantly from their fine-tuned MLE objective: **Cross entropy** is the standard fine-tuning MLE objective used in (Liu et al., 2022). **KL divergence** directly minimizes the probability distribution distance between the calibrated model and the fine-tuned model at each token on observed target sequence. The regularization losses are both on token level.

$$L_{\rm ce}^{\rm reg} = \sum_{t} -\log P_{\theta}(\bar{y}_t | \bar{\mathbf{y}}_{t-1}, \mathbf{x}) \quad L_{\rm kl}^{\rm reg} = \sum_{t} P_{\theta}(\bar{y}_t | \bar{\mathbf{y}}_{t-1}, \mathbf{x}) \log \frac{P_{\theta}(\bar{y}_t | \bar{\mathbf{y}}_{t-1}, \mathbf{x})}{P_{\theta_{ft}}(\bar{y}_t | \bar{\mathbf{y}}_{t-1}, \mathbf{x})}$$
(2)

2.4 CANDIDATES DECODING METHODS

We consider the following decoding methods for SLiC:

Beam Search is the standard best-first algorithm to solve the intractable maximum likelihood optimization for sequence-to-sequence models (Tillmann and Ney, 2003; Li et al., 2016; Wiseman et al., 2017; Chen et al., 2018).

Diverse Beam Search (DBS; Vijayakumar et al., 2016) generates a list of diverse outputs by dividing the beam search budget into groups and enforcing dissimilarity between groups of beams. It strikes balance between quality and diversity and is often the best strategy for two-stage reranking systems (Liu and Liu, 2021; Ravaut et al., 2022b; Liu et al., 2022).

Nucleus Sampling (Holtzman et al., 2020) only samples high-probable tokens within cumulative probability p at each step of the decoding. It produces diverse candidates while preventing sampling very low quality ones.

3 EXPERIMENTS

3.1 TASKS AND DATASETS

For abstractive summarization tasks, we choose **CNN/DailyMail** (Hermann et al., 2015; See et al., 2017), **XSUM** (Narayan et al., 2018), **RedditTIFU-long** (Kim et al., 2019) and **SAMSum** (Gliwa et al., 2019) due to their diversity in domain, style, abstractiveness, and summary lengths. For question answering related tasks, we choose generative question answering given context **MSMARCO NLG** (Bajaj et al., 2016) and its reverse problem of question generation **SQuAD QG** (Zhou et al., 2017; Du et al., 2017). For data-to-text tasks, we choose text generation given structured data **WebNLG-en** (Gardent et al., 2017) and common concepts reasoning **CommonGen** (Lin et al., 2020). More details of datasets can be found at Appendix A along with their statistics.

3.2 MODEL TRAINING AND EVALUATION DETAILS

We follow the PEGASUS pretraining (Zhang et al., 2019a) and extend transformer model sizes to $PEGASUS_{SMALL}$ (50M), $PEGASUS_{BASE}$ (200M), $PEGASUS_{LARGE}$ (500M) and $PEGASUS_{2B}$ (2B).¹ Different from the original paper, we use a sentencepiece 96k vocabulary with byte-fallback (Kudo, 2018) and pretraining batch size of 4096 across all models. See Appendix B for model dimensions.

In all experiments, we use learning rate $lr = 10^{-4}$, and batch sizes of 512 to finetune and 64 to calibrate models. We use beam search to generate calibration candidates and evaluate the calibrated models, unless specified otherwise.

In our ablation studies (subsection 3.3), benefits analysis (subsection 3.4), and scaling experiments (subsection 3.5), we use models pretrained to 500,000 steps and conduct experiments on 4 datasets (CNN/DailyMail, XSUM, RedditTIFU-long and SAMSum). For ablation studies and benefits analysis, we use PEGASUS_{LARGE}. We report ROUGE 1/2/L (Lin, 2004)² for each dataset on **validation** splits and their overall score R_m defined as geometric mean of ROUGE 1/2/L averaged across datasets, $R_m = \frac{1}{4} \sum_d \sqrt[3]{R_1 R_2 R_L}$.

For the final results (subsection 3.6), we pretrain PEGASUS_{2B} model to 2.5M steps, fine-tune it on all 8 datasets, calibrate them using the same recipe and report numbers on the **test** split (unless specified otherwise). We use corresponding standard evaluation scripts for each dataset.³

3.3 Ablation Studies of Calibration

Ablation experiment results discussed below can be found in Table 1.

Table 1: Ablation of the sequence likelihood calibration method. Shared hyper-parameters are held as constant within each comparison group but vary between groups (Appendix C). Δ is the relative improvements of overall score R_m compared with the fine-tuned model.

Ablation	CNN/DailyMail	XSUM	RedditTIFU-long	SAMSum	Δ
	R1/R2/RL	R1 / R2 / RL	R1 / R2 / RL	R1 / R2 / RL	avg
fine-tuned	44.74/21.83/41.92	47.23/24.31/39.12	26.84/9.08/21.92	53.67/29.35/44.75	0.00%
similarity function	ı				
ROUGE	46.47/22.49/43.63	47.86/24.55/39.58	29.92/9.83/23.93	54.82/30.15/45.30	3.26%
decoder repr	46.55/22.50/43.69	47.88/24.62/39.62	29.86/9.84/23.91	54.72/29.96/45.10	3.20%
token emb	46.51/22.48/43.67	47.04/23.63/38.39	29.78/9.69/23.46	53.71/29.38/44.75	1.64%
calibration loss					
rank	46.73/22.70/43.85	48.11/24.80/40.06	30.34/9.80/24.32	55.19/30.46/46.32	4.27%
margin	46.11/22.46/43.30	47.62/24.81/39.89	30.84/9.97/24.37	54.58/30.10/45.92	3.63%
list rank	46.62/22.88/43.76	47.93/24.57/39.67	30.87/9.65/24.46	54.56/29.81/45.17	3.49%
reward	46.49/22.55/43.63	47.77/24.48/39.49	30.99/9.95/24.39	54.42/29.98/45.56	3.47%
regularization los	s				
none	46.54/22.44/43.68	47.51/24.70/39.82	30.73/9.68/24.05	55.07/30.07/45.60	3.48%
cross entropy	46.73/22.70/43.85	48.11/24.80/40.06	29.96/9.72/23.82	55.19/30.46/46.32	4.06%
KL divergence	46.80/22.83/43.98	47.96/24.92/40.09	30.73/9.68/24.05	54.87/30.20/45.95	4.09%
candidates decod	ing method				
beam search	46.50/22.48/43.66	47.82/24.65/39.67	31.04/9.96/24.37	54.66/30.27/45.46	3.70%
diverse beam	46.31/22.48/43.47	47.79/24.53/39.51	31.00/9.95/24.08	54.57/29.67/45.55	3.26%
nucleus	46.45/22.46/43.54	47.67/24.50/39.47	31.09/10.01/24.31	54.61/30.04/45.63	3.51%
calibration check	point selection				
ROUGE	46.66/22.66/43.84	48.03/24.78/39.79	30.94/9.98/24.43	54.63/30.03/45.79	3.96%
perplexity	47.36/24.02/44.45	47.96/24.74/39.78	31.04/10.08/24.53	54.65/30.11/46.00	4.93%

¹Approximated size, accurate sizes are reported in Appendix B.

²Using pypi package rouge-score. We report rougeLsum for ROUGE-L.

³For summarization datasets, we use pypi package rouge-score. For SQuAD QG and MSMARCO NLG, we use the original evaluation scripts provided by Du et al. (2017) and Bajaj et al. (2016), respectively. For WebNLG-en and CommonGen, we use the versions from the GEM benchmark (Gehrmann et al., 2021) and report using the GEM evaluation framework. Those scripts mainly differ in text tokenization methods.

Similarity Function We compare our proposed similarity function, using models' latent states at decoder output representation $s_{\theta}(\hat{\mathbf{y}}, \bar{\mathbf{y}}; \mathbf{x})$ (subsection 2.1), to directly optimizing the evaluation metric ROUGE. They perform similarly on all datasets even when evaluation metrics are ROUGE scores. We also test a variant of our similarity function by replacing decoder representation $emb(\mathbf{y}, \mathbf{x})$ with token embeddings. This variant has lower performance, which suggests benefits of contextualized and input-dependent representations.

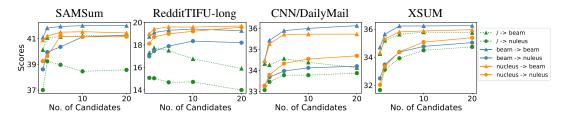
Calibration Loss Calibrated models with all loss types significantly improve over fine-tuned-only models. Rank loss performs the best followed by margin, list rank and then reward. Reward maximization has the advantage of no hyper-parameters β (Equation 1) to sweep while rank and margin loss have smaller training memory footprints. Rank loss showing the best gain indicates that relative ordering of candidates is more important than the absolute value of their similarity to the target.

Regularization Loss Cross entropy and KL divergence regularization perform similarly. About 85% of the calibration gain remains if regularization is removed.

Calibration Candidates Decoding Method We choose hyper-parameters for calibration candidates decoding methods based on validation set. The optimal decoding method is dataset dependent, however the differences between methods are small and the worst method achieves 90% of the gains of the best one. Beam search yields the highest average quality. This is opposite to the findings in the two-stage reranking systems (Liu and Liu, 2021; Ravaut et al., 2022b; Liu et al., 2022), where more diverse decoding strategies are preferred.

Checkpoint Selection for Fine-tuned Model We compare ROUGE-selected and perplexityselected checkpoints. The experiments show that starting calibration from the perplexity-selected checkpoint yields same or better performance with the biggest gap on CNN/DailyMail dataset.

TL;DR: We recommend a simple recipe: select the fine-tuned model's checkpoint by its validation set perplexity; decode candidates using beam search; calibrate the model with rank loss and KL divergence regularization.



3.4 BENEFITS OF CALIBRATED SEQUENCE LIKELIHOOD

Figure 2: Effect of decoding methods on calibrated and fine-tuned only models. Colors indicate calibration method. Markers indicate evaluation decoding method. Hyper-parameters at Appendix D.

Calibrated models' quality monotonically improves as the number of decoding candidates increase,⁴ regardless of the calibration-decoding and evaluation-decoding methods, as shown in Figure 2. On the other hand, fine-tuned-only models suffer from decreased quality when the number of decodes exceeds an optimal value. Once a model is calibrated with either decoding method, it performs well with both at evaluation time. Decoding with beam search yields higher scores, verified up to 20 decodes. When the calibration-decoding and the evaluation-decoding method align, the final quality is slightly better than the mismatched settings. CNN/DailyMail, XSUM, and SAMSum datasets work best with beam search, however RedditTIFU-long works better with nucleus sampling and decoding it with a larger number of candidates may achieve better results.

Calibrated models do not require length normalization. As shown in Table 2, length normalization (commonly implemented as α for beam search) is essential for fine-tuned-only models which bias towards longer sequences at decoding time. In contrast, length normalization has minimal effect on calibrated models.

⁴At evaluation-decoding time, the candidate with the highest sequence probability is selected to compute quality for both beam search and nucleus sampling.

Calibrated models suffer from far fewer repetitions. The repetition rate (rep%) measures a common mode of model failures. It is defined as the percentage of examples that contain any kind of consecutive repeated word n-grams, While length normalization helps general quality on the fine-tuned-only models, it leads to a side-effect of higher repetitions. Calibrated models, with or without length normalization, have a much lower repetition rate. When we compare with the repetition rate in the gold reference (repetition may occur naturally), calibrated models without length normalization have similar or lower repetition rate.

Table 2: Comparison between fine-tuned only models and calibrated models with or w/o brevity penalty α on overall quality (R1 / R2 / RL) and repetitions' occurrence percentage (rep%). Hyperparameters at Appendix E.

SLiC	α	CNN/DailyMa	ail	XSUM	XSUM		RedditTIFU-long		SAMSum	
		R1 / R2 / RL	rep%	R1 / R2 / RL	rep%	R1 / R2 / RL	rep%	R1 / R2 / RL	rep%	avg
gold	reference	-	0.03	-	0.01	-	0.09		0.05	
X	X	39.37/19.67/36.89	0.03	46.96/24.29/39.19	0.03	26.62/8.91/21.77	0.26	50.28/27.25/42.69	0.00	-5.15%
X	1	44.74/21.83/41.92	0.13	47.23/24.31/39.12	0.07	26.84/9.08/21.92	0.90	53.67/29.35/44.75	0.20	0.00%
1	X	46.44/22.38/43.57	0.02	47.57/24.42/39.46	0.03	30.99/9.95/24.39	0.03	54.42/29.98/45.56	0.00	3.31%
1	1	46.49/22.55/43.63	0.03	47.77/24.48/39.49	0.03	30.98/9.96/24.30	0.12	54.64/30.01/45.17	0.08	3.42%

TL;DR: Calibrated models do not require decoding heuristics such as beam size optimization, length normalization and repetition blocking.

3.5 SCALING PROPERTIES OF CALIBRATED MODELS

Scaling properties are important for projecting a technique's future relevance as models scale up (Kaplan et al., 2020a). In Figure 3, we compare generation quality versus inference compute at different model sizes and number of decoding candidates using beam search. Appendix F describes the method to estimate inference compute FLOPs.

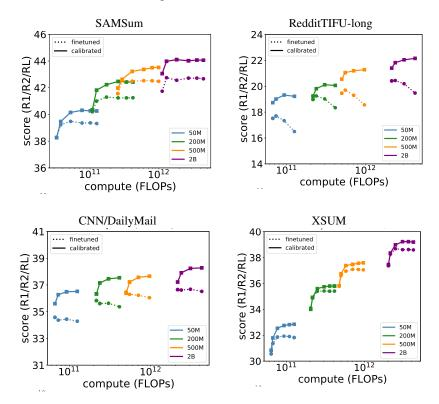


Figure 3: Quality and inference compute trade-off comparison between fine-tuned only and calibrated models. Inference compute is scaled by increasing model parameters (different colors) and number of decoding candidates (dots on the same line). Hyper-parameters at Appendix G.

As mentioned earlier in subsection 3.4, fine-tuned-only models have optimal decoding beam sizes while calibrated models' performance monotonically increase with larger decoding beam sizes. Even in the case of greedy decoding (beam size of 1), the calibrated models' performance exceeds the fine-tuned-only models, by a large margin for some datasets (CNN/DailyMail and RedditTIFU-long). Their gaps grow larger with increasing number of beam sizes.

The magnitude of quality improvement from calibration persists over models sizes spanning from 50M to 2B. There is no obvious sign of diminishing return as model size scales up.

Inference compute may be used for decoding rather than on larger models. A calibrated model, once trained, can improve its performance by decoding more candidates, usually more effectively in the beginning, although returns diminish over 10 candidates. In some cases (SAMSum and especially CNN/DailyMail), a smaller model decoding more candidates can beat a larger one at both quality and efficiency.

TL;DR: Calibration benefits persist as model sizes scale up. Smaller calibrated models can outperform larger ones under the same inference compute budget.

3.6 FINAL RESULTS

We calibrate the fine-tuned PEGASUS_{2B} models on 8 language generation tasks using the simple recipe identified in subsection 3.3 and evaluate them with beam search without decoding heuristics (subsection 3.4). The only hyper-parameter we optimize for SLiC is learning rate lr (Appendix H). We use beam size 5 for fine-tuned-only models and 10 for calibrated models.

As shown in Table 3, calibrated models show consistent improvement over fine-tuned-only models across datasets and tasks. Overall, our calibrated models exceed or match the SOTA models on all datasets. On XSUM, SAMSum, WebNLG-en and CommonGen, our calibrated 2B models are ten to a hundred times smaller than the SOTA models.

Table 3: Calibrated $PEGASUS_{2B}$ comparing with prior SOTA results: $BRIO^{a}$ (Liu et al., 2022), ULL^{b} (Tay et al., 2022), ST-MoE^c(Zoph et al., 2022), UniLMv2^d(Bao et al., 2020), Masque^e(Nishida et al., 2019), and BART+R3F^f(Aghajanyan et al., 2021). \dagger is on validation set. * is on unknown split. See hyper-parameters in Appendix H.

Dataset	Prior SOTA		Our fine-tuned (2B)	Our calibrated (2B)
	#params	R1 / R2 / RL	R1 / R2 / RL	R1 / R2 / RL
CNN/DailyMail	340M ^a	47.78/23.55/44.57	44.31/21.91/41.41	47.97/24.18/44.88
XSUM	268B ^c	-/27.1/-	49.57/26.77/41.41	49.77/27.09/42.08
RedditTIFU-long	340M ^f	30.31/10.98/24.74*	28.73/10.12/23.24	32.03/11.13/25.51
SAMSum	20B ^b	-/29.60/-	53.64/29.21/44.83	54.37/29.88/45.89
SQuAD QG	110M ^d	-/-/52.13	-/-/52.59	-/-/53.28
MSMARCO NLG †	UNK ^e	-/-/69.77	-/-/70.73	-/-/71.06
WebNLG-en	20B ^b	-/55.40/-	76.96/52.97/62.56	78.09/55.52/65.06
CommonGen [†]	20B ^b	-/37.40/-	66.49/36.17/58.82	68.95/38.49/60.13

TL;DR: PEGASUS_{2B} achieves SOTA results on a wide range of language generation tasks using a simple SLiC recipe while eliminating decoding heuristics.

4 RELATED WORKS

4.1 RL APPROACHES

Paulus et al. (2018) directly optimizes evaluation metric ROUGE in RL fine-tuning stage. One issue is that ROUGE metric does not enforce fluency. The authors found summaries to be not always readable and proposed that using a mixed training objective works better.

Ziegler et al. (2019); Stiennon et al. (2020) collects human judgements on fine-tuned models' decodes to train a reward model that ranks candidates according to human preferences. The supervised policy is then fine-tuned against the reward model using PPO. The authors found that optimizing their reward model results in better quality summaries than directly optimizing ROUGE.

4.2 TWO-STAGE RERANKING APPROACHES

SimCLS (Liu and Liu, 2021) proposes formulating text generation as a reference-free quality estimation problem assisted by contrastive learning. The first stage decodes candidates with diverse beam search and a RoBERTa based model is used to rank them in the second stage.

SummaReRanker (Ravaut et al., 2022a) observes improved performance when training the generation and the reranking models on two non-overlapping halves of the fine-tuning data compared to training two models on the same data.

Lee et al. (2021) trains a discriminative reranker for neural machine translation that predicts the observed distribution of BLEU scores over the n-best list.

BRIO (Liu et al., 2022) includes a two-stage reranking system that uses sequence-to-sequence generation models. It is shown that the sequence-to-sequence reranker has better performance than encoder-only models in providing ranking scores.

4.3 MULTI TASK LEARNING WITH SEQUENCE-LEVEL LOSS

Edunov et al. (2018) surveys a range of classical objective functions for structured prediction and apply them to sequence-to-sequence models. Their experiments showed that combining sequence-level objectives with token-level objectives yields improved performance on translation and summa-rization datasets.

Sun and Li (2021) combines contrastive learning objective with negative log-likelihood to decrease the likelihood of the model generated "silver" summaries meanwhile increasing the likelihood of the "gold" references.

BRIO (Liu et al., 2022) demonstrates that multi task learning of sequence candidates with contrastive reranking and token-level generation has better performance compared to a two-stage reranking system. The ranking order is determined by similarity to target using external metrics (ROUGE, BERTScore). Models trained to rank by ROUGE also perform well measured on BERTScore and vice versa.

Lukasik et al. (2020) extends label smoothing from classification tasks to semantic label smoothing for sequence-to-sequence learning. Their technique adds sequence-level losses that smooth over well-formed relevant sequences that are similar to the target sequence semantically and on n-gram level.

5 CONCLUSION

We propose adding a third stage of sequence likelihood calibration (SLiC) after the pretraining and fine-tuning stages for conditional language generation. The calibration process decodes candidates from the fine-tuned model, and continues training to align their sequence likelihood according to their similarity to the target sequence in the model's latent space. A simple yet effective recipe for SLiC is selecting the fine-tuned model's checkpoint by perplexity, decoding candidates with beam search, calibrating with rank loss and KL divergence regularization. We are able to eliminate all decoding heuristics for calibrated models. The benefits of calibration persist as models scale up in size. Smaller calibrated models might outperform larger ones under the same inference compute budget. By calibrating a PEGASUS_{2B} model, we exceed or match state-of-the-art results on 8 datasets spanning abstractive summarization, generative question answering, question generation and data-to-text tasks.

ACKNOWLEDGEMENT

We thank David Grangier for early and engaging discussions, and Noah Fiedel for feedback on the paper.

REFERENCES

- Daniel Adiwardana, Minh-Thang Luong, David R So, Jamie Hall, Noah Fiedel, Romal Thoppilan, Zi Yang, Apoorv Kulshreshtha, Gaurav Nemade, Yifeng Lu, et al. 2020. Towards a human-like open-domain chatbot. arXiv preprint arXiv:2001.09977.
- Armen Aghajanyan, Akshat Shrivastava, Anchit Gupta, Naman Goyal, Luke Zettlemoyer, and Sonal Gupta. 2021. Better fine-tuning by reducing representational collapse. In *International Conference on Learning Representations*.
- Payal Bajaj, Daniel Campos, Nick Craswell, Li Deng, Jianfeng Gao, Xiaodong Liu, Rangan Majumder, Andrew McNamara, Bhaskar Mitra, Tri Nguyen, Mir Rosenberg, Xia Song, Alina Stoica, Saurabh Tiwary, and Tong Wang. 2016. Ms marco: A human generated machine reading comprehension dataset.
- Hangbo Bao, Li Dong, Furu Wei, Wenhui Wang, Nan Yang, Xiaodong Liu, Yu Wang, Songhao Piao, Jianfeng Gao, Ming Zhou, and Hsiao-Wuen Hon. 2020. Unilmv2: Pseudo-masked language models for unified language model pre-training. ArXiv.
- Yining Chen, Sorcha Gilroy, Andreas Maletti, Jonathan May, and Kevin Knight. 2018. Recurrent neural networks as weighted language recognizers. In *Proceedings of the 2018 Conference of the North American Chapter of the Association for Computational Linguistics: Human Language Technologies, Volume 1 (Long Papers)*, pages 2261–2271, New Orleans, Louisiana. Association for Computational Linguistics.
- Xinya Du, Junru Shao, and Claire Cardie. 2017. Learning to ask: Neural question generation for reading comprehension. In *Proceedings of the 55th Annual Meeting of the Association for Computational Linguistics (Volume 1: Long Papers)*, pages 1342–1352, Vancouver, Canada. Association for Computational Linguistics.
- Sergey Edunov, Myle Ott, Michael Auli, David Grangier, and Marc'Aurelio Ranzato. 2018. Classical structured prediction losses for sequence to sequence learning. In *Proceedings of the 2018 Conference of the North American Chapter of the Association for Computational Linguistics: Human Language Technologies, Volume 1 (Long Papers)*, pages 355–364, New Orleans, Louisiana. Association for Computational Linguistics.
- Claire Gardent, Anastasia Shimorina, Shashi Narayan, and Laura Perez-Beltrachini. 2017. The WebNLG challenge: Generating text from RDF data. In *Proceedings of the 10th International Conference on Natural Language Generation*, pages 124–133, Santiago de Compostela, Spain. Association for Computational Linguistics.
- Sebastian Gehrmann, Tosin Adewumi, Karmanya Aggarwal, Pawan Sasanka Ammanamanchi, Anuoluwapo Aremu, Antoine Bosselut, Khyathi Raghavi Chandu, Miruna-Adriana Clinciu, Dipanjan Das, Kaustubh Dhole, Wanyu Du, Esin Durmus, Ondřej Dušek, Chris Chinenye Emezue, Varun Gangal, Cristina Garbacea, Tatsunori Hashimoto, Yufang Hou, Yacine Jernite, Harsh Jhamtani, Yangfeng Ji, Shailza Jolly, Mihir Kale, Dhruv Kumar, Faisal Ladhak, Aman Madaan, Mounica Maddela, Khyati Mahajan, Saad Mahamood, Bodhisattwa Prasad Majumder, Pedro Henrique Martins, Angelina McMillan-Major, Simon Mille, Emiel van Miltenburg, Moin Nadeem, Shashi Narayan, Vitaly Nikolaev, Andre Niyongabo Rubungo, Salomey Osei, Ankur Parikh, Laura Perez-Beltrachini, Niranjan Ramesh Rao, Vikas Raunak, Juan Diego Rodriguez, Sashank Santhanam, João Sedoc, Thibault Sellam, Samira Shaikh, Anastasia Shimorina, Marco Antonio Sobrevilla Cabezudo, Hendrik Strobelt, Nishant Subramani, Wei Xu, Diyi Yang, Akhila Yerukola, and Jiawei Zhou. 2021. The GEM benchmark: Natural language generation, its evaluation and metrics. In *Proceedings of the 1st Workshop on Natural Language Generation, Evaluation, and Metrics (GEM 2021)*, pages 96–120, Online. Association for Computational Linguistics.
- Bogdan Gliwa, Iwona Mochol, Maciej Biesek, and Aleksander Wawer. 2019. SAMSum corpus: A human-annotated dialogue dataset for abstractive summarization. In *Proceedings of the 2nd Workshop on New Frontiers in Summarization*, pages 70–79, Hong Kong, China. Association for Computational Linguistics.

- Karl Moritz Hermann, Tomas Kocisky, Edward Grefenstette, Lasse Espeholt, Will Kay, Mustafa Suleyman, and Phil Blunsom. 2015. Teaching machines to read and comprehend. In Advances in neural information processing systems, pages 1693–1701.
- Ari Holtzman, Jan Buys, Li Du, Maxwell Forbes, and Yejin Choi. 2020. The curious case of neural text degeneration. In *International Conference on Learning Representations*.
- Ari Holtzman, Jan Buys, Maxwell Forbes, and Yejin Choi. 2019. The curious case of neural text degeneration. *arXiv preprint arXiv:1904.09751*.
- Jared Kaplan, Sam McCandlish, Tom Henighan, Tom B Brown, Benjamin Chess, Rewon Child, Scott Gray, Alec Radford, Jeffrey Wu, and Dario Amodei. 2020a. Scaling laws for neural language models. arXiv preprint arXiv:2001.08361.
- Jared Kaplan, Sam McCandlish, Tom Henighan, Tom B. Brown, Benjamin Chess, Rewon Child, Scott Gray, Alec Radford, Jeffrey Wu, and Dario Amodei. 2020b. Scaling laws for neural language models. *CoRR*, abs/2001.08361.
- Byeongchang Kim, Hyunwoo Kim, and Gunhee Kim. 2019. Abstractive summarization of Reddit posts with multi-level memory networks. In Proceedings of the 2019 Conference of the North American Chapter of the Association for Computational Linguistics: Human Language Technologies, Volume 1 (Long and Short Papers), pages 2519–2531, Minneapolis, Minnesota. Association for Computational Linguistics.
- Philipp Koehn and Rebecca Knowles. 2017. Six challenges for neural machine translation. In *Proceedings of the First Workshop on Neural Machine Translation*, pages 28–39, Vancouver. Association for Computational Linguistics.
- Taku Kudo. 2018. Subword regularization: Improving neural network translation models with multiple subword candidates. *arXiv preprint arXiv:1804.10959*.
- Ann Lee, Michael Auli, and Marc'Aurelio Ranzato. 2021. Discriminative reranking for neural machine translation. In Proceedings of the 59th Annual Meeting of the Association for Computational Linguistics and the 11th International Joint Conference on Natural Language Processing (Volume 1: Long Papers), pages 7250–7264, Online. Association for Computational Linguistics.
- Mike Lewis, Yinhan Liu, Naman Goyal, Marjan Ghazvininejad, Abdelrahman Mohamed, Omer Levy, Ves Stoyanov, and Luke Zettlemoyer. 2019. Bart: Denoising sequence-to-sequence pre-training for natural language generation, translation, and comprehension. *arXiv preprint arXiv:1910.13461*.
- Jiwei Li, Will Monroe, Alan Ritter, Dan Jurafsky, Michel Galley, and Jianfeng Gao. 2016. Deep reinforcement learning for dialogue generation. In *Proceedings of the 2016 Conference on Empirical Methods in Natural Language Processing*, pages 1192–1202, Austin, Texas. Association for Computational Linguistics.
- Bill Yuchen Lin, Wangchunshu Zhou, Ming Shen, Pei Zhou, Chandra Bhagavatula, Yejin Choi, and Xiang Ren. 2020. CommonGen: A constrained text generation challenge for generative commonsense reasoning. In *Findings of the Association for Computational Linguistics: EMNLP 2020*, pages 1823–1840, Online. Association for Computational Linguistics.
- Chin-Yew Lin. 2004. ROUGE: A package for automatic evaluation of summaries. In *Text Summarization Branches Out*, pages 74–81, Barcelona, Spain. Association for Computational Linguistics.
- Yixin Liu and Pengfei Liu. 2021. SimCLS: A simple framework for contrastive learning of abstractive summarization. In Proceedings of the 59th Annual Meeting of the Association for Computational Linguistics and the 11th International Joint Conference on Natural Language Processing (Volume 2: Short Papers), pages 1065–1072, Online. Association for Computational Linguistics.
- Yixin Liu, Pengfei Liu, Dragomir Radev, and Graham Neubig. 2022. BRIO: Bringing order to abstractive summarization. In Proceedings of the 60th Annual Meeting of the Association for Computational Linguistics (Volume 1: Long Papers), pages 2890–2903, Dublin, Ireland. Association for Computational Linguistics.

Michal Lukasik, Himanshu Jain, Aditya Krishna Menon, Seungyeon Kim, Srinadh Bhojanapalli, Felix X. Yu, and Sanjiv Kumar. 2020. Semantic label smoothing for sequence to sequence problems. *CoRR*, abs/2010.07447.

Inderjeet Mani. 2001. Automatic summarization, volume 3. John Benjamins Publishing.

- Shashi Narayan, Shay B. Cohen, and Mirella Lapata. 2018. Don't give me the details, just the summary! topic-aware convolutional neural networks for extreme summarization. In *Proceedings* of the 2018 Conference on Empirical Methods in Natural Language Processing, pages 1797– 1807, Brussels, Belgium. Association for Computational Linguistics.
- Ani Nenkova and Kathleen McKeown. 2011. Automatic summarization. *Foundations and Trends in Information Retrieval*, 5(2–3):103–233.
- Kyosuke Nishida, Itsumi Saito, Kosuke Nishida, Kazutoshi Shinoda, Atsushi Otsuka, Hisako Asano, and Junji Tomita. 2019. Multi-style generative reading comprehension. In *Proceedings of the 57th Annual Meeting of the Association for Computational Linguistics*, pages 2273–2284, Florence, Italy. Association for Computational Linguistics.
- Romain Paulus, Caiming Xiong, and Richard Socher. 2018. A deep reinforced model for abstractive summarization. In *International Conference on Learning Representations*.
- Colin Raffel, Noam Shazeer, Adam Roberts, Katherine Lee, Sharan Narang, Michael Matena, Yanqi Zhou, Wei Li, and Peter J. Liu. 2020. Exploring the limits of transfer learning with a unified textto-text transformer. *Journal of Machine Learning Research*, 21(140):1–67.
- Pranav Rajpurkar, Jian Zhang, Konstantin Lopyrev, and Percy Liang. 2016. SQuAD: 100,000+ questions for machine comprehension of text. In *Proceedings of the 2016 Conference on Empirical Methods in Natural Language Processing*, pages 2383–2392, Austin, Texas. Association for Computational Linguistics.
- Marc'Aurelio Ranzato, Sumit Chopra, Michael Auli, and Wojciech Zaremba. 2016. Sequence level training with recurrent neural networks. In 4th International Conference on Learning Representations, ICLR 2016, San Juan, Puerto Rico, May 2-4, 2016, Conference Track Proceedings.
- Mathieu Ravaut, Shafiq Joty, and Nancy Chen. 2022a. SummaReranker: A multi-task mixture-ofexperts re-ranking framework for abstractive summarization. In *Proceedings of the 60th Annual Meeting of the Association for Computational Linguistics (Volume 1: Long Papers)*, pages 4504– 4524, Dublin, Ireland. Association for Computational Linguistics.
- Mathieu Ravaut, Shafiq Joty, and Nancy F Chen. 2022b. Summareranker: A multi-task mixture-ofexperts re-ranking framework for abstractive summarization. *arXiv preprint arXiv:2203.06569*.
- Abigail See, Peter J. Liu, and Christopher D. Manning. 2017. Get to the point: Summarization with pointer-generator networks. In *Proceedings of the 55th Annual Meeting of the Association for Computational Linguistics (Volume 1: Long Papers)*, pages 1073–1083, Vancouver, Canada. Association for Computational Linguistics.
- Nisan Stiennon, Long Ouyang, Jeffrey Wu, Daniel Ziegler, Ryan Lowe, Chelsea Voss, Alec Radford, Dario Amodei, and Paul F Christiano. 2020. Learning to summarize with human feedback. In Advances in Neural Information Processing Systems, volume 33, pages 3008–3021. Curran Associates, Inc.
- Shichao Sun and Wenjie Li. 2021. Alleviating exposure bias via contrastive learning for abstractive text summarization. *ArXiv*, abs/2108.11846.
- Christian Szegedy, Vincent Vanhoucke, Sergey Ioffe, Jon Shlens, and Zbigniew Wojna. 2016. Rethinking the inception architecture for computer vision. In 2016 IEEE Conference on Computer Vision and Pattern Recognition (CVPR), pages 2818–2826.
- Yi Tay, Mostafa Dehghani, Vinh Q. Tran, Xavier Garcia, Dara Bahri, Tal Schuster, Huaixiu Steven Zheng, Neil Houlsby, and Donald Metzler. 2022. Unifying language learning paradigms.

- Christoph Tillmann and Hermann Ney. 2003. Word reordering and a dynamic programming beam search algorithm for statistical machine translation. *Computational Linguistics*, 29(1):97–133.
- Ashwin K. Vijayakumar, Michael Cogswell, Ramprasaath R. Selvaraju, Qing Sun, Stefan Lee, David J. Crandall, and Dhruv Batra. 2016. Diverse beam search: Decoding diverse solutions from neural sequence models. *CoRR*, abs/1610.02424.
- Sam Wiseman, Stuart Shieber, and Alexander Rush. 2017. Challenges in data-to-document generation. In *Proceedings of the 2017 Conference on Empirical Methods in Natural Language Processing*, pages 2253–2263, Copenhagen, Denmark. Association for Computational Linguistics.
- Thomas Wolf, Lysandre Debut, Victor Sanh, Julien Chaumond, Clement Delangue, Anthony Moi, Pierric Cistac, Tim Rault, Remi Louf, Morgan Funtowicz, Joe Davison, Sam Shleifer, Patrick von Platen, Clara Ma, Yacine Jernite, Julien Plu, Canwen Xu, Teven Le Scao, Sylvain Gugger, Mariama Drame, Quentin Lhoest, and Alexander Rush. 2020. Transformers: State-of-the-art natural language processing. In *Proceedings of the 2020 Conference on Empirical Methods in Natural Language Processing: System Demonstrations*, pages 38–45, Online. Association for Computational Linguistics.
- Yonghui Wu, Mike Schuster, Zhifeng Chen, Quoc V Le, Mohammad Norouzi, Wolfgang Macherey, Maxim Krikun, Yuan Cao, Qin Gao, Klaus Macherey, et al. 2016. Google's neural machine translation system: Bridging the gap between human and machine translation. *arXiv preprint arXiv:1609.08144*.
- Yilin Yang, Liang Huang, and Mingbo Ma. 2018. Breaking the beam search curse: A study of (re-)scoring methods and stopping criteria for neural machine translation. In *Proceedings of the 2018 Conference on Empirical Methods in Natural Language Processing*, pages 3054–3059, Brussels, Belgium. Association for Computational Linguistics.
- Jingqing Zhang, Yao Zhao, Mohammad Saleh, and Peter J. Liu. 2019a. PEGASUS: pre-training with extracted gap-sentences for abstractive summarization. *CoRR*, abs/1912.08777.
- Tianyi Zhang, Varsha Kishore, Felix Wu, Kilian Q. Weinberger, and Yoav Artzi. 2019b. Bertscore: Evaluating text generation with BERT. *CoRR*, abs/1904.09675.
- Qingyu Zhou, Nan Yang, Furu Wei, Chuanqi Tan, Hangbo Bao, and Ming Zhou. 2017. Neural question generation from text: A preliminary study. *CoRR*, abs/1704.01792.
- Daniel M Ziegler, Nisan Stiennon, Jeffrey Wu, Tom B Brown, Alec Radford, Dario Amodei, Paul Christiano, and Geoffrey Irving. 2019. Fine-tuning language models from human preferences. *arXiv preprint arXiv:1909.08593*.
- Barret Zoph, Irwan Bello, Sameer Kumar, Nan Du, Yanping Huang, Jeff Dean, Noam Shazeer, and William Fedus. 2022. Designing effective sparse expert models. *arXiv preprint arXiv:2202.08906*.

A DATASETS PROPERTIES

A.1 DATASETS AND TASKS

CNN/DailyMail (Hermann et al., 2015; See et al., 2017) summarization dataset contains 313k articles from the CNN and Daily Mail newspapers with bullet point summaries. The summaries are on average 3-4 sentences and relatively extractive.⁵

XSUM (Narayan et al., 2018) summarization dataset consists of 227k BBC articles from 2010 to 2017 with a single sentence highly abstractive summary. Sometimes the summary contains information not present in the article.⁶

RedditTIFU-long (Kim et al., 2019) summarization dataset contains 42k posts of informal stories from sub-reddit TIFU from 2013-Jan to 2018-Mar with author written summaries. The style and length of the summaries are very diverse.⁷

SAMSum (Gliwa et al., 2019) summarization dataset contains 16k high-quality chat-dialogues and their summaries written by linguists.⁸

SQuAD QG (Zhou et al., 2017; Du et al., 2017) is the task of generating a question from a passageanswer pair extracted from the SQuAD dataset (Rajpurkar et al., 2016). In particular, we use the split of Du et al. (2017), consisting of 75,722, 10,570, and 11,877 examples for training, validation, and testing, respectively.⁹

MSMARCO NLG (Bajaj et al., 2016) is a large scale dataset focused on machine reading comprehension and question answering. The original QA dataset consists of 1,010,916 queries. However, we work on the NLGEN data that is a subset of the QA data consisting of 182,669 queries, each with a well formed answer. The task is to generate a well formed answer to an input query and a set of answering passages.¹⁰

WebNLG-en (Gardent et al., 2017) consists of 16,095 data inputs in the from of sets of RDF triples extracted from DBpedia. Each data point was verbalized by humans in more-than-one natural texts, leading to a total of 38,872 data-text pairs.¹¹

CommonGen (Lin et al., 2020) introduces a tak of generating a coherent sentence describing an input set of common concepts. The dataset consists of a total of 35,141 common concept sets, split into 32,651/993/1,497 training/validation/test sets. There are 67,389, 4,018 and 6,042 sentences in training, validation and test, respectively.¹²

dataset	# of examples	avg w	ords	extractiv	veness
	train/val/test	input	target	coverage	density
CNN/DailyMail	287K / 13K / 11K	698.60	49.53	87.8%	3.77
XSUM	203K / 11K / 11K	383.17	21.74	63.9%	1.06
RedditTIFU-long	34K / 4K / 4K	396.15	21.02	68.4%	1.27
SAMSum	14,732 / 818 / 819	97.23	21.00	68.0%	1.46
SQuAD QG	76K / 11K / 12K	128.72	10.24	64.7%	1.63
MSMARCO NLG	152K / 12K / 12K	588.50	14.07	97.5%	7.78
WebNLG-en	35K / 1667 / 1779	17.50	20.51	48.7%	1.3
CommonGen	67K / 993 / 1497	3.27	10.10	22.0%	0.22

Table 4: Statistics of datasets.

⁵https://www.tensorflow.org/datasets/catalog/cnn_dailymail

⁶https://www.tensorflow.org/datasets/catalog/xsum

⁷https://www.tensorflow.org/datasets/catalog/reddit_tifu

⁸https://www.tensorflow.org/datasets/catalog/samsum

⁹https://www.tensorflow.org/datasets/catalog/squad_question_generation

¹⁰https://huggingface.co/datasets/ms_marco/viewer/v2.1

[&]quot;https://www.tensorflow.org/datasets/catalog/gem#gemweb_nlg_en

¹²https://www.tensorflow.org/datasets/catalog/gem#gemcommon_gen_default_ config

B MODEL ARCHITECTURE

Model sizes and their configurations are reported in Table 5.

name	num layers	hidden size	num heads	MLP size	# num params	
	enc/dec				excluding embs	# total
PEGASUS _{SMALL}	8/8	512	8	1024	49M	108M
PEGASUS _{BASE}	12/12	768	12	3072	198M	272M
PEGASUSLARGE	16/16	1024	16	4096	470M	568M
PEGASUS _{2B}	24/24	1024	16	16384	1913M	2012M

Table 5: Model sizes.

C ABLATION STUDY

SLiC methods for ablation study are reported in Table 6.

Ablation			calibra	tion			evaluation
	decoding	sim fn	loss	regularization	ckpt	extra	decoding
fine-tuned	-	-	-	-	-	-	beam 5
similarity function	1						
ROUGE	beam 15	ROUGE	reward	cross entropy	ROUGE	fix lr	beam 5
decoder repr	beam 15	$s_{ heta}(\mathbf{y}, \hat{\mathbf{y}}, \mathbf{x})$	reward	cross entropy	ROUGE	fix lr	beam 5
token emb	beam 15	$s_{tok}(\mathbf{y}, \hat{\mathbf{y}})$	reward	cross entropy	ROUGE	fix lr	beam 5
calibration loss							
rank	beam 15	$s_{ heta}(\mathbf{y}, \hat{\mathbf{y}}, \mathbf{x})$	rank	cross entropy	ROUGE	best lr, β	beam 5
margin	beam 15	$s_{ heta}(\mathbf{y}, \hat{\mathbf{y}}, \mathbf{x})$	margin	cross entropy	ROUGE	best lr, β	beam 5
list rank	beam 15	$s_{ heta}(\mathbf{y}, \hat{\mathbf{y}}, \mathbf{x})$	list rank	cross entropy	ROUGE	best lr, β	beam 5
reward	beam 15	$s_{ heta}(\mathbf{y}, \hat{\mathbf{y}}, \mathbf{x})$	reward	cross entropy	ROUGE	best lr, β	beam 5
regularization loss	6						
none	beam 15	$s_{ heta}(\mathbf{y}, \hat{\mathbf{y}}, \mathbf{x})$	rank	-	ROUGE	fix lr, β	beam 5
cross entropy	beam 15	$s_{ heta}(\mathbf{y}, \hat{\mathbf{y}}, \mathbf{x})$	rank	cross entropy	ROUGE	fix lr, β	beam 5
KL divergence	beam 15	$s_{ heta}(\mathbf{y}, \hat{\mathbf{y}}, \mathbf{x})$	rank	KL divergence	ROUGE	fix lr, β	beam 5
calibration decodi	ng method						
beam	beam 15	$s_{ heta}(\mathbf{y}, \hat{\mathbf{y}}, \mathbf{x})$	reward	cross entropy	ROUGE	fix lr	beam 5
diverse beam	diverse beam 15	$s_{ heta}(\mathbf{y}, \hat{\mathbf{y}}, \mathbf{x})$	reward	cross entropy	ROUGE	fix lr	beam 5
nucleus	nucleus 15	$s_{ heta}(\mathbf{y}, \hat{\mathbf{y}}, \mathbf{x})$	reward	cross entropy	ROUGE	fix lr	beam 5
calibration checkp	oint selection						
ROUGE	beam 15	$s_{ heta}(\mathbf{y}, \hat{\mathbf{y}}, \mathbf{x})$	reward	cross entropy	ROUGE	fix lr	beam 5
perplexity	beam 15	$s_{ heta}(\mathbf{y}, \hat{\mathbf{y}}, \mathbf{x})$	reward	cross entropy	perplexity	fix lr	beam 5

D DECODING METHODS

SLiC methods for decoding calibrated models are reported in Table 7. At evaluation time, models are decoded with 1, 2, 5, 10 and 20 candidates. ROUGE numbers in Figure 2 are reported in Table 8.

name		evaluation						
	decoding	sim fn	loss	regularization	ckpt	extra	decoding	α
$/ \rightarrow \text{beam}$							beam 1-20	~
$/ \rightarrow$ nucleus							nucleus 1-20	1
$beam \rightarrow beam$	beam 15	$s_{ heta}(\mathbf{y}, \hat{\mathbf{y}}, \mathbf{x})$	reward	cross entropy	ROUGE	fix lr	beam 1-20	X
$\text{beam} \rightarrow \text{nucleus}$	beam 15	$s_{ heta}(\mathbf{y}, \hat{\mathbf{y}}, \mathbf{x})$	reward	cross entropy	ROUGE	fix lr	nucleus 1-20	X
nucleus \rightarrow beam	nucleus 15	$s_{ heta}(\mathbf{y}, \hat{\mathbf{y}}, \mathbf{x})$	reward	cross entropy	ROUGE	fix lr	beam 1-20	X
$\text{nucleus} \rightarrow \text{nucleus}$	nucleus 15	$s_{ heta}(\mathbf{y}, \hat{\mathbf{y}}, \mathbf{x})$	reward	cross entropy	ROUGE	fix lr	nucleus 1-20	X

Table 7: Experimental settings for calibrated models' decoding analysis.

$SLiC \rightarrow decoding$	num	CNN/DailyMail	XSUM	RedditTIFU-long	SAMSum
	decodes	R1 / R2 / RL			
$/ \rightarrow \text{beam}$	1	45.11/21.15/42.34	46.18/22.84/38.07	27.78/8.40/22.18	52.86/27.89/43.85
	2	44.54/21.62/41.73	46.94/23.87/38.89	27.75/8.98/22.37	53.42/29.11/44.50
	5	44.78/21.99/41.93	47.26/24.38/39.24	26.88/9.09/21.95	53.47/29.25/44.53
	10	44.58/21.86/41.71	47.29/24.60/39.41	25.51/8.78/21.04	53.70/29.22/44.6
	20	44.33/21.64/41.43	47.13/24.62/39.36	24.10/8.32/20.06	53.74/29.21/44.6
$\prime \rightarrow$ nucleus	1	44.09/19.88/41.24	43.76/20.42/35.51	25.33/6.84/19.78	50.51/24.56/40.8
	2	44.31/20.36/41.50	45.03/21.80/36.96	24.82/6.95/19.72	52.17/26.91/43.02
	5	44.43/20.81/41.67	45.61/22.63/37.83	23.80/6.84/19.43	51.50/26.70/43.02
	10	44.28/20.94/41.54	46.06/23.22/38.37	23.45/6.98/19.44	50.69/26.28/42.7
	20	44.25/21.13/41.53	46.06/23.57/38.62	21.87/6.81/18.39	50.53/26.58/42.7
beam \rightarrow beam	1	45.72/20.87/42.89	46.71/23.16/38.65	30.00/9.20/23.82	54.24/28.67/44.5
	2	46.46/21.96/43.58	47.46/24.17/39.47	30.24/9.56/24.11	54.68/29.71/45.0
	5	46.72/22.55/43.87	47.88/24.79/40.05	30.25/9.80/24.26	54.78/29.75/45.2
	10	46.81/22.67/43.95	47.83/24.82/40.06	30.31/9.89/24.39	54.63/30.01/45.2
	20	46.90/22.83/44.04	47.83/24.86/40.07	30.02/9.80/24.29	54.74/29.98/45.1
beam \rightarrow nucleus	1	44.83/19.59/41.92	44.73/20.99/36.52	28.19/7.89/22.05	52.26/26.19/42.0
	2	45.16/20.01/42.28	45.55/21.92/37.56	28.66/8.22/22.58	53.15/27.61/43.4
	5	45.35/20.34/42.49	46.15/22.87/38.45	28.83/8.62/23.06	53.50/27.80/44.1
	10	45.46/20.51/42.59	46.39/23.33/38.85	28.90/9.10/23.47	53.99/28.71/44.8
	20	45.46/20.63/42.63	46.53/23.67/39.07	28.60/9.01/23.39	54.22/28.68/45.1
nucleus \rightarrow beam	1	45.66/20.93/42.77	46.50/22.93/37.97	30.57/9.45/23.68	53.81/28.71/44.2
	2	46.19/21.91/43.29	47.29/23.93/38.90	30.94/9.82/24.06	53.99/29.25/44.3
	5	46.47/22.50/43.56	47.74/24.43/39.36	31.10/10.00/24.22	54.29/29.49/44.6
	10	46.39/22.57/43.52	47.78/24.52/39.41	31.02/10.00/24.22	54.25/29.54/44.7
	20	46.34/22.63/43.48	47.83/24.63/39.49	31.11/10.09/24.29	54.17/29.46/44.5
nucleus \rightarrow nucleus	1	44.68/19.69/41.75	44.35/20.69/35.80	29.85/8.68/22.94	52.55/26.98/42.6
	2	45.14/20.24/42.20	45.50/21.94/37.13	30.31/9.22/23.45	52.97/27.33/43.0
	5	45.58/20.81/42.65	46.43/22.93/38.19	30.46/9.44/23.81	54.10/28.86/44.7
	10	45.73/21.05/42.82	46.91/23.65/38.90	30.69/9.58/24.11	54.02/28.82/44.7
	20	45.78/21.26/42.88	47.19/24.00/39.14	31.04/9.89/24.44	53.78/29.02/44.6

Table 8: ROUGE (R1 / R2 / RL) numbers of the decoding curves.

E LENGTH NORMALIZATION

Experimental settings for length normalization analysis is reported in Table 9. Brevity penalty α is chosen as the best value for fine-tuned models' ROUGE performance on validation dataset or disabled.

SLiC	α		calibration							
		decoding	sim fn	loss	regularization	ckpt	extra	decoding	α	
X	X							beam 5	X	
X	1							beam 5	1	
1	X	beam 15	$s_{\theta}(\mathbf{y}, \hat{\mathbf{y}}, \mathbf{x})$	best	cross entropy	ROUGE	best lr, β	beam 5	X	
1	1	beam 15	$s_{ heta}(\mathbf{y}, \hat{\mathbf{y}}, \mathbf{x})$	best	cross entropy	ROUGE	best lr, β	beam 5	1	

Table 9: Experimental settings for length normalization study.

F MODEL FLOPS ESTIMATION

We extends formulations in Table 1 of Kaplan et al. (2020b) to estimate FLOPs of our transformer encoder decoder models following the formula:

$$total_{-}C = C_{enc} \times n_{enc-ctx} + C_{dec} \times n_{dec-ctx} \times m$$

$$C_{enc} = 2N_{enc} + 2n_{enc-layer}n_{enc-ctx}d_{enc-attn}$$

$$C_{dec} = 2N_{dec} + n_{dec-layer}n_{dec-ctx}d_{dec-attn}$$
(3)

where m is the number of decoder candidates, other notations can be referenced in Table 1 of Kaplan et al. (2020b). Because of upper triangle attention masking, the effective decoder attention context length is half of sequence lengths instead of full sequence lengths as in the encoder. Extra computation incurred by different decoding methods are omitted as they are much smaller.

G SCALING

SLiC method for scaling curves are reported in Table 10. At evaluation time, models are decoded with 1, 2, 5, 10, and maybe 15, 20 candidates. ROUGE numbers in Figure 3 are reported in Table 11.

Table 10: Experimental settings for scaling.

model		evaluation					
	decoding	sim fn	loss	regularization	ckpt	extra	decoding
fine-tuned							beam 1-20
calibrated	beam 15	$s_{ heta}(\mathbf{y}, \hat{\mathbf{y}}, \mathbf{x})$	reward	cross entropy	ROUGE	best lr	beam 1-20

size	decodes	CNN/DailyMail	XSUM	RedditTIFU-long	SAMSum
		R1 / R2 / RL			
			fine-tuned		
50M	1	43.21/19.99/40.53	40.91/17.80/32.98	25.37/6.99/20.19	49.78/24.45/40.6
50101	2	42.77/20.40/39.94	41.55/18.78/33.75	25.22/7.53/20.34	50.52/25.37/41.8
	5	42.92/20.45/39.96	41.87/19.44/34.28	24.41/7.61/20.00	50.52/25.92/42.0
	10	42.78/20.32/39.75	41.85/19.57/34.38	23.04/7.43/19.04	50.41/25.84/41.8
	15	42.76/20.32/39.73	41.79/19.59/34.31	23.04/7.43/19.04	50.46/25.89/41.7
	20	-	41.65/19.56/34.25	-	50.50/26.00/41.4
200M	20	-	44.51/21.34/36.47	- 27.32/8.06/21.56	51.77/26.44/42.3
200101		44.59/20.96/41.93 44.06/21.44/41.33			
	2		45.24/22.22/37.15	27.36/8.49/21.89	52.35/27.40/43.2
	5	44.08/21.54/41.27	45.65/22.83/37.71	26.61/8.78/21.67	52.48/27.72/43.7
	10	43.84/21.30/40.96	45.61/22.93/37.70	25.80/8.37/20.85	52.40/27.64/43.6
	15	-	45.55/22.94/37.71	-	52.35/27.69/43.6
	20	-	45.54/22.99/37.71	-	52.38/27.68/43.6
500M	1	45.34/21.47/42.60	46.27/23.02/38.12	27.79/8.42/22.18	53.05/27.96/43.6
	2	44.93/21.83/42.15	46.99/23.90/38.89	27.76/8.99/22.36	53.73/29.07/44.7
	5	44.78/21.98/41.92	47.26/24.37/39.23	26.85/9.09/21.94	53.94/29.01/44.5
	10	44.59/21.86/41.71	47.27/24.59/39.40	25.97/8.74/20.99	53.67/29.31/44.6
	15	-	47.20/24.63/39.41	-	53.71/29.22/44.6
	20	-	47.15/24.62/39.37	-	53.68/29.16/44.6
2B	1	45.52/21.70/42.73	47.89/24.54/39.67	28.82/9.29/23.13	53.40/28.01/43.8
	2	45.37/21.95/42.54	48.66/25.61/40.55	28.60/9.60/23.12	53.89/29.47/44.8
	5	45.40/22.09/42.56	48.94/26.18/40.91	27.86/9.87/22.84	53.98/29.08/44.6
	10	45.29/21.82/42.44	48.91/26.08/40.84	27.52/9.01/21.86	53.95/29.61/44.6
	15	-	48.96/26.12/40.78	-	53.92/29.61/44.6
	20	-	48.75/26.20/40.83	-	53.86/29.57/44.5
			calibrated		
50M	1	44.31/20.82/41.65	41.41/17.95/33.15	27.15/7.57/21.48	49.85/24.62/40.3
	2	44.91/21.76/42.13	42.27/18.99/34.11	27.34/8.00/21.70	50.89/25.71/41.8
	5	45.12/22.10/42.25	42.88/19.84/34.89	27.49/8.43/22.02	51.53/26.58/42.3
	10	45.15/22.20/42.22	43.01/20.13/35.11	27.32/8.42/21.92	52.08/26.67/42.1
	15	-	43.13/20.15/35.16	-	52.04/26.66/42.1
	20	_	43.14/20.19/35.21	_	51.90/26.71/42.1
200M	1	45.26/21.16/42.57	44.54/21.18/36.27	27.81/8.10/21.80	52.12/26.48/42.4
200101	2	45.97/22.25/43.21	45.47/22.12/37.18	28.38/8.68/22.38	53.29/28.24/43.9
	5	46.18/22.78/43.41			53.79/28.75/44.1
			46.04/22.90/37.86	28.51/9.03/22.79	
	10	46.26/22.88/43.47	46.21/22.99/38.01	28.35/9.07/22.78	54.06/28.86/44.4
	15	-	46.29/23.07/38.05	-	54.03/28.85/44.4
	20	-	46.28/23.09/38.03	-	53.99/28.90/44.3
500M	1	45.55/20.85/42.76	46.42/22.93/38.12	29.29/9.10/23.26	53.31/28.43/44.1
	2	46.30/21.92/43.43	47.29/23.95/39.02	29.80/9.59/23.75	54.14/29.29/44.4
	5	46.55/22.48/43.68	47.88/24.62/39.62	29.83/9.84/23.91	54.61/29.95/45.1
	10	46.63/22.58/43.78	47.93/24.74/39.76	29.87/9.95/24.03	54.89/30.05/45.1
	15	-	48.05/24.80/39.83	-	54.88/30.27/45.3
		-	48.06/24.85/39.86	-	54.87/30.31/45.3
	20			20 20/0 96/24 15	54.71/29.45/45.0
2B	20 1	46.29/21.92/43.47	48.11/24.59/39.68	30.20/9.86/24.15	54.71729.45745.0
2B	1	46.29/21.92/43.47 46.84/22.93/43.95	48.11/24.59/39.68 49.04/25.55/40.46	30.20/9.86/24.15	
2B	1 2	46.84/22.93/43.95	49.04/25.55/40.46	30.59/10.38/24.50	55.17/30.68/46.0
2B	1 2 5	46.84/22.93/43.95 47.08/23.45/44.19	49.04/25.55/40.46 49.56/26.31/41.08	30.59/10.38/24.50 30.65/10.70/24.76	55.17/30.68/46.0 55.46/30.71/46.1
2B	1 2	46.84/22.93/43.95	49.04/25.55/40.46	30.59/10.38/24.50	55.17/30.68/46.0 55.46/30.71/46.1 55.47/30.60/46.0 55.41/30.63/46.1

Table 11: ROUGE (R1 / R2 / RL) numbers of the scaling curve.

H FINAL RESULTS

SLiC method for final results is reported in Table 12. We choose the SLiC best based on subsection 3.3. There are in total 3 hyper-parameters: learning rate lr (Algorithm 1), ranking constant β (Equation 1), and regularization strength λ (Equation 2). We fix two of the them: β is set to 10, and $lr * \lambda$ is set to 1e - 5. Best learning rate lr is determined with hyper-parameter tuning on validation set and reported in Table 13.

model	model calibration						evaluation
	decoding	sim fn	loss	regularization	ckpt	extra	decoding
fine-tuned							beam 5
calibrated	beam 15	$s_{ heta}(\mathbf{y}, \hat{\mathbf{y}}, \mathbf{x})$	rank	KL divergence	perplexity	best lr	beam 10

Table 12: E	Experimental	settings	for length	normalization study.

Table 13: Learning rate of final results.

	CNN/DailyMail	XSUM	RedditTIFU-long	SAMSum
lr	10^{-5}	10^{-5}	10^{-5}	10^{-6}
	MSMARCO NLG	SQuAD QG	WebNLG-en	CommonGen
lr	3×10^{-6}	10^{-5}	10^{-6}	10^{-5}