# TokenFlow: Rethinking Fine-grained Cross-modal Alignment in Vision-Language Retrieval

Xiaohan Zou<sup>1\*</sup>, Changqiao Wu<sup>2</sup>, Lele Cheng<sup>2</sup>, Zhongyuan Wang<sup>2</sup> <sup>1</sup>Boston University, <sup>2</sup>Kuaishou Technology

### Abstract

Most existing methods in vision-language retrieval match two modalities by either comparing their global feature vectors which misses sufficient information and lacks interpretability, detecting objects in images or videos and aligning the text with fine-grained features which relies on complicated model designs, or modeling fine-grained interaction via cross-attention upon visual and textual tokens which suffers from inferior efficiency. To address these limitations, some recent works simply aggregate the token-wise similarities to achieve fine-grained alignment, but they lack intuitive explanations as well as neglect the relationships between token-level features and global representations with high-level semantics. In this work, we rethink fine-grained cross-modal alignment and devise a new model-agnostic formulation for it. We additionally demystify the recent popular works and subsume them into our scheme. Furthermore, inspired by optimal transport theory, we introduce TokenFlow, an instantiation of the proposed scheme. By modifying only the similarity function, the performance of our method is comparable to the SoTA algorithms with heavy model designs on major video-text retrieval benchmarks. The visualization further indicates that TokenFlow successfully leverages the fine-grained information and achieves better interpretability.

## 1. Introduction

Cross-modal retrieval between images (or videos) and text has become a fundamental downstream task for visionlanguage understanding, which aims at searching the semantic similar images or videos for a given textual query. With the rapid emergence of multimedia data on the internet, vision-language retrieval has attracted increasing attention and brought great challenges, since both visual media and text contain rich and structured details.

A variety of methods have been proposed and have

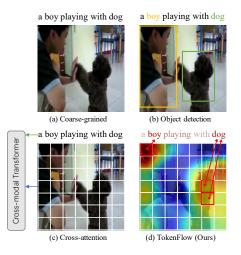


Figure 1. A comparison of (a) the coarse-grained methods aligning global representations, (b) the methods relying on object detectors, (c) the methods using cross-attention layers for cross-modal interaction, and (d) our *TokenFlow*.

shown strong superiority in learning similarities between generalizable visual and textual representations across many benchmarks. The main idea of them is to encode visual and textual inputs into the shared feature space, followed by the cross-modal alignment with global features [1, 20, 30]. Despite the superior performance in matching visual and textual features, such a line of work lacks the ability to leverage fine-level information like the relationship between visual objects and textual words.

To model fine-grained cross-modal interaction, existing methods fall into three kinds of approaches, as illustrated in Figure 1. 1) Some of them utilize pre-trained object detectors to extract region-based visual features and then fuse them with text embeddings for cross-modal training [3,9,17]. These works usually suffer from time-consuming region features extracting stage and require complicated architecture designs and training processes. Moreover, their ability may be limited when the object detection model fails to capture certain important information in the downstream tasks. 2) Some other works investigate fine-grained

<sup>\*</sup>Work done while Xiaohan Zou (zxh@bu.edu) was an intern at Kuaishou Technology.

cross-modal interaction methods based on different attention mechanisms, to align the semantic space between token-wise or patch-wise representations from both modalities [12, 16]. This line of work usually requires the crossattention to be performed in an encoder-decoder architecture in both the training and inference stage and thus becomes less efficient in practice. 3) A few works achieve fine-grained cross-modal interaction by leveraging tokenwise or region-word similarities in the contrastive loss, instead of using cross-attention [14, 21, 28]. Although these methods based on fine-level similarities are shown to be capable of learning fine-grained representations, they directly drop the global representations that contain sufficient information, and it makes them hard to be adapted to downstream tasks with methods that use a pre-trained transformer backbones like CLIP [22], of which the pre-training objective is aligning the global representations (classification tokens) rather than patch representations. They also neglect the fact that the relationships between single token and global statistics are also related to overall similarity. Moreover, these approaches are described in a less intuitive way which doesn't clearly explain how they work.

In this paper, we firstly rethink the cross-modal finegrained alignment and introduce a universal formulation for it. Then, we subsume the recent popular works which learn fine-grained interaction through token-wise or regionword similarities into our scheme and explain how they work in a clearer way. Furthermore, based on the proposed scheme, we try to model the matching problem as an optimal transport problem and define the distance of two modalities as the Earth Mover's Distance (EMD) [24] between their structured representations. Specifically, we use spatial cross-correlation between an image (or a video) and a text as the marginal distributions when computing the optimal transport plan, where elements with larger weights generate more matching flows and thus contribute more to the overall similarity, which alleviates the issues mentioned above. However, the optimal transport problem is complicated and not friendly with time and memory consumption. Moreover, most of the existing EMD implementations don't guarantee correctness and convergence, thus hurt the model performance.

To address the aforementioned issues, inspired by optimal transport theory, we present *TokenFlow*, a more efficient and effective instantiation of the proposed scheme which achieves promising performance. *TokenFlow* computes a matching flow between the token-level features and decomposes overall similarity into several token-wise similarities with different contributions. *TokenFlow* develops a very simple aligning mechanism, built of simple dot products and summations without including complex object detectors or cross-attention layers. We conduct extensive experiments to compare with other instantiations on multiple benchmarks to demonstrate the effectiveness of our algorithm.

Our main contributions are summarized as follows:

- We introduce a new perspective of fine-grained crossmodal alignment with a model-agnostic formulation.
- We subsume the recent popular works into our formulation and demystify them in a clearer way.
- We propose *TokenFlow*, a novel fine-grained alignment function. Experimental results show that by learning fine-grained alignment, the performance of *TokenFlow* is comparable to the SoTA algorithms with heavy model designs by only altering the similarity function, on major video-text retrieval benchmarks. Visualizations further illustrate that *TokenFlow* learns meaningful fine-grained representations with promising matching ability.

# 2. Related Work

### 2.1. Vision-Language Retrieval

Existing representative works on vision-language retrieval follow the trend of learning a joint embedding space to measure the distance between visual and textual representations, which can be divided into two categories: coarse-grained and fine-grained.

Coarse-grained methods typically encode images [6, 10, 16] or videos [4, 7, 15, 20] and textual queries to global features and accordingly map them into a common latent space, where the similarity can be measured directly with ranking loss variants. For video-text retrieval, recent methods based on pre-trained transformer CLIP [22] have achieved noticeable results and drawn increasing attention. CLIP4Clip [20] is the first to apply CLIP for video-text retrieval which also proposes three different ways of aggregating video frames. CLIP2Video [7] captures temporal relationships of video frames and re-aligns the tokens of video clips and phrases. CAMOE [4] extracts multi-perspective video representations including action, entity, and scene.

Extremely summarized global visual and textual descriptions may lose a lot of useful fine-grained information. For these reasons, many works try to utilize fine-level features and achieve fine-grained alignments between modalities. One line of work relies on objection detection to represent the visual input by dozens of object-centric features and then combines them with the paired text as the input of the model [3, 9, 17]. Another line of work utilizes a bunch of cross-modal transformers to learn fine-grained interaction between token-wise representations of two modalities [3, 12]. These methods either require a pre-trained object detector to perform time-consuming region features extracting or cross-modal transformer layers to align the features, which significantly hinders their efficiency and scalability. In contrast, we employ a simple but effective way to align the representations of two modalities via token-level similarity matrices.

## 2.2. Token-Wise/Region-Word Cross-modal Alignment

Some efforts have been made to learn fine-grained crossmodal interaction between two modalities by leveraging token-wise or region-word similarities in the contrastive loss. TERAN [21] detects and encodes image regions at the object level with Faster-RCNN [23] and sums the maximum of the region-word similarity scores with respect to each word or region. Similar to TERAN, FILIP [28] also aggregates the maximum token-wise similarity scores according to every single feature, but it tries to directly localize finegrained objects from visual patches, instead of using object detectors. SCAN [14] attends differentially to important words or regions. All these works drop the global representations that contain sufficient information and neglect the relationships between fine-level features and global statistics.

### 3. Approach

In this section, we first revisit CLIP, which we use as the backbone, and denote the contrastive loss when applying it to vision-language retrieval tasks (section 3.1). Next, we put forward a new universal scheme for fine-level similarities based cross-modal fine-grained alignment and rethink the recent popular works (section 3.2). Then, we present *TokenFlow*, an instantiation of the proposed scheme inspired by optimal transport theory (section 3.3). Finally, we introduce momentum distillation [16] which will further improve the model performance (3.4).

### **3.1. Revisiting CLIP**

Contrastive Language-Image Pre-training (CLIP) [22] adopts a dual-encoder framework. CLIP consists of a visual encoder  $f_{\theta}$  based on CNN or Vision Transformer (ViT) and a text encoder  $g_{\phi}$  based on Transformer, with a cross-modal interaction at the top. It projects visual and textual features into a joint embedding space and performs L2 normalization on them before alignment.

We consider directly fine-tuning it on the image/videotext retrieval benchmarks (without additional visionlanguage pre-training). Formally, given a batch of images (or videos)  $\mathcal{V} = \{v_i\}_{i=1}^N$  and the corresponding text  $\mathcal{T} = \{t_j\}_{j=1}^N$ , our objective is to infer the similarity between the whole image (or video) and sentence. Under a certain similarity metric, the encoded representations  $f_{\theta}(v_i)$ and  $g_{\phi}(t_j)$  should be close if they are related and far apart if not. The visual-to-textual loss  $L_v$  can then be formulated as:

$$p^{V}(i) = \frac{\exp(s_{i,i}^{V})}{\sum_{j=1}^{N} \exp(s_{i,j}^{V})}$$
(1)

$$L_V = \mathbb{E}_{v_i \sim \mathcal{V}} \left[ H(p^V(i), y^V(i)) \right]$$
(2)

where  $s_{i,j}^v$  denotes the similarity of the *i*-th visual input  $v_i$  to the *j*-th text  $t_j$ ,  $y^V(i)$  is the ground-truth binary label that positive pairs and negative pairs are 1 and 0 respectively, and  $H(\cdot, \cdot)$  is cross-entropy formulation. Similarly, the textual-to-visual loss  $L_T$  is:

$$p^{T}(i) = \frac{\exp(s_{i,i}^{T})}{\sum_{j=1}^{N} \exp(s_{j,i}^{T})}$$
(3)

$$L_T = \mathbb{E}_{t_i \sim \mathcal{T}} \left[ H(p^T(i), y^T(i)) \right]$$
(4)

Note that  $s^V$  in Equation 2 does not necessarily equal  $s^T$  in Equation 4. The total loss of one batch is:

$$L = \frac{1}{2}(L_V + L_T) \tag{5}$$

The simplest method of cross-modal retrieval uses the classification token as the global feature of each image (or video) and text [20, 22], which are  $f_{\theta}(v_i) \in \mathbb{R}^d$  and  $g_{\phi}(t_j) \in \mathbb{R}^d$ , and computes these two similarities as:

$$s_{i,j}^V = s_{i,j}^T = f_{\theta}(v_i)^{\top} g_{\phi}(t_j)$$
 (6)

The abstraction of global features loses the structures of the input during the embedding process and neglects the fine-grained alignments between the two modalities. Such problems affect the retrieval performance and also result in lacking interpretability, where the model only tells us whether the image (video) and sentence can be matched but cannot indicate what leads to the result. Therefore, in the following sections, we'll introduce how to make use of the token-level features (patch representations) of CLIP.

# 3.2. Rethinking Fine-grained Cross-modal Alignment

Toward a fine-grained and more interpretable crossmodal aligning mechanism, we propose a new formulation of token-wise cross-modal interaction for CLIP and other dual-encoder transformer-based backbones, as shown in Figure 2. We denote  $l_1$  and  $l_2$  as the number of nonpadded tokens of the *i*-th video and *j*-th text, and the corresponding representations are  $\mu^i = f_{\theta}(v_i) \in \mathbb{R}^{l_1 \times d}$  and  $\omega^j = g_{\phi}(t_j) \in \mathbb{R}^{l_2 \times d}$ . We can then obtain a token-wise similarity matrix with:

$$c_{s,t}^{i,j} = (\mu_s^i)^\top \omega_t^j \tag{7}$$

where  $\mu_s^i \in \mathbb{R}^d$  is the *s*-th vector of the visual feature and  $\omega_t^j \in \mathbb{R}^d$  is the *t*-th vector of the textual representation.

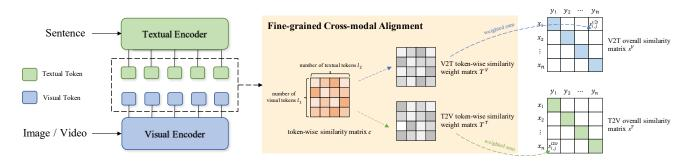


Figure 2. Overall architecture of the proposed fine-grained cross-modal alignment formulation. Features of the visual and textual tokens are projected to the cross-modal joint space on top of the visual and textual encoders. Then token-wise similarities are computed and assigned with different contributions to aggregate the overall similarity.

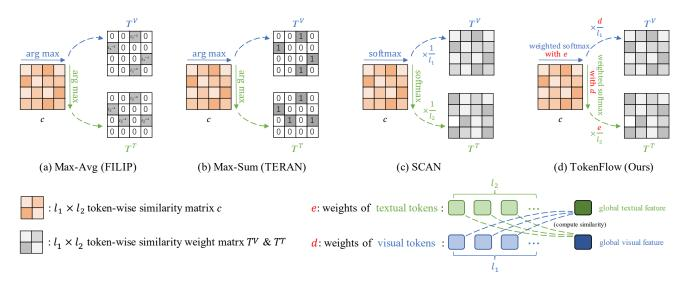


Figure 3. A comparison of strategies of generating token-wise similarity weight matrix  $T^T \& T^V$  of different methods. (a), (b) and (c) only model the relationships between token-level (or region-word) features, while ours (d) also characterizes the importance of each token and takes relationships between token-level features and the global representations into consideration.

To formulate the fine-grained similarity of *i*-th visual input to *j*-th text, an intuitive and reasonable idea is to calculate the token-wise similarity weight matrix  $T_{i,j}^V$  and define a weighted combination of token-wise similarities:

$$s_{i,j}^{V} = \sum_{s=1}^{l_1} \sum_{t=1}^{l_2} c_{s,t}^{i,j} [T_{i,j}^{V}]_{s,t}$$
(8)

 $T_{i,j}^V$  can be viewed as a fine-grained aligning plan for visual and textual inputs, where  $\left[T_{i,j}^V\right]_{s,t}$  represents the contribution of token pair  $(\mu_s^i, \omega_t^j)$  to the overall visual-to-textual alignment. Similarly, the similarity of the j-th text to the i-th visual input is:

$$s_{i,j}^{T} = \sum_{s=1}^{l_1} \sum_{t=1}^{l_2} c_{s,t}^{i,j} [T_{i,j}^{T}]_{s,t}$$
(9)

By applying such aligning scheme, the model takes

token-wise similarities into consideration and learns a finegrained alignment between visual and textual representations. Then the next problem is the definition of the tokenwise similarity weight matrix  $T_{i,j}^V$  and  $T_{i,j}^T$ . Here we discuss several solutions used in previous works and show that the proposed scheme is a generalized version of them. We also illustrate them in Figure 3. We hope this could help to understand these works in a more intuitive way.

### 3.2.1 Uniform

One trivial solution is to initialize token-wise similarity weight matrices with uniform distributions:

$$T_{s,t}^{V} = T_{s,t}^{T} = \frac{1}{l_1 l_2}, \forall 1 \le s \le l_1, 1 \le t \le l_2$$
(10)

which indicates the similarity of each token pair has an

identical weight to the overall similarity. We omit the symbols i and j for simplicity. This solution is equal to computing the similarity with the averaged token representations of each modality as mentioned in [28].

# 3.2.2 Learnable

Another reasonable way is to ensemble the token-wise similarities with a learnable token-wise similarity weight matrix [28]. We empirically find that the performance of this method is not promising, refer to section 4.3 for more details.

### 3.2.3 SCAN

SCAN [14] considers fine-grained alignments by attending differentially to important words or image regions, which we'll explain in detail in Appendix A. The fine-grained similarity defined by SCAN can be written as:

$$s_{i,j}^{V} = \sum_{s=1}^{l_1} \sum_{t=1}^{l_2} c_{s,t} \frac{\beta_{s,t}^{V}}{l_1}$$
(11)

where  $\beta_{s,t}^V$  is  $c_{s,t}$  after softmax normalization [5]. We provide the derivation in the Appendix A. In this formula, SCAN can be viewed as using  $\beta_{s,t}^V/l_1$  as the token-wise similarity weight matrix  $T^V$ , which indicates that the larger the token pair similarity is, the more it contributes to the overall alignment.

### 3.2.4 Max-Avg / Max-Sum

FILIP [28] and TERAN [21] consider fine-grained late interaction for vision-language learning. For the *s*-th visual token (or region)  $\mu_s$ , they compute its similarities with all words and keep the largest one as its token-wise maximum similarity with  $\omega$ . They then average or sum all token-wise maximum similarities as the similarity of an image to a text. The aligning mechanism of FILIP and TERAN can also be written in the formulation of Equation 8:

$$T_{s,t}^{V} = \begin{cases} 1 \text{ or } \frac{1}{l_1} & \text{if } t = \arg \max_{1 \le r \le l_2} c_{s,r} \\ 0 & \text{if } t \ne \arg \max_{1 \le r \le l_2} c_{s,r} \end{cases}$$
(12)

Max-Sum and Max-Avg can be viewed as extreme versions of SCAN's aligning mechanism, where only token pairs with the largest similarity contribute to the overall alignment. However, our experiments show that these interaction mechanisms don't work on downstream visionlanguage retrieval tasks when using pre-trained transformer backbones like CLIP, of which the pre-training objective is aligning the global representations (classification tokens) rather than patch representations. This kind of pre-trained transformers doesn't have meaningful patch representations as the classification loss is only built on the classification tokens. Therefore, the performance of the fine-grained alignment that totally relies on the patch representations would be significantly hindered, even after being fine-tuned on the downstream tasks. Furthermore, although SCAN, FILIP, and TERAN all agree that token pairs which are more similar to each other should contribute more to the overall matching, they ignore the relationships between a single token and a global representation with high-level semantics.

### 3.3. Proposed Approaches

#### 3.3.1 Earth Mover's Distance

Earth Mover's Distance (EMD), which aims to seek the minimal-cost transport plan between two sets of weighted vectors, has been shown to be effective when solving the matching problem [25, 32, 33]. We try to use the optimal matching flow between two sets of token vectors as the token-wise similarity weight matrix  $T^V$  and  $T^T$ :

$$T^{V} = T^{T} = \arg \min_{T} \sum_{s=1}^{l_{1}} \sum_{t=1}^{l_{2}} (1 - c_{s,t}) T_{s,t}$$
subject to  $T_{s,t} > 0, \sum_{s=1}^{l_{1}} T_{s,t} = d_{s}, \sum_{t=1}^{l_{2}} T_{s,t} = e_{t}$ 
(13)

where  $d_s$  and  $e_t$  are the weights of token vectors  $\mu_s$ and  $\omega_t$ , respectively, which characterize the importance and control the total matching flows generated by each token.  $(1 - c_{s,t})$  is the distance between  $\mu_s$  and  $\omega_t$ . Here we slide the global feature of the visual (or textual) input on the token-level features of the textual (or visual) input and calculate similarity with each token:

$$d_s = \mu_s^\top \overline{\omega}, \ e_t = \overline{\mu}^\top \omega_t, \tag{14}$$

where  $\overline{\mu}$  is the global visual feature and  $\overline{\omega}$  is the global textual feature. In this way, we reflect the importance of each token by comparing how close it is to the global feature of the other modality. It takes global features into consideration and thus leverages the sufficient information contained in the classification token of transformers.

However, most of the existing EMD implementations don't guarantee correctness and convergence and thus affect the performance. Meanwhile, they are complex and inefficient with respect to both time and memory.

### 3.3.2 TokenFlow

Finally, inspired by the matching flow computed in the optimal transport problem, we introduce *TokenFlow*, another instantiation of the proposed fine-grained cross-modal aligning scheme. *TokenFlow* also computes a matching flow between two sets of token-level features. It decomposes the overall similarity into several weighted token-wise similarities while considering the fact that the importance of a single token also depends on the similarity with the global representations. However, compared to EMD which requires an extra optimal transport algorithm, *TokenFlow* is much simpler, more efficient, and achieves better performance.

In *TokenFlow*, the matching flow  $T^V$  and  $T^T$  are computed as:

$$T_{s,t}^{V} = d_s \frac{\exp(\lambda e_t c_{s,t})}{l_1 \sum_{t=1}^{l_2} \exp(\lambda e_t c_{s,t})}$$
(15)

$$T_{s,t}^{T} = e_t \frac{\exp(\lambda d_s c_{s,t})}{l_2 \sum_{s=1}^{l_1} \exp(\lambda d_s c_{s,t})},$$
 (16)

As we can see in Equation 16, the weight of each token pair  $\mu_s$  and  $\omega_t$  is not only depend on their similarity  $c_{s,t}$  but also depend on how close is  $\mu_s$  or  $\omega_t$  to the global representation  $\overline{\omega}$  and  $\overline{\mu}$ .

It should be noted that we still compute the global similarity mentioned in Equation 6 and add it to the final loss. According to Equation 14, learning good global representations is also very important for calculating our *TokenFlow* similarities, since we need to model the relationships between them and the token-level features. In another word, the final overall similarity matrix is the weighted sum of the global and *TokenFlow* similarities.

#### 3.4. Momentum Distillation

Image-text (or video-text) pairs in vision-language retrieval tasks may be weakly-correlated. That is, an image (or a video) may not cover all the words of its related caption, and a text description may not fully describe its corresponding image (or video). The issue is even more obvious in video-text retrieval, where many of the video frames have to be dropped by the frame sampling strategy. Therefore, we plant momentum distillation which tackles the weak correlation between image-text pairs introduced in ALBEF [16] into the vision-language retrieval task. We describe the details in Appendix B.

# **4.** Experiments

### 4.1. Experimental Settings

We compare our approach with the state-of-the-art methods for video-text retrieval tasks and image-text retrieval tasks. For video-text retrieval, we conduct experiments on three major benchmarks including MSVD [2], MSR-VTT [26], and ActivityNet [13]. We also evaluate the proposed method for the image-text retrieval task on Flickr30K [29] and MS-COCO [18]. See Appendix C for more details regarding the datasets. We report standard retrieval metrics: recall at rank K (R@K), median rank (MdR), and mean rank (MnR). Please see Appendix D for the explanation of each evaluation metric and see Appendix E for implementation details.

### 4.2. Comparison to the State of the Art

#### 4.2.1 Video-Text Retrieval

We compare our approach against the SoTA methods and report the results in Table 1 and 2. As we can see, our method outperforms strong baseline CLIP4Clip [20] on all three benchmarks. We also observe that the performance of our method which alters the aligning function only and aggregates video frames in the simplest parameter-free fashion is comparable to SoTA methods like CLIP2Video [7] and CAMoE [4] with heavy model designs. It should be noted that we neither utilize complex temporal modeling strategies [7] nor incorporate other learnable modules [4,7]. The results indicate the effectiveness of the proposed alignment mechanism based on fine-grained features.

Furthermore, adding momentum distillation makes our algorithm outperforms CLIP2Video and CAMoE (except on ActivityNet). The improvement brought by momentum distillation is especially significant on datasets with shorter videos like MSR-VTT. Thus we conclude that handling the weak correlation between video-text pairs is helpful in video-text retrieval tasks.

# 4.2.2 Image-Text Retrieval


Table 2 reports the results on MS-COCO and Flickr30K dataset. We neglect models that don't use CLIP (ViT-B/32) as the backbone for a fair comparison. The performance of our method surpasses that of directly fine-tuning CLIP using a coarse-grained objective.

#### 4.3. Ablation Studies


We conduct extensive experiments to study the effect of different instantiations of the proposed fine-grained alignment scheme on MSVD and Flickr30K dataset. See section 3.2 for details of each compared approach. As shown in Table 5 and Table 6, *TokenFlow* outperforms all of others, which indicates its effectiveness. During pretraining, CLIP's loss is only built on the classification token (visual encoder) and < EOS > token (textual encoder), which leads to the lack of meaningful information on other tokens. Thus it is not surprising that Uniform, SCAN and Max-Avg which only leverages token-level features perform even worse than directly fine-tuning CLIP. We then conclude that FILIP and SCAN's performance relies on informative patch or region features obtained by large-scale vision-language pre-training or a pre-trained object detector, which are both infeasible in our experiment settings. Furthermore, the results also show that SCAN outperforms Max-Avg on MSVD

Methods	Text $\rightarrow$ Video				$Video \rightarrow Text$					
	R@1	R@5	R@10	MdR	MnR	R@1	R@5	R@10	MdR	MnR
JSFusion [30]	10.2	31.2	43.2	13.0	-	-	-	-	-	-
CE [ <b>19</b> ]	20.9	48.8	62.4	6.0	28.2	20.6	50.3	64.0	5.3	25.1
TACo [ <b>27</b> ]	26.7	54.5	68.2	4.0	-	-	-	-	-	-
MMT [8]	26.6	57.1	69.6	4.0	24.0	27.0	57.5	69.7	3.7	21.3
FROZEN [1]	31.0	59.5	70.5	3.0	-	-	-	-	-	-
CLIP (zero-shot) [22] CLIP4Clip [20] CLIP2Video [7] CAMoE [4]	31.2 44.5 45.6 44.6	53.7 71.4 72.6 72.6	64.2 81.6 81.7 81.8	4.0 2.0 2.0 2.0	15.3 14.6 13.3	27.2 42.7 43.5 45.1	51.7 70.9 72.3 72.4	62.6 80.6 82.1 83.1	5.0 2.0 2.0 2.0	- 11.6 10.2 10.0
TokenFlow (Ours) TokenFlow + MD (Ours)	45.1 <b>46.1</b>	72.3 <b>72.7</b>	81.5 <b>82.0</b>	2.0 <b>2.0</b>	14.8 <b>13.6</b>	43.2 <b>45.4</b>	72.3 <b>73.5</b>	81.9 <b>83.7</b>	2.0 <b>2.0</b>	10.2 <b>10.0</b>


Table 1. Video-text results on MSR-VTT 1K-A split. MD represents Momentum Distillation. We gray out models that don't use CLIP as the backbone for a fair comparison.









a cat is playing with a turtle







man holding a guitar petting two dogs

a man is slic ing meat

Figure 4. Visualization of text-to-video fine-grained alignment on MSVD dataset. We patchify the middle (6th) frame of video to  $7 \times 7$ image patches and use heatmaps to show the weights of each patch (Equation 14). We then label the weights of textual tokens (Equation 14) by color. We also illustrate some of the representative word-patch similarities as well as their contributions to the overall alignment in the form of  $\hat{T}_{s,t}^{t2v} \times c_{s,t}$ , where  $\hat{T}_{s,t}^{t2v}$  is the re-scaled matching flow and  $c_{s,t}$  is the token-wise similarity between word-patch pair  $(\mu_s, \omega_t)$ .

Methods	R@1	R@5	R@10	MdR
CE [ <b>19</b> ]	19.8	49.0	63.8	6.0
FROZEN [1]	33.7	64.7	76.3	3.0
CLIP (zero-shot) [22]	37.0	64.1	73.8	3.0
CLIP4Clip [20]	46.2	76.1	84.6	2.0
CLIP2Video [7]	47.0	76.8	85.9	2.0
CAMoE [4]	46.9	76.1	85.5	-
TokenFlow (Ours)	46.7	76.4	85.1	2.0
TokenFlow + MD (Ours)	47.1	76.1	85.5	2.0

Table 2. Video-text retrieval results on MSVD dataset. All metrics are measured for Text-to-Video Retrieval.

Methods	R@1	R@5	R@50	MdR
CE	18.2	47.7	-	6.0
MMT	28.7	61.4	94.5	5.0
ClipBERT	21.3	49.0	-	6.0
TACo	30.4	61.2	93.4	3.0
CLIP4Clip [20]	40.5	72.4	98.1	2.0
TokenFlow (Ours) TokenFlow + MD (Ours)	41.1 <b>41.5</b>	72.8 <b>73.1</b>	98.1 <b>98.8</b>	2.0 <b>2.0</b>

Table 3. Video-text retrieval results on ActivityNet dataset. All metrics are measured for Text-to-Video Retrieval.

4.4. Visualization

To better understand how TokenFlow works and its capability of capturing cross-modal fine-grained relationships, we visualize token weights, token-wise similarities, and fine-grained alignment based on token-wise similarities on MSVD dataset in Figure 4, where all video-sentence pairs are positive pairs.

but underperforms Max-Avg on Flickr30K. Learnable also performs poorly, which indicates that it is hard for a model to learn the token-wise similarity weight matrix well without any other information.

Methods	Flickr30K			MS-COCO		
ine ano dis	R@1	R@5	R@10	R@1	R@5	R@10
CLIP-ViT-B/32 (zero-shot) [22] †	59.7	84.8	90.7	30.5	56.0	66.9
CLIP-ViT-B/32 (fine-tune) [22] †	74.1	93.4	<b>96.7</b>	44.6	72.1	81.6
TokenFlow (Ours)	75.2	93.8	96.0	46.2	73.0	82.0
TokenFlow + MD (Ours)	<b>75.9</b>	<b>94.2</b>	96.5	<b>47.5</b>	<b>74.1</b>	<b>82.7</b>

Table 4. Image-text retrieval results on Flickr30K and MS-COCO datasets (Karpathy split). All metrics are measured for Text-to-Image Retrieval (image retrieval given text query). † indicates the results re-produced by us.

Methods	R@1	R@5	R@10	MdR
CLIP4Clip [20]	46.2	76.1	84.6	2.0
Uniform [28]	38.4	66.8	77.4	2.0
Learnable [28]	42.7	71.7	81.7	2.0
Max-Avg [28]	42.2	71.9	81.7	2.0
SCAN [14]	43.0	72.6	82.2	2.0
EMD	44.5	74.0	83.6	2.0
TokenFlow (Ours)	46.7	76.4	85.1	2.0

Table 5. Ablation study for the different fine-grained cross-modal aligning strategy on MSVD dataset. All metrics are measured for Text-to-Video Retrieval. CLIP4Clip [20] is recognized as the baseline, which doesn't employ any fine-grained interaction mechanism.

Methods	R@1	R@5	R@10
CLIP-ViT-B/32 (fine-tune) [22] †	74.1	93.4	96.7
Uniform [28]	67.6	89.9	93.8
Learnable [28]	69.8	90.5	94.3
Max-Avg [28]	73.8	92.4	95.7
SCAN [14]	70.1	90.5	94.6
EMD	72.2	91.6	95.1
TokenFlow (Ours)	75.2	93.8	96.0

Table 6. Ablation study for the different fine-grained cross-modal aligning strategy on Flickr30K dataset. All metrics are measured for Text-to-Image Retrieval. CLIP-ViT-B/32 (fine-tune) [22] is recognized as the baseline, which doesn't employ any fine-grained interaction mechanism. † indicates the results re-produced by us.

**Visualization Method.** For videos, we display visualization on the middle frame (the 6th frame, specifically). Each video frame is patchified to  $7 \times 7$  image patches. We then visualize the weight of each patch ( $d_s$  in Equation 14) through heatmaps. For sentences, we label the weight of each token ( $e_t$  in Equation 14) by color, where the darker the color is, the larger the weight is. Then, we show the text-to-video matching flow  $T_{s,t}^{t_{2v}}$  and the token-wise similarity  $c_{s,t}$  for some of the word-patch pairs ( $\mu_s, \omega_t$ ). We draw

ange). The formula along with an arrow takes the form of  $T_{s,t}^{t_{2v}} \times c_{s,t}$ . Since each  $T_{s,t}^{t_{2v}}$  is relatively small, we use a re-scaled version  $\hat{T}_{s,t}^{t_{2v}} = 100 T_{s,t}^{t_{2v}}$ .

arrows between the word-patch pairs that make a large (or small) contribution to the overall similarity in blue (or or-

**Observations.** Figure 4 shows the visualization of finegrained text-to-video alignment for TokenFlow on MSVD. As can be seen, TokenFlow effectively learns the finegrained interaction. First, we find that the heatmaps demonstrating weights of image patches can focus on discriminative parts (e.g. boy, dog, cat.). Second, we observe that TokenFlow assigns similar pairs a higher  $T_{s,t}^{t2v}$  while enforcing a lower  $T_{s,t}^{t2v}$  to the pairs that are less similar. In this way, our method aligns visual tokens with corresponding textual words correctly. Third, compared with [28] and [14]. our method takes relationships between local features and global statistics into consideration and learns to capture the meaning of words like "two", which is hard to learn by only using token-level features. Compared with [33] and [32], which use an optimal transport algorithm to learn the finegrained alignment, our method learns the alignment in a much simpler and more efficient way.

# 5. Conclusion

In this paper, we rethink fine-grained cross-modal alignment in vision-language retrieval tasks and propose a universal model-agnostic scheme for it. We then discuss several recent popular works that also consider fine-grained interaction and show that the proposed scheme is a general version of them all. Our scheme provides a better perspective for understanding the fine-grained alignment mechanism. Furthermore, inspired by optimal transport theory, we introduce a new fine-grained aligning strategy called *TokenFlow* which outperforms the above-mentioned methods and achieves performance that is comparable to SoTA approaches on vision-language retrieval tasks without any complex model designs.

# References

- Max Bain, Arsha Nagrani, Gül Varol, and Andrew Zisserman. Frozen in time: A joint video and image encoder for end-to-end retrieval. *arXiv preprint arXiv:2104.00650*, 2021. 1, 7
- [2] David Chen and William B Dolan. Collecting highly parallel data for paraphrase evaluation. In *Proceedings of the 49th annual meeting of the association for computational linguistics: human language technologies*, pages 190–200, 2011. 6, 10
- [3] Yen-Chun Chen, Linjie Li, Licheng Yu, Ahmed El Kholy, Faisal Ahmed, Zhe Gan, Yu Cheng, and Jingjing Liu. Uniter: Universal image-text representation learning. In *European conference on computer vision*, pages 104–120. Springer, 2020. 1, 2
- [4] Xing Cheng, Hezheng Lin, Xiangyu Wu, Fan Yang, and Dong Shen. Improving video-text retrieval by multi-stream corpus alignment and dual softmax loss. *arXiv preprint* arXiv:2109.04290, 2021. 2, 6, 7
- [5] Jan K Chorowski, Dzmitry Bahdanau, Dmitriy Serdyuk, Kyunghyun Cho, and Yoshua Bengio. Attention-based models for speech recognition. Advances in neural information processing systems, 28, 2015. 5
- [6] Zi-Yi Dou, Yichong Xu, Zhe Gan, Jianfeng Wang, Shuohang Wang, Lijuan Wang, Chenguang Zhu, Zicheng Liu, Michael Zeng, et al. An empirical study of training endto-end vision-and-language transformers. arXiv preprint arXiv:2111.02387, 2021. 2
- [7] Han Fang, Pengfei Xiong, Luhui Xu, and Yu Chen. Clip2video: Mastering video-text retrieval via image clip. arXiv preprint arXiv:2106.11097, 2021. 2, 6, 7
- [8] Valentin Gabeur, Chen Sun, Karteek Alahari, and Cordelia Schmid. Multi-modal transformer for video retrieval. In Computer Vision–ECCV 2020: 16th European Conference, Glasgow, UK, August 23–28, 2020, Proceedings, Part IV 16, pages 214–229. Springer, 2020. 7
- [9] Zhe Gan, Yen-Chun Chen, Linjie Li, Chen Zhu, Yu Cheng, and Jingjing Liu. Large-scale adversarial training for visionand-language representation learning. *Advances in Neural Information Processing Systems*, 33:6616–6628, 2020. 1, 2
- [10] Chao Jia, Yinfei Yang, Ye Xia, Yi-Ting Chen, Zarana Parekh, Hieu Pham, Quoc Le, Yun-Hsuan Sung, Zhen Li, and Tom Duerig. Scaling up visual and vision-language representation learning with noisy text supervision. In *International Conference on Machine Learning*, pages 4904–4916. PMLR, 2021. 2
- [11] Andrej Karpathy and Li Fei-Fei. Deep visual-semantic alignments for generating image descriptions. In *Proceedings of the IEEE conference on computer vision and pattern recognition*, pages 3128–3137, 2015. 11
- [12] Wonjae Kim, Bokyung Son, and Ildoo Kim. Vilt: Visionand-language transformer without convolution or region supervision. In *International Conference on Machine Learning*, pages 5583–5594. PMLR, 2021. 2
- [13] Ranjay Krishna, Kenji Hata, Frederic Ren, Li Fei-Fei, and Juan Carlos Niebles. Dense-captioning events in videos. In

Proceedings of the IEEE international conference on computer vision, pages 706–715, 2017. 6, 11

- [14] Kuang-Huei Lee, Xi Chen, Gang Hua, Houdong Hu, and Xiaodong He. Stacked cross attention for image-text matching. In *Proceedings of the European Conference on Computer Vi*sion (ECCV), pages 201–216, 2018. 2, 3, 5, 8, 10
- [15] Jie Lei, Linjie Li, Luowei Zhou, Zhe Gan, Tamara L Berg, Mohit Bansal, and Jingjing Liu. Less is more: Clipbert for video-and-language learning via sparse sampling. In Proceedings of the IEEE/CVF Conference on Computer Vision and Pattern Recognition, pages 7331–7341, 2021. 2
- [16] Junnan Li, Ramprasaath Selvaraju, Akhilesh Gotmare, Shafiq Joty, Caiming Xiong, and Steven Chu Hong Hoi. Align before fuse: Vision and language representation learning with momentum distillation. Advances in Neural Information Processing Systems, 34, 2021. 2, 3, 6
- [17] Xiujun Li, Xi Yin, Chunyuan Li, Pengchuan Zhang, Xiaowei Hu, Lei Zhang, Lijuan Wang, Houdong Hu, Li Dong, Furu Wei, et al. Oscar: Object-semantics aligned pre-training for vision-language tasks. In *European Conference on Computer Vision*, pages 121–137. Springer, 2020. 1, 2
- [18] Tsung-Yi Lin, Michael Maire, Serge Belongie, James Hays, Pietro Perona, Deva Ramanan, Piotr Dollár, and C Lawrence Zitnick. Microsoft coco: Common objects in context. In *European conference on computer vision*, pages 740–755. Springer, 2014. 6, 11
- [19] Yang Liu, Samuel Albanie, Arsha Nagrani, and Andrew Zisserman. Use what you have: Video retrieval using representations from collaborative experts. *arXiv preprint arXiv:1907.13487*, 2019. 7
- [20] Huaishao Luo, Lei Ji, Ming Zhong, Yang Chen, Wen Lei, Nan Duan, and Tianrui Li. Clip4clip: An empirical study of clip for end to end video clip retrieval. arXiv preprint arXiv:2104.08860, 2021. 1, 2, 3, 6, 7, 8, 11
- [21] Nicola Messina, Giuseppe Amato, Andrea Esuli, Fabrizio Falchi, Claudio Gennaro, and Stéphane Marchand-Maillet. Fine-grained visual textual alignment for cross-modal retrieval using transformer encoders. ACM Transactions on Multimedia Computing, Communications, and Applications (TOMM), 17(4):1–23, 2021. 2, 3, 5
- [22] Alec Radford, Jong Wook Kim, Chris Hallacy, Aditya Ramesh, Gabriel Goh, Sandhini Agarwal, Girish Sastry, Amanda Askell, Pamela Mishkin, Jack Clark, et al. Learning transferable visual models from natural language supervision. arXiv preprint arXiv:2103.00020, 2021. 2, 3, 7, 8
- [23] Shaoqing Ren, Kaiming He, Ross Girshick, and Jian Sun. Faster r-cnn: Towards real-time object detection with region proposal networks. Advances in neural information processing systems, 28:91–99, 2015. 3
- [24] Yossi Rubner, Carlo Tomasi, and Leonidas J Guibas. The earth mover's distance as a metric for image retrieval. *International journal of computer vision*, 40(2):99–121, 2000.
   2
- [25] Paul-Edouard Sarlin, Daniel DeTone, Tomasz Malisiewicz, and Andrew Rabinovich. Superglue: Learning feature matching with graph neural networks. In *Proceedings of* the IEEE/CVF conference on computer vision and pattern recognition, pages 4938–4947, 2020. 5

- [26] Jun Xu, Tao Mei, Ting Yao, and Yong Rui. Msr-vtt: A large video description dataset for bridging video and language. In Proceedings of the IEEE conference on computer vision and pattern recognition, pages 5288–5296, 2016. 6, 10
- [27] Jianwei Yang, Yonatan Bisk, and Jianfeng Gao. Taco: Token-aware cascade contrastive learning for video-text alignment. In *Proceedings of the IEEE/CVF International Conference on Computer Vision*, pages 11562–11572, 2021.
   7
- [28] Lewei Yao, Runhui Huang, Lu Hou, Guansong Lu, Minzhe Niu, Hang Xu, Xiaodan Liang, Zhenguo Li, Xin Jiang, and Chunjing Xu. Filip: Fine-grained interactive language-image pre-training. *arXiv preprint arXiv:2111.07783*, 2021. 2, 3, 5, 8
- [29] Peter Young, Alice Lai, Micah Hodosh, and Julia Hockenmaier. From image descriptions to visual denotations: New similarity metrics for semantic inference over event descriptions. *Transactions of the Association for Computational Linguistics*, 2:67–78, 2014. 6, 11
- [30] Youngjae Yu, Jongseok Kim, and Gunhee Kim. A joint sequence fusion model for video question answering and retrieval. In *Proceedings of the European Conference on Computer Vision (ECCV)*, pages 471–487, 2018. 1, 7
- [31] Bowen Zhang, Hexiang Hu, and Fei Sha. Cross-modal and hierarchical modeling of video and text. In *Proceedings* of the European Conference on Computer Vision (ECCV), pages 374–390, 2018. 11
- [32] Chi Zhang, Yujun Cai, Guosheng Lin, and Chunhua Shen. Deepemd: Few-shot image classification with differentiable earth mover's distance and structured classifiers. In Proceedings of the IEEE/CVF conference on computer vision and pattern recognition, pages 12203–12213, 2020. 5, 8
- [33] Wenliang Zhao, Yongming Rao, Ziyi Wang, Jiwen Lu, and Jie Zhou. Towards interpretable deep metric learning with structural matching. In *Proceedings of the IEEE/CVF International Conference on Computer Vision*, pages 9887–9896, 2021. 5, 8

### A. Stacked Cross Attention (SCAN)

Stacked Cross Attention (SCAN) [14] focuses on imagetext retrieval task. For image-to-text alignment, it first attends textual tokens  $\omega$  to *s*-th visual token  $\mu_s$ :

$$a_s^V = \sum_{t=1}^{l_2} \beta_{s,t}^V \omega_t \tag{17}$$

where the coefficient is:

$$\beta_{s,t}^{V} = \frac{\exp(\lambda c_{s,t})}{\sum_{t=1}^{l_2} \exp(\lambda c_{s,t})}$$
(18)

and  $\lambda$  is the inversed temperature of the softmax function. It then computes the similarity between the attended text vector and each visual token and summarizes it as the similarity between image and sentence:

$$s_{i,j}^{V} = \frac{1}{l_1} \sum_{s=1}^{l_1} \mu_s^{\top} a_s^{V}$$
(19)

SCAN can be subsumed into the scheme proposed in Section 3.2 by:

$$s_{i,j}^{V} = \frac{1}{l_1} \sum_{s=1}^{l_1} \mu_s^{\top} a_s^{V}$$
(20)

$$= \frac{1}{l_1} \sum_{s=1}^{l_1} \left( \mu_s^\top \sum_{t=1}^{l_2} \beta_{s,t}^V \omega_t \right)$$
(21)

$$=\sum_{s=1}^{l_1}\sum_{t=1}^{l_2}c_{s,t}\frac{\beta_{s,t}^V}{l_1}$$
(22)

# **B.** Momentum Distillation

We maintain a teacher model with identical architecture to the student and update it with an exponential-movingaverage strategy for generating pseudo-targets  $y_m^V$  and  $y_m^T$ . We also maintain four queues to store the most recent global visual representations, fine-grained visual representations, global textual representations, and fine-grained textual representations extracted by the teacher model, respectively. During training, pseudo-targets, similarities, and contrastive losses (both global- and fine-level) are not only computed within the batch but also in queues. We then combine the pseudo-targets with the ground-truth label by:

$$\hat{y}^{V}(i) = \alpha y_{m}^{V}(i) + (1 - \alpha) y^{V}(i)$$
 (23)

$$\hat{y}^{T}(i) = \alpha y_{m}^{T}(i) + (1 - \alpha)y^{T}(i)$$
 (24)

Finally, we compute the contrastive loss by replacing  $y^{V}(i)$  and  $y^{T}(i)$  with  $\hat{y}^{V}(i)$  and  $\hat{y}^{T}(i)$  in Equation 2 and Equation 4.

# **C.** Datasets

Here we list the benchmark datasets we considered. For video-text retrieval task:

- **MSVD** dataset [2] is composed of 1,970 videos, each with a length that ranges from 1 to 62 seconds and approximately 40 associated sentences in English. Train, validation, and test are split into 1,200, 100, and 670 videos.
- MSR-VTT dataset [26] consists of 10,000 videos, each with a length ranging from 10 to 32 seconds and 200,000 captions. We report the results on the 1K-A split in our paper, where 9,000 videos with all corresponding captions are used for training, and another 1,000 video-text pairs are used as the test set.

• ActivityNet dataset [13] includes 20,000 YouTube videos. We follow [20, 31] to concatenate all the descriptions of a video to form a paragraph and evaluate the model with video-paragraph retrieval on the 'val1' split.

For image-text retrieval task:

- Flickr30K dataset [29] contains 31,000 images with a total of 158,915 English sentences, where each image is annotated with around 5 sentences. We adopt the widely used Karpathy split [11], where 29,000 images are used for training, 1,000 images for validation, and the remaining 1,000 images are used as the test set.
- **MS-COCO** dataset [18] has about 123,000 images and each image comes with at least 5 sentences. We also adopt the Karpathy split [11] for this benchmark, where the numbers of images of training, validation, and test set are 113,287, 5,000, and 5,000, respectively.

# **D. Evaluation Metrics**

Recall at rank K (R@K) is the percentage for which the correct result is found in the top-K retrieved points to the query sample, eg. R@1, R@5, and R@10 (or R@50 for ActivityNet) are reported in this paper. Median rank (MdR) and mean rank (MnR) calculate the median and mean of the correct results in the ranking, respectively. The higher R@K and lower MdR and MnR indicate better performance.

### **E.** Implementation Details

We initialize our vision and text encoder with CLIP (ViT-B/32). We don't incorporate any other learnable modules. Visual and semantic embeddings are projected to 512 dimensions before being aligned. Logit scaling l is the same as CLIP. The model is finetuned with AdamW optimizer and cosine scheduler with warmup in 10 epochs on 4 NVIDIA Tesla V100 GPUs. The learning rate is set to 1e-6 on MS-COCO and 1e-7 on other datasets. The maximum number of caption tokens is 32. For momentum distillation, the parameter  $\alpha$  for updating the teacher model is set as 0.95 and the lengths of the feature queues are set to 16. For the video-text retrieval task, we uniformly sample 12 frames for each video for training. We simply average features of all video frames instead of performing any other complicated temporal modeling.