Community Smells - The Sources of Social Debt: A Systematic Literature Review

Eduardo Caballero-Espinosa^{a,b}, Jeffrey C. Carver^c, Kimberly Stowers^d

^aCenter for Research, Development, and Innovation in Information and Communication

Technology (CIDITIC) - Technological University of Panama

^bComputing Systems Engineering Department - Technological University of Panama ^cDepartment of Computer Science, The University of Alabama, Tuscaloosa, AL, USA

^d Tim Fletcher, Co., San Jose, CA, USA

Abstract

Context: Social debt describes the accumulation of unforeseen project costs (or potential costs) from sub-optimal software development processes. Community smells are sociotechnical anti-patterns and one source of social debt. Because community smells impact software teams, development processes, outcomes, and organizations, we to understand their impact on software engineering.

Objective: To provide an overview of community smells in social debt, based on published literature, and describe future research.

Method: We conducted a systematic literature review (SLR) to identify properties, understand origins and evolution, and describe the emergence of community smells. This SLR explains the impact of community smells on teamwork and team performance.

Results: We include 25 studies. Social debt describes the impacts of poor socio-technical decisions on work environments, people, software products, and society. For each of the 30 community smells identified as sources of social debt, we provide a detailed description, management approaches, organizational strategies, and mitigation effectiveness. We identify five groups of management approaches: organizational strategies, frameworks, models, tools, and guidelines. We describe 11 common properties of community smells. We develop the *Community Smell Stages Framework* to concisely

Preprint submitted to Information and Software Technology

Email addresses: eduardo.caballero@utp.ac.pa (Eduardo Caballero-Espinosa), carver@cs.ua.edu (Jeffrey C. Carver), kim.stwrs@gmail.com (Kimberly Stowers)

describe the origin and evolution of community smells. We then describe the causes and effects for each community smell. We identify and describe 8 types of causes and 11 types of effects related to the community smells. Finally, we provide 8 comprehensive Sankey diagrams that offer insights into threats the community smells pose to teamwork factors and team performance.

Conclusion: Community smells explain the influence work conditions have on software developers. The literature is scarce and focuses on a small number of community smells. Thus, the community smells still need more research. This review helps by organizing the state of the art about community smells. Our contributions provide motivations for future research and provide educational material for software engineering professionals.

Keywords: Community smells, Social Debt, Software Development Teams, Systematic Literature Review, Teamwork, Team Performance

1. Introduction

Historically, software developers, customers, end-users, and other stakeholders have viewed the software development process as an *entirely technical activity*. To produce high-quality software, organizations commonly hire qualified professionals, provide adequate infrastructure, and use efficient project management approaches. A number of methods, tools, standards, and other technical approaches support these activities [1]. However, human involvement in the software development process has led stakeholders to recognize that it is also *social activity* [2] in which the interactions among people are central. Therefore, software development is a socio-technical activity where both social factors and technical factors are essential for success. This link between social and technical factors also helps explain Conway's law [3], which states that design systems match the communication structures of the organizations that produce it.

Together the social and technical decisions shape the work environment, including the policies, procedures, and tools, that ultimately affect developers' psychology. Imagine a situation in which an organization allocates developers to three teams who work together to develop a mobile application. Then, in the middle of the process, the project leader reorganizes the teams (a social change) and introduces a new development methodology (a technical change). The developers' reactions to these changes can be mistrust, irritation, and miscommunication. When these reactions persist, they increase cost and introduce social debt.

Social debt describes unforeseen project costs (or potential project costs) related to sub-optimal software development teams [4]. To explain social debt, researchers focus on identifying poor socio-technical decisions and their impact on software development organizations. Community smells describe connections between the poor socio-technical decisions that shape work environments and their adverse effects on individuals and software development teams. Tamburri et al. [5] define community smells as "sets of organizational and social circumstances, having implicit causal relations." Community smells primarily produce powerful emotions, stress social interactions, affect team performance, and decrease software quality. Thus, as long as they remain in place, community smells result in additional project cost.

The concept of *community smells* is similar to the Technical Debt (TD) concepts of *code smells* and *architectural smells*. Code smells are symptoms of poor or postponed correct implementation decisions [6]. In the end, they are evidence of structural problems in the source code, e.g., spaghetti code [7]. Architectural smells are architectural decisions that negatively impact the systems' internal quality, e.g., applying design abstractions at the wrong level of granularity [8]. Both code smells and architectural smells represent factors that contribute to TD [9].

Although poor decisions are common triggers for all three types of smells (code, architecture, and community), these smell types differ in how they impact the software development process. Architectural smells, which focus on wrong architectural decisions that impact the software design and code smells, which result from decisions that negatively affect code quality, both focus on technical aspects of the software. Conversely, community smells also include the social aspects of software by focusing on poor decisions that shape software development work settings and influence people's behavior. Therefore, we excluded architectural smells and code smells from our SLR's target topics since they show clear differences from community smells in the elements they impact.

Two motivations drive the design of our systematic literature review (SLR). The first is to provide an overall picture of community smells and social debt to researchers and professionals in software engineering. So they can better understand the concepts and characteristics of community smells.

Also, research on community smells has basically focused on four community smells, *Organizational Silo*, *Black Cloud*, *Lone Wolf*, and *Radio Silence/Bottleneck*, which have impact in real scenarios [10, 11, 12, 13, 14, 15, 16]. These studies analyzed these community smells and their impact on coordination, communication, and cooperation, which are critical factors for successful teamwork in software development teams. However, the more general literature on teamwork provides six additional factors for good teamwork like composition and cognition [17, 18]. Therefore, we are extending the previous group of community smells and teamwork factors and conducting a fine-grained analysis to relate them.

Based on our motivations, the main goal of this SLR is to **perform a** comprehensive review of the community smells as sources of social debt, define the connections between community smells and factors for effective teamwork, and identify opportunities for additional research on community smells. The key contributions of this study are:

- The first secondary study on community smells as the sources of social debt in the context of software engineering;
- A description of the properties of community smells;
- A framework for the origin and evolution of community smells in software development teams and organizations; and
- A mapping of the theoretical connection between the community smells and critical factors for effective teamwork.
- Educational material (e.g., definitions, management approaches, and properties) for software engineering professionals from different settings, including academia, open-source projects, and closed-source software projects.

2. Background

This section provides background information on social debt and community smells. Then it describes factors for effective teamwork that we will use to analyze the impact of community smells on software development teams' performance.

2.1. Social debt and community smells

Social debt is a concept coined by sociological researchers over 50 years ago [19]. This first definition of social debt adopted economic concepts to explain how the social obligations involved in repaying exchanged favors stress

the social relationships among the people involved in the transaction, i.e., creditors and debtors. The higher the number of strained relationships, the larger the social debt.

Building on this concept, software engineering researchers have adopted and applied social debt concepts to address the same phenomenon in software development teams and their organizations [4, 5]. Over time, researchers have focused on measuring social debt and identifying aspects of software development teams that relate to the sources of social debt, i.e., community smells [10, 11, 12, 20]. In other words, the presence of community smells suggests that something is going wrong within the software development teams, e.g., there are conflicts among teammates or there are no standards for the team to follow. Over time, the presence of these community smells leads to the accumulation of social debt.

2.2. Teamwork and factors for its effectiveness

Reviews on human resource management and psychology provides a concise set of nine critical teamwork factors [17]. These nine factors were prevalent in studies about teamwork and showed high impact on team results. The factors include six team properties and three conditions that affect the team properties. Table 1 shows the nine factors.

Because effective teamwork is necessary for team performance, we believe these factors can help produce additional valuable insight into the causes and effects of the community smells. By analyzing the community smells in light of these factors, we can provide more details about how the community smells impact the intangible structure of teamwork and then the performance of software development teams.

3. Methodology

We designed the methodology for this SLR following Kitchenham's approach [21].

3.1. Defining the research questions

Cunningham first described TD as the postponed implementation of software architecture decisions to reduce workload and allow for the release of the most suitable functional software products for customers in the shortest

	Table (1) Critical factors for teamwork effectiveness $[17, 18]$		
#	Factor	Description	
1	Cooperation	The mix of motivational drivers necessary for team- work: the team's attitudes, beliefs, and feelings.	
2	Conflict	The perceived incompatibilities in the interests, be- liefs, or views held by at least one teammate.	
3	Coordination	The enactment of behavioral and cognitive mech- anisms necessary to perform a task and transform team resources into outcomes.	
4	Communication	The reciprocal process of sending and receiving in- formation that forms and reforms teams' attitudes, behaviors, and cognition.	
5	Coaching	The enactment of leadership behaviors to establish goals and set directions, leading to the successful ac- complishment of these goals.	
6	Cognition	The shared understanding among teammates result- ing from their interactions. Cognition includes knowl- edge of roles and responsibilities, team objectives and norms, and teammate knowledge, skills, and abilities.	
7	Composition [*]	The individual factors relevant to team performance: good teammate's features, the best configuration of teammate knowledge, skills, attitudes, and diversity.	
8	Context*	The situational characteristics or events that influ- ence the occurrence and meaning of behavior, and the manner and degree to which various factors im- pact team outcomes.	
9	Culture [*]	The assumptions people hold about relationships with each other and the environment shared among a group of people and manifest in individuals' values, beliefs, norms for social behavior, and artifacts.	

 (T_1) (1) a ... 1 C a .. [17 10] c . 1

* Influencing conditions

time [22]. In other words, teams trade software quality to speed up the development process. To repay the TD, teams must refactor the software. Subsequent TD researchers have focused on offering more definitions [23, 24, 25], recognized other types of technical smells besides code smells [9, 26, 27], causes [9], and awareness [28]. Other researchers have developed frameworks for managing TD in large software development projects [29], agile software development projects [30], and startups [31].

While TD focuses primarily on the technical aspects of software, development teams can also face problems related to the social dimension of software projects. A more recent concept in software engineering is *social debt* [4]. Researchers adopted the idea of social debt from sociological research [19]. TD and social debt have some similarities: risky decisions are common triggers that affect software developers and software quality. However, there are differences. TD focuses on postponed technical decisions and potential software failures [9]. Social debt focuses on wrong socio-technical decisions that shape work environments. These decisions then influence the welfare, social interactions, and performance of software developers [5]. So, while TD focuses on the technical aspects of software, social debt focuses on people.

As an initial step in clearly understanding social debt in software engineering and the differences between social debt and TD, we start by analyzing definitions. Therefore, the first research question is:

RQ1 - How have software engineering researchers defined *so-cial debt*?

Social debt accumulation can start with one or more wrong socio-technical decisions. The more bad decisions, the greater the negative effects. As long as the bad decisions remain unfixed, their effects persist and their intensity increases. As an analogy to code smells in TD, the connection between wrong socio-technical decisions and adverse effects on software organizations are called *community smells*. The ongoing presence of community smells leads to the accumulation of social debt.

The community smells play a critical role in disrupting the organizational and social structures that define software engineering communities. Besides social interactions, community smells impact organizational finances and reputation due to low-quality software products affecting customers. This chain of events can put the business continuity of software development organizations at risk. To provide a broad overview of the potential sources of social debt, the second research question is:

RQ2 - What community smells appear in the literature?

The prevalence of community smells in software engineering communities lead to social debt. Such a dynamic process can be from social, technical, and organizational perspectives. Consequently, it is crucial to identify and examine how management approaches mitigate the community smell effects and pay back the social debt. Therefore, the third research question is:

RQ3 - What approaches for community smells management appear in the literature?

Social debt is a relatively young topic in software engineering. The social debt literature does include studies that examine the effects of community smells in the software development process. However, it is difficult to obtain a consistent understanding of the characteristics of community smells because the information is scattered throughout the available studies. Therefore, it is necessary to construct a list of properties along with their descriptions. Based on these motivations, the fourth research question is:

RQ4 - What are the properties of the community smells?

A previous paper indicated the need for more research to better understand the birth and growth of community smells [32]. To address this need, the fifth research question is:

RQ5 - How do community smells originate and evolve in software development settings?

The standard representation for community smells is through cause and effect models. However, we observed that the causes of the community smells described events occurring or emerging in different ways. Prior to our formal analysis of the papers, we identified the need to characterize the occurrence of causes and effects of community smells using probability theory about types of events, i.e., dependent or independent. This analysis can offer valuable insights into the patterns that characterize the occurrence of the causes and effects of community smells. Therefore, the sixth research question is: RQ6 - What types of events characterize the causes and effects of community smells?

Prior research described an approach to categorize community smells based on teamwork factors, i.e., cooperation, communication, and coordination [5, 11]. However, the small number of factors and the limited number of community smells that researchers have characterized motivated us to search for robust theories on teamwork factors to extend the prior work. In addition, there is a need to characterize all of the causes and effects of community smells and establish their connections with bad teamwork practices. These connections can offer more insight into poor performance in software development teams. Therefore, the last two research questions are:

RQ7 - What are the types of causes and effects of community smells found in the literature?

RQ8 - How do the community smells affect teamwork in software development teams?

3.2. The source selection and search

To identify more relevant studies, we used three keywords. First, we included the keyword *community smell* because it is the focus of our work. Second, community smells are part of the larger *social debt* concept. Third, we included *software engineering* to help us exclude studies from other domains, like social science where social debt originated [19]. With the aim of guaranteeing the coverage of research on community smells as sources of social debt in software engineering, we executed query strings on the advanced search interfaces of the following databases: *ACM*, *IEEE Xplore*, *Science Direct*, *Springer*, *Scopus*, and *Science Citation Index (Web of Science)*, and *Google Scholar*.

To ensure broad coverage and identify papers that describe community smells in various research contexts, we searched in *full text*, *all fields*, and *anywhere*. Table 2 provides the search details for each database.

			··· · · · · · · · · · · · · · · · · ·
#	Database	Search string	Search based on
1	ACM DL	("community smells" AND "social	Keywords anywhere
		debt") AND "software engineering"	
2	IEEE	("community smells" AND "social	Keywords in full text
	Xplore	debt") AND "software engineering"	and metadata
3	Science	("community smell" OR "social	Keywords
	Direct	debt") AND "software engineering"	
4	Springer	social AND debt AND software	Words and an exact
		AND engineering AND "commu-	phrase
		nity smells"	
5	SCOPUS	("community smells" AND "social	Keywords in all fields
		debt") AND "software engineering"	
6	Web of	TS=(community smells* OR social	Topic & research
	Science	debt) AND SU=Computer Science	area
7	Google	"community smells" + "social	Keywords anywhere
	Scholar	debt" + "software engineering"	

Table (2) Search Strings

3.3. Selection criteria

Table 3 provides the inclusion/exclusion criteria. While most of the selection criteria are standard, we did need some specific inclusion criteria because community smells and social debt are relatively new topics in software engineering. The first criterion helped us select those papers examining community smells as socio-technical triggers of social debt. Although an SLR regularly compiles empirical studies, our second inclusion criterion helps identify non-empirical studies to cover the development of new theories and corresponding future work. Also, the sixth inclusion criterion is there because the seminal paper on social debt was published in 2013 [4].

3.4. Review execution

The search identified 95 studies. The first author read the abstracts, keywords, and conclusions for each study and determined that the information in these sections was insufficient for determining inclusion and exclusion. Thus, the first applied the inclusion and exclusion criteria to examine the full text of the papers. This full-text review identified in 25 studies for inclusion.

To illustrate the reason for this step, the paper "Interpersonal conflicts during code review" [33] was not relevant according to the abstract, key-

Table (3) Inclusion and exclusion criteria

# Inclusion criteria			# Exclusion criteria	
1	Relevant studies to community	1	Studies not written in English	
	smells as phenomena explaining so- cial debt accumulation in software			
	engineering			
2	Empirical and theoretical studies,	2	Unavailable or unpublished	
	either qualitative or quantitative,		studies	
	examining community smells			
3	Studies discussing approaches to	3	Extended abstracts	
	manage community smells			
4	Replication studies	4	Position and duplicated papers	
5	Publications from peer-reviewed	5	Book chapters	
	venues such as journals, confer-			
	ences, and workshops			
6	Studies published since 2013	6	Tutorials and magazines	

words, and conclusion. However, a full-text review of the paper, searching for "community smells," shows that it is relevant because it discusses the relationship between interpersonal conflicts and community smells.

As another illustration, a study about challenges to DevOps in industry [34] did not contain explicit information about community smells in the abstract, keywords, and conclusion. However, a full-text analysis found the study discussed eight challenges that undermine the adoption of DevOps practices. Three of those eight challenges reflected the effects of community smells, where a limited number of qualified personnel was a constant source of problems. Consequently, process delay or waste of time was a common community smell effect.

To validate the first author's results, the second author applied the inclusion and exclusion criteria to a randomly selected 20% of the studies. The first and second authors agreed on all of these papers. Then the first author went back and examined the remaining papers to ensure there were no potential problems. This review resulted in no other changes.

Finally, we used a standard backward snowballing process. After identifying the final list of included studies from the literature search above, we checked the references of each study, using the same inclusion approach described above. However, we did not identify any additional papers that

needed to be included.

3.5. Data extraction

To extract data about community smells from the 25 included studies, we used the data items shown in Table 4. This table also indicates which research questions motivated the inclusion of each data item.

Data item	Description	RQ
Study identifier	A unique digit identifier for a paper	-
Title	The title of the paper	-
Research con-	Research results, e.g., definitions, models, and	1, 2, 3
tributions	tools	
Property	A qualitative or quantitative attribute describ-	4, 5, 6
	ing the nature of community smells.	
Community	Because the representation of community smells	7, 8
smell	is a causality model, this data item registers the	
	names assigned to every model.	
Causes	The sociotechnical events triggering the effects	7, 8
	of community smells.	
Effects	The sociotechnical events produced by the	7, 8
	causes of community smells.	
Type of cause	The feature assigned to a community smell	7, 8
	cause based on its connection with a critical	
	teamwork factor.	
Type of effect	The feature assigned to a community smell ef-	7, 8
	fect based on its connection with a critical team-	
	work factor.	

Table (4) Items for data extraction

3.6. Data analysis

To answer RQ1, we first listed the definitions of social debt identified in the literature. Next, we include definitions of two related concepts: *sociotechnical debt* focuses on problems that arise from social causes; and *social sustainability debt* focuses on the impact social debt has on society. Finally, we synthesized this information to provide a common understanding of social debt in software engineering. For RQ2, we extracted information that describes the origin and causal relationship of each community smell. The information included the causes, effects, and descriptions of each smell. While the literature did indicate the possibility of additional community smells, the ones presented here are the ones that were most frequently reported.

To answer RQ3, we collected data on the research contributions from the included studies. The data included the contribution name, description, and application. Then we performed a *topic-independent classification* according to Petersen, et al.'s updated guidelines [35]. We listed and explained categories to classify the types of research contributions according to the context of our study. Appendix A provides the details for each category.

To answer RQ4, the first author extracted data from the results and discussions of the included studies to construct the features and behaviors of community smells. Then he drafted a list of properties and their descriptions for the community smells. The second author reviewed the properties and suggested adjustments to arrive at the final version.

For RQ4, to provide a straightforward explanation of the origin and evolution of community smells, we borrowed a metaphor from public health to represent the community smells as chronic conditions. A chronic condition is "a health condition or disease that is persistent or otherwise long-lasting in its effects or a disease that comes with time" [36]. Thus, it seemed fitting to use this metaphor to describe community smells that behave like chronic conditions in software development teams and organizations.

We used the National Cancer Institute's framework for the stages of cancer (a chronic condition)¹ to represent the origin and evolution of community smells. This stage-based representation can help teams diagnose the status of community smells as their effects worsen and spread. The first author developed the initial version of the framework. The second author reviewed and suggested adjustments to arrive at the final version.

To answer RQ6, the first author extracted the causes and effects of the community smells. Then all three authors met to review the collected data. The authors recognized that causes had different patterns in how they occur or emerge. Therefore, the authors agreed to characterize the causes and effects of the 30 community smells. The first author characterized the causes and effects as either *dependent*, meaning they rely upon other events or *inde-*

¹Cancer staging systems

pendent, meaning they do not. Finally, the second author reviewed the first author's work and made suggestions to arrive at the final version.

To answer RQ7 and RQ8, we coded information about the causes and effects of the community smells. The following subsections explain the design and execution of our coding process.

3.6.1. Defining the need for coding

The three authors met and reviewed the causes and effects of the 30 community smells. Because we observed large amount of qualitative information present, we decided it was important to code this information to produce more concrete results.

3.6.2. Generating the codes

The first step in the coding process is to generate the set of codes. To generate the codes, the first author reviewed teamwork literature [17, 18] and the papers included in the SLR. He extracted high-level concepts, sub-concepts, and descriptions. Then he organized the concepts into *core categories* (based on high-level concepts) and *subcategories* (based on sub-concepts). The 12 core categories consisted of the nine critical factors for effective teamwork (Table 1) and three concepts from the included studies: economic impact, technical debt effect, and community smell. The 29 sub-concepts comprised the subcategories. Appendix B provides the list of codes and descriptions.

3.6.3. Reviewing the codes

The three authors met and reviewed the initial list of codes and descriptions. The second and third authors made suggestions to clarify the codes. The three authors then met again and tested out the codes on a random set of causes and effects for the community smells. The results of this test indicated that the codes were useful for characterizing the sample of causes and effects. Therefore, we launched the process of coding the full dataset.

3.6.4. Conducting the coding

We used an iterative coding process, conducted primarily by the first and third authors. For the initial iteration, the first author performed the highlevel and fine-grained coding. Using a online spreadsheet as an interaction mechanism, he provided the code along with his rationale. Then, the third author went through these comments and either agreed or provided feedback about how to adjust the codes. In cases where the third author did not fully understand the code or the rationale, the authors discussed the cause or effect to arrive at a common understanding. For instance, the authors discussed some of the details about the causes and effects of community smells described in the papers to ensure we had the same understanding. In other cases, we had to infer information from the papers when the information was either ambiguous or incomplete.

In addition, the structure of the community smells consists of causes and effects. Most causes and effects include two or more specific socio-technical events. We split the descriptions of causes and effects containing multiple socio-technical events into more atomic items. However, some causes and effects still required two codes to characterize them. We used the label dual nature for double codes as we wanted to identify the essence of every single cause and effect of community smells.

Over the whole process, we interacted through 333 comments in the online spreadsheets. After this process, all three authors met to discuss the strategies to visualize the results.

3.7. Visualization

We used R to plot the results on bar charts and Sankey diagrams. A Sankey diagram is a flow diagram used to illustrate the flow of values (e.g. energy, material, or cost) within systems [37, 38]. The Sankey diagrams have been useful in supporting the analysis of systems flows in medicine [39] and energy [40, 41, 38]. These studies show that Sankey diagrams help clearly visualize the connections among multiple variables. Because our work links causes to community smells to effects, we found Sankey diagrams to be a helpful visualization of the relationships.

In our case, the Sankey diagrams consist of three sets of nodes to show the connections between the causes and effects of community smells. The nodes on the left side of the diagrams represent the causes of community smells. The node in the middle represent the community smells. The node on the right of the diagram represents the effects, categorized by teamwork factors (e.g., cooperation, coordination, and communication).

The flows in the diagrams represent connections between the causes and effects for the community smells and teamwork factors. The label for each node also includes the number of incoming and outgoing connections. The relationships represented here are many-to-many relationships.

4. Reporting the results

Appendix C lists the 25 studies included in the SLR. We categorized 24 studies as empirical and one as theoretical according to Appendix A. Empirical studies conducted by Tamburri [5, 11, 20, 42] and Palomba [10] offer information about the identification of the causes and effects of community smells in practice, information about the impact on work settings, and management approaches. The remaining included studies provide further information on community smells in relationship with development communities and processes [14, 32, 33, 34, 43, 44, 45, 46] and research contributions such as models [12, 13, 16, 47, 48, 49, 50, 51, 52, 53], organizational strategies [15], and tools [54]. We organized our results around the research questions described in Section 3.

4.1. RQ1: How have software engineering researchers defined social debt?

The first researchers to define social debt in software engineering based their definition on sociological concepts that help explain how socio-technical problems affect software projects. This seminal work informally defined social debt as "unforeseen project costs connected to a suboptimal development community." The initial description of social debt focused on unforeseen project costs resulting from poor socio-technical decisions that affect the social interaction and performance of software development communities. This work describes the primary difference between technical debt and social debt is that the latter impacts people [4].

A later empirical study identified the core concepts that shaped the formal definition of social debt. An interpretative framework modeled the interaction among these concepts and demonstrated how software development organizations could accumulate social debt. The elements that play a crucial role in explaining social debt include: Socio-technical decisions, community smells, sub-optimal team organizational, and sub-optimal social structures. Thus, the authors formally define social debt as "a cumulative and increasing cost in the current state of things, connected to invisible and adverse effects within a development community" [5].

The relationship between social debt and technical debt suggests another important concept. *Socio-technical debt* is the result of social debt that includes technical problems in software artifacts, e.g., documentation and software components. Like social problems, these technical problems can also arise from incorrect socio-technical decisions. In other words, TD can be a consequence of social debt [20].

Finally, social sustainability debt is the hidden effect of past decisions about software systems that negatively affect social justice, equity, and fairness, or which lead to an erosion of trust in society [55]. For instance, software built based on wrong socio-technical decisions that lead to social debt may affect social relationships between the developers and society, e.g. customer organizations or social communities. Because later papers include aspects of social sustainability debt as part of the standard definition of social debt (e.g. by including community smells related to software development organizations or society [42]), we do not find any concepts that expand the definition of social debt.

However, social sustainability debt may be a helpful category for community smell effects that impact the final software users in society.

In summary, organizations that incur social debt have leaders or project managers who make decisions that negatively impact people's well-being, team performance, and software quality. When these wrong decisions remain unfixed, software development teams and organizations accumulate sociotechnical effects, including 1) adverse human reactions, 2) strained social relationships, 3) faulty software artifacts, 4) low-quality software products, and 5) and economic impact. Therefore, organizations need to address poor socio-technical decisions and repay the social debt.

4.2. RQ2: What community smells appear in the literature?

The 30 community smells listed and described in Table 5 are those most frequently reported in the software engineering literature [5, 20, 42, 10, 11]. Researchers represent a community smells through a cause and effect model. Appendix D shows the causes and effects of the 30 identified community smells. The *causes* are adverse social and organizational situations resulting from the incorrect socio-technical decisions. The *effects* depict the impact of the incorrect socio-technical decisions on software development teams, e.g., tense social interactions, personal and professional misconduct, and faulty software artifacts.

Table (5) Community smells found in the literature

#	Name	Description	
1	Architecture by	This smell describes people making architecture deci-	
	osmosis	sions based on inappropriate information management.	
		While some teammates manage and filter information	
		through undefined communication channels or methods,	
		others use different standards to document change re-	
		quests. These actions cause problems with locating ar-	
		chitecture decision sources, waste of time, and unstable	
		architecture configuration [20].	
2	Architecture	The smell emerges when decision-making teams in	
	hood	charge of architecture decisions work remotely or dis-	
		tant from teammates. Thus, cooperation is challenging.	
		Developers cannot exchange communications with the	
		software architects responsible for those decisions caus-	
		ing implementation problems $[5]$.	
3	Black cloud	This smell is present when organizations do not pro-	
		vide the conditions for social interactions and effective	
		communication between teammates. Thus, the condi-	
		tions do not support the exchange of knowledge during	
		software development processes, e.g., professional expe-	
		rience or understanding of projects in progress $[5, 10]$.	
4	Class cognition	In this smell, refactoring makes the modular struc-	
		tures and refactored classes more difficult to understand.	
		Thus, other teammates, including current developers	
		and newcomers, spend time and effort understanding	
		the new environment version and file locations [10].	
5	Code red	It is a smell denoting the existence of highly complex	
		classes. Thus, a limited number of developers, i.e., 1–2	
	~	people at most, can manage such classes [10].	
6	Cognitive dis-	In software engineering, it is the distance that devel-	
	tance	opers perceive on the physical, technical, social, and	
		cultural levels concerning peers with considerable back-	
		ground differences. The effects are associated with, for	
		example, resource management issues, conflicts among	
		teammates, and code smells [42].	
		Continued on next page	

	Table 5 – continued from previous page			
#	Name	Description		
7	Cookbook	Developers are stuck in how they usually work accord-		
	development	ing to old-framework-based cookbooks, e.g., the water-		
		fall model. They do not accept innovative ideas or new		
		ways of working, e.g., agile methods, that change their		
		comfort zones. Consequently, software product features		
		do not fulfill customer's expectations $[42]$.		
8	DevOps clash	The smell describes clashes between development and		
		operations teams from multiple geographical locations		
		with contractual obligations to either development or		
		operations activities. These clashes lead to a slower de-		
		velopment process and ineffective operations [42].		
9	Disengagement	It is a situation where developers think the software		
		product is mature enough. Then they send it to op-		
		erations technicians even though the software is unfin-		
		ished. This circumstance reflects a lack of curiosity from		
		the developers' side, ending in missing software features		
		or applying wild assumptions [42].		
10	Dispersion	This community smell concerns a fix or refactoring that		
		causes the fragmentation of an existing group, working		
		in or being part of a collaboration network. Functional-		
		ity rearrangements also lead to haphazard work. Finally,		
		coordinating and carrying out maintenance activities is		
		more challenging [10].		
11	Dissensus	It is the inability to achieve consensus on how to proceed		
		despite repeated attempts at doing it. Therefore, code		
		smells detected in software components remain without		
10		the required adjustments [10].		
12	Hyper commu-	The smell refers to a highly connected community sen-		
	nity	sible to groupthink. It also influences smaller subcom-		
		munities in its network. Consequently, it leads to social		
10	T C 11	turbulence and faulty software components [42].		
13	Informality ex-	Excessive informality is the relative absence of informa-		
	cess	tion management and control protocols. These condi-		
		tions lead to information spillover and low accountabil-		
		ity of teammates [42].		
		Continued on next page		

	Table 5 – continued from previous page		
#	Name	Description	
14	Institutional isomorphism	It is the similarity of processes or structures of one soft- ware development group or sub-community to those of another. This condition can be the result of imitation or	
		independent development under the same constraints. The effects can include lack of innovation, stagnancy, and communication [42].	
15	Invisible archi- tecting	It is a situation in which teammates document software architecture decisions and register meeting agreements inconsistently. Consequently, the descriptions of such decisions, necessary for the software architecture pro- cess, become invisible. The lack of accurate information generates, for example, decision unawareness and con- flicts among teammates [20].	
16	Leftover techie	This smell consists of a broken collaborative network. Also, there is no effective communication between de- velopers and technicians (e.g., help desk, operation, and maintenance). The technicians are not usually involved in multiple aspects of the software development process to have a shared knowledge of software features [5].	
17	Lone wolf	This smell occurs when defiant teammates carry out their work irrespective or regardless of their peers. This smell reflects poor communication addressing project needs. The effects are, for instance, unsanctioned archi- tecture decisions across the development process, code smells, and project delays [11, 12].	
18	Lonesome archi- tecting	Non-architect teammates see the need to make archi- tecture decisions because the current architects are too few and far apart. These non-architects make decisions without consulting with experts involved in such deci- sions. From a social perspective, developers are unaware of what they are doing. Also, this scenario leads to in- compatibility problems and faster decision-making [20].	
19	Newbie free- riding	Newcomer teammates must understand by themselves what to do and for whom, which leads to the free-riding of older employees. This unfriendly work environment adds more pressure to the team and affects people's psy- chological state [42]. Continued on next page	

	Table 5 – continued from previous page			
#	Name	Description		
20	Obfuscated ar- chitecting	It occurs when multiple subteams of a development net- work lack the organizational and the socio-technical vi- gion required for harmonized energy . For instance		
		sion required for harmonized operations. For instance, projects need new developers to implement changes to legacy and new products. However, newcomers included in projects lack the technical background to deal with		
		legacy products. Among effects, teams faced waste of time, code smells, and developers' frustration [20].		
21	Organizational	This community smell is associated with task coordina-		
	silo	tion problems. Software development tasks are some-		
		times not interconnected with each other. This smell		
		sets challenges to check task dependencies and non-		
		conducive conditions for effective communication among		
		teammates performing tasks. This scenario puts the		
		socio-technical congruence at risk [5, 11].		
22	Organizational	An organizational skirmish is a scenario where teams		
	skirmish	have differences over their organizational cultures. It		
		makes the work of project managers difficult. The im-		
- 00	Power distance	pact is notorious on productivity, e.g., project delays [5].		
23	Power distance	The distance that less powerful software development		
		teammates perceive with those power-holder team-		
		mates, e.g., experienced teammates or decision-makers. It finally disrupts the software process and impacts or-		
		ganizational finances $[42]$.		
24	Priggish mem-	They are pedant teammates demanding of others point-		
24	bers	lessly precise conformity or exaggerated propriety, which		
	0015	is annoying. The attitude frustrates teammates and af-		
		fects the software process [42].		
25	Prima donnas	This smell indicates the presence of teammates working		
		in isolation. They are unwilling to welcome the change		
		of legacy products and support from other teammates.		
		These teammates prevent the organization from innova-		
		tive solutions or processes and effective communication		
		and collaboration [5].		
		Continued on next page		

	Table 5 – continued from previous page			
#	Name	Description		
26	Radio silence or	It is a scenario where leaders and teammates perform		
	Bottleneck	tasks in very formal and complex organizations. Un-		
		der these conditions, team communication structures are		
		not conducive to spread information across the teams ef-		
		ficiently. For instance, a person working as a unique in-		
		formation intermediary for different teams leads to com-		
		munication overload and massive delays $[5, 11]$.		
27	Sharing villainy	This community smell depicts work environments where		
		the goal of sharing reliable knowledge or information is		
		a challenge. Organizations do not provide the expected		
		conditions for knowledge sharing, like opportunities for		
		meetings and incentives. Hence, some teammates do		
		not see knowledge sharing as a productive activity for		
		projects' completion [5].		
28	Solution defi-	This smell describes conflicts between teams. Team-		
	ance	mates with similar deep-level factors (e.g., technical		
		background) and organizational cultural beliefs (e.g.,		
		values and norms) create subteams. Then they go into		
		conflicts in decision-making meetings since every group		
		supports their opinions on potential solutions [5].		
29	Time warp	After changes in organizational structures and processes,		
		experienced teammates wrongly assume time frames for		
		exchanging communications and no need for explicit co-		
		ordination. Some effects of this community smell are		
- 20	TT 1 • .	unsatisfied customers and faulty software [42].		
30	Unlearning	Components of training courses, e.g., technological in-		
		novations and best practices, become unfeasible learning		
		material when it is shared with older teammates. These		
		teammates show a very high experience diversity. Con- sequently, the updated accumulated knowledge is at risk		
		of being gradually lost [42].		
		or being gradually 1050 [42].		

4.3. RQ3: What approaches for community smells management appear in the literature?

This section describes the five types of management approaches we identified based on the classification scheme in Appendix A: organizational strategies, frameworks, models, tools, and guidelines. The management approaches can help monitor and mitigate community smells and pay back the accumulated social debt. Table 6 provides an overview of the approaches. The following subsections provide more detail on each type.

Group	Approach	Key aspects
strategies effects of c		Strategies aimed at mitigating the effects of community smells in
		practice $[5, 15, 20, 42]$
	DAHLIA	Metrics-based framework: deci- sion popularity, decision aware- ness, mean architecture incommu- nicability, and average per-person delay [20]
Frameworks	Socio-technical Quality	40 socio-technical quality metrics
	framework	comprising five categories: Devel-
		oper Social network, Sociotechni-
		cal, Core Community Members,
		Turnover, and Social Network
	~	Analysis [11, 13, 53]
Models	Statistical	Prediction models for correlat- ing community smells and code smells [10], predicting bug-prone code components [47], examining the impact of gender diversity in teams on mitigating community smells [12, 16], automatically de- tecting community smells in open- source projects with high preci- sion [48, 49, 50], and predicting community smells on software de-
		community smells on software de- velopers based on sentiment anal- ysis [51, 52]
	Social Network	Social-network-based models for
		building formal definitions of com-
		munity smells [11] and quantify
		forms of social debt in software ar-
		chitecture activities [20]
		Continued on next page

Table (6) Approaches to managing social debt

Table 6 – continued from previous page				
Group	Approach	Key aspects		
	CodeFace4Smell	Extension of CodeFace tool that		
		detects Organizational silo, Black		
		cloud, Lone wolf, and Radio si-		
Tools		lence [11]		
	YOSHI	Identify development communi-		
		ties, diagnose their health based on		
		six factors, and potential for mon-		
		itoring social debt $[54]$		
	Managing team compo-	List of 13 software engineering		
Guidelines	sition	communities and their relevant		
		features [42]		

4.3.1. Organizational strategies

Organizational strategies are socio-technical decisions designed and implemented by the organizations studied by researchers [5, 42, 20]. The purpose of these strategies is to mitigate community smells and pay back the accumulated social debt. We identified 35 organizational strategies in the literature. Table 7 shows the organizational strategies, the target community smells, and the mitigation effectiveness.

Table (7) Organizational strategies found in the literature

Organizational strategy	Community smell	Effectiveness
Stand-up voting [5]	Architecture hood	Partial
Create communication plan [15]	Black cloud	Full
	Black cloud	
	Organisational silo	
Social wiki [5]	Prima donnas	No $data^1$
	Sharing villainy	
	Solution defiance	
Architecture knowledge exchange	Cognitive distance	Full
through redocumentation, workshops,		
and presentations [42]		
Architect-as-a-coach [42]	-	
Cross-functional and community-wide	-	
review of code, designs, and operations		
procedures [42]		
	Continue	ed on next page

Organizational strategyCommunity smDesigning an architecture on the basis of the perceived cognitive distance [42]Professional communication intermedi-	ell Effectiveness	
of the perceived cognitive distance [42]		
<u> </u>		
Professional communication intermedi-		
aries [42]		
Stimulating engagement in newcomers,		
and designing architecture to accommo-		
date buddy pairing [42]		
Expectation management, and man- Cookbook develo	op- Full	
agers and architects using knowledge ment		
brokers to disseminate and oversee ex-		
pectations [42]		
Using agile methods: in particular, em-		
ploying the protecting and interface role		
of Scrum master [42]		
Community-wide engagement, includ- DevOps clash	Full	
ing operations staff, clients, and user		
panels [42]		
Knowledge brokers and a new service		
or community coordinator for efficient		
working [42]		
Nearshoring [42]		
Standardization of software design and		
implementation, then separation be-		
tween development and operations, and		
then operations offshoring $[42]$		
Designing a people-oriented rather than Disengagement	Full	
feature-oriented architecture [42]		
DevOps shift-left approach to address		
earlier development issues and having		
operations staff also act as develop-		
ers [42]		
Architect-as-a-coach [42] Hyper community	7 Full	
Inciting doubt through discussion and		
reverse logic [42]		
Daily stand-ups, and keeping track of Institutional isom	or- Full	
actions, agreements, and expectations phism		
through work-division artifacts [42]		
Continued on next page		

Table 7 – continued from previous page			
Organizational strategy	Community smell	Effectiveness	
Open communication and informality,			
and model-based mediation of knowl-			
edge [42]			
	Invisible architect-		
Architecture board [20]	ing	Partial	
	Lonesome architect-		
	ing		
	Obfuscated archi-		
	tecting		
Full circle [5]	Leftover techie	Partial	
Mentoring [15]	Lone wolf	Full	
Restructure the community [15]	-		
Restructure the community [15]	Organizational silo	Full	
Create communication plan [15]	-		
Mentoring [15]	-		
Architect-as-a-coach [42]	Newbie free-riding	Full	
Coordination management and engage-	-		
ment creation [42]			
Explicit empowerment of architecture			
decision changes [42]			
Organizational monitoring—for exam-			
ple, anonymous mood polling $[42]$			
Harmonizing responsibilities, and using	Priggish members	Full	
Scrum and agile methods [42]			
Culture conveyors [5]	Prima donnas	Partial	
	Sharing villainy		
Community-based contingency plan-	Prima donnas	Full	
ning $[5]$			
	Solution defiance		
Cohesion Exercising $[15]$	Radio silence or Bot-	Full	
	tleneck		
Mentoring [15]	-		
Create communication plan [15]	-		
Learning community [5]		Partial	
Architect-as-a-coach [42]	Time warp	Full	
	Continue	ed on next page	

Table 7 – continued from previous page			
Organizational strategy	Community smell	Effectiveness	
Better syncing of coordination and			
communication of architecture deci-			
sions and better time estimation or			
evidence-based scheduling [42]			
Devoting more resources to risk engi-			
neering [42]			
Ad hoc individual training for the more	Unlearning	Full	
experienced developers [42]			
More active organizational approaches			
and resources for architecture knowl-			
edge sharing [42]			

According to our findings, the team leaders who design and implement organizational strategies to mitigate community smells and pay back social debt should possess an appropriate background. In addition to project and team management skills, leaders should have experience making socio-technical decisions and tracking their impact. They should be familiar with social debt and community smells to identify them in practice. They also need a deep understanding of the standards, polices, and procedures of the organization. These skills will help leaders to build more effective organizational strategies, avoid side effects, and adjust the work environment, if needed.

4.3.2. Frameworks

We identified two frameworks that address social debt in software development settings.

The first framework is the Socio-technical Quality framework [11]. The framework consists of 40 socio-technical quality factors along with their metrics that researchers extracted from the literature. These metrics help define stability thresholds where the occurrences of community smells do not increases over time. The thresholds allow development teams to predict and mitigate the effects of the community smells. For example, one of the 40 metrics is the number of developers or community members. The metric indicates that community smells increase as long as the number of community members is higher than 50 and less than 200.

¹The strategy was being implemented when the study finished the data analysis.

Further work by Catolino, et. al, defined thresholds to predict the variability of community smells [13]. The socio-technical factors helped determine how much a community smell increases or decreases in software development teams over time. Also, Palomba assessed the performance of withinand cross-project models for community smell prediction based on the 40 socio-technical quality factors [53]. According to the results, in case of a lack of historical data of projects, cross-project models represent a promising solution, yet they still need improvement. Additional research defined statistical prediction models using metrics from this Socio-technical Quality framework [10, 12]. The next section discusses the prediction models.

Second, the DAHLIA framework quantifies social debt attributes related to the dissemination of software architecture decisions to teammates. DAHLIA contains of four metrics that systematically measure problems with communicating architecture decisions and estimate the social debt in monetary terms. Although DAHLIA's metrics resulted from empirical data, this theoretical framework still requires more empirical validation [20].

The two frameworks described above may help reveal the causes of community smells and anticipate the effects that lead to social debt. The preventive feature of these frameworks contrasts with the corrective nature of the organizational strategies, which appear only after a problem exists. Although the two frameworks are potentially helpful, they need more empirical research to generalize benefits and refinement.

4.3.3. Models

We identified a series of models that assess and represent community smells and social debt. In the following subsections, we define two groups of models: statistical models and social network models.

Statistical models

A code smells intensity prediction model used community smells to predict the future intensity of code smells with high accuracy [10]. This prediction model consisted of three sub-models. The first includes only technical factors. The second adds community smells. The third adds socio-technical factors. The study evaluated four community smells, *Black cloud*, *Lone wolf*, *Organizational silo*, and *Radio silence* and five code smells, long method, feature envy, blob class, spaghetti code, and misplace class. Examples of technical and socio-technical factors used in this study are lines of code, total commits, truck-factor, and developers turnover. The models related the factors and developers involved in community smells who modified classes to explain their relationships with code smells intensity.

The models revealed that community smells have more effect on the occurrence of code smells than socio-technical factors do. However, each community smell was highly significant in explaining the variation of intensity of specific code smells. For example, *Black cloud* and *Organizational silo* were significant predictors for long method, while *Lone wolf* was significant for feature envy and spaghetti code.

To predict bug-prone code components, researchers developed seven bug prediction models [47]. This study compared community smells with process metrics as method for bug prediction. Researchers used CodeFace4Smells to extract data and build the models based on code smells (e.g., God class and Long method) and community smells (e.g., Organizational silo and Ra*dio silence*). The models also include a code smell intensity metric (i.e., the severity of code smells) and structural code metrics (e.g., lines of code and the number of methods). Researchers built bug prediction models containing community smells, while other models excluded the community smells for comparison. The models showed no significant differences in terms of recall and F-measure. Nonetheless, the contribution of the community smells is statistically significant in terms of AUC. Also, combining smell-related information to build prediction models does not significantly improve the models' performance in predicting bugs in software components. The authors found that both code and community smells are good indicators in bug prediction models, but the performance of the models depends on project features and validation strategies.

The third model assessed the impact of gender diversity on four community smells [12]. The statistical model consisted of four sub-models, i.e., one for each community smell and the socio-technical factors related to that smell. The target community smells were the same for the code smells intensity prediction model described above. However, this model included more socio-technical factors, including the number of women in teams, committers or contributors, team size, and project age.

The results showed community smell instances are lower in gender-diverse teams. Women play a significant role in reducing community smells that affect communication and coordination. More specifically, the participation of women was significant in mitigating *Black cloud* and *Radio silence*. However, gender diversity did not affect the occurrence of *Lone wolf* and *Organizational silo*. The researchers performed a follow-up study [16] to provide

more understanding of the potential gender diversity has in mitigating the community smells. In this study, software engineering professionals perceived gender diversity as less essential than team size and professional experience in mitigating the community smells. Despite the results, some professionals still found gender diversity important for enhancing their teams' culture, social interaction, and communication. Although the study results contrast, more studies can be conducted to learn about gender diversity in the software industry.

Almarimi et al. implemented csDetector, a machine learning-based detection approach [48]. This automated approach learns and classifies seven of the nine community smells defined by Tamburri et al. [5], Organizational silo, Prima donnas, Sharing villainy, Organizational skirmish, Radio silence, Black cloud, and Solution defiance. The csDetector obtained an average AUC of 0.94 and achieved an average accuracy of 96% in detecting the target community smells on 74 open-source projects. The model also outperformed CodeFace4smell with a high detection accuracy from 94% to 98%. Additionally, the model identifies influential metrics (e.g., the ratio of commits per time zone and developers per community) for improving community smell detection, such as Organizational silo and Prima donnas.

Almarimi et al. also conducted follow-up studies to reformulate the community smells detection. A study proposed smell detection as a multi-label learning problem [49]. The approach identified all target community smells with an average accuracy of 89% and outperformed nine multi-label learning techniques that rely on different meta-algorithms and underlying learning algorithms. Based on the performance of both models, researchers evaluated csDetector on 143 open-source projects from GitHub [50]. The model achieved high performance with an average accuracy of 84% on the community smells. Although the accuracy was lower than in the previous study [48], the average AUC was similar, i.e., 0.93.

Huang et al. developed and enhanced the performance of a prediction model that detects community smells based on sentiment analysis in three scenarios, i.e., cross-project, within-project, and time-wise validation [51, 52]. The study included ten process metrics to capture developers' activities. The model predicts the impact of *Organizational silo*, *Radio silence*, and *Lone wolf* on software developers. It also predicts whether a developer quits their development communities due to the impact of the smells. As a result, the model predicted the occurrence of the target community smells on developers in most cases. It achieves mean F-measures ranging from 73% to 92% in the three scenarios. Also, process metrics improve the AUC-ROC of smelly quitter prediction by 19% to 37%. Moreover, community smells affect impolite developers, those with a higher workload, and those who hardly communicate. Besides recommending the model to refactor community smells, the authors plan to integrate more process metrics, and community smells to strengthen the model.

Like frameworks, the statistical models also work as preventive management approaches. The statistical models predict and quantitatively explain the impact of community smells and social debt on several aspects of software development settings. Although the research contexts restrict the implementations and performance of each model, these limitations provide motivation for further empirical evaluations. For instance, Eken et al. [47] developed models that include two community smells. The models proposed by Palomba et al. [10], Catolino et al. [12], and Almarimi et al. [48, 49] detect more community smells. By including more types of community smells, the models may identify more instances of community smells depending on project features, which can influence the models' performance metrics. Further empirical evaluations may include the rest of the community smells reported in this SLR in different research settings. Also, the limitations are understandable since the research progress in community smells and social debt is recent.

Social-Network-based models

Social Network Analysis (SNA) can help explain the social interactions among individuals in software teams. SNA also helps visualize scenarios where community smells affect the quality of communication, collaboration, and coordination in a software development network.

An empirical study used SNA to construct formal definitions of four community smells frequently observed in practice, *Black cloud*, *Lone wolf*, *Organizational silo*, and *Radio silence*. The formal definitions of the four community smells helped define four developer social networks to represent the effects of the four community smells on communication and collaboration interactions [11].

In a second study, researchers used weak-ties hypotheses to represent the dependency between decision-makers and dependent teammates. This strategy also visualizes the efficiency of the communication and explains the impact of community smells on making and sharing software architecture decisions. For example, teammates with weak ties require longer to learn about decisions. This work resulted in the DAHLIA framework that provides a rough estimate of social debt in monetary terms. However, the DAHLIA framework's implementation only focuses on community smells that affect the dissemination of software architecture decisions across the software development teams [20].

4.3.4. Tools

The literature describes two tools that provide a beginning for automated and more efficient management of community smells and social debt. The tools have been evaluated in real settings. The functionalities of these tools include recognizing, predicting, and monitoring the community smell effects that lead to social debt.

First, CodeFace4Smells, a deployed tool, identifies community smells in open-source projects. Its current capability is limited to four community smells: *Black cloud, Lone wolf, Organizational silo*, and *Radio silence* [11]. As discussed in section 4.3.3, researchers formally defined the effects of these four community smells on communication and collaboration through developer social networks. The tool analyzes contributors' commit history to determine the effects of communication from the mailing lists. CodeFace4Smells has shown high accuracy in detecting the effects of community smells on communication and collaboration over the implemented developer social networks. The tool also supported research on community smells and their relationships with code smells intensity [10] and gender-diverse teams [12].

Second, YOSHI, a deployed tool, extracts information from project repositories to identify types of software engineering communities by detecting and measuring six characteristics: cohesion, formality, geodispersion, longevity, people's engagement, and structure or developers' network. YOSHI compares the measurements to empirical thresholds from ethnographical research to determine the characteristic levels (i.e., high or low) and the types of communities [54]. Organizations can use the results produced by YOSHI to monitor the six characteristics and identify potential problems with developers' social and organizational relationships. For example, YOSHI can use access control to repositories to establish the level of formality. A high levels of formality can lead to community smells like *Radio silence*. YOSHI needs more empirical research to better understand the relationships between its characteristics and community smells.

The tools implement various results from social debt research. These tools

cover a limited set of community smells, so researchers need to extend them to be more comprehensive. In addition, the tools need further development and evaluation in diverse settings. Finally, the tools need usability evaluation.

4.3.5. Guidelines

The literature contained empirically-based guidelines. These guidelines provide recommendations for managing team composition based on features of teams or communities [42].

The guideline provides a matrix to support the management of software development teams or communities. One axis shows 13 types of software engineering communities, while the other axis shows related features. The matrix contains the level of relevance of each feature to every community type. Team leaders can use this matrix to define the most suitable team composition based on projects' needs The primary benefit is that well-defined teams increase their synergy and reduce the impact of community smells. The matrix can also help strengthen task coordination to achieve socio-technical congruence.

4.4. RQ4: What are the properties of the community smells?

The software engineering literature reported 30 recurring community smells. The literature also provides research results about the characteristics, behavior, and impact of the community smells in practice. Based on our analysis of the literature, we identified the following 11 properties that characterize all 30 community smells:

- 1. Occur with agile methods: These community smells emerge as a result of the use of agile methods [5, 20, 10, 32].
- 2. Create a debtor relationship: The people who make poor sociotechnical decisions are the *debtors*. The wrong decisions must be corrected before their effects get worse over time (i.e. debt interest). The danger occurs when the accumulated interest on the debt take the form of hazards, e.g., software failures [4, 5, 20].
- 3. **Dynamic**: Community smells emerge in organizational scenarios where people perform different roles during the software development process [5, 42, 20, 10, 11, 32]. Every organizational scenario consists of particular elements (e.g., policies, procedures, and standards) that influence people's psychological state. At the same time, behaviors can arise and change based on to the organizational climate or perceived

work settings. Thus, community smells are dynamic because of people's behavior and their perceptions of work settings.

- Harmful: The effects of community smells are harmful when they are prevalent in teams and organizations. Over time teams experience tense social interactions, lower productivity, and poor software quality [5, 42, 20, 10, 11, 32].
- 5. Latent: The effects of community smells can take some time to manifest [5, 42, 20, 10, 11]. In other words, latency is a stage in which community smells incubate with no visible effects.
- 6. Suggest the need for change: Community smells warn leaders and teammates about adverse socio-technical situations. However, the presence of community smells also suggests the need to reorganize teams, modify work setting conditions, or adjust the software development process [10, 11, 32]. When leaders apply strategies to address community smells, they also address problems related to team composition, work settings, or software development processs [15]. Examples of strategies are restructuring team composition, creating appropriate communication plans, and improving team cohesion.
- 7. They are observable: Software professionals can recognize the effects of community smells as they persist over time, including conflicts, professional misconduct, and software failures [5, 42, 20, 10].
- 8. They sabotage software quality: Community smells undermine the software architecture process through decision unawareness [42, 20] and intensifying architecture smells [20, 32]. Additionally, community smells affect the development process and implementation of software architecture decisions by intensifying code smells and making coordination more difficult [5, 10]. Consequently, by impacting the software development process's core phases, community smells lead to faulty software components and software failures.
- 9. Innocuousness: In this case the presence of a community smell triggers effects. However, those effects are temporarily harmless until they become more frequent or prevalent [5, 42, 20].
- 10. They exhibit unique effects: Although multiple community smells may result from the same causes, their effects differentiate them [5, 42, 20, 10, 11]. Therefore, the combination of causes and effects creates a unique profile for each community smell. For example, experience diversity is a cause for both the *Time warp* and *Cognitive distance* smells, however the effects of these smells are remarkably different.

- 11. They are unpredictable: Because each organization is different, the impact of the community smells differs. The manifestation of community smell effects depends upon how people adapt to each context and changes in behavior. Therefore, the specific effects of the community smells are unpredictable in a given context [4, 5, 20, 11, 56].
- 4.5. RQ5: How do community smells originate and evolve in software development settings?

To answer RQ5, we developed an interpretative framework to explain the birth and evolution of community smells. Figure 1 shows our **Community Smell Stages Framework** This framework depicts community smells as a chronic disease that begins in individuals then spreads across teams and organizations. The arrow suggests that as community smells originate and evolve, the chances of prevalent effects and tangible damage increase.

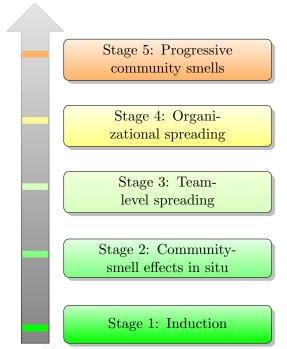


Figure (1) Community Smell Stages Framework

4.5.1. Stage 1: Induction

In this stage, project managers or team leaders set up favorable conditions for the emergence of community smells. Making and implementing socio-technical decisions in ongoing projects, e.g., changing the composition of a team, can produce a tense atmosphere. Also, using outdated or out-ofcontext practices can influence software development progress. Individuals may also begin to experience the effects of community smells in the form of irritation or stress. Software development tasks may be at risk because teammates develop traits of professionals misbehavior, e.g., ignoring decisions. Therefore, the causes and early effects may be undetectable at this stage. In other words, when people begin to develop strong feelings or professional misbehavior, these effects are still invisible to managers and teammates.

4.5.2. Stage 2: Community-smell effects in situ

In this stage teams more frequently experience episodes of negative emotions, such as irritation, fear, or unhappiness. This stage also includes developers overlooking procedures (e.g. neglecting to document architecture decisions) or the process of disseminating decisions [20], which lowers the quality of their work. The fact that organizations have not modified poor socio-technical decisions boosts the effects of the community smells. However, most of these effects may still go unnoticed (i.e., team leaders are unaware of their team members' emotions or of the software development process flow) because those effects have not reached the threshold at which they become prevalent and perceptible [11]. In addition, the occurrence of these effects is unpredictable because the number of community smells fluctuates significantly compared with other periods [11].

4.5.3. Stage 3: Team-level spreading

In this stage, team members who experience repeated episodes of harmful emotions begin to exhibit their internal psychological states, which then affects the rest of the team. At this point, the socio-technical decisions that triggered the community smell effects remain unchanged, resulting in the prevalence of effects throughout the team and an increase in social debt accumulation. Consequently, these effects become negative characteristics of a team, suggesting that the team is prone to perform tasks sub-optimally and produce low-quality software artifacts. At this stage, project managers may notice the presence of those effects. However, developing a precise way to diagnose and repair the problems depends on the experience of the manager and the management approaches available.

At this stage, the effects of the community smells remain localized to the team. Project managers have the opportunity to prevent potential organizational damage by regularly monitoring and mitigating the effects of community smells. For instance, if a project manager can observe effects like conflicts and low performance, they can make changes to the situation that enables the effect thereby mitigating its potential impact.

4.5.4. Stage 4: Organizational spreading

In this phase, the prevalence of community smell effects leads teams to produce low-quality outcomes and to impact other teams in the organization, which may result in low-quality software. Consequently, the quality of the processes and software products across the organization suffer. It is more feasible for leaders to detect the effects of the community smells at this stage because their impact is evident on technical outcomes, e.g., duplicated work, faulty software components, and prototype failures. At this point, organizations must make it a priority to allocate resources, like time and personnel, to solve the problems before the effects have external impacts, e.g. deploying a faulty software product.

4.5.5. Stage 5: Progressive community smells

In this stage, the effects of the community smells have an impact external to the organization [55]. At this point, users experience software failures and unexpected results. These experiences can result in lost customers and damage to the organization's reputation. This damage can reduce the potential that new customers purchase the organization's software or services out of fear for low software quality, resulting financial losses to the organization.

4.6. RQ6: What types of events characterize the causes and effects of community smells?

The conceptual model for describing community smells primarily consists of causes and effects. We identified two types of events that can characterize the causes of community smells, i.e., *independent* and *dependent*.

First, *independent* causes are those cause that occur naturally over time given the work setting [5, 42, 11]. Based on our results, we identified 20 community smells for which there are independent events. For example, *Black cloud*, *Institutional isomorphism*, and *Organizational silo* were community smells whose causes occurred as independent events.

To illustrate our analysis, the causes for the *Black cloud* smell are problems in the communication structure of the team. The lack of communication protocols, skilled people, and daily information sharing meetings result from poor socio-technical decisions. However, it is unlikely that these poor decisions led directly to the communication problems. Rather, the poor socio-technical decisions first shaped the work environment from which the community smells emerged over time. Therefore, we consider these causes to be independent.

Conversely, *dependent* causes are those events that result from a series of events, each one making the next one more likely. In other words, these smells result from a series of low-quality processes involving problems with sharing or communicating software architecture decisions across the teams. We identified four community smells that fall into this category [20], i.e. *Architecting by osmosis, Invisible architecting, Lonesome architecting, and Obfuscated architecting.*

The causes of these four community smells contain a series of sequential events associated with making and sharing architectural decisions. In this case, when someone performs an architecture activity incorrectly, it triggers other events, which also serve as causes for community smells. For example, *Architecting by osmosis* describes a scenario where previous software architecture decisions result in software failures or inconsistencies. Based on these failures, the customers reported problems. This pressure from customers pushed help-desk staff and developers to make quick decisions about necessary technical changes and communicate those decisions to the architects. Then, the architects react by modifying the architecture. However, the architects make these decisions with incomplete information, resulting in sub-optimal decisions.

Table 8 summarizes the results and shows whether the causes of each smell were dependent or independent.

4.7. RQ7: What are the types of causes and effects of community smells found in the literature?

To answer this question, we extracted a total of 44 causes and 103 effects from 30 community smells. We conducted a coding process to analyze every cause and effect. We used codes based on concepts from theory about the nine critical considerations for teamwork, social debt, and community smells. To calculate code frequencies, we counted the number of times we assigned each code to each cause and effect. The detailed results from our coding

	Causes		
Community-smell name	Dependent	Independent	
Architecture by osmosis	\checkmark		
Architecture hood		\checkmark	
Black cloud		\checkmark	
Class cognition [*]			
Code red [*]			
Cognitive distance		\checkmark	
Cookbook development		\checkmark	
DevOps clash		\checkmark	
Disengagement		\checkmark	
Dispersion [*]			
Dissensus		\checkmark	
Hyper community [*]			
Informality excess		\checkmark	
Institutional isomorphism		\checkmark	
Invisible architecting	\checkmark		
Leftover techie		\checkmark	
Lone wolf		\checkmark	
Lonesome architecting	\checkmark		
Newbie free-riding [*]			
Obfuscated architecting	\checkmark		
Organizational silo		\checkmark	
Organizational skirmish		\checkmark	
Power distance		\checkmark	
Priggish members [*]			
Prima donnas		\checkmark	
Radio silence or Bottleneck		\checkmark	
Sharing villainy		\checkmark	
Solution defiance		\checkmark	
Time warp		\checkmark	
Unlearning		\checkmark	
* Undefined causes due to the law	1 6 . 6	·]	

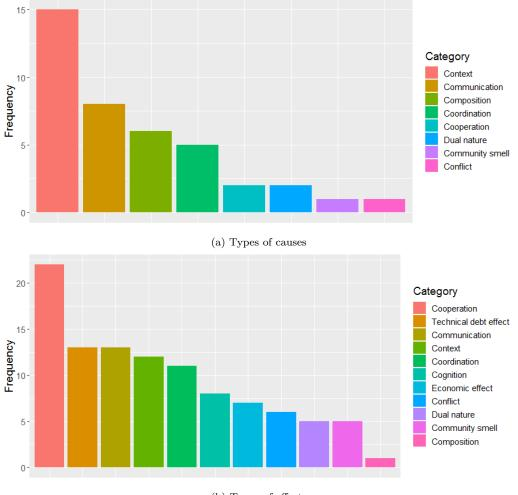
Table (8) Characterizing the occurrence of causes based on the type of events

 * Undefined causes due to the lack of information

process are available online². As a result of the coding process, we identified

²http://carver.cs.ua.edu/Data/Journals/SLR-CommunitySmells/ 39

8 types of causes and 11 types of effects, see Figure 2. We identified eight out of the nine teamwork factors, only *coaching* was missing.



(b) Types of effects Figure (2) Types of causes and effects of community smells

4.7.1. Types of causes

This section explains each of the types of causes.

Context was the most frequently occurring type of cause [5, 42]. Some of the causes existed in organizations that used very formal processes and implemented rigid procedures or standards. Under these conditions, teammates followed the policies to achieve team goals. This rigid formality also shaped inflexible thinking and working methods, discouraged innovation, and increased task review time. Other contextual causes were the geographic distribution of team members and the absence of conditions to foster knowledge sharing. On the other hand, informal organizations exhibited different contextual features. For example, practitioners faced a lack of protocols, misaligned organizational structures, and incompatible procedures.

Communication was the second most frequent type of cause [5, 11, 42]. These causes related to poor communication or even the complete lack of communication. We also found weaknesses and gaps in communication structures that affected information flow. Some examples of these weaknesses include untraceable information sources and not sharing architecture decisions. In terms of gaps, organizations neither provided protocols nor established space and time to share knowledge or experiences nor did they have people to distribute information to other teams.

Composition was the third most frequently occurring type of cause [5, 42]. We identified causes related to team composition problems. The causes indicated that different levels of expertise triggered conflicts in the processes for decision-making and for effectively sharing knowledge. Also, the professional background was a problem when people who used used outdated methods could not provide innovative solutions. In addition, changes in team composition caused older members to change their behavior and offer no help to newcomers.

Coordination was the next most common type of causes [5, 42]. These causes focus on socio-technical congruence in the software development processes. For example, software development teams struggled with high task fragmentation, unwillingness to check tasks, and wasting of time implementing modifications. Other coordination problems include increased isolation of teammates and disengaged developers.

There were a number of less common types of causes. Cooperation described situations where people avoided support or advice from their teammates [5, 42]. It also included a lack of interest in identifying likely missing requirements that may affect the outcomes of other dependent tasks. **Dual nature** causes included situations where the work environment or team composition included people exhibiting or practicing *diverse organizational cultures* [5, 42]. For example, the *DevOps clash* smell occurs when geographically distributed teams disagree due to heterogeneity in values and standards.

4.7.2. Types of effects

Cooperation was the most frequent type of effect [5, 42, 20, 11]. Opposing teammates' attitudes led to unsuccessful cooperation across the teams. Based on critical team-level indicators of cooperation for teamwork, this group of effects pointed out inattention to the importance of partnership, trust, and collective efficacy [17]. Other cooperation problems like team stagnation and sharing inconsistent information across teams blurred the commitment of teams to their goals and their understanding the importance of reliable information.

Technical debt effect was the second most frequent type of effect [5, 42, 20, 10, 11]. We identified 13 out of 30 community smells whose effects impacted software quality, e.g., faulty software artifacts, software failures, and duplicated code. These results illustrate the intrinsic relationship between social debt and technical debt [4, 5].

Communication was the third most frequent type of effect [5, 42, 20]. These effects were noticeable in the structures and processes for information sharing. For example, when the communication structures for sharing software architecture decisions excluded developers, those developers faced problems communicating with software architects. Also, the lack of defined communication channels made sources of knowledge, like documentation, untraceable. Regarding processes, poor decisions intensified miscommunication, delays in replying to critical requests, information overflow, and sharing confusing information.

Context was the fourth most frequent type of effect [5, 42, 20]. These effects included introducing changes to the task requirements, which required architects and developers to waste time performing these tasks. Such changes also increased stress and work pressure and lowered the sense of accountability. Developers experienced frustration due to limited communication structures. Other effects included the lack of interest in contributing innovative solutions and people who were not in the role of architect making fast architecture decisions. In addition, teams in reorganized software development settings made wrong assumptions about timelines to coordinate and complete activities.

Coordination, is the next most frequent type of effect [5, 42, 10, 11]. These problems occur when leaders faced challenges in establishing and guaranteeing socio-technical congruence in software development projects [57]. Overall, these effects cause development slowdowns and project delays. For example, smells like *Organizational skirmish* and *DevOps clash* caused severe managerial problems and thwarted collaboration in regular operations. These effects also included unsolved issues, wasted time, and random tasks.

Cognition is the next most frequent type of effects [42, 20]. When teams ignored the product's needs, descriptions of architectural decisions, and other software contextual information, they became lost in performing their tasks. Also, inadequate team composition led to misinterpretation of expectations from customers and other stakeholders. Thus, the loss of crucial knowledge across teams indicates inefficient knowledge management.

Economic effects is the next most frequent type of effects [42]. As we discussed in RQ2, software development organizations can experience economic effects in stage five. The community smell effects are progressive and can affect customers' business operations through software failures. Thus, the financial health of the organization is at risk due to these unsatisfied customers.

Conflicts, the next most frequent type of effects, occur when people with diverse professional backgrounds intensify episodes of interpersonal differences and ignoring decisions [5, 33, 42]. This category of effects also includes lack of motivation and frustration because of disagreements with methods chosen for various tasks.

Dual nature effects are technical problems that share traits of poor task coordination and conflicts [42, 10]. We identified situations where code smells remained unaddressed due to a lack of consensus on finding solutions and few people responsible for the maintenance of complex source code. These effects also described a progressive loss of updated knowledge when teams lacked suitable communication structures for knowledge sharing.

4.8. RQ8: How do the community smells affect teamwork in software development teams?

The goal of RQ5 was to offer more insight into the poor performance of software development teams. As teamwork is a requirement for effective team performance, we answered RQ5 in terms of the community smells that have a direct impact on teamwork factors. Therefore, we used a portion of the results from the coding process, including the causes and effects of the 30 community smells based on eight critical factors for teamwork.

The community smells revealed leadership gaps with managing organizational resources, e.g., time and personnel. Teammates skipped procedures or neglected generally accepted software engineering practices while conducting their tasks, which led to low-quality outcomes. Thus, the community smell effects are characteristics of software development teams that perform poorly over time. To contribute to the understanding of aspects determining teams' performance, we identified the need to explain more in-depth the process where community smells affect software development teams' performance.

There are nine critical factors to ensure teamwork success [17]. By coding the causes and effects using the teamwork factors, we could determine that the causes and effects of community smells had connections to bad teamwork practices. Based on this analysis, when community smells compromise the critical factors for effective teamwork, there is a direct impact on team performance.

Figures 3, 4, and 5 provide Sankey diagrams that show the causes and effects of the community smells on the three most common teamwork factors, *cooperation, communication*, and *coordination*. The connections at the left hand show the influence of every type of cause on the occurrence of those community smells that impact a teamwork factor. The connections between the community smells and the teamwork factor show the effects of the community smell. The community smell effects also lead to bad teamwork practices. Eventually, bad teamwork practices also have an impact on team performance. The diagrams also offer insights into the potential threat the community smells pose to each teamwork factor. Due to space, we provide the remainder of the diagrams online³.

Table 9 summarizes the connection between the 30 community smells and the 8 teamwork factors. The shaded checkmarks represent which teamwork factors are affected by which smells. Based on this mapping, we also identified the multidimensional impact community smells have on teamwork factors A smell can affect multiple teamwork factors. The results indicate that 19 out of 30 community smells can affect multiple teamwork factors. For example, *Cognitive distance* and *DevOps clash* can affect five of the eight teamwork factors. Also, different community smells can affect the same factor. *Institutional isomorphism*, *Organizational silo*, and *Prima donnas* can affect the same teamwork factors: cooperation, communication, and coordination.

³http://carver.cs.ua.edu/Data/Journals/SLR-CommunitySmells/

c_Community_smell 0 : 1	Prima_donnas 4 : 1
c_Cooperation 0 : 1	Institutional isomorphism 4:2
	Institutional_isomorphism + . 2
c Context 0 : 10	Sharing_villainy 2 : 1
c_context v. to	Architecture_hood 1 : 1
	DevOps_clash 2 : 1
- C.h., 0.2	Solution_defiance 2 : 1 e_Cooperation 22 : 0
c_Culture 0 : 2	Cognitive_distance 1 : 1
Comparison (Carlos Carlos Carl	Unlearning 1:1
c_Composition 0 : 3	Leftover_techie 1 : 2
c_Coordination 0 : 3	Organizational_silo 3 : 3
	Black_cloud 3 : 3
c_Communication 0:5	Lone_wolf 1 : 3
c_Architecture_incommunicability 0:1	Architecture_by_osmosis 1:2

Figure (3) Influence of community smells on Cooperation

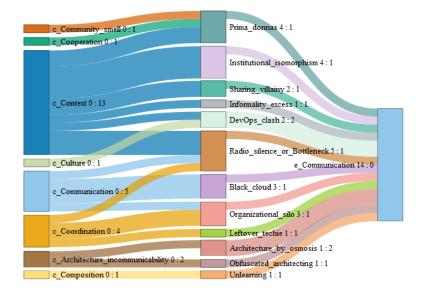


Figure (4) Influence of community smells on Communication

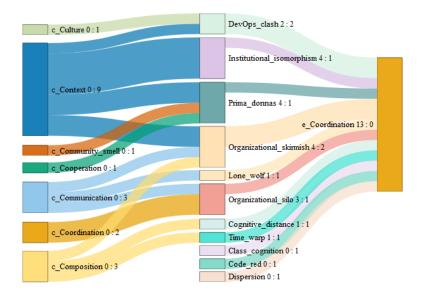


Figure (5) Influence of community smells on Coordination

			(Critical Teamw	ork Factors			
Community-smell name	Core processes and emergent states				Influencing conditions			
	Cognition	Communication	Conflict	Cooperation	Coordination	Composition	Context	Culture
Architecture by osmosis		\checkmark		\checkmark			\checkmark	
Architecture hood				\checkmark				
Black cloud		\checkmark		\checkmark				
Class cognition					\checkmark			
Code red					\checkmark			
Cognitive distance	\checkmark		\checkmark	\checkmark	\checkmark		\checkmark	
Cookbook development	\checkmark							
DevOps clash		\checkmark	\checkmark	\checkmark	\checkmark			\checkmark
Disengagement	\checkmark							
Dispersion					\checkmark	\checkmark		
Dissensus			\checkmark					
Hyper community			\checkmark					
Informality excess		\checkmark					\checkmark	
Institutional isomorphism		\checkmark		\checkmark	\checkmark		\checkmark	
Invisible architecting	\checkmark						\checkmark	
Leftover techie		\checkmark		\checkmark				
Lone wolf				\checkmark	\checkmark			
Lonesome architecting	\checkmark						\checkmark	
Newbie free-riding			\checkmark				\checkmark	
Obfuscated architecting		\checkmark					\checkmark	
Organizational silo		\checkmark		\checkmark	\checkmark		\checkmark	
Organizational skirmish					\checkmark			

T 11 (0)	אר י י	T () ()	• , 11	C / C	m 1
Lable (9)	Vlapping overview:	: Influence of com	munity smells on	tactors for	effective teamwork
10010 (0)	interprine overview.	initiation of com	indino, sincino on	1000010 101	oncourre countriorn

Table 9 – continued from previous page								
		Critical Teamwork Factors						
Community-smell name		Core process	ses and em	ergent states		Influencing conditions		
	Cognition	Communication	Conflict	Cooperation	Coordination	Composition	Context	Culture
Power distance								
Priggish members			\checkmark					
Prima donnas		\checkmark		\checkmark	\checkmark			
Radio silence or Bottleneck		\checkmark						
Sharing villainy		\checkmark		\checkmark				
Solution defiance			\checkmark	\checkmark				
Time warp					\checkmark		\checkmark	
Unlearning	\checkmark	\checkmark		\checkmark				

5. Discussion

This section discusses the results of the SLR and implications for research and industry settings. We organize this section around the key outcomes and research directions identified.

5.1. The studies included

We included 25 relevant studies in this SLR. Although community smell was not the focus of some studies, researchers discussed the relationship between the main topic and community smells [33, 34, 44, 45, 46]. Thus, we included the studies. We identified other studies that examined social and technical situations similar to the causes and effects of community smells [58, 59, 60, 61, 62]. However, we excluded those studies because the authors did not establish connections between the socio-technical situations and community smells.

5.2. Social debt, community smells, and overall research contributions

Social debt describes dynamic and complex scenarios where daily sociotechnical decisions, community smells, and software development teams play crucial roles. The definition of social debt emphasizes the accumulation of costs generated by software development teams as a result of community smells. However, researchers still struggle to express the effects of community smells in monetary terms. Therefore, studies on community smells use the term *effects* instead of *costs* as the definition of social debt suggests. Although the DAHLIA framework theoretically measures forms of social debt and estimates monetary costs, it is only helpful regarding architecture incommunicability [20]. Thus, further research should address strategies to measure social debt items connected to the rest of the community smells.

This SLR reported five types of research contributions to manage community smells and mitigate social debt. However, these management approaches still need more work. For instance, the performance of prediction models and frameworks requires more empirical evaluation in different settings to generalize the results. Additionally, researchers have built tools to examine the impact of four community smells in practice. While these results are inspiring, there is a need to perform similar work for the remaining 26 community smells.

Regarding the tools, although CodeFace4Smells [11] and YOSHI [54] have performed well in empirical evaluations, they are still seen as prototypes.

Reports indicated that CodeFace4Smells and YOSHI were limited to the research context in terms of the four community smells they supported and the organizational settings. Nevertheless, we consider these tools as advanced developments that can automatically examine repositories of software projects and identify community smells. The authors of both tools plan to add sentiment analysis to increase performance. This plan is consistent with the increasing emphasis on the detection of emotions connected with software artifacts [63, 64]. Thus, future developments based on emotion detection can reveal community smell effects from software artifacts in the form of negative emotions.

5.3. The 11 properties of community smells

We identified 11 properties of community smells. However, the distinct features of the software development settings where researchers identified the community smells can threaten the definition of these 11 properties as common denominators for all community smells. The first feature is the *organizational context*, i.e., whether the software is open-source or closed-source. The second feature is the *lifecycle phase*. Other features that influence the occurrence and intensity of community smells are the team size [11], team structure or team composition [14, 54, 46, 43], and gender diversity [12].

The community smells may have several differences based on aspects of the software development settings. Nevertheless, the smells have a similar origin, the context of action, target, and impact. Poor socio-technical decisions are the origin of the smells. The context of action is software development teams and organizations. The target is people. The impact includes low team performance, flawed processes, low software quality, and social conflicts. Therefore, these high-level concepts build a layer where all the community smells can have the 11 properties in common.

5.4. The Community Smell Stages Framework

Our framework describes the origin and evolution of the community smells. At each stage developers, teams, and organizations experience different manifestations of the community smells and their effects. The framework connects the impact of the community smells with society through unsatisfied customers who are affected by software failures. The fifth stage of the framework provides a direct link between the evolution of community smells and the transition to a social sustainability debt [55]. Our framework also can serve as educational material about community smells. For example, project managers or team leaders can use the framework as a risk-management assessment tool to help them understand the current extent of community smells in their organizations.

5.5. The connection between the community smells and teamwork factors

Next, the **patterns** of how the causes and effects of community smells occur and the **mapping** between the community smells and the critical factors for effective teamwork can motivate further research. For example, researchers can apply software risk assessment [65, 66] to extend our work. In this case, *quantitative risk assessment* could examine the impact of such events by estimating probabilities. This type of research would contribute to the development of more robust mitigation approaches to optimize team performance.

We identified a that the community smells have a multidimensional impact on teamwork factors. In this scenario, when an organization attempts to mitigate one community smell, other community smells can simultaneously impact the same or different teamwork factors. Team leaders must be aware of this multidimensional impact and address it. Therefore, a new perspective for solutions should emphasize not only tackling specific community smells but also managing the impact of the community smells on teamwork factors and team performance. Also, team leaders can use our mapping of community smells to teamwork factors to learn about the extent of the effects of community smells and develop organizational resources to track and enhance the performance of their software development teams.

Our mapping extended the existing interpretative framework for social debt [5]. We add details about where team structures become sub-optimal due to the community smells. The mapping visualized and allowed us to explain how the community smells impact each of the critical teamwork factors. These impacts are detrimental to team performance. Strategies focused on managing the specific community smells that reduce the synergy between development and operation teams, e.g., *Organizational skirmish* and *DevOps clash* [44, 34] can make use of our results to strengthen their monitoring capabilities.

5.6. Lessons learned

Based on these results and our own experience with this research topic, we believe these conepts about social debt have implications for other domains beyond software engineering. In fact, social debt can be found in any field where people work in groups or teams to develop products or services. Thus, researchers can apply the body of knowledge on social debt and community smells from this SLR to other domains and understand how poor managerial decisions affect the welfare and performance of teams. In that way, it is possible to explain how such decisions also impact the quality of development processes, products, services, and customers.

6. Threats to validity

This section describes the threats to validity of the study and how we addressed them, where possible.

6.1. Study selection

To collect evidence on community smells, we searched for relevant papers in multiple digital libraries that cover different software engineering journals, conferences, and workshops. Two out of the three authors independently applied the inclusion and exclusion criteria in two phases to reduce bias. Given that there is not one standard venue for publishing this type of work, it is possible that we missed a study. However, we did employ snowballing to mitigate this threat as much as possible.

6.2. Processing collected data on community smells

We faced some challenges in specifying the causes and effects of community smells. First some causes and effects seemed to combine together multiple situations. In those cases, we split them for to ease the coding process. Second, some community smells had only scarce information available. The literature provided incomplete causality models for four community smells, *Hyper community, Informality excess, Newbie free-riding, and Priggish members.* Four other community smells had only a brief description, *Class cognition, Code red, and Dispersion, and Dissensus.* Nevertheless, the descriptions of these eight community smells had hints of their causes and effects, which allowed us to reason about possible causes and effects for some of these community smells. Despite our effort, it we could not suggest causes for six community smells, i.e., *Class cognition, Code red, Dispersion, Hyper community, Newbie free-riding, and Priggish members.* It is possible that, due to the limited information available, we have either incompletely or incorrectly characterized one or more of the community smells.

6.3. Generating the codes and coding process

Since the first author generated the initial list of codes, the second and third authors took part in the following activities to mitigate any potential bias. As a researcher with expertise in organizational behavior and teamwork, the second author reviewed the list of codes and descriptions and reviewed the assigned codes to ensure they were appropriate. The third author, who is an expert in software engineering and human factors, also participated in this revision.

During the coding process, we faced two challenges. First, we had only limited information for some of the causes and effects (Section 6.2). In cases where the studies did not provide either causes or effects (e.g., *Newbie freeriding* and *Informality excess*), we inferred the codes from studies texts. We agreed to keep the high-level codes for those causes and effects when we lacked detailed descriptions for the fine-grained coding. Then the three authors discussed the results and suggested final adjustments to solve disagreements and avoid bias. Again, due to the limited information, it is possible that we inferred the causes or effects incorrectly.

In cases where we were not able to infer the causes for the community smells, we still coded any effects that were present to make the most of such a collected data. *Class cognition* and *Code red* are examples of these cases. Given the limitations in our coding process, finding other approaches to code dependent events can be a target for future work.

7. Conclusion

This paper reports on the first SLR focused on analyzing and characterizing community smells in software engineering. We reviewed 25 studies about community smells. We divided the goal of this SLR into eight research questions. First, we found that social debt is a concept borrowed from social research. The definition highlights the accumulation of socio-technical costs or recurring socio-technical effects that affect the performance of software development teams. The potential source of social debt is community smells that affect software development teams and organizations. The community smells can also impact customers. We identified 30 community smells that result from 44 causes and produce 103 effects. Different community smells show how social and technical circumstances cause TD, demonstrating the connection between social debt and TD. Therefore, social debt can be a source for TD [67]. Among the research contributions, we identified management approaches that offer applicability for addressing the effects of community smells and repaying social debt. We arranged the management approaches into five groups: organizational strategies, frameworks, models, tools, and guidelines. These management approaches still need more empirical research to improve accuracy and generalize results. However, they provide evidence of relevant progress toward addressing research challenges on social debt.

Furthermore, we built a list of 11 properties of those community smells. The analysis of these properties is based on high-level concepts including the origin of the smell and the context in which it occurs. We produced a novel *Community Smell Stages Framework* that provides a comprehensive representation of the birth and evolution of community smells. We also characterized the occurrence of the causes and effects of community smells based on types of events. These results are based on information reported in the literature and still need validation through new empirical studies.

In addition, this study mapped the relationship between the community smells and critical factors for teamwork. For the community smells, we identified 8 groups of causes and 11 groups of effects. We also were able to generate comprehensive Sankey diagrams representing the impact of community smells on each of the teamwork factors. These results provide insight into how the various community smells could manifest within teams. Project leadership can use this information to help identify and remove potential socio-technical problems before they occur.

In addition, the contributions from this mapping help to extend the approaches that cluster community smells [5]. Our mapping results also impact the framework for social debt [5] since we visualized and explained how the community smells may lead to poor team performance through bad teamwork practices. In the future, we plan to empirically validate the relationships between the community smells and teamwork reported in this study.

Because the primary goal of this SLR was to build the most comprehensive picture of the essence of community smells, our contributions have implications for software engineering researchers and professionals. For instance, this material can provide educational material for academia or training material for industry. Researchers can also use it as a standard reference as they conduct studies on community smells and related topics.

References

- V. Garousi, J. M. Fernandes, Highly-cited papers in software engineering: The top-100, Information and Software Technology 71 (2016) 108 - 128.
- [2] Y. Dittrich, C. Floyd, R. Klischewski, Social Thinking-Software Practice, Mit Press, 2002.
- [3] M. E. Conway, How do committees invent, Datamation 14 (1968) 28–31.
- [4] D. A. Tamburri, P. Kruchten, P. Lago, H. van Vliet, What is social debt in software engineering?, in: 2013 6th International Workshop on Cooperative and Human Aspects of Software Engineering (CHASE), pp. 93–96.
- [5] D. A. Tamburri, P. Kruchten, P. Lago, H. v. Vliet, Social debt in software engineering: insights from industry, Journal of Internet Services and Applications 6 (2015) 10.
- [6] M. Fowler, K. Beck, J. Brant, W. Opdyke, D. Roberts, Refactoring: Improving the design of existing code, Berkeley, CA, USA (1999).
- [7] W. H. Brown, R. C. Malveau, H. W. S. McCormick, T. J. Mowbray, AntiPatterns: refactoring software, architectures, and projects in crisis, John Wiley & Sons, Inc., 1998.
- [8] J. Garcia, D. Popescu, G. Edwards, N. Medvidovic, Identifying architectural bad smells, in: 2009 13th European Conference on Software Maintenance and Reengineering, pp. 255–258.
- [9] T. Sharma, D. Spinellis, A survey on software smells, Journal of Systems and Software 138 (2018) 158–173.
- [10] F. Palomba, D. A. A. Tamburri, F. Arcelli Fontana, R. Oliveto, A. Zaidman, A. Serebrenik, Beyond technical aspects: How do community smells influence the intensity of code smells?, IEEE Transactions on Software Engineering (2018) 1–22.
- [11] D. A. A. Tamburri, F. Palomba, R. Kazman, Exploring community smells in open-source: An automated approach, IEEE Transactions on Software Engineering (2019) 1–1.

- [12] G. Catolino, F. Palomba, D. A. Tamburri, A. Serebrenik, F. Ferrucci, Gender diversity and women in software teams: How do they affect community smells?, in: Proceedings of the 41st International Conference on Software Engineering: Software Engineering in Society, ICSE-SEIS '10, IEEE Press, Piscataway, NJ, USA, 2019, pp. 11–20.
- [13] G. Catolino, F. Palomba, D. A. Tamburri, A. Serebrenik, Understanding community smells variability: A statistical approach, in: 2021 IEEE/ACM 43rd International Conference on Software Engineering: Software Engineering in Society (ICSE-SEIS), pp. 77–86.
- [14] M. De Stefano, F. Pecorelli, D. A. Tamburri, F. Palomba, A. De Lucia, Splicing community patterns and smells: A preliminary study, in: SoHeal 2020: International Workshop on Software Health, pp. 703–710.
- [15] G. Catolino, F. Palomba, D. Tamburri, A. Serebrenik, F. Ferrucci, Refactoring community smells in the wild: The practitioner's field manual, in: ICSE 2020: IEEE/ACM International Conference on Software Engineering, pp. 25–34.
- [16] G. Catolino, F. Palomba, D. A. Tamburri, A. Serebrenik, F. Ferrucci, Gender diversity and community smells: Insights from the trenches, IEEE Software 37 (2020) 10–16.
- [17] E. Salas, M. L. Shuffler, A. L. Thayer, W. L. Bedwell, E. H. Lazzara, Understanding and improving teamwork in organizations: A scientifically based practical guide, Human Resource Management 54 (2015) 599–622.
- [18] S. T. Bell, S. G. Brown, A. Colaneri, N. Outland, Team composition and the abcs of teamwork., American Psychologist 73 (2018) 349.
- [19] D. E. Muir, E. A. Weinstein, The social debt: An investigation of lowerclass and middle-class norms of social obligation, American Sociological Review 27 (1962) 532–539.
- [20] D. A. Tamburri, Software architecture social debt: Managing the incommunicability factor, IEEE Transactions on Computational Social Systems 6 (2019) 20–37.

- [21] B. Kitchenham, Procedures for performing systematic reviews, Keele, UK, Keele University 33 (2004) 1–26.
- [22] W. Cunningham, The wycash portfolio management system, in: Addendum to the Proceedings on Object-oriented Programming Systems, Languages, and Applications (Addendum), OOPSLA '92, ACM, New York, NY, USA, 1992, pp. 29–30.
- [23] S. McConnell, Managing technical debt, 2021.
- [24] P. Kruchten, R. L. Nord, I. Ozkaya, Technical debt: From metaphor to theory and practice, IEEE Software 29 (2012) 18–21.
- [25] F. Shull, D. Falessi, C. Seaman, M. Diep, L. Layman, Technical Debt: Showing the Way for Better Transfer of Empirical Results, Springer Berlin Heidelberg, Berlin, Heidelberg, pp. 179–190.
- [26] N. S. R. Alves, L. F. Ribeiro, V. Caires, T. S. Mendes, R. O. Spínola, Towards an ontology of terms on technical debt, in: 2014 Sixth International Workshop on Managing Technical Debt, pp. 1–7.
- [27] C. Izurieta, A. Vetrò, N. Zazworka, Y. Cai, C. Seaman, F. Shull, Organizing the technical debt landscape, in: 2012 Third International Workshop on Managing Technical Debt (MTD), pp. 23–26.
- [28] N. A. Ernst, S. Bellomo, I. Ozkaya, R. L. Nord, I. Gorton, Measure it? manage it? ignore it? software practitioners and technical debt, in: Proceedings of the 2015 10th Joint Meeting on Foundations of Software Engineering, ESEC/FSE 2015, ACM, New York, NY, USA, 2015, pp. 50–60.
- [29] Y. Guo, R. O. Spínola, C. Seaman, Exploring the costs of technical debt management – a case study, Empirical Software Engineering 21 (2016) 159–182.
- [30] W. N. Behutiye, P. Rodríguez, M. Oivo, A. Tosun, Analyzing the concept of technical debt in the context of agile software development: A systematic literature review, Information and Software Technology 82 (2017) 139 – 158.

- [31] C. Giardino, N. Paternoster, M. Unterkalmsteiner, T. Gorschek, P. Abrahamsson, Software development in startup companies: The greenfield startup model, IEEE Transactions on Software Engineering 42 (2016) 585–604.
- [32] D. Tamburri, R. Kazman, W.-J. Van Den Heuvel, Splicing community and software architecture smells in agile teams: An industrial study, in: Proceedings of the 52nd Hawaii International Conference on System Sciences, pp. 7037–7047.
- [33] P. Wurzel Gonçalves, G. Çalikli, A. Bacchelli, Interpersonal conflicts during code review: Developers' experience and practices, Proc. ACM Hum.-Comput. Interact. 6 (2022).
- [34] A. Caprarelli, E. Di Nitto, D. A. Tamburri, Fallacies and pitfalls on the road to devops: A longitudinal industrial study, in: J.-M. Bruel, M. Mazzara, B. Meyer (Eds.), Software Engineering Aspects of Continuous Development and New Paradigms of Software Production and Deployment, Springer International Publishing, Cham, 2020, pp. 200– 210.
- [35] K. Petersen, S. Vakkalanka, L. Kuzniarz, Guidelines for conducting systematic mapping studies in software engineering: An update, Information and Software Technology 64 (2015) 1 – 18.
- [36] S. Bernell, S. W. Howard, Use your words carefully: what is a chronic disease?, Frontiers in public health 4 (2016) 159.
- [37] M. Schmidt, The sankey diagram in energy and material flow management, Journal of Industrial Ecology 12 (2008) 82–94.
- [38] A. Bakenne, W. Nuttall, N. Kazantzis, Sankey-diagram-based insights into the hydrogen economy of today, International Journal of Hydrogen Energy 41 (2016) 7744 – 7753. Special Issue on Progress in Hydrogen Production and Applications (ICH2P-2015), 3-6 May 2015, Oshawa, Ontario, Canada.
- [39] K. Icay, C. Liu, S. Hautaniemi, Dynamic visualization of multi-level molecular data: The director package in r, Computer Methods and Programs in Biomedicine 153 (2018) 129 – 136.

- [40] K. Soundararajan, H. K. Ho, B. Su, Sankey diagram framework for energy and exergy flows, Applied Energy 136 (2014) 1035 – 1042.
- [41] V. Subramanyam, D. Paramshivan, A. Kumar, M. A. H. Mondal, Using sankey diagrams to map energy flow from primary fuel to end use, Energy Conversion and Management 91 (2015) 342 – 352.
- [42] D. A. Tamburri, R. Kazman, H. Fahimi, The architect's role in community shepherding, IEEE Software 33 (2016) 70–79.
- [43] M. De Stefano, E. Iannone, F. Pecorelli, D. A. Tamburri, Impacts of software community patterns on process and product: An empirical study, Science of Computer Programming 214 (2022) 102731.
- [44] D. A. Tamburri, D. Di Nucci, L. Di Giacomo, F. Palomba, Omniscient devops analytics, in: J.-M. Bruel, M. Mazzara, B. Meyer (Eds.), Software Engineering Aspects of Continuous Development and New Paradigms of Software Production and Deployment, Springer International Publishing, Cham, 2019, pp. 48–59.
- [45] R. Brenner, Balancing resources and load: Eleven nontechnical phenomena that contribute to formation or persistence of technical debt, in: 2019 IEEE/ACM International Conference on Technical Debt (TechDebt), pp. 38–47.
- [46] M. Lavallée, P. N. Robillard, Are we working well with others? how the multi team systems impact software quality, e-Informatica Software Engineering Journal 12 (2018).
- [47] B. Eken, F. Palma, B. Ayşe, T. Ayşe, An empirical study on the effect of community smells on bug prediction, Software Quality Journal 29 (2021) 159–194.
- [48] N. Almarimi, A. Ouni, M. W. Mkaouer, Learning to detect community smells in open source software projects, Knowledge-Based Systems 204 (2020) 106201.
- [49] N. Almarimi, A. Ouni, M. Chouchen, I. Saidani, M. W. Mkaouer, On the detection of community smells using genetic programming-based ensemble classifier chain, in: Proceedings of the 15th International Conference

on Global Software Engineering, ICGSE '20, Association for Computing Machinery, New York, NY, USA, 2020, p. 43–54.

- [50] N. Almarimi, A. Ouni, M. Chouchen, M. W. Mkaouer, Csdetector: An open source tool for community smells detection, in: Proceedings of the 29th ACM Joint Meeting on European Software Engineering Conference and Symposium on the Foundations of Software Engineering, ES-EC/FSE 2021, Association for Computing Machinery, New York, NY, USA, 2021, p. 1560–1564.
- [51] Z. Huang, Z. Shao, G. Fan, J. Gao, Z. Zhou, K. Yang, X. Yang, Predicting community smells' occurrence on individual developers by sentiments, in: 2021 IEEE/ACM 29th International Conference on Program Comprehension (ICPC), pp. 230–241.
- [52] Z.-J. Huang, Z.-Q. Shao, G.-S. Fan, H.-Q. Yu, X.-G. Yang, K. Yang, Community smell occurrence prediction on multi-granularity by developer-oriented features and process metrics, Journal of Computer Science and Technology 37 (2022) 182–206.
- [53] F. Palomba, D. A. Tamburri, Predicting the emergence of community smells using socio-technical metrics: A machine-learning approach, Journal of Systems and Software 171 (2021) 110847.
- [54] D. A. Tamburri, F. Palomba, A. Serebrenik, A. Zaidman, Discovering community patterns in open-source: a systematic approach and its evaluation, Empirical Software Engineering 24 (2019) 1369–1417.
- [55] S. Betz, C. Becker, R. Chitchyan, L. Duboc, S. Easterbrook, B. Penzenstadler, N. Seyff, C. Venters, Sustainability debt: A metaphor to support sustainability design decisions, in: Fourth International Workshop on Requirements Engineering for Sustainable Systems (RE4SuSy), pp. 1–10.
- [56] E. Di Nitto, R. Mirandola, S. Raffa, D. A. Tamburri, Towards geezmo: High-frequency zest and mood-polling for proactive software development problem-solving, in: Proceedings of the 7th International Workshop on Social Software Engineering, SSE 2015, ACM, New York, NY, USA, 2015, pp. 9–16.

- [57] M. Cataldo, J. D. Herbsleb, K. M. Carley, Socio-technical congruence: A framework for assessing the impact of technical and work dependencies on software development productivity, in: Proceedings of the Second ACM-IEEE International Symposium on Empirical Software Engineering and Measurement, ESEM '08, ACM, New York, NY, USA, 2008, pp. 2–11.
- [58] R. L. Nord, I. Ozkaya, P. Kruchten, Agile in distress: Architecture to the rescue, in: T. Dingsøyr, N. B. Moe, R. Tonelli, S. Counsell, C. Gencel, K. Petersen (Eds.), Agile Methods. Large-Scale Development, Refactoring, Testing, and Estimation, Springer International Publishing, Cham, 2014, pp. 43–57.
- [59] P. Clarke, R. V. O'Connor, The situational factors that affect the software development process: Towards a comprehensive reference framework, Information and Software Technology 54 (2012) 433–447.
- [60] X. Li, Research on software project developer behaviors with k-means clustering analysis, SSSME 2019: Joint Proceedings of the Summer School on Software Maintenance and Evolution (2019).
- [61] E. D. Canedo, F. Mendes, A. Cerqueira, M. Okimoto, G. Pinto, R. Bonifacio, Breaking One Barrier at a Time: How Women Developers Cope in a Men-Dominated Industry, Association for Computing Machinery, New York, NY, USA, p. 378–387.
- [62] V. Etemadi, O. Bushehrian, G. Robles, Task assignment to counter the effect of developer turnover in software maintenance: A knowledge diffusion model, Information and Software Technology 143 (2022) 106786.
- [63] M. Ortu, G. Destefanis, B. Adams, A. Murgia, M. Marchesi, R. Tonelli, The jira repository dataset: Understanding social aspects of software development, in: Proceedings of the 11th International Conference on Predictive Models and Data Analytics in Software Engineering, PROMISE '15, ACM, New York, NY, USA, 2015, pp. 1:1–1:4.
- [64] M. Ortu, A. Murgia, G. Destefanis, P. Tourani, R. Tonelli, M. Marchesi, B. Adams, The emotional side of software developers in jira, in: Proceedings of the 13th International Conference on Mining Software Repositories, MSR '16, ACM, New York, NY, USA, 2016, pp. 480–483.

- [65] B. Kitchenham, S. Linkman, Estimates, uncertainty, and risk, IEEE Software 14 (1997) 69–74.
- [66] P. K. Dey, J. Kinch, S. O. Ogunlana, Managing risk in software development projects: a case study, Industrial Management and Data Systems 107 (2007) 284–303.
- [67] J. Yli-Huumo, A. Maglyas, K. Smolander, How do software development teams manage technical debt? an empirical study, Journal of Systems and Software 120 (2016) 195 218.

Aspect	Category	Description
Paper	Empirical	When direct empirical evidence supports the research results.
	Theoretical	When researchers' understanding of a topic or field supports the
		research results. It excludes empirical evidence.
Contribution	Advice/Implication	Recommendations driven from the authors' personal opinions
	Definition	A statement on the meaning of community smells and social
		debt in the software engineering context
	Framework	A conceptual map or method helping in analyzing and managing community smells
	Guidelines	List of advises or a derived outcome from the synthesis of re- search results
	Lessons learned	Set of outcomes directly obtained from research or industrial experience
	Model	Representation of an observed reality after conceptualizing its process
	Organizational strategy	A socio-technical decision focus on managing community smells in industry or open source settings
	Research direction	Authors' recommendations about studying community smells in unexploited software engineering fields. It excludes implications for research or future work to extend earlier research.
	Theory	The construct of cause-effect relationships between determined results, which describe a repeatable phenomenon
	Tool	Technology, program, or application developed, deployed and applied to manage community smells

Appendix A. Categories to classify the studies and research contributions

Core category	Subcategory	Description/examples
Coaching	Coaching behavior	Coaching behaviors, like role modeling and sense-
		making, are positively associated with perceived
		team effectiveness, team productivity, and team
		learning.
Cognition	Shared understanding	The result of team member interactions, e.g.,
		shared mental models, transactive memory sys-
		tems.
Communication	Effective team communication	It is vital in the reduction of errors, the ability
		to self-adjust plans in light of teamwork break-
		downs, and the acknowledgment of proper infor-
		mation.
	Team communication structure	It influences critical team processes since how
		information flows among team members can in-
		fluence the team's ability to work together and
		achieve goals.
Composition	"Big 5" personality traits	They relate to performance in field settings
		i.e., extraversion, agreeableness, conscientious-
		ness, openness to experience, emotional stability.
	Compositional	It is an operationalization of team composition
		based on the assumption of isomorphism.
		Continued on next page

Appendix B. List of codes for the coding process

Core category	Subcategory	Description/examples
	Compilational	It is an operationalization of team composition
		in which team members' attributes interact with
		those from other team members to create a qual-
		itatively different team-level.
	Hybrid	Combination of compositional and compilational methods.
	Surface-level attributes	A category of team member attributes. They are readily detectable categories (e.g., age, sex,
		race) and easily accessible information (e.g., rep- utation, role).
	Deep-level attributes	A category of team member attributes. They are underlying psychological characteristics (e.g., personality traits, abilities, values, attitudes).
Community smell	NA	A community smell identified as an effect of other community smells.
Conflict	Process-based conflict	Conflict regarding how to divide and delegate tasks and responsibilities among team members.
	Relationship-based conflict	Interpersonal differences that spark annoyance or tension among team members.
	Task-based conflict	Differences in viewpoints or opinions regarding how members should best execute tasks.
Context	External context to the team	Influences, stimuli, or actors outside the control of the team.

Core category	Subcategory	Description/examples
	Internal context to the team	Situational influences within the bounds of a team, such as the typical model of communica tion, nature of the team's tasks, and the struc
	Organizational climate	tural dependence between team members. Collective agreement regarding the perception o formal and informal organizational policies, prac-
	Physical context	tices, and procedures. Visible features of the working environment such as temperature, lighting, or décor.
	Physically distributed teams	Teams operating as virtual, distributed team and multiteam systems, and often across nationa or organizational boundaries.
	Task context	Factors such as team or individual autonomy, un certainty, accountability, and the resources avail able.
	Threat and stress	Teams functioning in "extreme environments," like isolation and confinement, are susceptible to commit errors.
Cooperation	Collective efficacy	The collective sense of competence or perceived empowerment to control the team's function o environment.
	Goal commitment	The determination to achieve team goals.
	Psychological safety	The shared feeling of safety within a team allow ing for interpersonal risk-taking.

	Table B.10 – continued from previous page			
Core category	Subcategory	Description/examples		
	Team/collective orientation	General preference for and belief in the impor-		
		tance of teamwork.		
	Team learning orientation	Shared belief regarding the degree to which team goals are geared toward learning.		
	Trust	The shared belief that all team members con-		
		tribute as required by the role and protect the		
		team.		
Coordination	Explicit coordination	Team members intentionally utilize mechanisms		
		such as planning and communication to manage		
		interdependencies.		
	Implicit coordination	Team members anticipate team needs and dy-		
		namically adjust their behaviors accordingly		
		without having to be instructed.		
Culture	Organizational heterogeneity	It is based on cultural values and norms. This		
		is source of conflict and process loss in terms of		
		lacking social integration (i.e., cohesion and iden-		
		tity), communication, and shared meaning.		
Economic effect	NA	Effects on employment or incomes due to a deci-		
		sion, event, or policy.		
Technical debt effect	NA	Negative impact on a software artifacts, software		
		products, and projects.		

Appendix C. Included studies in the SLR

#	Title	Year	Paper type
1	Community Smell Occurrence Prediction on Multi-	2022	Empirical
	Granularity by Developer-Oriented Features and		
	Process Metrics [52]		
2	Impacts of software community patterns on process	2022	Empirical
	and product: An empirical study [43]		
3	Interpersonal Conflicts During Code Review: De-	2022	Empirical
	velopers' Experience and Practices [33]		
4	Understanding community smells variability: a sta-	2021	Empirical
	tistical approach [13]		
5	csDetector: an open source tool for community	2021	Empirical
	smells detection [50]		
6	Predicting Community Smells' Occurrence on Indi-	2021	Empirical
_	vidual Developers by Sentiments [51]	2024	T
7	Predicting the emergence of community smells us-	2021	Empirical
	ing socio-technical metrics: A machine-learning ap-		
0	proach [53]	0001	т. · · I
8	An empirical study on the effect of community	2021	Empirical
0	smells on bug prediction [47]	2020	D
9	On the detection of community smells using genetic	2020	Empirical
10	programming-based ensemble classifier chain [49]	2020	Empirical
10	Learning to detect community smells in open	2020	Empirical
11	source software projects [48] Refactoring Community Smells in the Wild: The	2020	Empirical
11	Practitioner's Field Manual [15]	2020	Empiricai
19	Splicing Community Patterns and Smells: A Pre-	2020	Empirical
14	liminary Study [14]	2020	Empiricai
13	Fallacies and Pitfalls on the Road to DevOps: A	2020	Empirical
10	Longitudinal Industrial Study [34]	2020	Linpinear
14	Exploring Community Smells in Open-Source: An	2019	Empirical
	Automated Approach [11]	-010	2
15	Gender Diversity and Community Smells: Insights	2019	Empirical
10	From the Trenches [16]	-010	2
16	Gender Diversity and Women in Software Teams:	2019	Empirical
-	How Do They Affect Community [12] Smells?		r
17	Splicing Community and Software Architecture	2019	Empirical
	Smells in Agile Teams: An industrial Study [32]		Ĩ
		Continue	d on next page

Table C.11 – continued from previous page					
# Title	Year	Paper type			
18 Software Architecture Social Debt: Managing the	2019	Empirical			
Incommunicability Factor [20]					
19 Omniscient DevOps Analytics [44]	2019	Theoretical			
20 Balancing Resources and Load: Eleven Nontech-	2019	Empirical			
nical Phenomena that Contribute to Formation or					
Persistence of Technical Debt [45]					
21 Beyond Technical Aspects: How Do Community	2018	Empirical			
Smells Influence the Intensity of Code Smells? [10]					
22 Discovering community patterns in open-source: a	2018	Empirical			
systematic approach and its evaluation [54]					
23 Are We Working Well with Others? How the Multi	2018	Empirical			
Team Systems Impact Software Quality [46]					
24 The Architect's Role in Community Shepherd-	2016	Empirical			
ing [42]					
25 Social debt in software engineering: insights from	2015	Empirical			
industry [5]					

Appendix	D.	Community	smells	found	\mathbf{in}	the	literature

Name	Causes	Effects
Architecture by osmosis [20]	The effects of certain decisions reach clients	Lack of vision
	and product operators but such decisions re-	Mistrust
	sult in inoperable software.	Decision localization
	Product is operating and clients report many	Poor decision documentation
	inconsistencies.	Architecture erosion
	Operators, pushed by clients, share malcon-	
	tent with developers and suggest technical	
	changes.	
	Developers evaluate (and sometimes partially	
	implement) possible technical changes and	
	suggest change to architecture decisions.	
	Architects make necessary changes in deci-	
	sions with knowledge that was partially fil-	
	tered by all communication layers in the de-	
	velopment network.	
Architecture hood [5]	Geographical and sociotechnical dispersion of	Uncooperative behaviour across the commu-
	architecture decisions	nity
		Solution defiance
Black cloud $[5, 10]$	Lack of boundary spanners	Mistrust
	Lack of sharing protocols	Unsanctioned initiative, e.g., people taking
	Lack of sharing initiatives	matters and decisions in their own hands
		Rise of egotistic behavior that leads to the
		inception of Organizational Silo
		Information obfuscation
		Continued on next page

Table D.12 – continued from previous page		
Name	Causes	Effects
Class cognition [10]	No causes provided by or found in the litera-	Modular structure and refactored classes are
	ture	more difficult to understand and contribute
		for newcomers
Code red [10]	No causes provided by or found in the litera-	Extremely complex classes that can be man-
	ture	aged by 1-2 people at most
Cognitive distance [42]	Experience diversity	Wasted time
		Wasted operations resources
		Lack of an optimal understanding across dif-
		ferent operations areas
		Misinterpretation of expectations
		Pitting newbies versus experts
		Faulty or smelly code
		Additional development costs
		Mistrust across the development network
Cookbook development [42]	Thinking in an old framework e.g, the water-	Mismatched expectations between customers
	fall model	and the rest of the community
		Continued on next page

Name	Causes	Effects
DevOps clash [42]	Geographic dispersion	Slower development
		Ineffective operations
		The inability to bridge between different
		thought worlds across development and op-
		erations
		"Stickiness" of knowledge transfer
		Clashes between the development and oper-
		ations cultures
		Increased project costs
		Lack of trust-building
Disengagement [42]	Lack of engagement in development	Missing software development contextual in-
	Lack of curiosity	formation
		Wild assumptions
Dispersion [10]	No causes provided by or found in the litera-	Fragmentation of a previously existing group
	ture	or modularized collaboration structure in the
		community
		Haphazard work
		Normal maintenance activities in the commu-
		nity are more difficult to carry out and coor-
		dinate
Dissensus [10]	Inability to achieve consensus on how to pro-	Code smell remains as-is or teams are unable
	ceed despite repeated attempts at it	to find a common solution
Hyper community [42]	No causes provided by or found in the litera-	Increased turbulence
	ture	Buggy software
		Continued on next page

Name	Causes	Effects
Informality excess [42]	Relative absence of information management	Low accountability of both development and
	and control protocols	operations staff
	-	Information spillover
Institutional isomorphism [42]	Excessive conformity to standards	A negative impact on team spirit
	Lack of innovation	Lack of innovation
	Using a formal structure to achieve commu-	Stagnation
	nity goals	Lack of collaboration
	Rigid thinking from different parts of the	Lack of communication
	community	A less flexible or static product
Invisible architecting [20]	Architecture decisions are made or changed	Decision unawareness
	rapidly	Product version and architecture misalign-
	Product is developed and operates as well	ment
	(e.g., refactoring)	Solutions defiance
	Thereby, architecture documents are not	Time waste
	used properly and/or few architects are	
	present	
	Also, architecture decisions are too big to im-	
	plement	
	Thus, new team is added to the development	
	network to implement the changes	
Leftover techie [5]	Increased isolation between development and	Seemingly egotistical behaviour for knowl-
	operations people	edge and status awareness sharing
		General lack of trust in technicians in sharing
		results and current status
		Lack of communication or miscommunication
		Continued on next page

Name	Causes	Effects
Lone wolf [11, 12]	Absence of communication with one of the developers who prefer working independently from the others	Effects Unsanctioned architectural decisions made by contributors who carry out their work in respective or regardless of their peers Software developers exhibiting uncooperative behaviour Software developers exhibiting mistrust Developer free-riding Side effects generated due to Organizationa Silo (communication decay and negative in- fluence on developer awareness) Delays due to Organizational Silo and Lone Wolf simultaneously
		Code duplication Code churn
Lonesome architecting [20]	Architects are too few and far apart. Non architects are forced to make decisions. Not enough time dedicated to disseminating decision and related changes	Decision unawareness Lack of awareness on the product's needs Time waste Overly fast decision-making to "patch-up" Misalignment between product version and architecture
Newbie free-riding [42]	No causes provided by or found in the litera- ture	High work pressure Irritation Demotivation of non-senior members

Table D.12 – continued from previous page		
Name	Causes	Effects
Obfuscated architecting [20]	Legacy and new product are operating to-	Single communication points for architecture
	gether or being integrated	decisions
	New architecture decisions imply implemen-	Sociotechnical code churn
	tation changes that necessitate new people to	Time waste
	be included in the development network	Developers frustration
	New people do not have the needed "legacy"	
	frame of mind	
Organizational silo $[5, 11]$	High decoupling between tasks	Tunnel vision with a consequent lack of
	Lack of communication	creativity and lack of cooperation
	Lack of cooperation in checking task depen-	Tunnel vision with a consequent lack of
	dencies	collaboration
		Developers make architecture decisions on
		their own without the necessary background
		and premises
		Developers make architecture decisions on
		their own using different format every time
		Community filled with wasted resources e.g.
		time
		Decaying communication across sub-
		communities and consequent negative effects
		on developers' situational awareness
		Solution defiance
		Duplication of code
		Continued on next page

Name	Causes	Effects
Organizational skirmish [5]	Different communication level	Project delay
	Different expertise level	Project failure
	Organizational change	
	Different business processes	
Power distance [42]	Lack of architecture knowledge sharing	Additional project costs
		Financial loss
		Lost bids
Priggish members [42]	No causes provided by or found in the litera-	Additional project costs
	ture	Frustrated team members
Prima donnas [5]	Innovation inertia	Seemingly condescending and egotistical be-
	Organizational inertia	haviour
	Irreceptiveness to changes/support	Lack of collaboration
	Silo effects	Lack of communication
Radio silence or Bottleneck [5,	Highly formal and complex organizational	Communication delays, i.e., answering criti-
11]	structure	cal emails or posts
	Proposed changes within every software de-	
	velopment phase require an extraordinary	
	quantity of time to be implemented	
	Time waste	
	Hidden or counterintuitive information (and	
	broker) locations	
	Highly regularized procedures	
		Continued on next page

Table D.12 – continued from previous page		
Name	Causes	Effects
Sharing villainy [5]	Lack of incentive to value knowledge sharing	Undefined information flow
	Lack of activities promoting useful knowledge	Lower engagement in the community in
	sharing and synch	knowledge sharing e.g., the shared informa-
		tion is outdated, unconfirmed or wrong
Solution defiance [5]	Homophile groups	Uncooperative behavior
		Ignoring decisions
Time warp [42]	Experience diversity	Low software architecture quality
		Malfunctioning software or code smells
		Losing face in the community
		Unsolved operations issues
		Unsatisfied customers
Unlearning [42]	Experience diversity	Lack of engagement
		Gradual loss of the new knowledge or best
		practices