Random Fourier Features for Asymmetric kernels

Mingzhen He¹, Fan He¹, Fanghui Liu² and Xiaolin Huang^{1*}

¹Institute of Image Processing and Pattern Recognition, Shanghai Jiao Tong University, 800 Dongchuan RD. Minhang District, Shanghai, 200240, China.

²Laboratory for Information and Inference Systems, École Polytechnique Fédérale de Lausanne, EPFL SV-BMC AA-B118, Lausanne, 1015, Switzerland.

*Corresponding author(s). E-mail(s): xiaolinhuang@sjtu.edu.cn; Contributing authors: mingzhen_he@sjtu.edu.cn; hf-inspire@sjtu.edu.cn; fanghui.liu@epfl.ch;

Abstract

The random Fourier features (RFFs) method is a powerful and popular technique in kernel approximation for scalability of kernel methods. The theoretical foundation of RFFs is based on the Bochner theorem (Bochner, 2005) that relates symmetric, positive definite (PD) functions to probability measures. This condition naturally excludes asymmetric functions with a wide range applications in practice, e.g., directed graphs, conditional probability, and asymmetric kernels. Nevertheless, understanding asymmetric functions (kernels) and its scalability via RFFs is unclear both theoretically and empirically. In this paper, we introduce a complex measure with the real and imaginary parts corresponding to four finite positive measures, which expands the application scope of the Bochner theorem. By doing so, this framework allows for handling classical symmetric, PD kernels via one positive measure; symmetric, non-positive definite kernels via signed measures; and asymmetric kernels via complex measures, thereby unifying them into a general framework by RFFs, named AsK-RFFs. Such approximation scheme via complex measures enjoys theoretical guarantees in the perspective of the uniform convergence. In algorithmic implementation, to speed up the kernel approximation process, which is expensive due to the calculation of total mass, we employ a subset-based fast estimation method that optimizes

2 Random Fourier Features for Asymmetric kernels

total masses on a sub-training set, which enjoys computational efficiency in high dimensions. Our AsK-RFFs method is empirically validated on several typical large-scale datasets and achieves promising kernel approximation performance, which demonstrate the effectiveness of AsK-RFFs.

Keywords: Kernel approximation, random Fourier features, asymmetric kernels, convergence bounds

1 Introduction

Kernel methods (Schölkopf and Smola, 2002; Suvkens et al., 2002; Vapnik, 2013) play a significant role in statistical machine learning in almost all the topics, e.g., classification (Soman et al., 2009), regression (Drucker et al., 1997), clustering (Girolami, 2002), and dimension reduction (Schölkopf et al., 1997). One significant limitation is the lack of scalability due to the fact that kernel methods are working on the kernel matrices which have the size $N \times N$ with N being the number of samples. Kernel approximation (Williams and Seeger, 2001: Drineas et al., 2005; Liu et al., 2021b) is able to address this issue by approximating the original kernel matrix or kernel function. One typical technique tool is Random Fourier features (RFFs) that introduces low dimensional randomized feature mappings for approximating the original kernel function (Rahimi and Recht, 2007, 2008). The theoretical foundation of RFFs is established by the Bochner's theorem in harmonic analysis (Bochner, 2005; Rahimi and Recht, 2007). The Bochner's theorem claims that a continuous, symmetric, shift-invariant and positive definite (PD) function can be approximated by a finite non-negative measure. Besides, RFFs can be regarded as a two-layer neural network with only training the second layer, which naturally bridges kernel methods and neural networks in deep learning theory (Mehrkanoon and Suykens, 2018; Belkin et al., 2019; Malach et al., 2020); refer to one recent survey (Liu et al., 2021b).

The target of RFFs is to establish an explicit feature mapping via the sampled random features and then approximate the original kernel function via inner product. There is a strict pre-condition on RFFs that the sampling measure is well-defined only when the kernel is stationary, PD, and symmetric. Extension of RFFs to other kernels, e.g., polynomial kernels (Pennington et al., 2015), non-positive definite kernel, e.g., the neural tangent kernel of two-layer ReLU networks with unit spherical constraints (Liu et al., 2021a) is important and has been discussed. However, study on RFFs for asymmetric kernels is missing in the machine learning community.

In practice, asymmetric similarities/dissimilarities are commonly used. Here we take several typical examples to illustrate this. 1) In directed graphs, the adjacency matrices that record (weighted) connections between two samples can efficiently represent asymmetric similarities. The relationship between a central and a local node can be asymmetric. For example, in federated learning, the central update is aggregated by updates of all local nodes. In this case, neural tangent kernel-based federated learning is asymmetric (Huang et al., 2021). 2) the conditional probability is another popular scene we may meet asymmetric similarities due to $P(A|B) \neq P(B|A)$ in general, where A and B are two events in an event space. Some applications for conditional probabilities could be found in the works of Hinton and Roweis (2002); Tang et al. (2015a,b). 3) Asymmetric kernels, as a tool more flexible than PD kernels, are promising to connect to deep models. As an encouraging attempt, Wright and Gonzalez (2021) successfully characterize the dot-product attention by asymmetric kernels and provides a theoretical understanding of transformer models (Vaswani et al., 2017).

In theory, the function space associated with asymmetric kernels is often built on reproducing kernel Banach spaces (RKBS) (Zhang et al., 2009; Song et al., 2013; Fasshauer et al., 2015; Bartolucci et al., 2021; Lin et al., 2022) instead of the classical reproducing kernel Hilbert spaces (RKHS). For the primal feature analysis, Suykens (2016); Suykens (2017) introduce a variational principle for understanding the singular value decomposition from the perspective of asymmetric kernels associated with different feature mappings. These theories are helpful for understanding asymmetric kernels but are not suitable to handle the approximation problem.

Extension of standard RFFs to asymmetric kernels is unanswered and nontrivial both theoretically and algorithmically. To be specific, theoretically, the original probability measure for PD kernels (Rahimi and Recht, 2007) and signed measure for indefinite but symmetric kernels (Huang et al., 2017; Liu et al., 2021a) cannot be used as the sampling measure for asymmetric kernels, which is the main obstacle of RFFs for asymmetric kernels. Algorithmically, the point evaluation at the origin is not sufficient to represent the corresponding total masses of measures, which differs from that in the Bochner's theorem. In this scene, calculation of total masses often involves a d dimensional numerical integral, which is time-consuming in high dimensions.

In this paper, we propose a unified kernel approximation framework for asymmetric kernels by RFFs, called *AsK-RFFs*, which fills the gap of asymmetric kernels from theory to practice. Ask-RFFs design a complex measure on the sample space for a real, absolutely integrable, and shift-invariant kernel, without any requirement on symmetry. In theory, we provide the uniform convergence bound of the proposed AsK-RFFs, which is not only for asymmetric kernels but is also applicable to PD and indefinite kernels. In the algorithm, we partition a complex measure into four finite positive measures and then approximate asymmetric kernels by using the Monte Carlo sampling method to sample a series of random Fourier features. One crucial and skillful point is to efficiently calculate total masses via a subset-based strategy. By doing so, Ask-RFFs enjoys nice theoretical guarantees and promising approximation performance in several large-scale benchmark datasets. In the rest of this paper, Section 2 briefly introduces preliminaries about RFF and measures. Then, we give the formulation of AsK-RFFs with its uniform convergence bound in Section 3. We give three typical asymmetric kernels and investigate an estimation algorithm for total masses in Section 4. Section 5 shows the experimental results of the proposed AsK-RFFs on several large datasets. Finally, a brief conclusion is drawn in Section 6.

2 Preliminaries

In this section, we briefly sketch several basic properties of random Fourier features and complex measures which are needful in the approximation for asymmetric kernels. Let $\mathcal{X} = \{\boldsymbol{x_k}\}_{k=1}^N \subset \mathbb{R}^d$ be the sample set. Denote $\mathsf{i} = \sqrt{-1}$.

Theorem 1 (Bochner's theorem (Bochner, 2005)) Let $k : \mathbb{R}^d \times \mathbb{R}^d \to \mathbb{R}$ be a continuous, symmetric, and shift-invariant function, i.e., $k(\boldsymbol{x}, \boldsymbol{y}) = k(\boldsymbol{x} - \boldsymbol{y})$ and $k(\boldsymbol{0}) = 1$. Then k is a positive definite function if and only if it is the Fourier transform of a finite non-negative Borel measure μ .

$$k(\boldsymbol{x} - \boldsymbol{y}) = \int_{\mathbb{R}^d} e^{i\boldsymbol{\omega}^\top (\boldsymbol{x} - \boldsymbol{y})} \mu(\mathrm{d}\boldsymbol{\omega}) = \mathbb{E}_{\boldsymbol{\omega} \sim \mu} \left[e^{i\boldsymbol{\omega}^\top (\boldsymbol{x} - \boldsymbol{y})} \right] \,.$$

A positive definite kernel can be constructed by a finite non-negative Borel measure. According to Theorem 1, one can approximate a positive definite (symmetric) kernel $k(\boldsymbol{x}-\boldsymbol{y}) = \mathbb{E}_{\boldsymbol{\omega}\sim\mu} \left[e^{i\boldsymbol{\omega}^{\top}(\boldsymbol{x}-\boldsymbol{y})} \right]$ by the Monte Carlo sampling method to sample a series of random Fourier features $\{\boldsymbol{\omega}_k\}_{k=1}^M$ from the normalized measure μ which can be regarded as a probability measure by taking $k(\mathbf{0}) = 1$ (Rahimi and Recht, 2007). However, for asymmetric kernels, their Fourier transform can not be associated with a probability measure, which does not allows for designing the random features sampling strategy in our problem. To address this, we need study the conjugate property and complex measure that are required for analysis of non-positive definite kernels.

Theorem 2 (Conjugate property (Pinsky, 2008)) Given a real absolutely integrable function $k(\Delta)$ and its Fourier transform $\mu(\omega)$ where $\Delta, \omega \in \mathbb{R}^d$, then one has the reality condition $\mu(-\omega) = \overline{\mu(\omega)}$.

Denote $\mu := \mu_R + i\mu_I$, then it is obvious that μ_R is even and μ_I is odd with respect to $\boldsymbol{\omega}$, i.e., $\mu_R(\boldsymbol{\omega}) = \mu_R(-\boldsymbol{\omega})$ and $\mu_I(\boldsymbol{\omega}) = -\mu_I(-\boldsymbol{\omega})$. In the following, we introduce complex measures which will help to build the asymmetric kernel approximation. Actually, a finite positive measure and a finite signed measure have been used in approaching PD kernels (Rahimi and Recht, 2007) and indefinite kernels (Liu et al., 2021a), respectively. **Definition 1** (Complex measures (Cohn, 2013)) Let Ω be a sample set, \mathcal{M} be a σ -algebra of subsets on Ω and (Ω, \mathcal{M}) be a measurable space. A complex measure on (Ω, \mathcal{M}) is a complex-valued function $\mu : \mathcal{M} \to \mathbb{C}$ that satisfies $\mu(\emptyset) = 0$ and countable additivity.

A complex measure μ on a measurable space (Ω, \mathcal{M}) can be formulated as $\mu = \mu_R + i\mu_I$, where μ_R and μ_I are two finite signed measures on (Ω, \mathcal{M}) .

Theorem 3 (Jordan decomposition (Athreya and Lahiri, 2006)) Every signed measure is the difference of two positive measures $\zeta = \zeta^+ - \zeta^-$, at least one of which is finite.

The Jordan decomposition theory implies that a complex measure μ consists of four finite positive measures μ_R^+ , μ_R^- , μ_I^+ and μ_I^- on a measurable space (Ω, \mathcal{M}) as the following,

$$\mu = \mu_R^+ - \mu_R^- + i\mu_I^+ - i\mu_I^-.$$
(1)

Notice that the decomposition of a complex measure is not unique.

3 Methods

In this section, we propose a novel framework for approximating asymmetric kernels by random Fourier features (AsK-RFFs). We will first introduce the random features and then establish a uniform convergence on the approximation ability. The algorithms including the sampling method and the total mass estimation are given in the next section.

Given a real and absolutely integrable kernel function $k : \mathbb{R}^d \times \mathbb{R}^d \to \mathbb{R}$, $k(\boldsymbol{x}, \boldsymbol{y}) = k(\boldsymbol{x} - \boldsymbol{y}) = k(\boldsymbol{\Delta})$ (maybe not symmetric), $\boldsymbol{x}, \boldsymbol{y} \in \mathcal{X} \subset \mathbb{R}^d$ and its Fourier transform as a complex measure $\mu(\boldsymbol{\omega}) = \mu_R(\boldsymbol{\omega}) + i\mu_I(\boldsymbol{\omega})$ where $\boldsymbol{\omega} \in \mathbb{R}^d$, we can define four positive measures as the following,

$$\begin{cases} \mu_R^+ = \max\{\mu_R, 0\}, \ \mu_R^- = \max\{-\mu_R, 0\} \\ \mu_I^+ = \max\{\mu_I, 0\}, \ \mu_I^- = \max\{-\mu_I, 0\}. \end{cases}$$
(2)

According to Theorem 2, the imaginary part μ_I is odd, and then the following equation holds,

$$\mu_I^+(-\omega) = \max\{\mu_I(-\omega), 0\} = \max\{-\mu_I(\omega), 0\} = \mu_I^-(\omega).$$
(3)

Definition 2 (Total masses of positive measures) Suppose ζ is a finite positive measure on a measurable space (Ω, \mathcal{M}) , the total mass of ζ , denoted $\|\zeta\|$, is defined by $\|\zeta\| = \int_{\boldsymbol{\omega} \in \Omega} \zeta(\mathrm{d}\boldsymbol{\omega}) = \zeta(\Omega) < \infty$.

Remark 1 Specifically, a (normalized) measure $\tilde{\zeta} = \zeta/\|\zeta\|$ is a probability measure i.e., $\tilde{\zeta}(\Omega) = 1$. Then a mathematical triple $(\Omega, \mathcal{M}, \tilde{\zeta})$ is the corresponding probability space. It helps us to "sample" from a finite positive measure ζ , $\int_{\Omega} f d\zeta = \int_{\Omega} f \|\zeta\| d\tilde{\zeta} = \mathbb{E}_{\tilde{\zeta}}[f\|\zeta\|]$.

According to the Jordan decomposition, a complex measure is made up of four finite positive measures, as shown in (1). In this paper, the total mass of a complex measure is defined as follows,

Definition 3 (Total masses of complex measures) Suppose a complex measure μ on a measurable space (Ω, \mathcal{M}) can be written in the form of (1) i.e., $\mu = \mu_R^+ - \mu_R^- + i\mu_I^- - i\mu_I^-$. The total mass of μ , denoted $\|\mu\|$, is defined by

$$\|\mu\| = \|\mu_R^+\| + \|\mu_R^-\| + \|\mu_I^+\| + \|\mu_I^-\|.$$
(4)

Then, we begin to introduce the approximation process of the proposed AsK-RFFs. Firstly, a real, absolutely integrable, shift-invariant kernel function k can be represented by the following proposition.

Proposition 4 (Representation of kernels by complex measures) A real, absolutely integrable, shift-invariant kernel function k can be represented by its Fourier transform μ with $\|\mu\| < \infty$ which can be regarded as a complex measure on a measurable space (Ω, \mathcal{M}) , where $\mu_R^+, \mu_R^-, \mu_I^+, \mu_I^-$ are defined by (2),

$$k(\mathbf{\Delta}) = \int_{\mathbb{R}^d} \cos(\mathbf{\omega}^\top \mathbf{\Delta}) \mu_R^+(\mathrm{d}\mathbf{\omega}) - \int_{\mathbb{R}^d} \cos(\mathbf{\omega}^\top \mathbf{\Delta}) \mu_R^-(\mathrm{d}\mathbf{\omega}) - \int_{\mathbb{R}^d} \sin(\mathbf{\omega}^\top \mathbf{\Delta}) \mu_I^+(\mathrm{d}\mathbf{\omega}) + \int_{\mathbb{R}^d} \sin(\mathbf{\omega}^\top \mathbf{\Delta}) \mu_I^-(\mathrm{d}\mathbf{\omega}).$$

Proof An inverse Fourier transform between a kernel function and the complex measure can be formulated as follows,

$$k(\mathbf{\Delta}) = \int_{\mathbb{R}^{d}} e^{i\boldsymbol{\omega}^{\top}\mathbf{\Delta}}\mu(d\boldsymbol{\omega}) = \int_{\mathbb{R}^{d}} e^{i\boldsymbol{\omega}^{\top}\mathbf{\Delta}}\mu_{R}(d\boldsymbol{\omega}) + i\int_{\mathbb{R}^{d}} e^{i\boldsymbol{\omega}^{\top}\mathbf{\Delta}}\mu_{I}(d\boldsymbol{\omega})$$

$$= \int_{\mathbb{R}^{d}} \left[\cos(\boldsymbol{\omega}^{\top}\mathbf{\Delta}) + i\sin(\boldsymbol{\omega}^{\top}\mathbf{\Delta})\right]\mu_{R}(d\boldsymbol{\omega}) + \int_{\mathbb{R}^{d}} \left[i\cos(\boldsymbol{\omega}^{\top}\mathbf{\Delta}) - \sin(\boldsymbol{\omega}^{\top}\mathbf{\Delta})\right]\mu_{I}(d\boldsymbol{\omega})$$

$$= \int_{\mathbb{R}^{d}} \cos(\boldsymbol{\omega}^{\top}\mathbf{\Delta})\mu_{R}(d\boldsymbol{\omega}) - \int_{\mathbb{R}^{d}} \sin(\boldsymbol{\omega}^{\top}\mathbf{\Delta})\mu_{I}(d\boldsymbol{\omega}) + i\int_{\mathbb{R}^{d}} \sin(\boldsymbol{\omega}^{\top}\mathbf{\Delta})\mu_{R}(d\boldsymbol{\omega})$$

$$+ i\int_{\mathbb{R}^{d}} \cos(\boldsymbol{\omega}^{\top}\mathbf{\Delta})\mu_{I}(d\boldsymbol{\omega})$$

$$= \int_{\mathbb{R}^{d}} \cos(\boldsymbol{\omega}^{\top}\mathbf{\Delta})\mu_{R}(d\boldsymbol{\omega}) - \int_{\mathbb{R}^{d}} \sin(\boldsymbol{\omega}^{\top}\mathbf{\Delta})\mu_{I}(d\boldsymbol{\omega})$$

$$= \int_{\mathbb{R}^{d}} \cos(\boldsymbol{\omega}^{\top}\mathbf{\Delta})\mu_{R}^{+}(d\boldsymbol{\omega}) - \int_{\mathbb{R}^{d}} \cos(\boldsymbol{\omega}^{\top}\mathbf{\Delta})\mu_{R}^{-}(d\boldsymbol{\omega}) - \int_{\mathbb{R}^{d}} \sin(\boldsymbol{\omega}^{\top}\mathbf{\Delta})\mu_{I}^{+}(d\boldsymbol{\omega})$$

$$+ \int_{\mathbb{R}^{d}} \sin(\boldsymbol{\omega}^{\top}\mathbf{\Delta})\mu_{I}^{-}(d\boldsymbol{\omega}).$$
(5)

7

The fourth equation holds because k is a real kernel thus the imaginary part of the representation can be ignored.

According to (5), there are two constraints on μ for being the complex measure of a kernel.

Corollary 5 (Constraints of complex measures) Suppose $\mu = \mu_R^+ - \mu_R^- + i\mu_I^+ - i\mu_I^-$ is a Fourier transform of a real kernel function k and the total mass $\|\mu\|$ is finite, then

$$\begin{cases} \|\mu_R^+\| - \|\mu_R^-\| = k(\mathbf{0}) \\ \|\mu_I^+\| - \|\mu_I^-\| = 0. \end{cases}$$
(6)

Proof Substituting $\Delta = 0$ into (5), one can obtain that

$$\begin{aligned} k(\mathbf{0}) &= \int_{\mathbb{R}^d} e^{\mathbf{i}\boldsymbol{\omega}^\top \mathbf{0}} \mu(\mathrm{d}\boldsymbol{\omega}) = \int_{\mathbb{R}^d} \mu_R(\mathrm{d}\boldsymbol{\omega}) + \mathbf{i} \int_{\mathbb{R}^d} \mu_I(\mathrm{d}\boldsymbol{\omega}) \\ &= \int_{\mathbb{R}^d} \mu_R^+(\mathrm{d}\boldsymbol{\omega}) - \int_{\mathbb{R}^d} \mu_R^-(\mathrm{d}\boldsymbol{\omega}) + \mathbf{i} \int_{\mathbb{R}^d} \mu_I^+(\mathrm{d}\boldsymbol{\omega}) - \mathbf{i} \int_{\mathbb{R}^d} \mu_I^-(\mathrm{d}\boldsymbol{\omega}) \\ &= \|\mu_R^+\| - \|\mu_R^-\| + \mathbf{i} \left(\|\mu_I^+\| - \|\mu_I^-\| \right). \end{aligned}$$

k is a real kernel thus $k(\mathbf{0})$ is of course real. In other words, the imaginary part is zero, and thus (6) should hold.

Remark 2 Corollary 5 provides two rules for a complex measure μ to be a Fourier transform of a real kernel function k. According to Definition 3, the total mass of the measure μ can also be defined by $\|\mu\| = \|\mu_R^+\| + \|\mu_R^-\| + 2\|\mu_I^+\|$.

According to (3), i.e., $\mu_I^+(-\omega) = \mu_I^-(\omega)$, we know that $(\mu_I^+ + \mu_I^-)(\omega)$ is an even function with respect to ω , i.e., $(\mu_I^+ + \mu_I^-)(-\omega) = \mu_I^+(-\omega) + \mu_I^-(-\omega) = \mu_I^-(\omega) + \mu_I^-(\omega) = (\mu_I^+ + \mu_I^-)(\omega)$. Then, $\sin(\omega^\top \Delta) \cdot [\mu_I^+(d\omega) + \mu_I^-(d\omega)]$ is an odd function with respect to ω . Thus we have $\int_{\mathbb{R}^d} \sin(\omega^\top \Delta) [\mu_I^+(d\omega) + \mu_I^-(d\omega)] = 0$, which indicates that

$$\int_{\mathbb{R}^d} \sin(\boldsymbol{\omega}^\top \boldsymbol{\Delta}) \mu_I^+(\mathrm{d}\boldsymbol{\omega}) = -\int_{\mathbb{R}^d} \sin(\boldsymbol{\omega}^\top \boldsymbol{\Delta}) \mu_I^-(\mathrm{d}\boldsymbol{\omega}) \,.$$

The contributions of the positive imaginary measure μ_I^+ and the negative imaginary measure μ_I^- are equivalent. Secondly, we can speed up the approximation

process since only one of μ_I^+ and μ_I^- need to be sampled.

$$k(\boldsymbol{\Delta}) = \int_{\mathbb{R}^d} \cos(\boldsymbol{\omega}^\top \boldsymbol{\Delta}) \mu_R^+ (\mathrm{d}\boldsymbol{\omega}) - \int_{\mathbb{R}^d} \cos(\boldsymbol{\omega}^\top \boldsymbol{\Delta}) \mu_R^- (\mathrm{d}\boldsymbol{\omega}) - 2 \int_{\mathbb{R}^d} \sin(\boldsymbol{\omega}^\top \boldsymbol{\Delta}) \mu_I^+ (\mathrm{d}\boldsymbol{\omega})$$

$$= \mathbb{E}_{\boldsymbol{\omega} \sim \tilde{\mu}_R^+} \left[\|\mu_R^+\| \cos(\boldsymbol{\omega}^\top \boldsymbol{\Delta}) \right] - \mathbb{E}_{\boldsymbol{\zeta} \sim \tilde{\mu}_R^-} \left[\|\mu_R^-\| \cos(\boldsymbol{\zeta}^\top \boldsymbol{\Delta}) \right]$$

$$- 2\mathbb{E}_{\boldsymbol{\nu} \sim \tilde{\mu}_I^+} \left[\|\mu_I^+\| \sin(\boldsymbol{\nu}^\top \boldsymbol{\Delta}) \right]$$

$$:= k_R^+ (\boldsymbol{\Delta}) - k_R^+ (\boldsymbol{\Delta}) - k_I (\boldsymbol{\Delta})$$

$$\approx \|\mu_R^+\| \phi(\boldsymbol{\omega}, \boldsymbol{x})^\top \phi(\boldsymbol{\omega}, \boldsymbol{y}) - \|\mu_R^-\| \phi(\boldsymbol{\zeta}, \boldsymbol{x})^\top \phi(\boldsymbol{\zeta}, \boldsymbol{y}) - 2 \|\mu_I^+\| \phi(\boldsymbol{\nu}, \boldsymbol{x})^\top \psi(\boldsymbol{\nu}, \boldsymbol{y})$$

$$:= s(\boldsymbol{\Delta}), \qquad (7)$$

where k_R^+ and k_R^+ are two symmetric PD functions, k_I is a skew-symmetric function, $\tilde{\mu}_R^+, \tilde{\mu}_R^-, \tilde{\mu}_I^+$ are three normalized measures corresponding to $\mu_R^+, \mu_R^$ and μ_I^+ , respectively. The feature mapping $\phi(\boldsymbol{\omega}, \boldsymbol{x}), \psi(\boldsymbol{\omega}, \boldsymbol{y}), \{\boldsymbol{\omega}_k\}_{k=1}^M \sim \tilde{\mu}$ can be sampled by the Monte Carlo sampling method, where M is the sampling number. Specifically,

$$\begin{cases} \phi(\boldsymbol{\omega}, \boldsymbol{x}) = \frac{1}{\sqrt{M}} \left[\cos(\boldsymbol{\omega}_{1}^{\top} \boldsymbol{x}), \cdots, \cos(\boldsymbol{\omega}_{M}^{\top} \boldsymbol{x}), \sin(\boldsymbol{\omega}_{1}^{\top} \boldsymbol{x}), \cdots, \sin(\boldsymbol{\omega}_{M}^{\top} \boldsymbol{x}) \right]^{\top} \\ \psi(\boldsymbol{\omega}, \boldsymbol{y}) = \frac{1}{\sqrt{M}} \left[-\sin(\boldsymbol{\omega}_{1}^{\top} \boldsymbol{y}), \cdots, -\sin(\boldsymbol{\omega}_{M}^{\top} \boldsymbol{y}), \cos(\boldsymbol{\omega}_{1}^{\top} \boldsymbol{y}), \cdots, \cos(\boldsymbol{\omega}_{M}^{\top} \boldsymbol{y}) \right]^{\top} \end{cases}$$
(8)

As a general framework, Ask-RFFs also covers symmetric kernels, including PD and indefinite ones. In that case, the complex measures reduce to real signed measures, i.e., $\mu_I = 0$. Then the proposed AsK-RFF is equivalent to that in Liu et al. (2021a), where the kernels to be approximated are symmetric. When the positive definiteness is imposed, the complex measure further degenerates to a finite real and positive measure. In this sense, the Bochner's theorem (Bochner, 2005) can be regarded as a special case of the AsK-RFFs.

As a kernel approximation method, the approximation error with respect to the feature dimension is the most concerned. We give and prove the following uniform convergence for Ask-RFFs.

Proposition 6 (Uniform convergence of RFFs for asymmetric kernels) Let k be a real and continuous kernel function, $k(\boldsymbol{x}, \boldsymbol{y}) = k(\boldsymbol{\Delta})$ and $\mu = \mu_R^+ - \mu_R^- + i(\mu_I^+ - \mu_I^-)$ be its Fourier transform with $\|\mu\| = \|\mu_R^+\| + \|\mu_R^-\| + 2\|\mu_I^+\| < \infty$, defined on a compact subset $\mathcal{X} \subset \mathbb{R}^d$ with diameter l. Let the approximation function $s(\boldsymbol{x}, \boldsymbol{y}) = s(\boldsymbol{\Delta})$ be as in (7) and $\sigma_{\mu}^2 := \mathbb{E}_{\omega \sim \tilde{\mu}_R^+} \|\omega\|^2 + \mathbb{E}_{\zeta \sim \tilde{\mu}_R^-} \|\zeta\|^2 + 2\mathbb{E}_{\nu \sim \tilde{\mu}_I^+} \|\nu\|^2$. Let $\alpha_{\mu}^2 = \left(\|\mu_R^+\|^2 + \|\mu_R^-\|^2 + 2\|\mu_I^+\|^2\right) \cdot \sigma_{\mu}^2$ and $\beta_d = \left((\frac{d}{2})^{\frac{d}{d+2}} + (\frac{d}{2})^{\frac{2}{d+2}}\right) \cdot 2^{\frac{d+2}{d+2}}$. Then, for any $\epsilon > 0$, then $\|s - k\|_{\infty}$ is at most ϵ with probability at least $1 - \delta$ as long as

$$M \ge \frac{4(d+2)\|\mu\|^2}{\epsilon^2} \left(\log\frac{\beta_d}{\delta} + \frac{2d}{d+2}\log\frac{\alpha_{\mu}l}{\epsilon}\right) \,.$$

The proof sketch follows Rahimi and Recht (2007); Sutherland and Schneider (2015) but differs in the considered complex measure. The details can be found in Appendix A. The one sentence conclusion is: Pointwise error of Ask-RFF is no more than ϵ almost surely if the number of random Fourier features $M = \mathcal{O}\left(d\|\mu\|^2 \epsilon^{-2} \log \frac{\alpha_{\mu}l}{\epsilon}\right).$

4 Computational Aspects

The overall process of Ask-RFFs is summarized in Algorithm 1, which allows for approximating asymmetric kernels by random Fourier features. The measures μ , μ_B^+ , μ_B^- , and μ_I^+ and their total masses are kernel-dependent, which can be calculated in advance. By this means, the proposed method has the same complexity as RFFs with PD and indefinite kernels (Rahimi and Recht, 2007: Liu et al., 2021a): $\mathcal{O}(NM^2)$ time cost and $\mathcal{O}(NM)$ memory.

Algorithm 1 AsK-RFFs via complex measures.

Input: A kernel function k(x, y) = k(u) with u := x - y and #random features M.

Output: The random Fourier features $\phi, \psi : \mathbb{R}^d \times \mathbb{R}^d \to \mathbb{R}^{2M}$.

- 1: Obtain a complex measure $\mu = \mu_R + i\mu_I$ of the kernel k via the Fourier transform.
- 2: Let $\mu_R = \mu_R^+ \mu_R^-$ and $\mu_I = \mu_I^+ \mu_I^-$ with four finite positive measures $\mu_I^+ \mu_I^- + \mu_I^- + \mu_I^ \mu_R^+, \mu_R^-, \mu_I^+ \text{ and } \mu_I^-$
- 3: Sample $\{\omega_k\}_{k=1}^M \sim \tilde{\mu}_R^+, \{\zeta_k\}_{k=1}^M \sim \tilde{\mu}_R^- \text{ and } \{\nu_k\}_{k=1}^M \sim \tilde{\mu}_I^+.$ 4: Return explicit feature mappings ϕ, ψ given in (8).

Beyond the general algorithm, there are some tricky but important details for AsK-RFFs. To better demonstrate the computational details, we first list three practical asymmetric kernels. In the first kernel, the asymmetric part comes from shift and for the last two, the functions are the product of a symmetric part and an asymmetric part.

• Shift-Gaussian kernels are generalized from Gaussian kernels by shifting r in the time domain. The resulted kernel function and its Fourier transform are given as follows,

$$k_{1}(\boldsymbol{\Delta}) = \exp(-\frac{\|\boldsymbol{\Delta} + \boldsymbol{r}\|^{2}}{2\sigma^{2}})$$

$$\mu_{1}(\boldsymbol{\omega}) = \left(\frac{\sigma}{\sqrt{2\pi}}\right)^{d} \exp(-\frac{\sigma^{2}\|\boldsymbol{\omega}\|^{2}}{2}) \exp(\mathbf{i} \cdot \boldsymbol{r}^{\top}\boldsymbol{\omega}),$$
(9)

where σ is the kernel bandwidth as in Gaussian kernels.

• Sinh-Gaussian kernels are generalized from Gaussian kernels with an asymmetric skew part $\sinh(x) = (e^x - e^{-x})/2$. The resulted kernel function

and its Fourier transform are given as follows,

$$k_{2}(\boldsymbol{\Delta}) = \exp(-\frac{\|\boldsymbol{\Delta}\|^{2}}{2\sigma^{2}}) \cdot (1 + \sinh(\boldsymbol{\beta}^{\top}\boldsymbol{\Delta}))$$

$$\mu_{2}(\boldsymbol{\omega}) = \left(\frac{\sigma}{\sqrt{2\pi}}\right)^{d} \exp(-\frac{\sigma^{2}\|\boldsymbol{\omega}\|^{2}}{2}) \left[1 - \mathbf{i} \cdot \exp(\frac{\sigma^{2}\|\boldsymbol{\beta}\|^{2}}{2}) \sin(\sigma^{2}\boldsymbol{\beta}^{\top}\boldsymbol{\omega})\right].$$
(10)

• Cosh-Gaussian kernels are generalized from Gaussian kernels with an asymmetric part, i.e., $\exp(x)$. The resulted kernel function and its Fourier transform are given as follows,

$$k_{3}(\boldsymbol{\Delta}) = \exp(-\frac{\|\boldsymbol{\Delta}\|^{2}}{2\sigma^{2}}) \cdot \exp(\boldsymbol{\beta}^{\top}\boldsymbol{\Delta})$$

$$\mu_{3}(\boldsymbol{\omega}) = \left(\frac{\sigma}{\sqrt{2\pi}}\right)^{d} \exp(-\frac{\sigma^{2}\|\boldsymbol{\omega}\|^{2}}{2}) \exp(\frac{\sigma^{2}\|\boldsymbol{\beta}\|^{2}}{2}) \exp(-\mathbf{i} \cdot \sigma^{2}\boldsymbol{\beta}^{\top}\boldsymbol{\omega}).$$
(11)

With the specific kernels, we can better illustrate the process of estimating AsK-RFFs based on the total masses in (7), which can be computed in advance as they only depend on the kernel function type. Notice that the four positive measures forms a complex measure, see (2), defined by the non-smooth operator. That means, no analytical integral is allowed and thus we in turn focus on numerical integration for the estimation of total masses.

Conducting numerical integration for total masses estimation involves computationally extensive in high dimensions (i.e., d is large). To accelerate the estimation, we approximate the total masses on a subset of training data \mathcal{X}_s and formulate this estimation task as a least squares regression problem under the constraints (6). To be specific: denote the number of sub-training samples as $N_s = |\mathcal{X}_s|$ and $\mathbf{K} \in \mathbb{R}^{N_s \times N_s}$ be a sub-Gram matrix. Let $\boldsymbol{\omega}, \boldsymbol{\zeta}$ and $\boldsymbol{\nu}$ be as in (7), denote $\xi_1 := \|\boldsymbol{\mu}_R^+\|, \xi_2 := \|\boldsymbol{\mu}_R^-\|$ and $\xi_3 := \|\boldsymbol{\mu}_I^+\|$. We focus on the following optimization problem

$$\min_{\xi_{1},\xi_{2},\xi_{3}} \|\boldsymbol{K} - \xi_{1} \cdot \boldsymbol{\phi}(\boldsymbol{\omega},\mathcal{X}_{s}) \boldsymbol{\phi}(\boldsymbol{\omega},\mathcal{X}_{s})^{\top} + \xi_{2} \cdot \boldsymbol{\phi}(\boldsymbol{\zeta},\mathcal{X}_{s}) \boldsymbol{\phi}(\boldsymbol{\zeta},\mathcal{X}_{s})^{\top}
- 2\xi_{3} \cdot \boldsymbol{\phi}(\boldsymbol{\nu},\mathcal{X}_{s}) \boldsymbol{\psi}(\boldsymbol{\nu},\mathcal{X}_{s})^{\top} \|_{F}^{2}$$
s.t. $\xi_{1} - \xi_{2} = k(\mathbf{0}), \ \xi_{1},\xi_{2},\xi_{3} \ge 0,$

$$(12)$$

where

$$\begin{cases} \phi(\boldsymbol{\omega}, \mathcal{X}_s) := [\phi(\boldsymbol{\omega}, \boldsymbol{x}_1), \cdots, \phi(\boldsymbol{\omega}, \boldsymbol{x}_{N_s})]^{\top} \\ \psi(\boldsymbol{\nu}, \mathcal{X}_s) := [\psi(\boldsymbol{\nu}, \boldsymbol{x}_1), \cdots, \psi(\boldsymbol{\nu}, \boldsymbol{x}_{N_s})]^{\top} \end{cases}$$

The optimization problem converts the original d dimensional integral problem to a least square problem with N_s samples, and thus the computational complexity is $\mathcal{O}(N_s^3)$, determined by N_s . We remark that, the total masses do not need to be known before sampling $\boldsymbol{\omega}, \boldsymbol{\zeta}, \boldsymbol{\nu}$, since a modified acceptance-rejection algorithm that samples random variables (r.v.) $\boldsymbol{\omega}$ from a finite positive measure f/||f|| works as follows:

- 1. Given a proposal distribution g/||g|| satisfying $\sup_{\omega} \frac{f(\omega)}{g(\omega)} \leq c$ where c is a constant.
- 2. Sample a r.v. $\boldsymbol{\zeta}$ distributed as $g/\|g\|$.
- 3. Sample a r.v. U distributed as a uniform distribution $\mathcal{U}[0, 1]$.
- 4. If $U \leq \frac{f(\zeta)}{ca(\zeta)}$ then set $\omega = \zeta$; otherwise go back to the step 2.

The proof that the acceptance-rejection algorithm works is deferred to Appendix B. The total mass of g can be calculated analytically if g is a good measure such as the Gaussian distribution. As shown in the above steps, ||f|| is not required to be necessarily known before the acceptance-rejection sampling. Thus, we can sample the frequency components before estimating total masses. The AsK-RFFs method with the estimation total masses process is shown in Algorithm 2.

Algorithm 2 AsK-RFFs with total masses estimation.

Input: A kernel function $k(\boldsymbol{x} - \boldsymbol{y})$, #random features M and a sub-training set \mathcal{X}_s .

Output: The random Fourier features $\phi, \psi : \mathbb{R}^d \times \mathbb{R}^d \to \mathbb{R}^{2M}$.

- 1: Obtain a complex measure $\mu = \mu_R + i\mu_I$ of the kernel k via the Fourier transform.
- 2: Let $\mu_R = \mu_R^+ \mu_R^-$ and $\mu_I = \mu_I^+ \mu_I^-$ be the Jordan decomposition with four finite positive measures μ_R^+ , μ_R^- , μ_I^+ and μ_I^- . Sample $\{\omega_k\}_{k=1}^M \sim \mu_R^+$, $\{\zeta_k\}_{k=1}^M \sim \mu_R^-$ and $\{\nu_k\}_{k=1}^M \sim \mu_I^+$.
- 3: Randomly sample $N_s = |\mathcal{X}_s|$ data points and optimize the total masses $\|\mu_R^+\|$, $\|\mu_R^-\|$, $\|\mu_I^+\|$ according to (12).
- 4: Return explicit feature mappings ϕ, ψ given in (8).

5 Experiments

This section will numerically evaluate the proposed AsK-RFFs from both kernel approximation and classification performance. Four benchmark datasets are involved, including spambase¹(Dua and Graff, 2017), ijcnn1², letter², and cod-RNA²(Chang and Lin, 2011). In pre-processing, all data are normalized to $[0, 1]^d$ and have been randomly partitioned into training and testing set; see Table 1 for the statistics. We will evaluate the kernel approximation and classification performance of AsK-RFF for three asymmetric kernels (9-11) with hyperparameters $\mathbf{r} = 2/d \times \mathbf{1}$, $\sigma = 2$, $\boldsymbol{\beta} = 0.5\pi/d \times \mathbf{1}$, and #sub-training $N_s = 50$ for Algorithm 2 where $\mathbf{1}$ is an all 1 vector with dimension d. All the reported results are obtained by running over 10 trials. The experiments are implemented in MATLAB on a PC with Intel i7-10700K CPU (3.8GHz) and 32GB memory.

¹https://archive.ics.uci.edu/ml/datasets.php

²https://www.csie.ntu.edu.tw/cjlin/libsvmtools/datasets/

5.1 Total masses estimation

We first estimate the total masses with $N_s = 10$ on 2000 random points sampled from a 1 dimensional Gaussian distribution as a toy example. In this case, the total mass can be accurately calculated and then can be used to evaluate the performance of our estimation. The results is plotted in Figure 1, where the solid lines are the accurate total masses calculated by numerical integral. The bars show the average and standard deviation of estimated total masses. Overall, the estimated total masses stabilize around the accurate total masses and the standard deviation decrease as #random features increases. The proposed optimization provides a valid estimation for total masses even if N_s is sufficiently small, which illustrates the effectiveness of our estimation method.




Fig. 1 Estimated and accurate total masses of three asymmetric kernels (left: Shift-Gaussian; middle: Sinh-Gaussian; right: Cosh-Gaussian) over 1-dimensional data with hyperparameter $N_s = 10$. "real pos", "real neg" and "imaginary" on the legend are the estimation bars with the average and the standard deviation, respectively. "true real pos", "true real neg" and "true imaginary" on the legend are the accurate total masses, respectively. We report the average and the standard deviation of the estimation result (12) over 10 trials, against #random features $\log_2(M/d)$.

5.2 Kernel approximation

Next, we evaluate the kernel approximation performance of AsK-RFFs. Suppose K and \widetilde{K} are the exact Gram matrix and the approximated Gram matrix on 1000 random selected samples, respectively. We use the relative error $\|K - \widetilde{K}\|_F / \|K\|_F$ to measure the approximation error, where $\|\cdot\|_F$ denotes the Frobenius norm. Figure 2 demonstrate the approximation error bars for three asymmetric kernels in terms of #random features $M = d \times [2^1, 2^2, \dots, 2^9, 2^{10}]$ on four datasets. It is clear that the average approximation error of AsK-RFFs decreases as M increases on the four datasets and AsK-RFFs can effectively approximate asymmetric kernel functions. Furthermore, as M increases, the approximation performance becomes more stable, i.e., the standard deviations reduce significantly. The experimental results perfectly coincide with Proposition 6.

5.3 Classification

After obtaining the explicit feature mapping, one can apply linear classifiers, e.g., Liblinear (Fan et al., 2008), for nonlinear tasks. According




Fig. 2 The approximation error bars across three asymmetric kernels on the four benchmark datasets. For each dataset, we run Algorithm 2 with $N_s = 50$ over 10 trials and plot the average and the standard deviation of the approximation error against #random features $\log_2(M/d)$.

to the AsK-RFFs method shown in (7) and (8), we can obtain a pair of features for each asymmetric kernel function. In this paper, we concatenate two random features as an explicit feature mapping $\Phi(x) = \left[\sqrt{\|\mu_R^+\|}\phi(\boldsymbol{\omega}, \boldsymbol{x})^\top, i\sqrt{\|\mu_R^-\|}\phi(\boldsymbol{\zeta}, \boldsymbol{x})^\top, \sqrt{2\|\mu_I^+\|}\phi(\boldsymbol{\nu}, \boldsymbol{x})^\top, \sqrt{2\|\mu_I^+\|}\psi(\boldsymbol{\nu}, \boldsymbol{x})^\top\right]^\top$

which is then send to LibLinear. The hyperparameter in Liblinear is tuned by 5-folds cross-validation on a parameter grid $C = \begin{bmatrix} 2^{-5}, 2^{-4}, \cdots, 2^4, 2^5 \end{bmatrix}$.

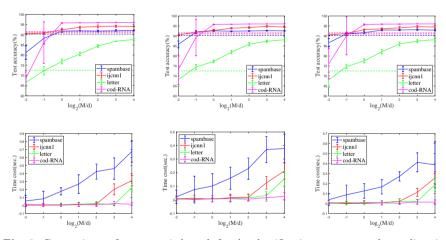


Fig. 3 Comparisons of asymmetric kernels for the classification accuracy and sampling time cost with LibLinear on the four datasets. For each asymmetric kernel (left: Shift-Gaussian; middle: Sinh-Gaussian; right: Cosh-Gaussian), we run Algorithm 2 with $N_s = 50$ over 10 trials and plot the test accuracy bars and sampling time cost bars against #random features $\log_2(M/d)$.

Test accuracy and sampling time cost across three asymmetric kernels on the four datasets are illustrated in Figure 3. The accuracy of a linear classifier is given by dashed lines for reference and the solid bars reflect how well the AsK-RFFs extracts information from nonlinear kernels. It also could be found that with more random features, the accuracy is generally higher until saturation and the AsK-RFFs performs better than the linear classifier when $M \ge d$. But with more features, the AsK-RFF needs more computational time, which, however, is always significantly cheaper to calculate the kernel function and solve SVMs in the dual space.

5.4 Asymmetric kernels vs symmetric kernels

The above experiments verified that AsK-RFF can efficiently approximate asymmetric kernels in the view of both kernel approximation and classification. Another possible way of handling asymmetric kernels is to make them symmetric, e.g., $\frac{K^{\top}+K}{2}$, and then extract regular RFFs from the symmetric part. Here in this part, we compare the performance of AsK-RFF and RFF of the above symmetrization method. Additionally, symmetric kernels, including the linear and the radial basis kernel (RBF), are compared as well. Here, the number of random features is M = 2d and the bandwidth of the RBF kernel is 2.

The results are reported in Table 1 where "Asy" and "Sym" denote the asymmetric kernel and its symmetric part, respectively. Generally, Ask-RFFs output a higher classification accuracy than their symmetric parts, the RBF kernel, and the linear kernel. The better performance over RBF, especially there is nearly 5% improvement on "letter", shows that when asymmetric information is crucial, asymmetric kernels may be good choice. The better performance over RFF on the symmetric part, a.k. "Sym", verifies the effectiveness of AsK-RFF for approximating asymmetric kernels.

Datasets		spambase	ijcnn1	letter	$\operatorname{cod-RNA}$
Dimension		57	16	22	8
#Train		2760	12000	49990	59535
#Test		1841	6000	91701	271617
Shift-	Asy	$92.689{\pm}0.207$	$93.763 {\pm} 0.599$	$80.631{\pm}1.269$	$95.881 {\pm} 0.122$
Gaussian	Sym	$92.591 {\pm} 0.228$	$93.180 {\pm} 0.614$	77.975 ± 1.229	$95.789 {\pm} 0.008$
Sinh-	Asy	$92.787 {\pm} 0.351$	$93.683 {\pm} 0.481$	$82.455 {\pm} 0.851$	$95.932{\pm}0.001$
Gaussian	Sym	92.624 ± 0.247	$93.110 {\pm} 0.587$	$78.553 {\pm} 0.806$	$95.866 {\pm} 0.011$
Cosh-	Asy	$92.787{\pm}0.210$	$93.583{\pm}0.278$	$82.237{\pm}1.206$	$95.95 {\pm} 0.038$
Gaussian	Sym	$92.520 {\pm} 0.210$	$93.464 {\pm} 0.406$	77.652 ± 1.585	$95.794 {\pm} 0.008$
RBF		$92.461 {\pm} 0.300$	$93.157 {\pm} 0.548$	$77.547 {\pm} 1.158$	$95.831 {\pm} 0.069$
Linear		$90.261 {\pm} 0.120$	$91.011 {\pm} 0.048$	$72.541 {\pm} 0.029$	$91.618 {\pm} 0.002$

 Table 1
 Test accuracy (the average and the standard deviation over 10 tirals) for different kernels and different approximation methods.

6 Conclusion

In this paper, we investigated a unified kernel approximation framework by RFFs which can uniformly approximate asymmetric kernels. A spectral representation of asymmetric kernels via complex measure was presented by the proposed AsK-RFFs method which could be applied to both asymmetric and symmetric kernels including positive definite and indefinite kernels. In this framework, we could design kernels by altering their complex measures from a statistics perspective. Besides, we proposed a subset-based fast estimation method for total masses on a sub-training set to speed up our approximation process. The effecient fast estimation datasets. Another intererting avenue for asymmetric kernel approximation is the Nyström-type method (Williams and Seeger, 2001; Drineas et al., 2005). The Nyström-type approximation process that uses low-rank matrices to approximate the asymmetric kernel matrix is worthy of further research.

Appendix A Proof of Proposition 6

The proof strategy closely follows which of (Rahimi and Recht, 2007; Sutherland and Schneider, 2015). Suppose $k(\Delta)$ is twice differentiable. Denote $f(\Delta) := s(\Delta) - k(\Delta)$. Let $\mathcal{X} = \{x - y | x, y \in \mathcal{X}\}$ which is compact with diameter *l*. An ϵ -net can be found that covers \mathcal{X} with at most $T = (\frac{4l}{r})^d$ balls of radius *r* (Cucker and Smale, 2002). Let $\{\Delta_k\}_{k=1}^T$ be centers and L_f be the Lipschitz constant of *f*. There is a fact that $|f(\Delta)| < \epsilon$ for all $\Delta \in \mathcal{X}$. if $|f(\Delta_k)| < \frac{\epsilon}{2}$ and $L_f < \frac{\epsilon}{2r}$ for all k. Since f is differentiable, we denote $L_f = \nabla f(\Delta^*)$ where $\Delta^* = \arg \max_{\Delta \in \mathcal{X}} \|\nabla f(\Delta)\|$. We have

$$\begin{split} \mathbb{E}[L_{f}^{2}] &= \mathbb{E} \|\nabla f(\mathbf{\Delta}^{\star})\|^{2} \\ &\leq \mathbb{E} \|\nabla s(\mathbf{\Delta}^{\star})\|^{2} - \mathbb{E} \|\nabla k(\mathbf{\Delta}^{\star})\|^{2} \\ &\leq \mathbb{E} \|\nabla s(\mathbf{\Delta}^{\star})\|^{2} \\ &= \mathbb{E} \|\frac{1}{M} \nabla \sum_{l=1}^{M} \|\mu_{R}^{+}\| \cos(\omega_{l}^{\top} \mathbf{\Delta}^{\star}) - \|\mu_{R}^{-}\| \cos(\zeta_{l}^{\top} \mathbf{\Delta}^{\star}) - 2\|\mu_{I}^{+}\| \sin(\nu_{l}^{\top} \mathbf{\Delta}^{\star})\|^{2} \\ &= \mathbb{E} \|\nabla [\|\mu_{R}^{+}\| \cos(\omega^{\top} \mathbf{\Delta}^{\star}) - \|\mu_{R}^{-}\| \cos(\zeta^{\top} \mathbf{\Delta}^{\star}) - 2\|\mu_{I}^{+}\| \sin(\nu^{\top} \mathbf{\Delta}^{\star})]\|^{2} \\ &= \mathbb{E} \|\|\mu_{R}^{+}\| \sin(\omega^{\top} \mathbf{\Delta}^{\star}) \omega - \|\mu_{R}^{-}\| \sin(\zeta^{\top} \mathbf{\Delta}^{\star}) \zeta + 2\|\mu_{I}^{+}\| \cos(\nu^{\top} \mathbf{\Delta}^{\star}) \nu\|^{2} \\ &\leq \mathbb{E} [|\sin(\omega^{\top} \mathbf{\Delta}^{\star})| \cdot \|\mu_{R}^{+}\| \|\omega\| + |\sin(\zeta^{\top} \mathbf{\Delta}^{\star})| \cdot \|\mu_{R}^{-}\| \|\zeta\| \\ &+ 2|\cos(\nu^{\top} \mathbf{\Delta}^{\star})| \cdot \|\mu_{I}^{+}\| \|\nu\|]^{2} \\ &\leq \mathbb{E} [\|\mu_{R}^{+}\| \cdot \|\omega\| + \|\mu_{R}^{-}\| \cdot \|\zeta\| + 2\|\mu_{I}^{+}\| \cdot \|\nu\|]^{2} \\ &\leq \mathbb{E} [\|\mu_{R}^{+}\| \cdot \|\omega\| + \|\mu_{R}^{-}\| \cdot \|\zeta\| + 2\|\mu_{I}^{+}\| \cdot \|\nu\|]^{2} \\ &\leq \mathbb{E} [\left(\|\mu_{R}^{+}\|^{2} + \|\mu_{R}^{-}\|^{2} + (\sqrt{2}\|\mu_{I}^{+}\|)^{2}\right) \cdot \left(\|\omega\|^{2} + \|\zeta\|^{2} + (\sqrt{2}\|\nu\|)^{2}\right)] \\ &= (\|\mu_{R}^{+}\|^{2} + \|\mu_{R}^{-}\|^{2} + 2\|\mu_{I}^{+}\|^{2}\right) \cdot \mathbb{E} (\|\omega\|^{2} + \|\zeta\|^{2} + 2\|\nu\|^{2}) := \alpha_{\mu}^{2}. \end{split}$$

The first and second inequalities are derived in a similar fashion with (Sutherland and Schneider, 2015). The third inequality is from the triangle inequality $||a + b + c|| \leq ||a|| + ||b|| + ||c||$ with a, b, c being vectors. The fourth inequality holds because the sine and cosine functions are bounded by ± 1 . The fifth inequality is from the Cauchy–Schwarz inequality $(\sum_{i=1}^{n} u_i v_i)^2 \leq (\sum_{i=1}^{n} u_i^2)(\sum_{i=1}^{n} v_i^2)$ with u_i, v_i being real numbers.

According to the Markov's inequality, we obtain a probability bound for the Lipschitz constant,

$$\Pr\left(L_f \ge \frac{\epsilon}{2r}\right) = \Pr\left(L_f^2 \ge \left(\frac{\epsilon}{2r}\right)^2\right) \le \alpha_\mu^2 \left(\frac{2r}{\epsilon}\right)^2.$$
(A1)

Given a fixed Δ , $s(\Delta)$ is bounded by $\pm (\|\mu_R^+\| + \|\mu_R^-\| + 2\|\mu_I^+\|)$ with the expectation $k(\Delta)$. Applying the Hoeffding's inequality and a union bound to anchors in the ϵ -net, we have

$$\Pr\left(\bigcup_{k=1}^{T} |f(\boldsymbol{\Delta}_{\boldsymbol{k}})| \ge \frac{\epsilon}{2}\right) \le T\Pr\left(|f(\boldsymbol{\Delta}_{\boldsymbol{k}})| \ge \frac{\epsilon}{2}\right) \le 2T \exp\left(-\frac{M\epsilon^2}{8\|\boldsymbol{\mu}\|^2}\right).$$
(A2)

Combining bounds (A1) and (A2), we obtain a bound in terms of r,

$$\Pr\left(\sup_{\mathbf{\Delta}\in\mathcal{X}}|f(\mathbf{\Delta})|\leq\epsilon\right)\geq 1-\kappa_1r^{-d}-\kappa_2r^2,$$

where $\kappa_1 = 2(4l)^d \exp\left(-\frac{M\epsilon^2}{8\|\mu\|^2}\right)$, $\kappa_2 = 4\alpha_{\mu}^2\epsilon^{-2}$. We choose r such that $d\kappa_1 r^{-d-1} - 2\kappa_2 r = 0$ i.e., $r = \left(\frac{d\kappa_1}{2\kappa_2}\right)^{\frac{1}{d+2}}$, as did in (Sutherland and Schneider, 2015). Then we have a bound

$$\Pr\left(\sup_{\boldsymbol{\Delta}\in\mathcal{X}_{\cdot}}|f(\boldsymbol{\Delta})|>\epsilon\right) \leq \left(\left(\frac{d}{2}\right)^{\frac{-d}{d+2}} + \left(\frac{d}{2}\right)^{\frac{2}{d+2}}\right) \cdot 2^{\frac{6d+2}{d+2}} \left(\frac{\alpha_{\mu}l}{\epsilon}\right)^{\frac{2d}{d+2}} \exp\left(\frac{-M\epsilon^2}{4(d+2)\|\mu\|^2}\right)$$
$$= \beta_d \left(\frac{\alpha_{\mu}l}{\epsilon}\right)^{\frac{2d}{d+2}} \exp\left(\frac{-\epsilon^2 M}{4(d+2)\|\mu\|^2}\right).$$

Thus, we can control the pointwise error no more than ϵ with probability at least $1 - \delta$ as long as $M \ge 4(d+2) \|\mu\|^2 \epsilon^{-2} \left(\log \frac{\beta_d}{\delta} + \frac{2d}{d+2} \log \frac{\alpha_{\mu}l}{\epsilon} \right)$. Sutherland and Schneider (2015) provide the maximum value $\beta_{64} = 66$ and asymptotic values $\lim_{d\to\infty} \beta_d = 64$ and the exponent of the second factor can be loosened to 2 if $\alpha_{\mu}l \ge \epsilon$.

Appendix B Proof of the Acceptance-Rejection sampling algorithm works

Denote $F(\mathbf{t}) := f(\boldsymbol{\zeta} \leq \mathbf{t})$ and $G(\mathbf{t}) := g(\boldsymbol{\zeta} \leq \mathbf{t})$. Denote two events $A = \{\boldsymbol{\zeta} \leq \mathbf{t}\}$ and $B = \{U \leq \frac{f(\boldsymbol{\zeta})}{cg(\boldsymbol{\zeta})}\}$. Then, $F/\|f\|$ and $G/\|g\|$ are two probability measures. Suppose a r.v. $\boldsymbol{\zeta}$ is sampled from a distribution $G/\|g\|$ and a r.v. U is sampled from a uniform distribution $\mathcal{U}[0, 1]$.

We need to prove $\Pr(A|B) = F/||f||$. To this end, we utilize the Bayes' theorem, i.e., $\Pr(A|B) = \Pr(B|A) \cdot \Pr(A)/\Pr(B)$.

Firstly, $\boldsymbol{\zeta}$ follows the distribution G/||g||, then $\Pr(A) = \Pr(\boldsymbol{\zeta} \leq \boldsymbol{t}) = G(\boldsymbol{t})/||g||$. Secondly, the probability $\Pr(B)$ is given as follows,

$$\begin{split} \Pr(B) &= \int_{\mathbb{R}^d} \Pr\left(U \leq \frac{f(\boldsymbol{\zeta})}{cg(\boldsymbol{\zeta})} | \boldsymbol{\zeta} = \boldsymbol{t})\right) \cdot \Pr(\boldsymbol{\zeta} = \boldsymbol{t}) \mathrm{d}\boldsymbol{t} \\ &= \int_{\mathbb{R}^d} \frac{f(\boldsymbol{t})}{cg(\boldsymbol{t})} \cdot \frac{g(\boldsymbol{t})}{\|g\|} \mathrm{d}\boldsymbol{t} \\ &= \frac{\|f\|}{c\|g\|}. \end{split}$$

Thirdly, the probability $\Pr(B|A)$ can be derived by,

$$\begin{aligned} \Pr(B|A) &= \Pr\left(U \le \frac{f(\boldsymbol{\zeta})}{cg(\boldsymbol{\zeta})} | \boldsymbol{\zeta} \le \boldsymbol{t}\right) \\ &= \frac{\Pr\left(U \le \frac{f(\boldsymbol{\zeta})}{cg(\boldsymbol{\zeta})}, \boldsymbol{\zeta} \le \boldsymbol{t}\right)}{\Pr(\boldsymbol{\zeta} \le \boldsymbol{t})} \\ &= \frac{\|g\|}{G(\boldsymbol{t})} \int_{[-\infty]^d}^{\boldsymbol{t}} \Pr\left(U \le \frac{f(\boldsymbol{\zeta})}{cg(\boldsymbol{\zeta})} | \boldsymbol{\zeta} = \boldsymbol{w} \le \boldsymbol{t}\right) \cdot \frac{g(\boldsymbol{w})}{\|g\|} \mathrm{d}\boldsymbol{w} \\ &= \frac{\|g\|}{G(\boldsymbol{t})} \int_{[-\infty]^d}^{\boldsymbol{t}} \frac{f(\boldsymbol{w})}{cg(\boldsymbol{w})} \frac{g(\boldsymbol{w})}{\|g\|} \mathrm{d}\boldsymbol{w} \\ &= \frac{F(t)}{cG(t)}. \end{aligned}$$

Then, the probability $\Pr\left(\boldsymbol{\zeta} \leq \boldsymbol{t} | U \leq \frac{f(\boldsymbol{\zeta})}{cg(\boldsymbol{\zeta})}\right) = \Pr(A|B)$ can be calculated by the following equation.

$$\Pr\left(\boldsymbol{\zeta} \leq \boldsymbol{t} | U \leq \frac{f(\boldsymbol{\zeta})}{cg(\boldsymbol{\zeta})}\right) = \Pr(A|B)$$
$$= \frac{\Pr(B|A) \cdot \Pr(A)}{\Pr(B)}$$
$$= \frac{F(t)}{cG(t)} \cdot \frac{G(\boldsymbol{t})}{\|g\|} \cdot \frac{c\|g\|}{\|f\|}$$
$$= \frac{F(t)}{\|f\|},$$

which concludes the proof.

Declarations

- Funding This work was supported by National Natural Science Foundation of China (No. 61977046), Shanghai Municipal Science and Technology Major Project (2021SHZDZX0102).
- Competing interests The authors declare that they have no known competing financial interests or personal relationships that could have appeared to influence the work reported in this paper.
- Ethics approval Not applicable.
- Consent to participate Not applicable.
- Consent for publication Not applicable.
- Availability of data and materials Not applicable.
- Code availability Not applicable.
- Authors' contributions Not applicable.

References

- Athreya, K. B. and Lahiri, S. N. (2006). Measure theory and probability theory, volume 19. Springer.
- Bartolucci, F., De Vito, E., Rosasco, L., and Vigogna, S. (2021). Understanding neural networks with reproducing kernel banach spaces. arXiv preprint arXiv:2109.09710.
- Belkin, M., Hsu, D., Ma, S., and Mandal, S. (2019). Reconciling modern machine-learning practice and the classical bias-variance trade-off. *Proceedings of the National Academy of Sciences*, 116(32):15849–15854.
- Bochner, S. (2005). *Harmonic analysis and the theory of probability*. Courier Corporation.
- Chang, C.-C. and Lin, C.-J. (2011). Libsvm: a library for support vector machines. ACM transactions on intelligent systems and technology (TIST), 2(3):1–27.
- Cohn, D. L. (2013). Measure theory, volume 1. Springer.
- Cucker, F. and Smale, S. (2002). On the mathematical foundations of learning. Bulletin of the American Mathematical Society, 39(1):1–49.
- Drineas, P., Mahoney, M. W., and Cristianini, N. (2005). On the Nyström method for approximating a gram matrix for improved kernel-based learning. Journal of Machine Learning Research, 6:2153–2175.
- Drucker, H., Burges, C. J., Kaufman, L., Smola, A., Vapnik, V., et al. (1997). Support vector regression machines. Advances in Neural Information Processing Systems, 9:155–161.
- Dua, D. and Graff, C. (2017). UCI machine learning repository.
- Fan, R.-E., Chang, K.-W., Hsieh, C.-J., Wang, X.-R., and Lin, C.-J. (2008). Liblinear: A library for large linear classification. *Journal of Machine Learning Research*, 9:1871–1874.
- Fasshauer, G. E., Hickernell, F. J., and Ye, Q. (2015). Solving support vector machines in reproducing kernel banach spaces with positive definite functions. Applied and Computational Harmonic Analysis, 38(1):115–139.
- Girolami, M. (2002). Mercer kernel-based clustering in feature space. IEEE Transactions on Neural Networks, 13(3):780–784.

- Hinton, G. and Roweis, S. T. (2002). Stochastic neighbor embedding. In Advances in Neural Information Processing Systems, volume 15, pages 833– 840. Citeseer.
- Huang, B., Li, X., Song, Z., and Yang, X. (2021). FL-NTK: A neural tangent kernel-based framework for federated learning analysis. In *International Conference on Machine Learning*, pages 4423–4434. PMLR.
- Huang, X., Maier, A., Hornegger, J., and Suykens, J. A. K. (2017). Indefinite kernels in least squares support vector machines and principal component analysis. *Applied and Computational Harmonic Analysis*, 43(1):162–172.
- Lin, R. R., Zhang, H. Z., and Zhang, J. (2022). On reproducing kernel banach spaces: Generic definitions and unified framework of constructions. Acta Mathematica Sinica, English Series, pages 1–25.
- Liu, F., Huang, X., Chen, Y., and Suykens, J. A. K. (2021a). Fast learning in reproducing kernel krein spaces via signed measures. In *International Conference on Artificial Intelligence and Statistics*, pages 388–396. PMLR.
- Liu, F., Huang, X., Chen, Y., and Suykens, J. A. K. (2021b). Random features for kernel approximation: A survey on algorithms, theory, and beyond. *IEEE Transactions on Pattern Analysis and Machine Intelligence*, pages 1–1. doi:https://doi.org/10.1109/TPAMI.2021.3097011.
- Malach, E., Yehudai, G., Shalev-Schwartz, S., and Shamir, O. (2020). Proving the lottery ticket hypothesis: Pruning is all you need. In *International Conference on Machine Learning*, pages 6682–6691. PMLR.
- Mehrkanoon, S. and Suykens, J. A. K. (2018). Deep hybrid neural-kernel networks using random fourier features. *Neurocomputing*, 298:46–54.
- Pennington, J., Yu, F. X., and Kumar, S. (2015). Spherical random features for polynomial kernels. In *Proceedings of the 28th International Conference* on Neural Information Processing Systems-Volume 2, pages 1846–1854.
- Pinsky, M. A. (2008). Introduction to Fourier analysis and wavelets, volume 102. American Mathematical Soc.
- Rahimi, A. and Recht, B. (2007). Random features for large-scale kernel machines. In Proceedings of the 20th International Conference on Neural Information Processing Systems, pages 1177–1184.
- Rahimi, A. and Recht, B. (2008). Weighted sums of random kitchen sinks: replacing minimization with randomization in learning. In *Proceedings of the* 21st International Conference on Neural Information Processing Systems, pages 1313–1320.

- Schölkopf, B., Smola, A., and Müller, K.-R. (1997). Kernel principal component analysis. In International Conference on Artificial Neural Networks, pages 583–588. Springer.
- Schölkopf, B. and Smola, A. J. (2002). Learning with Kernels: Support Vector Machines, Regularization, Optimization, and Beyond. MIT press.
- Soman, K., Loganathan, R., and Ajay, V. (2009). Machine Learning with SVM and other Kernel Methods. PHI Learning Pvt. Ltd.
- Song, G., Zhang, H., and Hickernell, F. J. (2013). Reproducing kernel banach spaces with the l1 norm. Applied and Computational Harmonic Analysis, 34(1):96-116.
- Sutherland, D. J. and Schneider, J. (2015). On the error of random fourier features. In Proceedings of the Thirty-First Conference on Uncertainty in Artificial Intelligence, page 862–871. AUAI Press.
- Suykens, J. A. K. (2016). SVD revisited: A new variational principle, compatible feature maps and nonlinear extensions. Applied and Computational Harmonic Analysis, 40(3):600–609.
- Suykens, J. A. K., Van Gestel, T., De Brabanter, J., De Moor, B., and Vandewalle, J. (2002). Least Squares Support Vector Machines. World Scientific.
- Tang, J., Qu, M., and Mei, Q. (2015a). Pte: Predictive text embedding through large-scale heterogeneous text networks. In Proceedings of the 21th ACM SIGKDD International Conference on Knowledge Discovery and Data Mining, pages 1165–1174.
- Tang, J., Qu, M., Wang, M., Zhang, M., Yan, J., and Mei, Q. (2015b). Line: Large-scale information network embedding. In *Proceedings of the 24th International Conference on World Wide Web*, pages 1067–1077.
- Vapnik, V. (2013). The Nature of Statistical Learning Theory. Springer Science & Business Media.
- Vaswani, A., Shazeer, N., Parmar, N., Uszkoreit, J., Jones, L., Gomez, A. N., Kaiser, L., and Polosukhin, I. (2017). Attention is all you need. In *Proceedings of the 31st International Conference on Neural Information Processing* Systems, page 6000–6010. Curran Associates Inc.
- Suykens, J. A. K. (2017). Deep restricted kernel machines using conjugate feature duality. *Neural Computation*, 29(8):2123–2163.

- Williams, C. and Seeger, M. (2001). Using the Nyström method to speed up kernel machines. In Advances in Neural Information Processing Systems 13, pages 682–688. MIT Press.
- Wright, M. A. and Gonzalez, J. E. (2021). Transformers are deep infinite-dimensional non-mercer binary kernel machines. *arXiv preprint* arXiv:2106.01506.
- Zhang, H., Xu, Y., and Zhang, J. (2009). Reproducing kernel banach spaces for machine learning. *Journal of Machine Learning Research*, 10:2741–2775.