The Sigma-8 Tension is a Drag

Vivian Poulin,¹ José Luis Bernal,² Ely D. Kovetz,³ and Marc Kamionkowski²

¹Laboratoire Univers & Particules de Montpellier (LUPM),

CNRS & Université de Montpellier (UMR-5299),

Place Eugène Bataillon, F-34095 Montpellier Cedex 05, France

²William H. Miller III Department of Physics, Johns Hopkins University,

3400 North Charles Street, Baltimore, MD 21218 USA

³Physics Department, Ben-Gurion University of the Negev, Beersheba, Israel

Measurements of weak gravitational lensing at low redshifts ($z \lesssim 0.5 - 1$), quantified by the parameter S_8 , favor weaker matter clustering than that expected from the standard Λ CDM cosmological model with parameters determined by cosmic microwave background (CMB) measurements. However, the amplitude of matter clustering at higher redshifts, as probed by lensing of the CMB, is consistent with Λ CDM. In the literature, it has been found that the tension can be resolved by introducing a friction between dark matter and dark energy without altering the tightly constrained expansion history. Here we show that in order to get a low S_8 value consistent with the findings of cosmic shear under Λ CDM, cosmological measurements favor (at $\sim 3\sigma$, in this one parameter model) a non-zero drag leading to a suppression of low-redshift power right precisely around the transition from matter to dark-energy domination. Our results hint at a connection between the S_8 tension and the long-standing 'cosmic coincidence problem'. We suggest ways to further probe the scenario.

I. INTRODUCTION

The concordance cosmological model, Λ CDM, provides an excellent description of increasingly precise measurements of the expansion history of the Universe and fluctuations in the matter density from observations of the cosmic microwave background (CMB) and the galaxy distribution. However, the increasing precision of observations and analyses has revealed tensions between the values of different parameters among different observables and experiments (see e.g. Ref. [1] for a recent review).

Here we focus on the tension related with the amplitude of the matter clustering in the late Universe, parameterized with the combination $S_8 \equiv \sigma_8 (\Omega_{\rm m}/0.3)^{0.5}$, where σ_8 is the root mean square of the amplitude of matter perturbations smoothed over $8 h^{-1}$ Mpc, h is the Hubble constant in units of $100 \text{ km s}^{-1} \text{ Mpc}^{-1}$, and Ω_{m} is the matter density parameter today. Simply stated, the distribution of galaxies and matter in the late Universe (redshifts $z \leq 0.5-1$) as measured by low-redshift probes is smoother than expected from the evolution of the fluctuations observed in the CMB. These low-redshift probes include galaxy clustering¹ [2–6], galaxy weak lensing [7– 11], galaxy clusters [12], CMB lensing tomography [13– 16] and their combination and cross-correlations [17–20]; the derived values of S_8 systematically fall $\sim 2 - 3\sigma$ lower than the values obtained from the primary CMB anisotropies [21, 22] and from the power spectrum of CMB lensing alone [23, 24]² Furthermore, the deviation

of σ_8 as measured from CMB lensing tomography from the Λ CDM prediction grows as the redshift decreases [15].

There are two features in the measurements that highly restrict potential solutions to this tension. First, the expansion history of the Universe is tightly constrained to follow the predictions of Λ CDM [21, 25–28], so that background quantities such as $\Omega_{\rm m}$ cannot be modified to resolve the tension (see Refs. [29, 30] for an alternative view). Rather, a solution must decrease the clustering amplitude σ_8 [17, 31, 32]. Secondly, the auto power spectrum of the CMB lensing, the support kernel of which spans in redshift from today to recombination (with a very wide peak at $z \sim 1-2$), favors high values of S_8 , compatible with those from the primary CMB anisotropies. This is also supported by eBOSS quasars data at high redshift $z \sim 1.5$, that is statistically compatible with *Planck* [33, 34].

These findings indicate that any physics beyond Λ CDM that may reconcile these measurements must be limited to the perturbation level, leaving the background evolution untouched, and must be effective³ at $z \leq 1$. Coincidentally, this period corresponds to the epoch at which dark energy (DE) starts to dominate over dark matter (DM) in the total energy content of the universe. This raises the question of whether the appearance of a new phenomenon at low-z that leads to low- σ_8 measurement could be tied to the beginning of DE domination, in

¹ See Ref. [2] for a discussion about the role of prior volume effect on the result.

² Note that CMB lensing tomography involves the crosscorrelation of the CMB lensing and a low-redshift tracer of the large-scale structure, usually galaxy clustering. This cross corre-

lation in practice limits the support of the CMB lensing kernel to the redshift coverage of the galaxy sample employed.

³ Another avenue invokes modification restricted to small-scales $(k \gtrsim 0.1 h/Mpc)$ where current CMB data lose support, that may be active already at early-times, e.g. [35–37]. These models could be probed by Lyman-alpha data [38, 39] or more accurate CMB lensing measurements at small scales [40]. Finally, we mention that it has been suggested that bayonic effects may be responsible for the low- S_8 estimates in cosmic shear data [32, 41].

turn providing us with new insight on the famous "cosmic coincidence" problem (see e.g. Refs. [42–44]).

In the past, it has been shown that the σ_8 tension can be resolved by a drag force between DM and DE that becomes operational at low redshifts [45–52]. The drag slows the falling of DM into gravitational potential wells and thereby suppresses the growth of power. Here we show that in order to obtain a low S_8 value, the effect must occur only at low redshifts, precisely when DE becomes dynamically important. This requires, of course, for there to be a preferred frame for the DE, and thus that the equation-of-state parameter be $w \neq -1$. Otherwise, the model leaves the expansion history unchanged (and thus differs from ideas [53-57] on DE-DM interactions that affect the expansion history). Our work differs from prior works [45–52] (which provide microphysical models for the drag) in the articulation of the crucial role played by the CMB and galaxy weak lensing data, and in the use of powerful new data sets to constrain a minimal yet realistic model.

II. A COINCIDENCE OF TIME AND AMPLITUDE

A. model of DM and DE drag

We begin by introducing the phenomenological model, similar to Refs. [45, 49]. Working in Newtonian gauge, and following the notation of Ref. [58], we include the drag between DM and DE modifying the evolution equations for the velocity divergences θ as

$$\theta_{\rm DM}' = -\frac{a'}{a}\theta_{\rm DM} + k^2\psi + \Gamma_{\rm DMDE}(a)(\theta_{\rm DE} - \theta_{\rm DM}),$$

$$\theta_{\rm DE}' = -(1 - 3c_{s,\rm DE}^2)\frac{a'}{a}\theta_{\rm DE} + \frac{k^2c_{s,\rm DE}^2}{(1 + w_{\rm DE})}\delta_{\rm DE} + k^2\psi - \Gamma_{\rm DMDE}(a)R(\theta_{\rm DE} - \theta_{\rm DM}), \qquad (1)$$

where a is the scale factor, ψ is the gravitational potential, ' denotes a derivative with respect to conformal time, and $c_{s,\text{DE}} \equiv 1$ and w_{DE} are the DE sound speed and equation-of-state parameter. We parametrize $\Gamma_{\text{DMDE}}(a)$ and R as [45, 49]

$$\Gamma_{\rm DMDE}(a) = \frac{a\Gamma_{\rm DMDE}}{\bar{\rho}_{\rm DM}(a)}, \ R = \frac{\bar{\rho}_{\rm DM}(a)}{(1+w_{\rm DE})\bar{\rho}_{\rm DE}(a)}, \quad (2)$$

with $\bar{\rho}_i$ the mean proper energy densities of DM and DE. The scaling of the interaction rate follows from assuming a time-independent coupling constant between the 4-velocity of DM and DE at the level of the equation of motions [49]. To gain some insight on the impact of this interaction, we illustrate the effect of the drag term on the matter power spectrum in Fig. 1 (setting the parameters to the best-fit values extracted from our analyses with⁴ free w_{DE}). The drag between DM and DE suppresses the matter power spectrum on scales that are within the horizon once the interaction becomes sizable. The suppression with respect to Λ CDM grows with time.

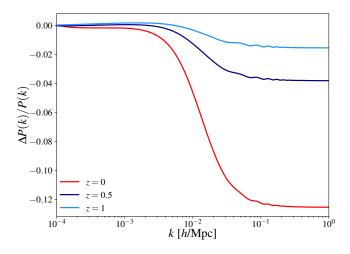


FIG. 1. Prediction for the power suppression in the best-fit wDMDE model to the full dataset including S_8 compared to Λ CDM, $(P(k)_{\text{DMDE}} - P(k)_{\Lambda \text{CDM}})/P(k)_{\Lambda \text{CDM}}$ at z = 0, 0.5, 1.

The most general setup involves a free DE equation of state parameter $w_{\rm DE}$, so $w_{\rm DE}$ and $\Gamma_{\rm DMDE}$ are the additional parameters of this model. However, type-Ia supernovae (SNeIa) and baryon acoustic oscillations (BAOs) constrain $w_{\rm DE} \simeq -1$ [21, 25, 34]. We therefore start by considering a fiducial scenario where we set $w_{\rm DE} = -0.98$ (i.e. satisfying current constraints), leaving $\Gamma_{\rm DMDE}$ as our only extra parameter with respect to ΛCDM . We will later show that leaving $w_{\rm DE}$ free only has a minor impact on our conclusions.

B. Analytical argument for a new coincidence

The drag rate in the evolution equation of $\theta'_{\rm DM}$ becomes non-negligible when $\Gamma_{\rm DMDE}(a)/\mathcal{H}(a) \sim 1$, with $\mathcal{H}(a) \equiv a'/a$. We re-express the ratio between these rates as [49]

$$\frac{\Gamma_{\rm DMDE}(a)}{\mathcal{H}} = \frac{\Gamma_{\rm DMDE}/(H_0\rho_c)}{E(a)\Omega_{\rm m}a^{-3}},\qquad(3)$$

where $\Omega_{\rm m} = \rho_{\rm m}/\rho_c$, with $\rho_c = (3H_0^2/8\pi G)$ the critical density, and $E(a) \equiv H(a)/H_0$. The amplitude of the drag rate $\Gamma_{\rm DMDE}$ is a priori unconstrained.

⁴ We find that the scales below which the suppression occurs are rather sensitive to the value of $w_{\rm DE}$ due to the divergence in the equation for the DE bulk velocity. However, the amplitude of the suppression, which is what matters most when computing S_8 , is largely unaffected by the exact value of $w_{\rm DE}$.

Yet, a remarkable implication of this equation, is that for $\Gamma_{\rm DMDE} \sim H_0 \rho_c$, the drag becomes effective for⁵ $E(a)\Omega_{\rm m}a^{-3} = (\sqrt{\Omega_{\rm m}a^{-3} + \Omega_{\rm DE}(a)})\Omega_{\rm m}a^{-3} \sim 1$, where $\Omega_{\rm DE}$ is the DE density parameter. Assuming $w_{\rm DE} \sim -1$ and $\Omega_{\rm DE} = 1 - \Omega_{\rm m} \sim 0.7$, this is fulfilled specifically around $a_{\Lambda} \sim (\Omega_{\rm DE}/\Omega_{\rm m})^{-1/3}$. In other words, for this simple scaling of the amplitude of the momentum drag rate, the interaction and the effects of DE become relevant around the same time, indicating that the cosmiccoincidence problem may be connected to the low values of S_8 measured at low-z. As shown below, current observations indeed favor values of $\Gamma_{\rm DMDE}$ falling in this range.

III. MONTE CARLO ANALYSIS

A. Analysis setup

To evaluate the success of the model under study, we perform a series of Markov-chain Monte Carlo (MCMC) runs, using the public code MontePython- $\vee 3^6$ [59, 60], which we interface with our modified version of CLASS⁷ [61, 62]. We use the Metropolis-Hasting algorithm assuming flat priors on $\{\omega_b, \omega_{cdm}, 100\theta_s, \log(10^{10}A_s), n_s, \tau_{reio}\} + \Gamma_{DMDE}$. To test the convergence of the MCMC chains, we use the Gelman-Rubin [63] criterion $|R - 1| \leq 0.01$. To postprocess the chains and plot figures we use GetDist [64].

We adopt the *Planck* collaboration convention in modeling free-streaming neutrinos as two massless species and one massive with $m_{\nu} = 0.06$ eV [65]. We do not include Halofit [66–68] to estimate the non-linear matter clustering (which is critical to model galaxy-galaxy weak lensing correlation functions), as the presence of the drag term could affect non-linear clustering. Accounting for the effects of the drag force on the non-linear matter power spectrum is beyond the scope of this paper; therefore, to minimize the impact of this limitation we consider (mostly) linear observables in our analysis.

We make use of the full *Planck* 2018 TT,TE,EE and lensing power spectra [21], BAO and $f\sigma_8$ (where f is the linear growth rate) measurements from BOSS DR12 & 16 at z = 0.38, 0.51, 0.68 [69–72], SDSS DR7 at z = 0.15 [73], and QSO measurements at z = 1.48[33, 74], as well as BAO-only measurements from 6dFGS at z = 0.106 [75] and Ly- α auto-correlation and crosscorrelation with QSO at z = 2.334 [76]. We also include uncalibrated luminosity distances to SNeIa from Pantheon+ in the range 0.01 < z < 2.3 [25]. We refer to this compilation of measurements as our fiducial

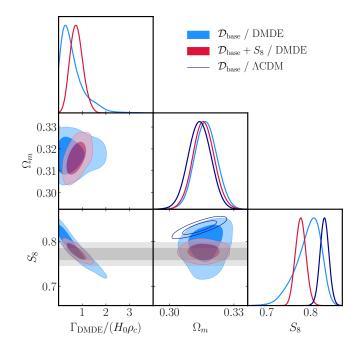


FIG. 2. 68% and 95% confidence level marginalized posterior distributions of the relevant cosmological parameters for Λ CDM (dark blue lines) and the model including the drag between DM and DE (filled contours), compared with the S_8 measurement from galaxy lensing (grey bands) averaged assuming two independent normal distributions.

data set, denoted as $\mathcal{D}_{\text{base}}$. We also consider cases including Gaussian priors on S_8 as measured by KiDS-1000x{2dFLenS+BOSS} ($S_8 = 0.766^{+0.02}_{-0.014}$) [17] and DES-Y3 ($S_8 = 0.776 \pm 0.017$) [16]. In future work, our results shall be confirmed including the modeling of the non-linear matter power spectrum to consider the full galaxy weak lensing measurements in the analysis.

B. Results with w fixed

The results of our analyses with $w_{\rm DE} = -0.98$ are shown in Fig. 2. We show 68% and 95% confidence level marginalized posterior distributions of the relevant parameters for Λ CDM and the model including the drag between DM and DE; other parameters are unchanged with respect to the standard results assuming Λ CDM. As expected, $\Gamma_{\rm DMDE}$ is very degenerate with σ_8 , which allows S_8 to reach values even lower than the measurements of low-*z* probes, while keeping $\Omega_{\rm m}$ effectively fixed: in particular, we find a marginalized constraint of $S_8 = 0.745^{+0.074}_{-0.045}$ at 68% confidence level for our fiducial data set.

In Table I, we show the mean and best-fit values of the parameters for each case, as well as the χ^2 statistics. While the results show no preference for the DM-DE drag force scenario with respect to Λ CDM for our fidu-

⁵ Here we approximate $\Omega_m \sim \Omega_{cdm}$ for simplicity, given that we are working at the order of magnitude level.

⁶ https://github.com/brinckmann/montepython_public

⁷ https://lesgourg.github.io/class_public/class.html

Model	ACDM	DMDE	DMDE w/ S_8	wDMDE	wDMDE w/ S_8
$\Gamma_{\rm DMDE}/(H_0\rho_c)$	-	< 1.5(0.0)	$0.75(0.73)^{+0.25}_{-0.29}$	< 2.06(0.01)	$0.82(1.11)^{+0.27}_{-0.36}$
$w_{\rm DE}$	-1	-0.98	-0.98	< -0.95(-0.9999)	< -0.95(-0.9999)
S_8	$0.831(0.831) \pm 0.011$	$0.796(0.830)^{+0.035}_{-0.018}$	$0.777(0.778)^{+0.012}_{-0.013}$	$0.794(0.829)^{+0.039}_{-0.017}$	$0.776(0.776)^{+0.012}_{-0.013}$
$\Omega_{ m m}$	$0.3139(0.3141) \pm 0.0055$	$0.3170(0.3170)^{+0.0051}_{-0.0056}$	$0.3161(0.3162)^{+0.0051}_{-0.0053}$	$0.3170(0.3145)^{+0.0056}_{-0.0062}$	$0.3160(0.3130)^{+0.0056}_{-0.0059}$
$\Delta \chi^2_{\rm min}({\rm DMDE}-\Lambda {\rm CDM})$		+0.5	-9.5	0	-11.5

TABLE I. Mean (best-fit) and \pm 68% confidence level uncertainties of the marginalized cosmological parameters for Λ CDM and DMDE (with $w_{\text{DE}} = -0.98$) using our fiducial data set, and including the prior on S_8 in the last column. The last row shows the χ^2 difference with respect to Λ CDM.

cial data set (both models present similar χ^2 values⁸), we find $\Delta \chi^2 = -9.5$ once we include the prior on S_8 ,⁹ with no statistically significant degradation in other likelihoods.¹⁰

C. Results with w free

We now turn to the case where $w_{\rm DE}$ is let free to vary, as in full generality it is also a free parameter of the model. As previously, we report in Table I the mean and best-fit values of the parameters $\{\Gamma_{\text{DMDE}}/(H_0\rho_c), w_{\text{DE}}, S_8, \Omega_{\text{m}}\}, \text{ as well as the } \chi^2 \text{ statis-}$ tics, with and without including the S_8 prior. As expected, data constrain $w_{\rm DE} < -0.95$ at 95% C.L. (in good agreement with the literature [21, 25]) but the ability of the model to resolve the S_8 tension is left unchanged. We compare the results further on Fig. 3, where we show the posterior distribution of the parameters of interest with and without letting $w_{\rm DE}$ free to vary. One can see that the impact of leaving $w_{\rm DE}$ free is minor given current strong constraints on deviations away from -1, and we find that the reconstructed value of Γ_{DMDE} (and S_8) is largely unaffected.

IV. DISCUSSION: IS THE σ_8 TENSION A COINCIDENCE?

Interestingly, irrespective of whether $w_{\rm DE}$ is kept fixed or varied, we find that $\Gamma_{\rm DMDE}$ must have values $\sim H_0\rho_c$ to reconcile S_8 from our fiducial data set with the results from galaxy lensing. As discussed above, this shows a potential connection between a low- S_8 value that is dynamically generated at low-z due to a DM-DE drag and the cosmic coincidence problem. Let us stress again that this coincidence is highly non-trivial because the free pa-

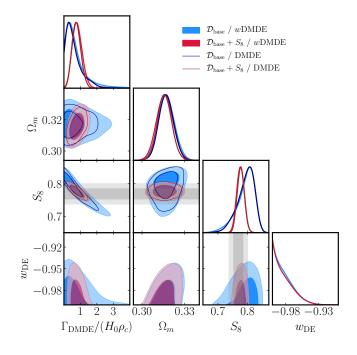


FIG. 3. Same as Fig. 2, but now comparing results of analyses with and without w_{DE} let free to vary.

rameter¹¹ of the model Γ_{DMDE} is responsible for setting both the amplitude of the suppression (i.e. whether we can achieve the σ_8 measured by weak lensing) and the time at which $\Gamma \sim H$ (i.e. when the interaction becomes relevant), and Γ_{DMDE} is not a priori constrained. We illustrate this in Fig. 4: if Γ_{DMDE} were much larger, the interaction would have modified the evolution of perturbations at higher redshifts, potentially causing tension with the large-scale CMB lensing power spectrum (and even the integrated Sachs-Wolfe effect). On the other hand, a much lower Γ_{DMDE} would leave S_8 unaffected because the interaction would not be relevant at any time. DM-DE drag occurring right at the onset of DE domination can therefore explain why the only data that are affected are those probing perturbations dynamics at z < 0.5, with the right amplitude of suppression, and not higher redshift ones which are left unaffected. Hence, this scenario

⁸ The +0.5 degradation is coming from setting $w_{\text{DMDE}} = -0.98$ in the DMDE case.

⁹ We find a similar $\Delta \chi^2$ for the case in which $w_{\rm DE}$ also varies.

¹⁰ Compared to analyses without the S_8 prior, we find increases in χ^2 of +1.9 for *Planck*TTTEEE+lowl data and +0.6 for BAO+ $f\sigma_8$ measurements from BOSS (which, since Ω_m does not vary, are due to small deviations in $f\sigma_8$), that are not statistically significant.

¹¹ We recall that we have shown background considerations enforce that $w_{\rm DE}$ does not play a role.

suggests that the transition to a DE-dominated epoch may have non-trivial implications for model building, potentially guiding future research, with some attempts already discussed in Refs. [45, 49, 52, 53].

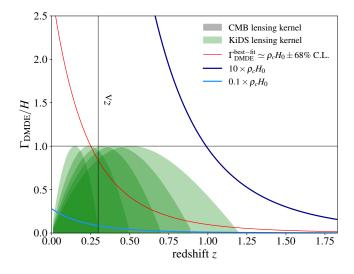


FIG. 4. Ratio of the interaction rate Γ_{DMDE} over the Hubble rate H(z). We also show the CMB and galaxy weak lensing kernel functions (given the five z-bins of KiDS [77]) in the background. We indicate the redshift at which DE dominates, $z_{\Lambda} \equiv (\Omega_{\Lambda}/\Omega_{\text{m}})^{1/3} - 1$.

Importantly, this model can be further tested with future higher-accuracy measurements. Forthcoming CMB and galaxy surveys may be able to discriminate between the models. Additionally, the redshift-dependent σ_8 deviation from the prediction of ΛCDM can also be probed with CMB lensing tomography and $f\sigma_8$ measurements. Forthcoming low-z clustering measurements, e.g. from the DESI bright galaxy sample [78], may detect the deviation in $f\sigma_8$ (see Fig. 5). Interestingly, the prediction for $f\sigma_8(z)$ is similar to that obtained in Ref. [79], in which authors studied a model where the growth index is left free to vary (and the background dynamics is identical to Λ CDM), showing that current data favor a deviation of the growth index from ΛCDM at 3.7σ . Similarly, improved cross-correlations between large-scale-structure surveys and CMB lensing will also weigh in on this.

Looking forward, there are additional observables in which the DM-DE drag would leave signatures that could be searched for to probe this scenario, if the effects are properly modeled. First, as mentioned above, this model shall be applied to the full set of measurements from galaxy lensing surveys, rather than just a prior on S_8 . This will require improved modeling of the DM-DE drag including non-linear clustering (see e.g. Refs. [47, 80]). Meanwhile, similarly to the case of selfinteracting DM [81], the friction between DM and DE would affect the intrinsic alignment of galaxies. Including the DM-DE drag in the formalism of intrinsic alignments (see e.g., Ref. [82]) would allow to use correlations of galaxy shapes to probe this model, distinguish-

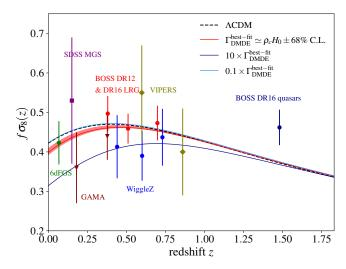


FIG. 5. Prediction for $f\sigma_8$ in the Λ CDM and DMDE models compared to a sample of data. Our analysis use 6dFGS, SDSS MGS, BOSS DR12 & 16 (LRG and quasars) data.

ing it from the effects of baryonic physics [83]. In addition, on larger scales, the suppression of the potential wells induced by the drag could lead to an interesting integrated Sachs-Wolfe signal (too small when considering the CMB TT power spectrum due to cosmic variance) but that could be picked-up when cross-correlating with CMB lensing or galaxy distributions. Finally, since baryons are unaffected by this interaction, it is expected that DM spirals down and collapses faster than baryons, leaving signatures like modified tidal streams, as well as potentially affecting probes of DM density profiles such as stellar-rotation velocities, and introducing a small velocity bias between DM and baryons that can be searched for in galaxy clustering measurements [84] and galaxy clusters [85]. Evaluating the scope of these searches and their sensitivity to the DM-DE drag provides very motivated targets for future studies. Let us also mention the possibility of extending the model to consider a drag between DE and baryons [86–88].

V. CONCLUSIONS

To conclude, we have explored a cosmological model that shows promise to resolve the tension in clustering between high-redshift and low-redshift probes. While further study is required, both modeling the non-linear effects in the matter power spectrum and using additional cosmological and astrophysical probes, we have bolstered the motivation for this model. We showed that the required values to reconcile high-redshift measurements with the S_8 values preferred by galaxy-lensing observations naturally set the moment in which the DM-DE interaction becomes effective to be around DM-DE equality. Hence, this model involves interesting phenomenology not only for the dark sector of the Universe but it may also imply that the last transition in the history of the Universe could have had non-trivial implications. We hope this work spurs interest in this family of solutions for the S_8 tension, both regarding model building and adding detail to the astrophysical and cosmological consequences of the friction to conclusively distinguish it from Λ CDM.

ACKNOWLEDGMENTS

We thank Marco Baldi, Dario Bettoni, David Figueruelo, Jose Beltran Jimenez, Antony Lewis, Matteo Lucca, Florencia A. Teppa Pannia and Sunny Vagnozzi for useful comments on the manuscript. The authors acknowledge

- Elcio Abdalla et al., "Cosmology intertwined: A review of the particle physics, astrophysics, and cosmology associated with the cosmological tensions and anomalies," JHEAp 34, 49–211 (2022), arXiv:2203.06142 [astro-ph.CO].
- [2] Théo Simon, Pierre Zhang, Vivian Poulin, and Tristan L. Smith, "On the consistency of effective field theory analyses of BOSS power spectrum," (2022), arXiv:2208.05929 [astro-ph.CO].
- [3] Oliver H. E. Philcox and Mikhail M. Ivanov, "BOSS DR12 full-shape cosmology: ACDM constraints from the large-scale galaxy power spectrum and bispectrum monopole," Phys. Rev. D 105, 043517 (2022), arXiv:2112.04515 [astro-ph.CO].
- [4] Pierre Zhang, Guido D'Amico, Leonardo Senatore, Cheng Zhao, and Yifu Cai, "BOSS Correlation Function analysis from the Effective Field Theory of Large-Scale Structure," JCAP 02, 036 (2022), arXiv:2110.07539 [astro-ph.CO].
- [5] Sihan Yuan, Lehman H. Garrison, Daniel J. Eisenstein, and Risa H. Wechsler, "Stringent $\sigma 8$ constraints from small-scale galaxy clustering using a hybrid MCMC + emulator framework," Mon. Not. Roy. Astron. Soc. **515**, 871–896 (2022), arXiv:2203.11963 [astro-ph.CO].
- [6] Zhongxu Zhai, Jeremy L. Tinker, Arka Banerjee, Joseph DeRose, Hong Guo, Yao-Yuan Mao, Sean McLaughlin, Kate Storey-Fisher, and Risa H. Wechsler, "The Aemulus Project V: Cosmological constraint from small-scale clustering of BOSS galaxies," (2022), arXiv:2203.08999 [astro-ph.CO].
- [7] Chiaki Hikage et al. (HSC), "Cosmology from cosmic shear power spectra with Subaru Hyper Suprime-Cam first-year data," Publ. Astron. Soc. Jap. 71, 43 (2019), arXiv:1809.09148 [astro-ph.CO].
- [8] T. M. C. Abbott et al. (DES), "Dark Energy Survey Year 3 Results: Cosmological Constraints from Galaxy Clustering and Weak Lensing," (2021), arXiv:2105.13549 [astro-ph.CO].
- [9] A. Amon <u>et al.</u> (DES), "Dark Energy Survey Year 3 results: Cosmology from cosmic shear and robustness to data calibration," Phys. Rev. D **105**, 023514 (2022), arXiv:2105.13543 [astro-ph.CO].

the use of computational resources from the Excellence Initiative of Aix-Marseille University (A*MIDEX) of the "Investissements d'Avenir" programme. This project has received support from the European Union's Horizon 2020 research and innovation program under the Marie Skodowska-Curie grant agreement No 860881-HIDDeN. This work has been partly supported by the CNRS-IN2P3 grant Dark21. This project has received funding from the European Research Council (ERC) under the European Union's HORIZON-ERC-2022 (Grant agreement No. 101076865). JLB was supported by the Allan C. and Dorothy H. Davis Fellowship. EDK was supported by a faculty fellowship from the Azrieli Foundation. MK was supported by NSF Grant No. 2112699 and the Simons Foundation.

- [10] L. F. Secco et al. (DES), "Dark Energy Survey Year 3 results: Cosmology from cosmic shear and robustness to modeling uncertainty," Phys. Rev. D 105, 023515 (2022), arXiv:2105.13544 [astro-ph.CO].
- [11] J. L. van den Busch et al., "KiDS-1000: cosmic shear with enhanced redshift calibration," (2022), arXiv:2204.02396 [astro-ph.CO].
- [12] P. A. R. Ade <u>et al.</u> (Planck), "Planck 2015 results. XXIV. Cosmology from Sunyaev-Zeldovich cluster counts," Astron. Astrophys. **594**, A24 (2016), arXiv:1502.01597 [astro-ph.CO].
- [13] Alex Krolewski, Simone Ferraro, and Martin White, "Cosmological constraints from unWISE and Planck CMB lensing tomography," JCAP 12, 028 (2021), arXiv:2105.03421 [astro-ph.CO].
- [14] Martin White <u>et al.</u>, "Cosmological constraints from the tomographic cross-correlation of DESI Luminous Red Galaxies and Planck CMB lensing," JCAP **02**, 007 (2022), arXiv:2111.09898 [astro-ph.CO].
- [15] Shi-Fan Chen, Martin White, Joseph DeRose, and Nickolas Kokron, "Cosmological analysis of three-dimensional BOSS galaxy clustering and Planck CMB lensing cross correlations via Lagrangian perturbation theory," JCAP 07, 041 (2022), arXiv:2204.10392 [astro-ph.CO].
- [16] T. M. C. Abbott <u>et al.</u> (DES, SPT), "Joint analysis of DES Year 3 data and CMB lensing from SPT and Planck III: Combined cosmological constraints," (2022), arXiv:2206.10824 [astro-ph.CO].
- [17] Catherine Heymans <u>et al.</u>, "KiDS-1000 Cosmology: Multi-probe weak gravitational lensing and spectroscopic galaxy clustering constraints," Astron. Astrophys. **646**, A140 (2021), arXiv:2007.15632 [astro-ph.CO].
- [18] S. Pandey <u>et al.</u> (DES), "Dark Energy Survey year 3 results: Constraints on cosmological parameters and galaxy-bias models from galaxy clustering and galaxygalaxy lensing using the redMaGiC sample," Phys. Rev. D **106**, 043520 (2022), arXiv:2105.13545 [astro-ph.CO].
- [19] Carlos García-García, Jaime Ruiz Zapatero, David Alonso, Emilio Bellini, Pedro G. Ferreira, Eva-Maria Mueller, Andrina Nicola, and Pilar Ruiz-Lapuente, "The growth of density perturbations in the last ~10 billion years from tomographic large-scale structure data," JCAP 10, 030 (2021), arXiv:2105.12108 [astro-ph.CO].

- [20] Emily P. Longley et al. (LSST Dark Energy Science), "A Unified Catalog-level Reanalysis of Stage-III Cosmic Shear Surveys," (2022), arXiv:2208.07179 [astro-ph.CO].
- [21] N. Aghanim <u>et al.</u> (Planck), "Planck 2018 results. VI. Cosmological parameters," Astron. Astrophys. **641**, A6 (2020), [Erratum: Astron.Astrophys. 652, C4 (2021)], arXiv:1807.06209 [astro-ph.CO].
- [22] Simone Aiola et al. (ACT), "The Atacama Cosmology Telescope: DR4 Maps and Cosmological Parameters," (2020), arXiv:2007.07288 [astro-ph.CO].
- [23] N. Aghanim <u>et al.</u> (Planck), "Planck 2018 results. VIII. Gravitational lensing," Astron. Astrophys. **641**, A8 (2020), arXiv:1807.06210 [astro-ph.CO].
- [24] W. L. K. Wu et al., "A Measurement of the Cosmic Microwave Background Lensing Potential and Power Spectrum from 500 deg² of SPTpol Temperature and Polarization Data," Astrophys. J. 884, 70 (2019), arXiv:1905.05777 [astro-ph.CO].
- [25] Dillon Brout et al., "The Pantheon+ Analysis: Cosmological Constraints," (2022), arXiv:2202.04077 [astroph.CO].
- [26] Jose Luis Bernal, Licia Verde, and Adam G. Riess, "The trouble with H_0 ," JCAP **1610**, 019 (2016), arXiv:1607.05617 [astro-ph.CO].
- [27] Vivian Poulin, Kimberly K. Boddy, Simeon Bird, and Marc Kamionkowski, "Implications of an extended dark energy cosmology with massive neutrinos for cosmological tensions," Phys. Rev. D97, 123504 (2018), arXiv:1803.02474 [astro-ph.CO].
- [28] José Luis Bernal, Licia Verde, Raul Jimenez, Marc Kamionkowski, David Valcin, and Benjamin D. Wandelt, "The trouble beyond H_0 and the new cosmic triangles," Phys. Rev. D **103**, 103533 (2021), arXiv:2102.05066 [astro-ph.CO].
- [29] Eoin Ó. Colgáin, M. M. Sheikh-Jabbari, Rance Solomon, Maria G. Dainotti, and Dejan Stojkovic, "Putting Flat ΛCDM In The (Redshift) Bin," (2022), arXiv:2206.11447 [astro-ph.CO].
- [30] Eoin Ó. Colgáin, M. M. Sheikh-Jabbari, Rance Solomon, Giada Bargiacchi, Salvatore Capozziello, Maria Giovanna Dainotti, and Dejan Stojkovic, "Revealing intrinsic flat ACDM biases with standardizable candles," Phys. Rev. D 106, L041301 (2022), arXiv:2203.10558 [astroph.CO].
- [31] Nils Schöneberg, Guillermo Franco Abellán, Andrea Pérez Sánchez, Samuel J. Witte, Vivian Poulin, and Julien Lesgourgues, "The H₀ Olympics: A fair ranking of proposed models," (2021), arXiv:2107.10291 [astroph.CO].
- [32] Alexandra Amon and George Efstathiou, "A non-linear solution to the S_8 tension?" (2022), arXiv:2206.11794 [astro-ph.CO].
- [33] Richard Neveux et al., "The completed SDSS-IV extended Baryon Oscillation Spectroscopic Survey: BAO and RSD measurements from the anisotropic power spectrum of the quasar sample between redshift 0.8 and 2.2," Mon. Not. Roy. Astron. Soc. 499, 210–229 (2020), arXiv:2007.08999 [astro-ph.CO].
- [34] Théo Simon, Pierre Zhang, and Vivian Poulin, "Cosmological inference from the EFTofLSS: the eBOSS QSO full-shape analysis," (2022), arXiv:2210.14931 [astroph.CO].

- [35] Melissa Joseph, Daniel Aloni, Martin Schmaltz, Eashwar N. Sivarajan, and Neal Weiner, "A Step in Understanding the S_8 Tension," (2022), arXiv:2207.03500 [astro-ph.CO].
- [36] Adam He, Mikhail M. Ivanov, Rui An, and Vera Gluscevic, "S₈ Tension in the Context of Dark Matter-Baryon Scattering," (2023), arXiv:2301.08260 [astro-ph.CO].
- [37] Keir K. Rogers, Renée Hložek, Alex Laguë, Mikhail M. Ivanov, Oliver H. E. Philcox, Giovanni Cabass, Kazuyuki Akitsu, and David J. E. Marsh, "Ultra-light axions and the S₈ tension: joint constraints from the cosmic microwave background and galaxy clustering," (2023), arXiv:2301.08361 [astro-ph.CO].
- [38] Eric Armengaud, Nathalie Palanque-Delabrouille, Christophe Yèche, David J. E. Marsh, and Julien Baur, "Constraining the mass of light bosonic dark matter using SDSS Lyman- α forest," Mon. Not. Roy. Astron. Soc. **471**, 4606–4614 (2017), arXiv:1703.09126 [astro-ph.CO].
- [39] Vid Iršič, Matteo Viel, Martin G. Haehnelt, James S. Bolton, and George D. Becker, "First constraints on fuzzy dark matter from Lyman-α forest data and hydrodynamical simulations," Phys. Rev. Lett. **119**, 031302 (2017), arXiv:1703.04683 [astro-ph.CO].
- [40] Renée Hlozek, David J. E. Marsh, and Daniel Grin, "Using the Full Power of the Cosmic Microwave Background to Probe Axion Dark Matter," Mon. Not. Roy. Astron. Soc. 476, 3063–3085 (2018), arXiv:1708.05681 [astro-ph.CO].
- [41] Giovanni Aricò, Raul E. Angulo, Matteo Zennaro, Sergio Contreras, Angela Chen, and Carlos Hernández-Monteagudo, "DES Y3 cosmic shear down to small scales: constraints on cosmology and baryons," (2023), arXiv:2303.05537 [astro-ph.CO].
- [42] Kim Griest, "Toward a possible solution to the cosmic coincidence problem," Phys. Rev. D66, 123501 (2002), arXiv:astro-ph/0202052 [astro-ph].
- [43] Scott Dodelson, Manoj Kaplinghat, and Ewan Stewart, "Solving the Coincidence Problem : Tracking Oscillating Energy," Phys. Rev. Lett. 85, 5276–5279 (2000), arXiv:astro-ph/0002360 [astro-ph].
- [44] Marc Kamionkowski, Josef Pradler, and Devin G. E. Walker, "Dark energy from the string axiverse," Phys. Rev. Lett. 113, 251302 (2014), arXiv:1409.0549 [hep-ph].
- [45] Fergus Simpson, "Scattering of dark matter and dark energy," Phys. Rev. D 82, 083505 (2010), arXiv:1007.1034 [astro-ph.CO].
- [46] C. Skordis, A. Pourtsidou, and E. J. Copeland, "Parametrized post-Friedmannian framework for interacting dark energy theories," Phys. Rev. D 91, 083537 (2015), arXiv:1502.07297 [astro-ph.CO].
- [47] Marco Baldi and Fergus Simpson, "Structure formation simulations with momentum exchange: alleviating tensions between high-redshift and low-redshift cosmological probes," Mon. Not. Roy. Astron. Soc. 465, 653–666 (2017), arXiv:1605.05623 [astro-ph.CO].
- [48] Suresh Kumar and Rafael C. Nunes, "Observational constraints on dark matter–dark energy scattering cross section," Eur. Phys. J. C 77, 734 (2017), arXiv:1709.02384 [astro-ph.CO].
- [49] Mahnaz Asghari, Jose Beltrán Jiménez, Shahram Khosravi, and David F. Mota, "On structure formation from a small-scales-interacting dark sector," JCAP 04, 042 (2019), arXiv:1902.05532 [astro-ph.CO].

- [50] Jose Beltrán Jiménez, Dario Bettoni, David Figueruelo, Florencia A. Teppa Pannia, and Shinji Tsujikawa, "Velocity-dependent interacting dark energy and dark matter with a Lagrangian description of perfect fluids," JCAP 03, 085 (2021), arXiv:2012.12204 [astro-ph.CO].
- [51] David Figueruelo et al., "J-PAS: Forecasts for dark matter - dark energy elastic couplings," JCAP 07, 022 (2021), arXiv:2103.01571 [astro-ph.CO].
- [52] Jose Beltrán Jiménez, Dario Bettoni, David Figueruelo, Florencia Anabella Teppa Pannia, and Shinji Tsujikawa, "Probing elastic interactions in the dark sector and the role of S8," Phys. Rev. D 104, 103503 (2021), arXiv:2106.11222 [astro-ph.CO].
- [53] B. Wang, E. Abdalla, F. Atrio-Barandela, and D. Pavon, "Dark Matter and Dark Energy Interactions: Theoretical Challenges, Cosmological Implications and Observational Signatures," Rept. Prog. Phys. 79, 096901 (2016), arXiv:1603.08299 [astro-ph.CO].
- [54] Eleonora Di Valentino, Alessandro Melchiorri, Olga Mena, and Sunny Vagnozzi, "Nonminimal dark sector physics and cosmological tensions," Phys. Rev. D 101, 063502 (2020), arXiv:1910.09853 [astro-ph.CO].
- [55] Matteo Lucca, "The role of CMB spectral distortions in the Hubble tension: a proof of principle," Phys. Lett. B 810, 135791 (2020), arXiv:2008.01115 [astro-ph.CO].
- [56] Matteo Lucca, "Dark energy-dark matter interactions as a solution to the S_8 tension," (2021), arXiv:2105.09249 [astro-ph.CO].
- [57] Rafael C. Nunes, Sunny Vagnozzi, Suresh Kumar, Eleonora Di Valentino, and Olga Mena, "New tests of dark sector interactions from the full-shape galaxy power spectrum," Phys. Rev. D 105, 123506 (2022), arXiv:2203.08093 [astro-ph.CO].
- [58] Chung-Pei Ma and Edmund Bertschinger, "Cosmological perturbation theory in the synchronous and conformal Newtonian gauges," Astrophys. J. 455, 7–25 (1995), arXiv:astro-ph/9506072.
- [59] Benjamin Audren, Julien Lesgourgues, Karim Benabed, and Simon Prunet, "Conservative Constraints on Early Cosmology: an illustration of the Monte Python cosmological parameter inference code," JCAP 1302, 001 (2013), arXiv:1210.7183 [astro-ph.CO].
- [60] Thejs Brinckmann and Julien Lesgourgues, "MontePython 3: boosted MCMC sampler and other features," (2018), arXiv:1804.07261 [astro-ph.CO].
- [61] Julien Lesgourgues, "The Cosmic Linear Anisotropy Solving System (CLASS) I: Overview," (2011), arXiv:1104.2932 [astro-ph.IM].
- [62] Diego Blas, Julien Lesgourgues, and Thomas Tram, "The Cosmic Linear Anisotropy Solving System (CLASS) II: Approximation schemes," JCAP 1107, 034 (2011), arXiv:1104.2933 [astro-ph.CO].
- [63] Andrew Gelman and Donald B. Rubin, "Inference from Iterative Simulation Using Multiple Sequences," Statist. Sci. 7, 457–472 (1992).
- [64] Antony Lewis, "GetDist: a Python package for analysing Monte Carlo samples," (2019), arXiv:1910.13970 [astroph.IM].
- [65] Peter Ade et al. (Simons Observatory), "The Simons Observatory: Science goals and forecasts," JCAP 02, 056 (2019), arXiv:1808.07445 [astro-ph.CO].
- [66] R. E. Smith, J. A. Peacock, A. Jenkins, S. D. M. White, C. S. Frenk, F. R. Pearce, P. A. Thomas, G. Efstathiou, and H. M. P. Couchmann (VIRGO Consortium), "Sta-

ble clustering, the halo model and nonlinear cosmological power spectra," Mon. Not. Roy. Astron. Soc. **341**, 1311 (2003), arXiv:astro-ph/0207664.

- [67] Ryuichi Takahashi, Masanori Sato, Takahiro Nishimichi, Atsushi Taruya, and Masamune Oguri, "Revising the Halofit Model for the Nonlinear Matter Power Spectrum," Astrophys. J. 761, 152 (2012), arXiv:1208.2701 [astro-ph.CO].
- [68] Alexander Mead, Samuel Brieden, Tilman Tröster, and Catherine Heymans, "HMcode-2020: Improved modelling of non-linear cosmological power spectra with baryonic feedback," (2020), 10.1093/mnras/stab082, arXiv:2009.01858 [astro-ph.CO].
- [69] Shadab Alam et al. (BOSS), "The clustering of galaxies in the completed SDSS-III Baryon Oscillation Spectroscopic Survey: cosmological analysis of the DR12 galaxy sample," Mon. Not. Roy. Astron. Soc. 470, 2617–2652 (2017), arXiv:1607.03155 [astro-ph.CO].
- [70] Julian E. Bautista et al., "The Completed SDSS-IV extended Baryon Oscillation Spectroscopic Survey: measurement of the BAO and growth rate of structure of the luminous red galaxy sample from the anisotropic correlation function between redshifts 0.6 and 1," Mon. Not. Roy. Astron. Soc. 500, 736–762 (2020), arXiv:2007.08993 [astro-ph.CO].
- [71] Hector Gil-Marin et al., "The Completed SDSS-IV extended Baryon Oscillation Spectroscopic Survey: measurement of the BAO and growth rate of structure of the luminous red galaxy sample from the anisotropic power spectrum between redshifts 0.6 and 1.0," Mon. Not. Roy. Astron. Soc. 498, 2492–2531 (2020), arXiv:2007.08994 [astro-ph.CO].
- [72] Shadab Alam et al. (eBOSS), "Completed SDSS-IV extended Baryon Oscillation Spectroscopic Survey: Cosmological implications from two decades of spectroscopic surveys at the Apache Point Observatory," Phys. Rev. D 103, 083533 (2021), arXiv:2007.08991 [astro-ph.CO].
- [73] Ashley J. Ross, Lado Samushia, Cullan Howlett, Will J. Percival, Angela Burden, and Marc Manera, "The clustering of the SDSS DR7 main Galaxy sample I. A 4 per cent distance measure at z = 0.15," Mon. Not. Roy. Astron. Soc. **449**, 835–847 (2015), arXiv:1409.3242 [astro-ph.CO].
- [74] Jiamin Hou et al., "The Completed SDSS-IV extended Baryon Oscillation Spectroscopic Survey: BAO and RSD measurements from anisotropic clustering analysis of the Quasar Sample in configuration space between redshift 0.8 and 2.2," Mon. Not. Roy. Astron. Soc. 500, 1201– 1221 (2020), arXiv:2007.08998 [astro-ph.CO].
- [75] Florian Beutler, Chris Blake, Matthew Colless, D. Heath Jones, Lister Staveley-Smith, Lachlan Campbell, Quentin Parker, Will Saunders, and Fred Watson, "The 6dF Galaxy Survey: Baryon Acoustic Oscillations and the Local Hubble Constant," Mon. Not. Roy. Astron. Soc. 416, 3017–3032 (2011), arXiv:1106.3366 [astro-ph.CO].
- [76] Helion du Mas des Bourboux <u>et al.</u>, "The Completed SDSS-IV Extended Baryon Oscillation Spectroscopic Survey: Baryon Acoustic Oscillations with Lyα Forests," Astrophys. J. **901**, 153 (2020), arXiv:2007.08995 [astroph.CO].
- [77] H. Hildebrandt et al., "KiDS-1000 catalogue: Redshift distributions and their calibration," Astron. Astrophys. 647, A124 (2021), arXiv:2007.15635 [astro-ph.CO].

- [78] Amir Aghamousa et al. (DESI), "The DESI Experiment Part I: Science, Targeting, and Survey Design," (2016), arXiv:1611.00036 [astro-ph.IM].
- [79] Nhat-Minh Nguyen, Dragan Huterer, and Yuewei Wen, "Evidence for suppression of structure growth in the concordance cosmological model," (2023), arXiv:2302.01331 [astro-ph.CO].
- [80] Marco Baldi and Fergus Simpson, "Simulating Momentum Exchange in the Dark Sector," Mon. Not. Roy. Astron. Soc. 449, 2239–2249 (2015), arXiv:1412.1080 [astroph.CO].
- [81] Sean Tulin and Hai-Bo Yu, "Dark Matter Selfinteractions and Small Scale Structure," Phys. Rept. 730, 1–57 (2018), arXiv:1705.02358 [hep-ph].
- [82] Zvonimir Vlah, Nora Elisa Chisari, and Fabian Schmidt, "An EFT description of galaxy intrinsic alignments," JCAP 01, 025 (2020), arXiv:1910.08085 [astro-ph.CO].
- [83] David Harvey, Nora Elisa Chisari, Andrew Robertson, and Ian G. McCarthy, "The impact of self-interacting dark matter on the intrinsic alignments of galaxies," Mon. Not. Roy. Astron. Soc. 506, 441–451 (2021), arXiv:2104.02093 [astro-ph.CO].

- [84] Vincent Desjacques, Donghui Jeong, and Fabian Schmidt, "Large-Scale Galaxy Bias," Phys. Rept. 733, 1–193 (2018), arXiv:1611.09787 [astro-ph.CO].
- [85] Dhayaa Anbajagane et al., "Galaxy velocity bias in cosmological simulations: towards per cent-level calibration," Mon. Not. Roy. Astron. Soc. 510, 2980–2997 (2022), arXiv:2110.01683 [astro-ph.CO].
- [86] Sunny Vagnozzi, Luca Visinelli, Olga Mena, and David F. Mota, "Do we have any hope of detecting scattering between dark energy and baryons through cosmology?" Mon. Not. Roy. Astron. Soc. 493, 1139–1152 (2020), arXiv:1911.12374 [gr-qc].
- [87] Jose Beltrán Jiménez, Dario Bettoni, David Figueruelo, and Florencia A. Teppa Pannia, "On cosmological signatures of baryons-dark energy elastic couplings," JCAP 08, 020 (2020), arXiv:2004.14661 [astro-ph.CO].
- [88] Fulvio Ferlito, Sunny Vagnozzi, David F. Mota, and Marco Baldi, "Cosmological direct detection of dark energy: Non-linear structure formation signatures of dark energy scattering with visible matter," Mon. Not. Roy. Astron. Soc. 512, 1885–1905 (2022), arXiv:2201.04528 [astro-ph.CO].