Resisting Deep Learning Models Against Adversarial Attack Transferability via Feature Randomization

Ehsan Nowroozi, Senior Member, IEEE, Mohammadreza Mohammadi, Member, IEEE, Pargol Golmohammadi, Member, IEEE, Yassine Mekdad, Member, IEEE, Mauro Conti, Fellow, IEEE, and A. Selcuk Uluagac, Senior Member, IEEE

Abstract—In the past decades, the rise of artificial intelligence has given us the capabilities to solve the most challenging problems in our day-to-day lives, such as cancer prediction and autonomous navigation. However, these applications might not be reliable if not secured against adversarial attacks. In addition, recent works demonstrated that some adversarial examples are transferable across different models. Therefore, it is crucial to avoid such transferability via robust models that resist adversarial manipulations.

In this paper, we propose a feature randomization-based approach that resists eight adversarial attacks targeting deep learning models in the testing phase. Our novel approach consists of changing the training strategy in the target network classifier and selecting random feature samples. We consider the attacker with a Limited-Knowledge and Semi-Knowledge conditions to undertake the most prevalent types of adversarial attacks. We evaluate the robustness of our approach using the well-known UNSW-NB15 datasets that include realistic and synthetic attacks. Afterward, we demonstrate that our strategy outperforms the existing state-of-the-art approach, such as the Most Powerful Attack, which consists of fine-tuning the network model against specific adversarial attacks. Finally, our experimental results show that our methodology can secure the target network and resists adversarial attack transferability by over 60%.

Index Terms—Adversarial attacks, adversarial machine learning, Machine and deep learning, Convolutional neural network, Adversarial learning, Network security, Cybersecurity.

I. INTRODUCTION

The recent studies on the vulnerabilities of machine and deep learning have attracted researcher's attention [1], [2]. This new field is known as *Adversarial Machine Learning* and has been widely investigated [3]–[5]. In particular, artificial neural networks that are frequently used in deep learning such as Convolutional Neural Networks (CNNs), including image classification, computer vision, network security [6], and natural language processing, has raised significant concerns about the vulnerability of these models to adversarial attacks. To that end, we distinguish two different attack strategies in machine

learning techniques: poisoning attacks and exploratory evasion attacks. In the poisoning attack, the adversary is aware of the training examples, and the attack is performed throughout the training process, while in the exploratory evasion attack, the adversary compromises the network during the testing phase.

1

To the best of our knowledge, most machine and deep learning techniques are intrinsically vulnerable to various types of adversarial attacks [7], [8]. Moreover, the adversary can transfer some of these attacks from one network (a.k.a, Source Network (SN)) to another one (a.k.a, Target Network (TN)). As a result, it is necessary to consider preventing this behavior since the transferability property between the networks presents a challenging security issue [9], [10]. Therefore, it is crucial to consider from a research point of view preventing such transferability, and thus by improving the TN's security against adversarial attacks.

In this paper, we are motivated to provide a new model to secure the TN and avoid adversarial transferability between the SN and the TN. More specifically, we demonstrate that our model can significantly improve TN's security. Our main contribution consists of strengthening the TN against exploratory evasion attacks. In particular, we modify the TN's classifier by considering a Feature Randomization (FR) strategy to extract random features from the SN's flatten layer. In our work, we experimentally demonstrate the transferability of eight adversarial attacks (with different parameters) from the SN to the TN. Then, we improve the TN's security via an FR technique by considering two adversarial settings: the case where the adversary has a Limited Knowledge (LK) about the TN, and the case where the adversary has a Semi Knowledge (SK) about the TN. Moreover, we show the performance of our strategy against the MPA approach. For the replication of our experiments, we made our implementation code publicly available [11].

Summary of Contributions. The major novelty and contributions of our work are summarized as follows:

- We propose a novel FR approach that improves the target network's security against eight adversarial attacks in both LK and SK conditions. We focus on evasion attacks in the testing phase that try to decrease the false positive rate, i.e., detecting attacked samples as pristine.
- We demonstrate that adversarial attacks may be transferred across the SN and the TN, emphasizing the importance of developing robust models against this property.

E. Nowroozi is with Bahçeşehir University, Faculty of Engineering and Natural Sciences, Computer Engineering Department, Istanbul, Turkey (Email: ehsan.nowroozi65@gmail.com, ehsan.nowroozi@eng.bau.edu.tr)

M. R. Mohammadi, P. GolMohammadi, and M. Conti are with the Department of Mathematics, Security & Privacy Research Group (SPRITZ), University of Padua, 35121, Padua, Italy.Email: {mohammadreza.mohammadi, pargol.golmohammadi}@studenti.unipd.it, conti@math.unipd.it

Y. Mekdad, and A. S. Uluagac are with the Cyber-Physical Systems Security Lab, Department of Electrical and Computer Engineering, Florida International University, Miami, FL, 33174. E-mail: {ymekdad, suluagac}@fiu.edu

Our results show that for both shallow/deep networks, most of the considered attacks have an Attack Success Rate (ASR) of more than 95%.

- We design and construct a Support Vector Machine (SVM) in the TN based on the FR strategy and test its robustness under different adversarial settings. By analyzing a wide range of random feature vectors, we find that the feature vectors of sizes 30,50, and 200 achieve a promising secure model.
- We evaluate the effectiveness of the FR strategy against different adversarial attacks, including the I-FGSM, the FGSM, the BIM, the PGD, the L-BFGS, the JSMA, the DeepFool, and the C&W attack. The experimental results of our study shows that the FR methodology is more efficient than the MPA approach, and can defeat adversarial transferability over 60%.

Organization. In Section II, we overview the foundation of adversarial attacks against machine and deep learning models. Then, we describe the considered datasets. We discuss the related works in Section III. Section IV presents the problem scope and threat model. In Section V, we describe our proposed approach to improve the security of the TN. In Section VI, we report our adversarial attacks with their corresponding attack parameters. We propose the defense mechanisms in Section VII, and Section VIII discusses the outcomes of our approach. Finally, we conclude the paper and present future work in Section IX.

II. BACKGROUND

In this section, we provide the background on adversarial attacks on deep learning-based models. Table I provides a list of the acronyms and abbreviations used in this study.

TABLE I ACRONYMS AND ABBREVIATIONS LIST.

Acronym	Description
CNN	Convolutional Neural Network
FR	Feature Randomization
LK	Limited Knowledge
SK	Semi Limited Knowledge
PK	Perfect Knowledge
SVM	Support Vector Machine
ML	Machine Learning
DL	Deep Learning
SN	Source Network
TN	Target Network
N_1, N_2	Shallow Network, Deep Network
ASR	Attack Success Rate
Max. dist	Maximum distortion
PSNR	Peak signal-to-noise ratio
L_1 dist	L_1 distance
I-FGSM	Iterative-Fast Gradient Sign Method
PGD	Projected Gradient Descent
JSMA	Jacobian Saliency Map Attack
BIM	Basic Iterative Method
C&W	Carlini & Wagner
L-BFGS	Limited-memory Broyden-Fletcher-Goldfarb-Shanno
FGSM	Fast Gradient Sign Method
MPA	Most Powerful Attacks
Lr	learning rate

According to the Deep Learning literature, the attacker can fool CNN-based models in three different settings: white-box, gray-box, and black-box attacks. For each of these settings, the adversary has information about the TN with different levels of knowledge. These settings are classified into three categories: Limited Knowledge (LK), Semi Knowledge (SK), and Perfect Knowledge (PK).

- *LK:* Commonly known as black-box attacks, and indeed regarded where the attacker cannot access the hyper model parameters, which is a more complex scenario in digital forensics; as a result, the attacker conducts multiple queries to obtain the internal details of the model.
- *SK*: In this scenario, the adversary has a partial information about the victim's network and performs his attacks under gray-box settings [12].
- *PK*: It occurs when an adversary has full knowledge of the forensic algorithm; hence, this scenario is referred to as a white-box setting and considered the ideal scenario for the adversary [13].

In our study, we launched eight adversarial attacks with different parameters in black-box settings without accessibility to the model, namely: The JSMA [1], the PGD [14], the L-BFGS [15], the I-FGSM [16], the FGSM [17], the DeepFool [18], the BIM [16], and the C&W attacks [19].

1) The I-FGSM attack: This attack can be described as the iterative method of the FGSM attack, which is a gradient method that relies on maximizing the loss function by adjusting the input data. Subject to an upper bound on the perturbation, the I-FGSM attack aims to make the classifier perform inadequately [17]. The I-FGSM attack is one of the most popular adversarial attacks designed to target deep neural networks, and which consequently leads to misclassify the data input. The FGSM attack highlights major issues with the potential unboundedness of the perturbed data S [17]. This issue can be addressed by the I-FGSM method. It constitutes a bound constraint on S, which uses an iterative linearization rather than the one-shot linearization in the FGSM attack [17]. For S, an input of the model with a ground label truth Z and θ parameters, the adversarial sample Adv_S of the FGSM attack is expressed as follows:

$$Adv_{S} = \alpha \times sign(\nabla_{S}I(\theta, S, Z)) + S.$$
(1)

I is the cross-entropy function, and α is the factor responsible for normalizing the attack strength. α is the variable that controls the perturbations and must be minimal to enable the adversarial attack. The iterative variant of the FGSM approach [16] has better perturbations than the FGSM strategy and may be considered as its extension. In particular, we iterate the FGSM method to the gradient sign with smaller variations. In the I-FGSM attack, and for $Adv_S^0 = S$, we compute the adversarial sample for each variation i + 1 as follows:

$$Adv_{S}^{i+1} = \alpha * sign(\nabla_{S}I(\theta, Adv_{S}^{i}, Z)) + Adv_{S}^{i}.$$
 (2)

We refer to the I-FGSM attack with the parameter $\alpha = 10$ as I-FGSM010.

2) The JSMA attack: Given the high number of perturbations caused by the I-FGSM attack, the authors in [1] proposed the JSMA attack to reduce such perturbations. As a result, the JSMA-based adversarial samples exhibit fewer perturbations than the I-FGSM attack and are significantly more difficult to detect for targeted misclassification. The JSMA attack is a gradient-based approach that utilizes adversarial saliency maps and a forward derivative method. For a model with *N*dimensional input *S*, the adversary approximates the Jacobian matrix of the classifier *F* learned during the training phase. The matrix has *M*-dimension and is expressed by:

$$J_F(S) = \frac{\partial F(S)}{\partial S} = \left[\frac{\partial F_j(S)}{\partial s_i}\right]_{i \in 1..M, j \in 1..N}.$$
(3)

Afterward, the adversary constructs the adversarial saliency maps using the forward derivative method. These maps determine the features that enable the perturbations for the intended output. Therefore, the adversary builds the space of adversarial samples. The adversarial saliency map U for a target class o is defined as follows:

$$U(S,o)[i] = \begin{cases} 0, if \frac{\partial F_o}{\partial s_i}(S) < 0 \text{ or } \sum_{j \neq o} \frac{\partial F_j}{\partial s_i}(S) > 0.\\ \frac{\partial F_o}{\partial s_i}(S) \left| \sum_{j \neq o} \frac{\partial F_j}{\partial s_i}(S) \right|, otherwise. \end{cases}$$
(4)

To summarize, JSMA approach relies on forwarding propagation to produce a saliency map for each iteration and indicates the data that emphasize the categorization. At a high value, for example, implies that altering the data can increase the possibility of misclassification. According to the map, the data are individually changed by a parameter θ (i.e., it defines the range where the data have changed). We refer to the JSMA attack with the parameter $\theta = 1$ as JSMA001.

3) The L-BFGS attack: It is a nonlinear gradient strategy that involves increasing the prediction error and optimizing the input data in order to generate adversarial examples [15]. The L-BFGS approach can be considered as a box-constrained optimization methodology for generating adversarial examples, with the same intention of minimizing perturbations for a sample input. Given a classifier F, a minimizer r, a target label l, and S as inputs, the L-BFGS attack is formally expressed as:

$$\min_{Adv_S} ||S - Adv_S||_2^2 \text{ subject to: } F(S+r) = l.$$
 (5)

However, the problem presented in Eq. 5 is highly non-linear and time consuming. The following equation is an approximate approach to solve the optimization problem based on the usage of box-constrained L-BFGS:

$$\min_{Adv_S} c. ||S - Adv_S||_2^2 - I(\theta, S, Z).$$
(6)

The above-mentioned estimation is used to determine the minimum positive scalar c that satisfies the minimizer r in the Eq. 5.

4) *The PGD attack:* This attack provides adversarial examples by employing local first-order over the TN [14]. It is an iterative and first-order attack that employs uniform random noise for the initialization. Differently from the I-

FGSM attack, the input X is updated for each variation i + 1 according to the following rule:

$$Adv_{S}^{i+1} = \Omega_{S+Q}(\alpha * sign(\nabla_{S}I(\theta, S, Z)) + Adv_{S}^{i}).$$
(7)

The projection operator Ω holds Adv_S^{i+1} within a range of perturbations Q. The PGD approach considers the L_{∞} distortion and looks for perturbations to strengthen $I(\theta, S, Z)$. We refer to the PGD attack with the parameter $\alpha = 5$ as PGD005.

5) **The DeepFool attack:** This adversarial attack aims to fool multiclass classifiers with minimal possible perturbations [18]. More specifically, the DeepFool attack approximates the decision space of the classifier in order to find the minimal perturbations. For a classifier, we formally express the minimal perturbation needed to produce an adversarial sample by:

$$\delta(S, F) = \min ||r||_2 \text{ subject to: } F(S+r) \neq F(S).$$
(8)

We refer to the robustness of *F* for the input *S* by δ and the minimal perturbation by *r*. The generated data by DeepFool contains the lowest possible amount of noise which is sufficient to fool the neural network model into classifying it as a sample of another class [20].

6) The Carlini & Wagner attack: The Carlini & Wagner (C&W) attack generates high-confidence adversarial examples by accessing the parameters and architecture of the network [19]. However, it has a high-cost generation of adversarial examples. The C&W attack methodology can be performed under three different attack scenarios that can be referred to as distance metrics: L_2 , L_0 , and L_∞ . In the L_2 attack, given a benign sample *s* and a chosen target class *t* different from the benign class of *s* ($t \neq C^*(x)$), the attacker's goal is to search for the value *w* minimizing the following expression:

$$\min_{w} ||\frac{1}{2}(\tanh(w) + 1) - x||_{2}^{2} + c.f(\frac{1}{2}(\tanh(w) + 1)).$$
(9)

Where c is an acceptable constant and f is a function defined as follows:

$$f(x') = max(max\{P(x')_i : i \neq t\} - P(x')_t, -T).$$
(10)

We state *P* as the outcome of all layers, excluding the softmax layer, and *T* as a parameter that may be used to control the degree of adversarial examples. The L_0 attack is the iterative version of the L_2 attack. It consists of computing the gradient of *f*, and evaluates the adversarial sample of the L_2 attack. In other words, for a solution δ returned from L_2 attack regarding a benign sample *s*, we compute its gradient *g* that is defined as follows:

$$g = \nabla f(s + \delta). \tag{11}$$

It is worth mentioning that the L_0 is more challenging than the L_2 attack. The L_{∞} attack relies on naively minimizing the following equation to generate adversarial examples:

$$\min_{c} c.f(s+\delta) + ||\delta||_{\infty}.$$
 (12)

In our work, we refer to the C&W attack with the strength parameter 0 and 100 by CW0 and CW100, respectively.

III. RELATED WORK

Several studies in the literature proposed adversarial attacks and countermeasures for deep learning-based networks [21]– [23]. In this section, we overview the prior works on countermeasures techniques in deep learning models that leverage the randomization strategy. Then, we outline the differences from existing works.

Recent works proposed adding randomization layers to improve the robustness of CNN-based models. In [24], the authors presented a two-layer defense-based neural network; the first layer is a random nullification layer that consists of randomly deleting some features from the input to minimize the adversarial perturbations, while the second layer is an auto-encoder-based reconstructor that rebuilds the input features and performs the classification tasks. The numerical results against the FGSM, BIM, JSMA, DeepFool, and C&W attacks show high robustness with an accuracy of up to 80%. Similarly, the authors in [25] proposed randomization at inference time technique to defeat iterative adversarial attacks. This technique adds two randomization layers at the beginning of the classification neural network. The first layer consists of a random resizing layer, which resizes the input samples randomly. The second layer performs random padding operations for the samples with zeros before its transformation to the CNN model. The experiments performed with such a randomization strategy demonstrate its robustness against the FGSM, the DeepFool, and the C&W attacks. However, additional computations are required by adding the random resizing and random padding layers.

Another approach is developed by Taran et al. [26], the authors employ a randomized diversifying mechanism to protect neural networks against various attacks in classification. Such a strategy is implemented in a multi-channel architecture and utilizes a shared secret key between the training and testing stages. The experimental results regarding the randomization diversification mechanism show the robustness against the C&W attack with different parameters.

The authors in [27] presented the Randomized Adversarial-Image Input Detection (RAID) for Neural Networks, which relies on building a secondary classifier capable of detecting malicious input based on neuron activation values. The number of monitoring neurons is randomly selected and labeled as activation fingerprints. The authors evaluated the effectiveness of RAID against six adversarial attacks: the PGD, the FGSM, the BIM, the DeepFool, the C&W, and the JSMA attack. The experimental results demonstrate a good detection accuracy of up to 90% for different attacks.

Differences from existing works. Different from existing studies, our approach improves the security of the TN and avoid the transferability property by considering eight adversarial attacks. Moreover, our feature randomization strategy relies on changing the TN's classifier into a Support Vector Machine. Consequently, we decrease the attacker's knowledge by changing the architecture of the target's network. In table II, we show the difference between our work and existing works.

IV. PROBLEM SCOPE AND THREAT MODEL

The transferability property is satisfied if the adversarial samples that compromises the SN can be used to fool the TN. In this case, we provide the assumptions regarding the attacker's capabilities. In what follows, we outline the scope of the problem addressed in this paper and the threat model.

A. Problem Scope

In computer networks, resisting adversarial sample attacks on a network traffic is challenging. Hence, extensive research efforts have been conducted to design secure and robust deep neural networks. In particular, prior works studied the capabilities of transferring adversarial samples from the SN to the TN. This property is known as *transferability*, and is depicted in Fig. 1. In this work, we focus on network traffic classification, adversarial sample attacks, and defense mechanisms.

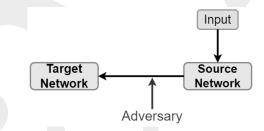


Fig. 1. Visual representation of the transferability property in Convolutional Neural Networks.

In [29], the authors demonstrated that most adversarial attacks could not be transferable between SN and TN, but only a few hold the transferability property. Therefore, in securityoriented applications that consider machine/deep learning models, it is crucial to implement strong defense mechanisms to avoid such transferability between the SN and the TN. In this line of research, TN's security can be improved using two approaches. The first approach consists of resisting the TN by fine-tuning it with the MPA. In contrast, the second approach relies on decreasing the attacker's knowledge of the TN (i.e., putting the attacker in the LK condition) through an FR strategy. In the first approach, we fine-tune the TN with eight adversarial attacks to get eight different tuned models. Then, we test the fine-tuned models against the I-FGSM, the FGSM, the JSMA, the BIM, the PGD, the L-BFGS, the DeepFool, and the C&W attacks. In the second approach, we select random features from the flattened layer of the CNN network to decrease the attacker's knowledge and feed them to the SVM to classify them.

B. Threat Model

In real-world applications, the attacker has a very limited knowledge to the TN (refer to as black-box setting). For this reason, we consider our experiments under black-box settings. In this case, with the limited capabilities of the adversary that cannot have access to the TN (e.g., parameters of the model, network architecture), we assume that the adversary has a LK

TABLE II DIFFERENCE BETWEEN OUR WORK AND EXISTING WORKS

Ref.	App Domain	Attacks	Datasets	Pros	Cons
[24]	Computer vision	FGSM, JSMA, BIM, Deepfool, and CW.	-MNIST -Fashion-MNIST	-Minimize the effect of adversaries for the trained network. -High robustness against adversaries and higher performance on normal samples.	-Low performance in CW which is close to 70%. -Low performance in black-box attacks on Fashion-MNIST dataset e.g. FGSM and BIM.
[25]	Computer vision	FGSM, Deepfool, and CW.	ImageNet	-adversarial examples rarely transfer for iterative attacks.- High accuracy on clean examples.	-Low performace for the networks Inception-v3 and ResNet-V2, i.e. random brightness, and brightness++.
[26]	Computer vision	CW	-MNIST -Fashion-MNIST -CIFAR-10	-Reduce back gradient propagation.	-Failed gradient sparse, and non-gradient based attacks.
[27]	Computer vision	PGD, FGSM, BIM, DeepFool, CW, and JSMA	-MNIST -CIFAR-10	-90% accuracy with the strongest attacks (CW, DF), and excellent detection versus weaker adversaries (i.e., PGD, BIM, and FGSM).	-Need to run the tool through its tests with additional threat models, wider neural networks, and diverse tasks like natural language processing.
Our work.	Computer networks.	I-FGSM, FGSM, BIM, PGD, L-BFGS, JSMA, DeepFool, and CW	-UNSW-NB15	-Improve a security in a computer networks domain in Lk and SK. -Avoid a transferability issue [28]. -considering different ML and DL models.	-Need to investigate: Attack transferabilily in poisioning attacks, and backdoor attacks.

and can potentially increase his access to the victim's network to get into an SK scenario. More specifically, the attacker builds the adversarial examples on the SN, which is trained using a different or similar dataset from the TN. Then, the adversary launch different adversarial attacks to fool the TN. In this study, we test and develop a generalized approach for black-box attacks against DL models that take advantage of adversarial example transferability.

V. METHODOLOGY

In this section, we introduce our novel method to improve TN's security by including a feature randomization strategy to mitigate dangerous adversarial attacks. In what follows, we describe the considered datsets, the learning models, their parameters, as well as the shallow (N1) and deep network (N2) architectures.

A. Proposed Approach

To decrease the adversary's knowledge, we propose an FR strategy by changing the TN's classifier into a Support Vector Machine (SVM), as depicted in Figure. 2. For the SN, we consider a Convolutional Neural Network (CNN), while for the target network, we consider the SVM classifier that receives random features from the flattened layer of the CNN. The flatten layer is a layer that is usually placed after convolutional layers and before dense layers or classification layers. The flattened layer receives multi-dimensional input and gives a single-dimensional vector as the output, which is the suitable data format to consider in classifiers like SVM and fully-connected networks. In the FR strategy, we flatten the output of the final layer of CNN in order to get a onedimensional output. Then, we utilize this output as input for the randomization procedure, and we specifies a random amount of it that will be given as input to the SVM for classification.

B. Network Architecture and Learning Models

Due to the wide usability of the networks proposed by Bayer et al. [30] and Barni et al. [31] for many applications such as

multimedia forensics, computer vision, cybersecurity, and, in particular, network security [10] [32], we believe that these networks are suitable for our investigations and consider them for constructing the shallow(N_1) and deep(N_2) network. To demonstrate the applicability of our approach on both N_1 and N_2 , all the processes have been done separately, and these two networks are not connected. In what follows, we describe the N_1 and N_2 respectively. It is worth mentioning that N_1 and N_2 are SN and should not be considered as a TN.

1) Shallow Network (N_1) : For the shallow network N_1 , we consider the architecture presented in [30]. It consists of 3 convolutional layers, namely constrained convolutional layers. This architecture can adaptively learn manipulation detection features directly from the data with high accuracy. Moreover, it outperforms existing image manipulation detection techniques [33], especially when considering real large-scale training datasets. Therefore, we can perfectly use this model as a forensic detector for different image manipulation.

2) **Deep Network** (N_2) : For the N_2 , we consider the architecture proposed in [31]. This network relies on eight convolutional layers and can be seen as a patch-based CNN. This network can detect contrast-adjusted images with a good performance in the presence of JPEG post-processing operations. Additionally, it achieves high accuracy under different Quality Factors (QFs).

3) **Description of the datasets**: In our study, we consider the UNSW-NB 15 [34] dataset generated by the IXIA Perfect-Storm application to generate a combination of realistic modern routine operations and synthetic existing attack characteristics. The raw network packets of this dataset are obtained via the tcpdump tool to capture 100 GB of the raw traffic (e.g., Pcap files). The eight kinds of attacks in this dataset include Backdoor attacks, traffic analysis, Fuzzers, DoS attacks, Generic traffic, Exploits, Reconnaissance, Worms, and Shellcode. The total of items is 2540044, which is divided into four CSV files and merged into one file.

In the preprocessing phase of the datasets, we initially have 48 features. Some of these features are not effective for analyzing the traffic in the process of the attacks (e.g.,

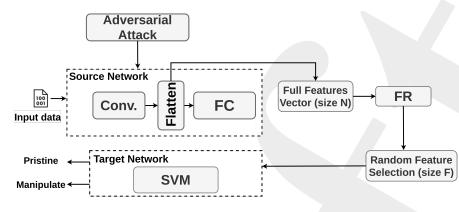


Fig. 2. Proposed approach to improve the TN's security

backdoor attacks, worm attacks). These features are the source port, source IP, destination port, destination IP, state, and protocol. After removing these features, we got 42 features. Then, we constructed matrices where the product of their rows and columns is equal to 42. In this case, the matrices have the size of 6×7 . Given the small size of these matrices that cannot be used for CNNs to distinguish between pristine and manipulated samples, we reshaped the size of these matrices from 6×7 to 64×64 . In our final dataset, we stored around 319.480 pristine images and 319480 manipulated images. Finally, we divide these samples into three categories: the training, validation, and testing samples.

4) Description of the Learning Models: For the learning models, i.e., N_1 and N_2 , we used in our experiments 447.266 training samples (223.633 for manipulation and 223633 for pristine), 127.786 validation samples (63.893 for manipulation and 63.893 for pristine), and 63.890 testing samples (31.945 for manipulation and 31.945 for pristine). In Table III, we provide a numerical description of the learning models on the SN. The training epochs are set to 20 for N_1 and 10 for N_2 , and we considered Adam optimizer with a learning rate (Lr) of 10^{-6} for N_1 and 10^{-4} for N_2 . We achieved a testing and validation accuracy of more than 95% for both networks.

 TABLE III

 Description of the Learning Models on the SN & TN

N_1	N_2
3	9
20	10
64	16
100	16
100	100
Adam, Lr=1e-06	Adam, Lr=1e-04
95.99%	96.42%
95.86%	96.42%
	3 20 64 100 100 Adam, Lr=1e-06 95.99%

VI. ADVERSARIAL ATTACKS

In this section, we report about the experiments regarding the adversarial attacks when N_1 and N_2 are considered as SN. Then, we present our experimental results for the N_1 and N_2 networks when they are considered as TN.

A. Attack Parameters

In general, we define two types of adversarial attacks against deep learning CNN models: targeted and untargeted attacks. The untargeted attacks enable the trained network to misclassify the input regardless of the output label. In contrast, the targeted attacks aim to deceive a deep learning model by encouraging the model to produce a specific target label for the adversarial sample. For a binary classification task (i.e, which is the case of our study), and since we consider two classes (pristine/manipulate), the targeted and untargeted attacks are similar [35]. Therefore, to apply the attacks on N_1 and N_2 , we perform eight adversarial attacks with different parameters. Each parameter has a different role for different attacks and can influence the performance of the attacks in terms of fooling the DL models. The considered attacks are the most popular adversarial attacks in deep learning: The I-FGSM, the FGSM, the BIM, the PGD, the L-BFGS, the JSMA, the DeepFool, and the C&W attack. To produce the attack samples, we selected 500 samples randomly from a malicious test dataset; it is obvious that if we select samples from the training dataset, we cannot fool the models, as the networks and models that have considered these data can detect them easily. Afterward, we applied the abovementioned adversarial attacks on the selected samples using the Toolbox library [36]. Then, we fed these samples to N_1 and N_2 in order to measure the success rate of each attack. We mention that the 500 selected samples are different for N_1 and N_2 , and were randomly selected.

6

B. Experimental Results

We consider several parameters during our experiments to evaluate our models. In particular, we compute the PSNR, L_1 distortion, maximum absolute distortion, and Attack Success Rate (ASR) averages for each of the eight considered adversarial attacks. We define ASR as m/n where m is the number of attacked samples that successfully fooled the model, and n is the number of all the attacked samples. Then, we report the results in Table IV and Table V for the N_1 and N_2 when considered as TN.

1) Experimental Results on the N_1 : In N_1 with test accuracy of 95.86%, we remark that the average PSNR is less than 46dB, and more than 80% of adversarial attacks succeeded with a high ASR. Given the number of convolutional layers in N_1 , the reported experimental results in Table IV are expected. This could be explained due to the inherent vulnerability of machine learning models.

TABLE IV ATTACK RESULTS ON THE N_1 WHEN CONSIDERED AS TN.

Attack Type	PSNR	L_1 dist	Max. dist	ASR
I-FGSM, $\varepsilon = 0.1$	36.4225	3.0011	6.0792	1.00
FGSM, $\varepsilon = 0.1$	9.4111	80.1985	143.4194	0.96
JSMA, $\theta = 0.01$	39.9512	0.6803	17.85	0.72
BIM, $\varepsilon = 0.01$	18.3842	30.0737	45.9516	0.97
LBFGS, $\varepsilon = 1e-5$	46.3229	0.7998	9.4893	0.99
DeepFool, default parameter	45.0145	0.897	11.8975	0.38
PGD, $\varepsilon = 0.05$, step size = 0.3,	18.4940	26.4033	39.6142	0.99
Binary search = true				
C&W, $conf = 0$	46.2162	0.7342	10.2935	0.96
C&W, conf = 100	45.2334	0.8051	11.4638	0.97

2) Experimental Results on the N_2 : In N_2 with test accuracy of 96.42%, we notice that the adversary can successfully fool the network, even when considering a high number of convolutional layers. The CNNs are generally vulnerable to adversarial attacks when considered as TN. However, these networks have high classification accuracy. The experimental results illustrated in Table V demonstrate that most of the eight adversarial attacks have an ASR of more than 90% and the transferability property is satisfied, i.e., the attacker can completely transfer the samples from the SN to the TN. Therefore, it is crucial to address this problem by providing suitable defense mechanisms that are efficient against well-known adversarial attacks.

TABLE V Attack Results on the N_2 when considered as TN.

Attack Type	PSNR	L_1 dist	Max. dist	ASR
I-FGSM, $\varepsilon = 0.1$	37.4549	2.6206	5.9534	1.00
FGSM, $\varepsilon = 0.1$	28.1658	23.1140	41.0907	0.69
JSMA, $\theta = 0.01$	54.2103	0.04465	13.3155	0.96
BIM, $\varepsilon = 0.01$	43.8285	1.8659	2.5848	0.99
LBFGS, $\varepsilon = 1e-5$	61.0327	0.0760	3.0495	1.00
DeepFool, default parameter	59.1931	0.1198	4.5238	0.58
PGD, $\varepsilon = 0.05$, step size = 0.3, Binary search = true	44.5092	2.0654	2.9510	0.98
C&W, conf = 0	61.3460	0.0460	4.6834	0.96
C&W, conf = 100	59.9532	0.0650	4.8708	1.00

VII. ADVERSARIAL DEFENSES

In this section, we present and evaluate two different adversarial defense methods to mitigate adversarial attacks to improve TN's security: the MPAs approach and the FR approach. The MPA approach is one of the adversarial defense mechanisms that researchers recently considered to provide security for ML models. It consists of resisting the networks by fine-tuning the models [37]. On the other hand, the FR approach aims to decrease the adversary's knowledge of the TN, and place the adversary in LK or SK by selecting various features for the classification task, i.e., selecting a random number of features from the whole feature space of the flattening layer. In what follows, we describe each of these methods.

A. Most Powerful Attacks (MPAs)

The rationale behind the MPA approach is to secure the TN by resisting it against the most powerful attacks (MPAs), i.e., the attacks that significantly reduce the model's accuracy. By leveraging MPA, with a high probability, we obtain a secure model against weaker attacks, thus, making the MPA approach efficient as it is not feasible to resist the detectors against all existing attacks [37]. The MPA approach consists of importing the attack samples into the training set that allows the decision margin to be refined. However, applying these new attacks to the detector is challenging. In [37], the authors proved that the choice of samples in the processing tools used for training is most effective in disabling the classifier's performance. As seen in Figure 3, the orange samples are pristine, the green samples are manipulated, and the solid line illustrates the decision margin before fine-tuning. The red dots show the attacks that models were fine-tuned based on them. After fine-tuning, we observe that the decision margin completely changed (dotted line) and began closer to the pristine data; this new decision margin provides an extremely challenging situation for an attacker to cross the line as finding a gap between pristine data and decision margin is quite difficult. On the other hand, the experimental results in [7] demonstrated that adding MPAs samples to the training set enables a good performance in the presence of a wider variety of attacks and processing. Although this strategy considers the SVM classifier and is already used for cybersecurity in Multimedia Forensics, we apply this approach in the context of computer networks and DL models. This is quite a novel use case of ML/DL models, which are usually considered due to their suitability and performance [32].

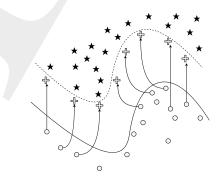


Fig. 3. Representation of the MPA approach for an adversary-aware classifier. The generation of adversarial samples (crosses) enables decreasing the region of the benign samples (stars), thus challenging the obfuscation of dot samples as the star ones.

In [7], [37], the authors demonstrate most ML models, particularly deep learning networks, are inherently vulnerable and fragile against adversarial attacks. These vulnerabilities are critical in security-oriented applications given their negative impact on the performance of the models. In the MPA approach, we separately fine-tune N_1 and N_2 models with each

attack sample. As we have eight types of attacks, we obtain eight new tuned models for each of N_1 and N_2 . Then, we provide as input to each fine-tuned model the attack samples of other attacks to predict their labels (pristine or manipulated). Afterward, we gather and save the corresponding ASR. With this method, we can determine which fine-tuned model has more resistance against all the other attacks. For instance, consider the TN network N_1 fine-tuned by attack A_1 that is tested against attack A_2 and ASR is 10%, it can be said that the fine-tuned model with A_1 can detect 90% of A_2 attacks samples and can be fooled with 10% of them.

1) Experimental Results for the MPA Approach: We report the score results of the MPA approach for N_1 and N_2 models in Table VI and Table VII, respectively. Note that all the other scores of the MPA approach are equal to 1 except the reported results. For N_1 , the tested results of the tuned adversarial attacks achieve a high score value for the attacks: I-FGSM010, FGSM010, BIM100, L-BFGS, JSMA001, JSMA, DeepFool, CW0, and CW100. Regarding the fine-tuned PGD005 attack, we remark that the test results have low scores for most of the tested attacks. However, for the deep network N_2 , all the fine-tuned attacks have a high score value when tested against the eight adversarial attacks. According to the results, approximately all of the tuned models of the attacks were secure against other attacks; however, for verifying the MPA method, we need to apply the eight attacks on the fine-tuned models to verify if they can fool again the networks.

2) Security Level Evaluation for the MPA: After testing each of the tuned model with other adversarial attacks, we observe that all of the considered attacks achieve good results. However, by applying each attack again on the tuned networks, we remark that the adversary can perfectly fool the tuned networks. Therefore, we can confirm that the MPA approach is not efficient in securing N_1 and N_2 against adversarial attacks. Therefore, we consider in what follows another strategy based on the FR technique.

B. Features Randomization (FR)

In this approach, our goal is to provide a Limited-Knowledge condition for the attacker by selecting random features vectors of size (F < N), where F is the size of the random features vector and N is the size of the full features vector extracted from the SN flatten layer. Then, we give the TN the selected random features vector as input to perform the classification task (pristine or manipulate). This method satisfies the Limited-Knowledge setting as the attacker cannot guess the selected random features to perform adversarial attacks to fool the TN. Even when the whole feature set is examined (F = N), the detector differs from the classification architecture of the SN. In this case, as the SN and TN are similar, the attacker does not know the architecture of the TN. Moreover, the amount of attacker's information regarding the SN is smaller than in the MPA approach. To evaluate the FR approach with different random feature vectors, we consider different feature space sizes to identify which space size would provide higher security for the TN.

1) Experimental Results for the FR Approach: To implement the FR approach, we defined random feature space sizes by $F = \{5, 10, 30, 50, 200, 400, N\}$, where N represents the flatten layer's full features size of N_1 and N_2 , which are 1.728 and 3.200 respectively. In this study, we considered SVM as TN to train it with random feature vectors. For this purpose, we randomly selected 120.000 samples for training (60.000 for pristine and 60000 for manipulate), 10.000 samples for validation (5000 for pristine and 5.000 for manipulate), and 20.000 samples for testing (10.000 for pristine and 10.000 for manipulate). Given the computation cost challenges, we note that the SVM is not trained with all the 223.633 samples. Then, we fed the training, validation, and testing samples to SN and extracted full feature vectors of the samples from the flattened layer of the SN. Afterward, we selected random features vector from the full features vector 50 times for different sizes of F, i.e., at the end of this process, we had 50 different feature sets (training, validation, and test) for each $f \in F$. These feature sets are employed to train 50 SVMs for each $f \in F$.

To better illustrate the FR approach, we assume f = 10. To provide data for SVMs training, we consider 120.000 samples of training, 10.000 samples of validation, and 20.000 samples of the test that we feed to N_1 . Then, we extract the features of its flattened layer (full features vector). Afterward, as the full features vector size is 1728 for N_1 , we randomly select the features vector of size f = 10 from N = 1728 for each sample 50 different times, and which will be used to train 50 different SVMs. We repeat the same procedure for N_2 .

When considering the SVMs as TN, we employed Radial Basis Function (RBF) kernel [38] which has two hyperparameters *C* and γ to control the error of classification and to give curvature weight of the decision boundary, respectively. As the hyper-parameters should be set before training the model, for finding the best *C* and γ for each SVM, we performed a 5-fold cross-validation via grid search. Then, we used the found hyper-parameters to train the SVM models. Next, we evaluated the SVMs with the test set features that did not include attacked samples. We ran our experiments on a computer with an Intel(R) Core i7 - 10 and 11 generation CPU with 32 GB of RAM. In addition, we performed the training and testing processes of all the SVMs using the LiBSVM library package [39]. In Table. VIII, we report the average accuracies of 50 SVM models for each $f \in F$.

To test the performance of the trained SVMs against attacked samples, we followed the same approach for getting the features from SN's flatten layer, i.e., we gave each attack sample to SN and extracted the features from the flattening layer. Then, we randomly selected 50 different feature sets for each features vector of size $f \in F = \{5, 10, 30, 50, 200, 400, N\}$. We considered 500 samples for each attack, including I-FGSM010, FGSM010, BIM100, L-BFGS, JSMA001, JSMA, DeepFool, C&W0, and C&W100. For example, we assume f = 30 and select the FGSM010 attack. After applying the random feature selection procedure, we obtain 50 different feature vectors of size 500×30 for the FGSM010 attack that is ready to test the SVM models, i.e., to measure the ASR on TN.

TABLE VIScore Results based on MPAs for N_1 model.

N_1 MPAs Results		I-FGSM010	FGSM010	BIM100	PGD005	L-BFGS	JSMA001	DeepFool	CW50	CW100
Tested with	BIM100	0.99	0.99	0.99	0.99	0.98	0.99	0.99	0.98	0.97
Tested with	PGD005	0.00	0.90	0.89	0.98	0.00	0.00	0.01	0.004	0.004

TABLE VII SCORE RESULTS BASED ON MPAS FOR N_2 model

N ₂ MPAs Results	—	I-FGSM010	PGD005
Tuned with	FGSM010	0.99	1
-	BIM100	0.99	1
-	JSMA001	0.95	0.98
-	DeepFool	0.99	1
-	CW0	0.96	0.99
-	CW100	0.96	0.98

TABLE VIII AVERAGE PERCENTAGE ACCURACY OF SVMS IN THE ABSENCE OF ADVERSARIAL ATTACKS.

	5	10	30	50	200	400	N
N_1	95.14	95.91	96.02	96.01	96.01	96.01	96.01
N_2	93.75	95.83	95.90	96.13	96.13	96.18	96.18

To test the SVMs, we considered two methods with different knowledge levels for attackers: mis-match index testing and match index testing. In the mis-match index testing, the adversary has a Limited-Knowledge, while in the match index testing, the adversary has a Semi-Knowledge. In our study, we assume that the TN's model is secure if it can detect adversarial attacks with an accuracy of more than 60%.

Mis-match index testing: In this procedure, the attacker has an LK condition due to the absence of knowledge regarding the TN model, the parameters of the TN model, and the random indices used for classifying. The attacker knows only the feature size, i.e., $f \in F$. Therefore, we tested each SVM model with the 50 randomly selected feature vectors of each attack. Then, we summed the score of these SVMs. As we have 50 SVMs, we calculated their average scores. In Algorithm 1, we present the mis-match index testing algorithm. In a mis-match index testing scenario, we considered N_1 as SN, the SVMs as TN, and we trained the SVMs by the randomly selected features vector. In Table IX, we provide the numerical results of the mis-match index testing. According to the reported results, it can be clearly shown that we achieved good results for the random feature size of 30 and 50. Moreover, in the full feature size N = 1728, the adversary knows all the indexes, which is reasonable to obtain an insecure model. To that end, we state that using the random feature selection technique can increase the security model to some extent.

Similarly, we applied the mismatch index testing when considering N_2 as SN, and we report our numerical results in Table X. The results show that we obtain good results for the random feature size of 200. Additionally, in the full future case, the adversary knows all the indexes, which is reasonable to have an insecure model. Therefore, by using the random

Algorithm 1: Mis-match index testing for Features Randomization

Randoninzation
global feature_sizes = [5, 10, 30, 50, 200, 400]
global attack_names = [IFGSM10, BIM100, PGD005,
LBFGS, JSMA001, DeepFool, CW100, CW0, FGSM10]
for fs in feature_sizes do
for attack in attack_names do
$total_mean = 0$
for model_num in range(1,50) do
<i>svm</i> = load_svm_model(<i>model_num</i>)
$iter_score = 0$
for attack_feature_file in range(1,50) do
<i>file</i> = load_attack(<i>attack</i> , <i>attack_feature</i>)
accuracy = test_svm(svm, file)
<i>iter_score</i> = <i>accuracy</i> + <i>iter_score</i>
end
total_mean = total_mean + (iter_score / 50)
end
$final_mean = total_mean / 50$
/* The final mean is inserted in the
table */
end
end

TABLE IX PERCENTAGE OF MIS-MATCH INDEX RESULTS FOR N_1 model (results reported in %).

-	5	10	30	50	200	400	Ν
I-FGSM010	51.07	58.59	76.23	75.08	60.46	72.09	0
BIM100	45.34	51.54	61.18	64.01	57.67	68.51	0
PGD005	45.43	51.43	62.01	65.37	58.5	69.29	0
L-BGFS	50.78	58.37	76.24	75.40	60.30	72.15	0
JSMA001	50.51	57.88	75.47	74.63	60.45	72.00	0
DeepFool	49.56	56.74	72.54	72.66	60.14	71.42	0
CW100	50.82	58.34	75.98	75.18	60.31	72.11	0
CW0	50.76	58.31	76.05	75.29	60.31	72.11	0
FGSM010	51.07	58.59	76.23	75.08	60.46	72.09	0
		-				-	

feature selection, we can increase the security level of the TN to some extent.

TABLE X PERCENTAGE OF MIS-MATCH INDEX RESULTS FOR N_2 model (results reported in %).

-	5	10	30	50	200	400	N
I-FGSM010	11.60	19.43	32.53	37.19	70.03	54.08	0
BIM100	14.29	23.25	35.19	39.99	76.16	50.68	0.04
PGD005	14.86	23.83	35.44	40.03	75.31	56.37	0.05
L-BGFS	20.19	30.54	37.46	41.72	66.51	44.84	0.21
JSMA001	27.35	37.41	43.99	47.99	66.88	49.85	0.58
DeepFool	20.86	31.76	40.41	44.55	69.03	51.04	0.39
CW100	27.00	37.38	43.99	47.54	75.40	49.55	0.51
CW0	27.10	37.20	44.05	47.72	75.41	49.88	0.51
FGSM010	11.58	19.41	32.52	37.18	70.02	54.07	0

Match index testing: In this scenario, the attacker has an SK condition. In other words, the TN classifier and its parameters

are not available for the adversary. However, the information of selected indices and the features vectors size, i.e., $f \in F$, are accessible for the attacker. In this method, we tested each of the SVM models of feature size f with one random features vector of each attack with the same index instead of 50 random features vectors. In what follows, we provide the Algorithm 2 of match index testing.

Algorithm 2: Match index testing for Features Randomization

In Table XI and Table XII, we report the numerical results in the match index testing of N_1 and N_2 when considered as SN models and SVM as TN, respectively. According to the presented results, we can claim that if the adversary has an SK on the features, it will be challenging to fool the TN. In fact, for the match index testing of the N_1 , choosing the SVM between 200 and 400 will provide a security level of the TN by more than 60% for all the considered adversarial attacks. For N_2 , we notice that the SVM of size 200 enables a good security level for TN with more than 61% for all the adversarial attacks.

 TABLE XI

 PERCENTAGE OF MATCH INDEX RESULTS FOR N_1 MODEL (RESULTS REPORTED IN %).

-	5	10	30	50	200	400	N
I-FGSM010	66.10	58.02	73.30	71.58	60.08	69.12	0.00
BIM100	46.62	53.14	63.57	56.87	62.53	70.36	0.04
PGD005	45.36	53.34	63.96	57.96	63.66	70.71	0.05
L-BGFS	77.51	58.91	72.22	71.70	60.42	69.86	0.21
JSMA001	71.20	55.17	73.98	71.79	60.64	70.24	0.58
DeepFool	69.65	56.86	67.55	71.86	59.77	68.64	0.39
CW100	75.34	57.48	72.30	71.70	60.44	69.77	0.51
CW0	76.78	57.85	72.38	71.56	60.55	69.72	0.51
FGSM010	66.10	58.01	73.29	71.58	60.08	69.12	0.00

2) Security Level Evaluation for the FR approach: According to the reported results, we observe that the mismatch index case is more robust than the match index case. This could be explained by the fact that each model was tested with 50 files, which is more likely to be secure against different attacks feature. Therefore, the FR approach's experimental results demonstrate that the TN security level is improved compared to the MPAs approach.

TABLE XIIPERCENTAGE OF MATCH INDEX RESULTS FOR N_2 MODEL (RESULTS
REPORTED IN %).

-	5	10	30	50	200	400	N
I-FGSM010	15.51	22.97	40.86	38.54	63.43	53.35	0.00
BIM100	22.62	33.05	79.61	49.67	66.87	57.67	0.04
PGD005	23.70	34.80	50.31	50.20	67.51	57.80	0.05
L-BGFS	34.73	48.77	50.75	46.88	64.98	33.18	0.21
JSMA001	79.20	83.99	77.66	70.33	70.96	57.88	0.58
DeepFool	43.01	56.28	67.07	62.46	61.73	48.83	0.39
CW100	79.75	85.50	77.18	71.84	70.30	47.79	0.51
CW0	80.30	84.97	77.29	72.92	70.75	47.97	0.51
FGSM010	75.47	22.93	40.83	38.52	67.39	53.34	0.00

VIII. DISCUSSION

In this work, we applied two different defense strategies against eight adversarial attacks with different parameters under black-box settings, namely: The JSMA, the PGD attack, the L-BFGS attack, the I-FGSM attack, the FGSM attack, the DeepFool attack, the BIM attack, and the C&W attack (with the strength parameters 0 and 100). The first strategy is based on the MPA (i.e., the source and target network architectures are similar), while the second defense mechanism is based on the features randomization technique (i.e., the source and target network architectures are different).

Given that prior works demonstrated the robustness of the MPA approach against adversarial manipulations, notably in the category of the adversary-aware detector. We imported the MPA approach to our study to evaluate its performance using the fine-tuning technique in the field of network security. However, we found that such an approach is inefficient, and the TN model cannot resist the adversarial transferability. In this context, we proved that all the eight considered adversarial attacks were transferred from the SN to the TN.

To that end, we developed a novel strategy based on the feature randomization technique. In this case, we investigated the potential of utilizing FR to increase the resilience of DL models against adversarial cases by limiting the attack transferability. We applied our approach in a wide range of scenarios, demonstrating that the FR approach can significantly reduce the transferability of adversarial attacks, thereby enhancing the security of the DL models. Even though, in certain circumstances, we found that the mis-match in structure between the SN and the TN is sufficient to prevent adversarial transferability. Additionally, our investigations demonstrated that for the small size of random feature vectors, the complexity increases in the training data for the TN. This complexity could be explained by the high amount of random cases, which can decrease the adversary's awareness of training data. Therefore, the TN can resist more adversarial attacks and prevent attack transferability. Interestingly, we decreased the attacker's knowledge in the FR approach by changing the TN architecture and employing a TN model different from the SN model. Consequently, the attacker has limited awareness of the TN model and its parameters. For instance, we considered the SVM as TN, which had different architecture from SN models (N_1 and N_2). In this case, we decreased the adversary's knowledge of the LK condition. Therefore, the attacker must perform deep searches to determine TN's architecture and parameters. Moreover, we showed that the FR approach is efficient in the SK scenario, i.e., the attacker has information about the randomly selected indices for training the TN and their feature vector size. Accordingly, we analyzed the SK scenario through match index testing. Our numerical results demonstrated that the DL models are secure against attack transferability issues when the adversary is under SK condition. Furthermore, we evaluated the computational cost of the attacks for 500 samples with the trained networks. As shown in Table XIII, we remark that the computational cost of the C&W attack is significantly higher than other adversarial attacks in the SN and TN. Further, we also evaluated the runtime for training 50 SVM based on the features extracted from N_1 and N_2 in the FR approach. As depicted in Table XIV, the results show that the computational cost increases when the number of features increases

TABLE XIII COMPUTATIONAL COST OF THE ADVERSARIAL ATTACKS FOR 500 SAMPLES ON N_1 AND N_2 IN SECONDS

Attack Type	N_1	N_2
I-FGSM010	1500	500
FGSM010	500	500
JSMA001	5000	3600
BIM100	500	500
L-BFGS	9000	6000
DeepFool	500	500
PGD005	3000	1800
CW0	59000	45000
CW100	60000	47000

TABLE XIV Computational cost in seconds for training 50 SVM based on the features extracted from N_1 and N_2

Number of Features	N_1	N_2
5	8100	8100
10	18000	18000
30	45000	45000
50	48000	48000
200	189000	189000
400	468000	468000
Full features for one SVM	22800	12600

IX. CONCLUSION AND FUTURE WORK

Over the past decades, the increasing applications of machine and deep learning have triggered the need to consider its robustness against adversarial attacks. In this context, the adversary can craft malicious samples and transfer the adversarial attacks from the SN to the TN. To avoid the transferability property, it is crucial to improve the target network's security. In this paper, we investigated evasion attacks on ML/DL models applied in the testing phase. We leveraged the potential of utilizing the feature randomization technique to increase the resilience of DL models against adversarial samples, thus impeding attack transferability. Our experimental results in LK and SK conditions demonstrated that the FR approach could significantly reduce the transferability of adversarial attacks, thereby protecting the TNs from adversarial manipulations. We also showed that in some cases, the architectural difference between the SN and the TN is satisfactory to avoid adversarial transferability. Our future work will focus on poisoning attacks and their transferability. In particular, where an attacker may poison the training data by inserting precisely selected samples, ultimately threatening the entire learning process. The poisoning process can thus be viewed as malicious contamination of the training data. Further, we aim to design a defense mechanism against backdoors attacks against ML/DL models. These attacks hunt for high correlations in the training data without checking for causative variables.

References

- N. Papernot, P. McDaniel, S. Jha, M. Fredrikson, Z. B. Celik, and A. Swami, "The limitations of deep learning in adversarial settings," in 2016 IEEE European symposium on security and privacy (EuroS&P). IEEE, 2016, pp. 372–387.
- [2] H. Oz, F. Naseem, A. Aris, A. Acar, G. S. Tuncay, and A. S. Uluagac, "Poster: Feasibility of malware visualization techniques against adversarial machine learning attacks."
- [3] N. Akhtar and A. Mian, "Threat of Adversarial Attacks on Deep Learning in Computer Vision: A Survey," pp. 14410–14430, 2 2018.
- [4] D. Wang, R. Wang, L. Dong, D. Yan, X. Zhang, and Y. Gong, "Adversarial Examples Attack and Countermeasure for Speech Recognition System: A Survey," *Communications in Computer and Information Science*, vol. 1268 CCIS, pp. 443–468, 2020.
- [5] A. I. Newaz, N. I. Haque, A. K. Sikder, M. A. Rahman, and A. S. Uluagac, "Adversarial attacks to machine learning-based smart healthcare systems," in *GLOBECOM 2020-2020 IEEE Global Communications Conference*. IEEE, 2020, pp. 1–6.
- [6] F. N. Naseem, A. Aris, L. Babun, E. Tekiner, and A. S. Uluagac, "Minos: A lightweight real-time cryptojacking detection system."
- [7] E. Nowroozi, A. Dehghantanha, R. M. Parizi, and K.-K. R. Choo, "A survey of machine learning techniques in adversarial image forensics," *Computers & Security*, vol. 100, p. 102092, 2021.
- [8] E. Nowroozi, M. Mohammadi, M. Conti *et al.*, "An adversarial attack analysis on malicious advertisement url detection framework," *arXiv* preprint arXiv:2204.13172, 2022.
- [9] Y. Wang, J. Liu, and X. Chang, "Assessing Transferability of Adversarial Examples against Malware Detection Classifiers," ACM International Conference on Computing Frontiers 2019, CF 2019 - Proceedings, pp. 211–214, 2019.
- [10] M. Barni, K. Kallas, E. Nowroozi, and B. Tondi, "On the Transferability of Adversarial Examples against CNN-based Image Forensics," *ICASSP, IEEE International Conference on Acoustics, Speech and Signal Processing - Proceedings*, vol. 2019-May, pp. 8286–8290, 2019.
- [11] E. Nowroozi, "Feature randomization for improving the security of deep net in network security," https://github.com/ehsannowroozi/RDFS_SU, 2022.
- [12] Z. Zheng and P. Hong, "Robust Detection of Adversarial Attacks by Modeling the Intrinsic Properties of Deep Neural Networks," in *Advances in Neural Information Processing Systems*, S. Bengio, H. Wallach, H. Larochelle, K. Grauman, N. Cesa-Bianchi, and R. Garnett, Eds., vol. 31. Curran Associates, Inc., 2018.
- [13] J. Zhang and C. Li, "Adversarial examples: Opportunities and challenges," *IEEE transactions on neural networks and learning systems*, vol. 31, no. 7, pp. 2578–2593, 2019.
- [14] A. Madry, A. Makelov, L. Schmidt, D. Tsipras, and A. Vladu, "Towards deep learning models resistant to adversarial attacks," *arXiv preprint* arXiv:1706.06083, 2017.
- [15] C. Szegedy, W. Zaremba, I. Sutskever, J. Bruna, D. Erhan, I. Goodfellow, and R. Fergus, "Intriguing properties of neural networks," 2nd International Conference on Learning Representations, ICLR 2014 - Conference Track Proceedings, 2013.
- [16] A. Kurakin, I. Goodfellow, S. Bengio, and others, "Adversarial examples in the physical world," 2016.
- [17] I. J. Goodfellow, J. Shlens, and C. Szegedy, "Explaining and harnessing adversarial examples," arXiv preprint arXiv:1412.6572, 2014.

- [18] S. M. Moosavi-Dezfooli, A. Fawzi, and P. Frossard, "DeepFool: A Simple and Accurate Method to Fool Deep Neural Networks," *Proceedings of the IEEE Computer Society Conference on Computer Vision and Pattern Recognition*, vol. 2016-Decem, pp. 2574–2582, 2016.
- [19] N. Carlini and D. Wagner, "Towards evaluating the robustness of neural networks," in 2017 ieee symposium on security and privacy (sp). IEEE, 2017, pp. 39–57.
- [20] Y. Ding, G. Zhu, D. Chen, X. Qin, M. Cao, and Z. Qin, "Adversarial sample attack and defense method for encrypted traffic data," *IEEE Transactions on Intelligent Transportation Systems*, pp. 1–16, 2022.
- [21] C. Oh, A. Xompero, and A. Cavallaro, "Chapter 15 visual adversarial attacks and defenses," in *Advanced Methods and Deep Learning in Computer Vision*, ser. Computer Vision and Pattern Recognition, E. Davies and M. A. Turk, Eds. Academic Press, 2022, pp. 511–543.
- [22] Y. Guo, X. Han, Y. Zhang, W. Wang, and B. Wang, "Text adversarial attacks and defenses: Issues, taxonomy, and perspectives," *Security and Communication Networks*, vol. 2022, p. 6458488, 2022.
- [23] V. W. Anelli, Y. Deldjoo, T. DiNoia, and F. A. Merra, Adversarial Recommender Systems: Attack, Defense, and Advances. New York, NY: Springer US, 2022, pp. 335–379.
- [24] M. Ashrafiamiri, S. M. P. Dinakarrao, A. H. A. Zargari, M. Seo, F. Kurdahi, and H. Homayoun, "R2ad: Randomization and reconstructorbased adversarial defense for deep neural networks," in 2020 ACM/IEEE 2nd Workshop on Machine Learning for CAD (MLCAD). IEEE, 2020, pp. 21–26.
- [25] C. Xie, J. Wang, Z. Zhang, Z. Ren, and A. Yuille, "Mitigating adversarial effects through randomization," arXiv preprint arXiv:1711.01991, 2017.
- [26] O. Taran, S. Rezaeifar, T. Holotyak, and S. Voloshynovskiy, "Defending against adversarial attacks by randomized diversification," in *Proceed*ings of the IEEE/CVF Conference on Computer Vision and Pattern Recognition, 2019, pp. 11226–11233.
- [27] H. F. Eniser, M. Christakis, and V. Wüstholz, "Raid: Randomized adversarial-input detection for neural networks," *arXiv preprint* arXiv:2002.02776, 2020.
- [28] E. Nowroozi, Y. Mekdad, M. H. Berenjestanaki, M. Conti, and A. E. Fergougui, "Demystifying the transferability of adversarial attacks in computer networks," *IEEE Transactions on Network and Service Management*, 2022.
- [29] _____, "Demystifying the transferability of adversarial attacks in computer networks," *IEEE Transactions on Network and Service Management*, 2022.
- [30] B. Bayar and M. C. Stamm, "Constrained convolutional neural networks: A new approach towards general purpose image manipulation detection," *IEEE Transactions on Information Forensics and Security*, vol. 13, no. 11, pp. 2691–2706, 2018.
- [31] M. Barni, A. Costanzo, E. Nowroozi, and B. Tondi, "Cnn-based detection of generic contrast adjustment with JPEG post-processing," in *Proceedings - International Conference on Image Processing, ICIP.* IEEE Computer Society, 8 2018, pp. 3803–3807.
- [32] E. Nowroozi, Y. Mekdad, M. H. Berenjestanaki, M. Conti, and A. E. Fergougui, "Demystifying the transferability of adversarial attacks in computer networks," *IEEE Transactions on Network and Service Management*, 2022.
- [33] X. Qiu, H. Li, W. Luo, and J. Huang, "A universal image forensic strategy based on steganalytic model," in *Proceedings of the 2nd ACM* workshop on Information hiding and multimedia security, 2014, pp. 165– 170.
- [34] N. Moustafa and J. Slay, "Unsw-nb15: a comprehensive data set for network intrusion detection systems (unsw-nb15 network data set)," in 2015 Military Communications and Information Systems Conference (MilCIS), 2015, pp. 1–6.
- [35] E. Nowroozi, M. Barni, and B. Tondi, "Machine learning techniques for image forensics in adversarial setting," Ph.D. dissertation, 04 2020.
- [36] J. Rauber, W. Brendel, and M. Bethge, "Foolbox v0.8.0: {A} Python toolbox to benchmark the robustness of machine learning models," *CoRR*, vol. abs/1707.0, 2017.
- [37] M. Barni, E. Nowroozi, and B. Tondi, "Higher-order, adversary-aware, double JPEG-detection via selected training on attacked samples," in 25th European Signal Processing Conference, EUSIPCO 2017, vol. 2017-Janua, 2017, pp. 281–285.
- [38] P. Chudzian, "Radial basis function kernel optimization for pattern classification," in *Computer Recognition Systems 4*, R. Burduk, M. Kurzyński, M. Woźniak, and A. Żołnierek, Eds. Berlin, Heidelberg: Springer Berlin Heidelberg, 2011, pp. 99–108.
- [39] C.-C. Chang and C.-J. Lin, "Libsvm: A library for support vector machines," ACM Trans. Intell. Syst. Technol., vol. 2, no. 3, may 2011.



Ehsan Nowroozi is an Assistant Professor at Istanbul's Bahçeşchir University's Faculty of Engineering and Natural Sciences, Department of Computer Engineering. He is also affiliated with Padua and Siena Universities in Italy, and he collaborates as an external researcher with SPRITZ and the VIPP research group. In 2020, he received his Ph.D. from the University of Siena in Italy, and he successfully defended his Ph.D. Following his Ph.D., he worked as a postdoctoral fellow at Siena University's VIPP research group until 2021, then at Padua University's

SPRITZ research group until 2022, and finally at Sabanci University in Turkey as a postdoctoral fellow until 2022. His primary research interests are in the areas of security and privacy, namely the use of image processing techniques to multimedia authentication (multimedia forensics), network and internet security, and so on. His professional service and activity as a reviewer for IEEE TNSM, IEEE TIFS, IEEE TNNLS, EURASIP Journal on Information Security, and other journals. He is also a member of the IEEE Signal Processing Society and the IEEE Young Professionals.



Mohammadreza Mohammadi is a second-year Master student of ICT at University of Padua. He received the bachelor's degree in computer engineering(software-network) from Bu-Ali Sina University, Hamedan, Iran in 2019. His main research interest is in the area of Machine Learning, Cybersecurity, IoT and Computer Vision. In addition, he works on reserach contexts which are combination of Industrial IoT security and artificial intelligence, and Intrusion detection systems(IDS) and Healthcare systems and He is also a graduate

student member of IEEE institution.



Pargol Golmohammadi is a graduate student member of IEEE institution. She received the bachelor's degree in biomedical engineering(bioelectric) from Hamedan University of Technology, Hamedan, Iran in 2018. Now, She is a second-year Master student of ICT(life and health) at University of Padua. Her main research interest is in the area of Biometrics, IoT, E-Health Security and Machine Learning.



Yassine Mekdad received a Msc Degree in Cryptography and Information Security from Mohammed V University of Rabat, Morocco. He holds a guest researcher position with the SPRITZ research group at University of Padua, Italy. He is currently working as a Research Scholar at the Cyber-Physical Systems Security Lab (CSL) at Florida International University, Miami, FL, USA. His research interest principally cover security and privacy problems in the Internet of Things (IoT), Industrial Internet-of-Things (IIoT), and Cyber-physical systems (CPS).

Furthermore, he works on research problems at the intersection of the cybersecurity and networking fields with an emphasis on their practical and applied aspects.



Mauro Conti is Full Professor at the University of Padua, Italy. He is also affiliated with TU Delft and University of Washington, Seattle. He obtained his Ph.D. from Sapienza University of Rome, Italy, in 2009. After his Ph.D., he was a Post-Doc Researcher at Vrije Universiteit Amsterdam, The Netherlands. In 2011 he joined as Assistant Professor at the University of Padua, where he became Associate Professor in 2015, and Full Professor in 2018. He has been Visiting Researcher at GMU, UCLA, UCI, TU Darmstadt, UF, and FIU. He has been awarded

with a Marie Curie Fellowship (2012) by the European Commission, and with a Fellowship by the German DAAD (2013). His research is also funded by companies, including Cisco, Intel, and Huawei. His main research interest is in the area of Security and Privacy. In this area, he published more than 450 papers in topmost international peer-reviewed journals and conferences. He is Editor-in-Chief for IEEE Transactions on Information Forensics and Security, Area Editor-in-Chief for IEEE Communications Surveys & Tutorials, and has been Associate Editor for several journals, including IEEE Communications Surveys & Tutorials, IEEE Transactions on Dependable and Secure Computing, IEEE Transactions on Information Forensics and Security, and IEEE Transactions on Network and Service Management. He was Program Chair for TRUST 2015, ICISS 2016, WiSec 2017, ACNS 2020, CANS 2021, and General Chair for SecureComm 2012, SACMAT 2013, NSS 2021 and ACNS 2022. He is Fellow of the IEEE, Senior Member of the ACM, and Fellow of the Young Academy of Europe.



A. Selcuk Uluagac is an Eminent Scholar Chaired Associate Professor and the director of Cyber-Physical Systems Security Lab in the Department of Electrical and Computer Engineering at Florida International University, Miami, Florida, USA. Before FIU, he was a Senior Research Engineer at Georgia Institute of Technology and at Symantec. He holds a M.S. and Ph.D. from Georgia Tech and an M.S. from Carnegie Mellon University. He is expert on security and privacy topics with hundreds of scientific/creative works in practical and applied

aspects of these areas. He received US NSF CAREER Award (2015), US Air Force Office of Sponsored Research's Summer Faculty Fellowship (2015), and University of Padova's (Italy) Summer Faculty Fellowship (2016). His research in cybersecurity has been funded by numerous government agencies and industry. He has served on the program committees of top-tier security conferences such as IEEE Security & Privacy ("Oakland"), NDSS, Usenix Security, inter alia. He was the General Chair of ACM Conference on Security and Privacy in Wireless and Mobile Networks (ACM WiSec) in 2019. Currently, he serves on the editorial boards of IEEE Transactions on Mobile Computing, Elsevier Computer Networks Journal, and the IEEE Communications and Surveys and Tutorials (network security lead).