Talking Head from Speech Audio using a Pre-trained Image Generator

Mohammed M. Alghamdi University of Leeds Taif University scmmalg@leeds.ac.uk

> Andrew J. Bulpitt University of Leeds a.j.bulpitt@leeds.ac.uk

He Wang University of Leeds h.e.wang@leeds.ac.uk

David C. Hogg University of Leeds d.c.hogg@leeds.ac.uk




Figure 1: Given a single identity image and speech audio, our model generates high-resolution talking-head video of the identity lip-synced with the audio.

ABSTRACT

We propose a novel method for generating high-resolution videos of talking-heads from speech audio and a single 'identity' image. Our method is based on a convolutional neural network model that incorporates a pre-trained StyleGAN generator. We model each frame as a point in the latent space of StyleGAN so that a video corresponds to a trajectory through the latent space. Training the network is in two stages. The first stage is to model trajectories in the latent space conditioned on speech utterances. To do this, we use an existing encoder to invert the generator, mapping from

Permission to make digital or hard copies of all or part of this work for personal or classroom use is granted without fee provided that copies are not made or distributed for profit or commercial advantage and that copies bear this notice and the full citation on the first page. Copyrights for components of this work owned by others than the author(s) must be honored. Abstracting with credit is permitted. To copy otherwise, or republish, to post on servers or to redistribute to lists, requires prior specific permission and/or a fee. Request permissions from permissions@acm.org.

MM '22, October 10–14, 2022, Lisboa, Portugal

© 2022 Copyright held by the owner/author(s). Publication rights licensed to ACM. ACM ISBN 978-1-4503-9203-7/22/10...\$15.00 https://doi.org/10.1145/3503161.3548101 each video frame into the latent space. We train a recurrent neural network to map from speech utterances to displacements in the latent space of the image generator. These displacements are relative to the back-projection into the latent space of an identity image chosen from the individuals depicted in the training dataset. In the second stage, we improve the visual quality of the generated videos by tuning the image generator on a single image or a short video of any chosen identity. We evaluate our model on standard measures (PSNR, SSIM, FID and LMD) and show that it significantly outperforms recent state-of-the-art methods on one of two commonly used datasets and gives comparable performance on the other. Finally, we report on ablation experiments that validate the components of the model. The code and videos from experiments can be found at https://mohammedalghamdi.github.io/talking-heads-acm-mm/

CCS CONCEPTS

• Computing methodologies → Computer vision; Animation; Rendering; Image-based rendering.

KEYWORDS

talking head generation, video generation, audio-driven synthesis

ACM Reference Format:

Mohammed M. Alghamdi, He Wang, Andrew J. Bulpitt, and David C. Hogg. 2022. Talking Head from Speech Audio using a Pre-trained Image Generator. In *Proceedings of the 30th ACM International Conference on Multimedia (MM '22), October 10–14, 2022, Lisboa, Portugal.* ACM, New York, NY, USA, 9 pages. https://doi.org/10.1145/3503161.3548101

1 INTRODUCTION

Synthesising video of talking heads from speech audio has many potential applications, such as video conferencing, video animation production and virtual assistants. Although there has been considerable prior work on this task, the quality of generated videos is typically limited in terms of overall realism and resolution. In this paper, we propose an audio-driven model that synthesises high-resolution talking-head videos (1024 x 1024 in our experiments) from a single identity image.

Many previous models generate low-resolution video [31, 32] or cropped faces [3, 4]. Low resolution video is generally not suitable for deployment in many real world applications, such as a virtual assistant. A common approach has been to use intermediate features such as facial landmarks to map from audio to output video [3, 7, 41]. Another approach has been to edit an existing talkinghead video to blend in a new mouth region synthesised from audio [28, 29].

Recent advances in image synthesis have been successful at generating high-resolution images from noise [12–14]. Karras et al. [14] propose a style-based generator StyleGAN that synthesises high quality images that are largely indistinguishable from real ones. Some works have studied the latent space of StyleGAN [1, 9, 22, 24] and discovered meaningful semantics for manipulating images. Recent work has leveraged the richness of a pre-trained StyleGAN generator [15] to generate high-resolution videos from noise by decomposing (disentangling) the motion and content in the latent space [8, 26, 30]. Tian et al. [30] discover motion trajectories in the latent space to render high-resolution videos while image and motion generators are trained on different domain datasets.

Inspired by these advances, we propose a novel method for generating high-resolution videos conditioned on speech audio by constructing trajectories in the latent space of a pre-trained image generator [15]. Our framework uses a pre-trained image encoder [21] to find the latent code of a given identity image in the latent space of the generator. We then train a recurrent audio encoder along with a latent decoder to predict a sequence of latent displacements to the encoded identity image. In this stage, we show our approach can generate talking-head videos with accurate mouth movements conditioned on speech audio. To improve the visual quality of the generated videos further, we tune the generator on a single image or short video of a target subject using the PTI [22] method. We compare our approach with other state of the art approaches qualitatively and quantitatively using benchmark

measures: LMD, SSIM, PSNR and FID. We show that it achieves performance at least as good as the state of the art on two commonly used datasets.

Our principal contributions are:

- A method for generating high-resolution videos from speech audio by constructing motion trajectories in the latent space of a pre-trained image generator;
- A comparative evaluation, including a user study, demonstrating the performance of the method on both quantitative and qualitative criteria.

2 RELATED WORK

2.1 Audio-driven talking-head generation

Various methods have been proposed to generate videos of talking heads. Given audio, the task is to lip-sync the head to the audio. The audio may itself be generated automatically from text or be extracted from a video clip of someone speaking. Some of these methods are generic, and can generate videos of any identity given one or more images of that identity [3, 4, 20, 31, 32, 39–41]. However, they can only generate low-resolution videos. Other methods that generate high-resolution videos from speech audio [11, 17, 18, 27–29, 34, 36, 38] can only work on a single subject. These approaches require retraining the models for each new subject.

Chung et al. [4] propose a model to generate videos using multiple images of the target face and an audio speech sample. The model consists of an audio encoder and identity encoder that learn a joint embedding of the face and audio, and a decoder that generates a frame that best represents the audio sample for the target identity. Prajwal et al. [20] adopt a similar approach, except that a pretrained lip-sync discriminator, and a visual discriminator are used in addition to L_1 loss. Vougioukas et al. [31] expand the approach by training a recurrent-based decoder with a noise generator to model spontaneous facial expressions (e.g. blinks). Other models rely on 2D intermediate features (e.g. facial landmarks) to learn the mapping between audio input and video output [3, 7, 41]. Chen et al. propose a cascade approach that generates a talking face video given an image and audio. The method first transfers the given audio signal to facial landmarks and then generates video frames conditioned on the landmarks. Zhou et al. [41] adopt a similar approach that first disentangles the content and speaker information from the input audio. Then, these two components are mapped to content and speaker facial landmark spaces using a recurrent model on each.

Other methods rely on 3d intermediate features (e.g. through monocular reconstruction) to synthesise high-quality videos of a single subject. Some attempt to generate only the mouth region and blend it to a target video [17, 27–29]. Thies et al. [29] propose an approach that predicts the coefficients that drive a person-specific expression blendshape basis using audio features. A neural texture rendering network is then used to generate the mouth region. In addition, others modify the facial expressions, geometry or pose of a target video conditioned on the audio [11, 36]. In contrast, our

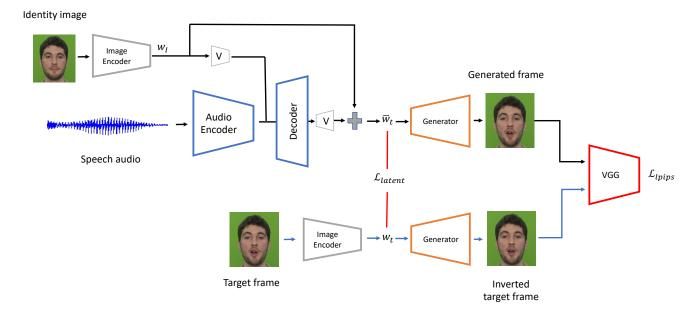


Figure 2: Overview of the model: Given an identity image and a speech audio, the aim is to synthesise a video of the identity lip-synced with the audio. We first find the corresponding latent code of the identity image using the image encoder E_I . We then encode the audio using the audio encoder E_A . Next, we embed the identity latent code using the PCA basis V. The decoder D then takes both the embedded identity latent vector and encoded audio to predict a displacement to the identity latent vector in the latent space of a pre-trained image generator G.

approach generates a full-frame video of a talking-head without editing a target video or relying on intermediate features.

2.2 Unconditional video generation using StyleGAN

Recently, there have been several works that use a pre-trained image generator (StyleGAN) to generate videos [8, 26, 30]. They all share the idea of discovering motion trajectories in the latent space of a StyleGAN generator without conditioning on any driving source. Tian et al. [30] propose a MOCOGAN-HD model that uses a motion generator to predict residual latent codes from an initial latent code sampled from the latent space of StyleGAN. The model is trained in the image space with a multi-scale video discriminator as well as contrastive image discriminator. Similarly, Fox et al. [8] reduce the training cost by training a Wasserstein GAN model in the latent space instead of image space. Although their model is trained on a single subject dataset, it can transfer the learned motion to a new subject using an offset trick. Skorokhodov et al. [26] modify the StyleGAN network to learn a continuous latent trajectory using a neural representation based approach. Our work differs from these methods by learning the motion trajectories in the latent space of StyleGAN conditioned on speech audio.

3 THE METHOD

Our method consists of four components: image encoder E_I , audio encoder E_A , latent decoder D and image generator G. Given an

identity image I and speech audio a, the goal is to synthesise a video of the identity lip-synced with the audio. We first partition the audio clip into a sequence of T fixed-duration audio segments $\{a_1, a_2, ..., a_T\}$. From this audio segment sequence, we target a video clip consisting of a sequence of T video frames $\{x_1, x_2, ..., x_T\}$. There is therefore a one-to-one correspondence between input audio segments and output video frames.

The inference pipeline is as follows. We take the identity image I and finds its latent code w_I in the latent space W^+ of the generator G using the image encoder E_I . Next, we encode an audio segment a_t using the audio encoder E_A and extract an audio embedding vector $e_t = E_A(a_t)$. We then feed in the identity latent code w_I and the audio vector e_t jointly to the latent decoder D to predict a latent displacement $d_t = D(w_I, e_t)$. We then calculate the displaced latent vector $\bar{w}_t = d_t + w_I$. Lastly, the image generator G takes the displaced latent vector \bar{w}_t and generates the corresponding video frame \bar{x}_t . An overview of the model can be seen in figure 2. In the following section, we describe each component in detail.

3.1 Architecture

3.1.1 Image generator. For our image generator G, we use the pre-trained StyleGAN [15] trained on the FFHQ dataset [14] to synthesise static images of faces. The StyleGAN architecture consists of mapping and synthesis networks. The mapping network is a non-linear 8-layer MLP which maps a latent code z sampled from a latent space Z to an intermediate space W^+ . The produced w controls the synthesis network through an adaptive instance




Figure 3: This figure illustrates how the image encoder E_I can encode a video (top row) into the latent space of Style-GAN W^+ while preserving its mouth movements and other facial expressions. Bottom row shows the inverted video.

normalization (AdaIN) operation after each convolutional layer. We use only the synthesis part as our image generator *G*.

- 3.1.2 Image encoder. We use pSp [21], an off-the-shelf pre-trained image encoder that inverts real images to the W^+ space of StyleGAN. The encoder was trained by embedding the FFHQ [14] dataset to a fixed StyleGAN generator. Critically, the encoder produces latent vectors that preserve the mouth expression on synthesis with StyleGAN. Figure 3 shows frames from a video that has been inverted into the latent space W^+ using the image encoder E and then re-generated using G.
- 3.1.3 Audio encoder. We represent each audio segment a_t using Mel-frequency cepstral coefficients (MFCC). The audio encoder E_A is a recurrent model that takes a sequence of audio segments $\{a_1, a_2, ..., a_T\}$ and produces a sequence of encoded audio segments $\{e_1, e_2, ..., e_T\}$. The encoder network E_A consists of multiple convolutional layers followed by three LSTM layers.
- 3.1.4 Latent decoder. The latent decoder D takes as input the identity latent vector w_I and an encoded audio segment e_t to predict a displacement d_t to the identity vector in the latent space W^+ . To reduce the high dimensionality of the latent space W^+ , we first conduct principal component analysis (PCA) on the FFHQ dataset [14] mapped into W^+ using the image decoder. We obtain a subspace from the components with the largest eigenvalues, giving a basis V. We project the identity latent w_I input into the subspace defined by V and concatenate it with the encoded audio segment e_t . This provides the input to the decoder. We map the decoder's output h_t from the subspace to W^+ to get the displacement vector d_t . Thus, we obtain \bar{w}_t as follows:

$$\bar{w_t} = w_I + d_t = w_I + h_t \cdot V, \ t = 1, 2, 3, \dots, T,$$
 (1)

3.2 Training

Our model is trained in two stages. In stage one, we are only interested in learning trajectories in the latent space W^+ conditioned on the speech audio. The model predicts latent displacements to the identity in the latent space of a fixed image generator. This disentangles the mouth motion and the image content. The motion trajectories are learned by training the model using a talking-head dataset. Although the model learns to generate accurate mouth

movements, the visual quality of the generated video exhibits some distortion (see section 4.5). The quality is determined by the pre-trained StyleGAN generator, which has been trained on images of people who are typically making a static pose. In stage two, we tune the generator G on a single image or short video of a target speaker.

3.2.1 Stage one. We train only the audio encoder E_A and latent decoder D while keeping the pre-trained image encoder E_I and the pre-trained image generator G fixed. For the loss function, we project the target frame x_t into the generator's latent space W^+ using the image encoder E_I . We then have the corresponding latent code $w_t = E_I(x_t)$ for t = 1, 2, ..., T. We calculate an L2 loss between each target latent code w_t and the predicted latent code \bar{w}_t . We define $\mathcal{L}_{\text{latent}}$ as follow:

$$\mathcal{L}_{\text{latent}} = \sum_{t=1}^{T} ||w_t - \bar{w}_t||_2 \tag{2}$$

In addition, we apply another loss in the image domain between the generated video $\bar{\mathbf{x}}$ and the target video \mathbf{x} . Since the pre-trained image generator has not seen the training data, applying the loss directly on the target video would affect the model's performance, enforcing it to focus on the facial appearance rather than mouth movements. For this, we invert the target video \mathbf{x} using the image encoder $\hat{x_t} = E_I(x_t)$. We calculate the perceptual loss [37] between the generated video $\{\bar{x_1}, \bar{x_2}, ..., \bar{x_T}\}$ and the inverted target video $\{\hat{x_1}, \hat{x_2}, ..., \hat{x_T}\}$ as follows:

$$\mathcal{L}_{\text{LPIPS}} = \sum_{t=1}^{T} ||\phi(\bar{x_t}) - \phi(G_I(E_I(x_t)))||_2$$
 (3)

where ϕ is based on the VGG neural network [25]. Thus, the overall loss for learning to predict latent displacements driven by audio is a weighted sum of the two losses:

$$\mathcal{L}_{\text{stage1}} = \lambda_{\text{latent}} \mathcal{L}_{\text{latent}} + \lambda_{\text{LPIPS}} \mathcal{L}_{\text{LPIPS}}$$
(4)

3.2.2 Stage two. One could tune both the image encoder E_I and the image generator G on the target speaker using an auto-encoder. However, this would transform the latent space W^+ and the learned model at stage one would consequently fail to generate correct mouth movements. To improve the visual quality of the generated video, we use the PTI method [22] to tune only the generator on a single image or video of a target speaker. In experiments, we implement stage two on short videos, and as a limiting case, on a single image.

Given a video \mathbf{x} of a speaker, we tune the image generator G on the video frames x_t . For this task, we use the pre-trained encoder E_I to encode the frames x_t to the latent space W^+ to get w_t . Given $\hat{x}_t = G(w_t; \theta^*)$, we tune the weights of the generator while keeping the encoder fixed. We use the same objective loss used in PTI [22]:

$$\mathcal{L}_{\text{stage2}} = \mathcal{L}_{\text{LPIPS}} + \mathcal{L}_{\text{L2}}$$
 (5)



Figure 4: Samples generated using our approach. The top row shows frames from a source video providing the audio used to drive the generation. The middle row shows the corresponding generated frames where the generator G is tuned on a single frame. The bottom row shows generated frames where the generator G is tuned on a 5-second video clip. These videos are included in the supplementary material.

where \mathcal{L}_{L2} is defined as :

$$\mathcal{L}_{L2} = \sum_{t=1}^{T} ||(x_t - \hat{x}_t)||_2$$
 (6)

After tuning the generator, we can generate videos of talkingheads using our inference pipeline with the components trained in both stages.

4 EXPERIMENTS

4.1 Datasets

We evaluate our approach using two widely used datasets for synthesizing talking-head videos: GRID [5] and TCD-TIMIT [10]. The GRID dataset has 33 speakers uttering 1000 short sentences each containing 6 words. The TCD-TIMIT has 59 speakers each uttering 100 sentences. We hold-out ten speakers from each dataset for testing and use the remaining for training. The videos are resampled to 25 fps. To align the video frames, we use the same face alignment method used in preprocessing the FFHQ dataset [14] for training the original StyleGAN [15]. The input to the audio encoder E_A is an audio segment of length 0.2 seconds which corresponds to a window of five frames. However, we choose only the middle frame as the the ground truth frame. The identity image is a randomly chosen frame out of this window. We represent the audio speech using MFCC values extracted from the raw values. Each audio segment is a window of size 12 x 28, where the columns represent MFCC features for each time step.

4.2 Implementation details

We perform our experiments using PyTorch [19]. For the image generator, we use an unofficial implementation of StyleGAN¹. For the pre-trained image encoder, we use the official implementation of p2p [21]. For training the audio encoder E_A and the decoder D in stage one, we use an Adam optimiser [16] with a learning rate of 0.0002. In Eqn. 4, we set $\lambda_{\text{latent}} = 250$ and $\lambda_{\text{LPIPS}} = 1$. We tune the

generator with a learning rate of 0.0003. The tuning process takes less than two minutes for a single identity image. All experiments use an NVIDIA V100 GPU with 32 GB of memory.

4.3 Results

In this section, we evaluate our model after tuning the generator. Figure 4 shows the quality of the generated videos from tuning the generator on a single frame (middle row) and on a short video (bottom row). The figure shows that tuning the generator on multiple frames has resulted in better visual quality. This can be seen in the mouth appearance highlighted in red.

To evaluate the quality of the generated videos, we use two common reconstruction measures: The peak signal-to-noise ratio (PSNR) and the structural similarity (SSIM) [35]. For these measures, a larger score is better. We use a landmarks distance metric (LMD) [2] to evaluate the synchronisation between the mouth movement and the speech audio. This metric computes the Euclidean distance between mouth landmarks of each generated frame and its corresponding true frame. It then averages the score on the number of frames and number of mouth landmark points. We also use a Fréchet Inception Distance (FID) to quantitatively evaluate generated videos. For LMD and FID measures, a lower score is better.

We compare our work against four state of the art models [3, 20, 31, 41] and use the official available codes of these models to generate the videos and compute the evaluation measures. Table 1 shows that our approach outperforms other state of the art models on the TCD-TIMIT dataset [10]. On the GRID dataset [5], the model achieves better scores on the PSNR and FID measures. Figure 5 shows the visual quality of generated videos by our model in comparison with other models. The highlighted frames show that our model generates photo-realistic videos largely indistinguishable from the ground truth.

Figure 6 shows a visual comparison of our model with others on a challenging mouth movement associated with the phoneme /p/ in the word "place". It can be seen that our model and Vougioukas et al. produce a closed-mouth shape (highlighted in green) in sync

 $^{^{1}}https://github.com/rosinality/stylegan 2-pytorch\\$



Figure 5: Qualitative comparisons. The videos are generated by the methods of Vougioukas et al. [31], Chen et al. [3], Zhou et al. [41], Prajwal et al. [20] and *Ours* on audio samples form TCDTIMIT (left) and GRID (right). It can be seen that our model synthesises a lip-movement that is closer to the ground truth than the other methods.

Table 1: We conducted quantitative comparisons in two benchmark datasets.

Method	TCD-TIMIT			GRID				
	PSNR↑	SSIM†	FID↓	LMD↓	PSNR↑	SSIM†	FID↓	LMD↓
Vougioukas, et al. [31]	17.24	0.60	16.05	3.42	16.72	0.62	13.58	3.08
Chen, et al. [3]	15.31	0.58	11.79	3.66	16.80	0.69	13.27	3.74
Zhou, et al. [41]	18.10	0.58	18.02	2.59	18.53	0.61	11.87	2.64
Prajwal, et al. [20]	18.26	0.64	15.24	2.19	17.83	0.69	11.11	2.05
Ours	20.55	0.65	8.11	2.18	20.33	0.65	5.30	2.18

with the ground truth while Prajwal et al. (highlighted in yellow) is out of sync with the ground truth. In addition, Chen et al. and Zhou et al. (highlighted in red) fail to produce the required mouth shape.

Table 2 shows the number of trainable parameters, inference time and output frame size for the five methods. We ran all experiments on a V100 Nvidia GPU and report the achieved frame rate (FPS) as a measure of inference time. The source videos are sampled at 25 FPS. We can see that the method of Vougioukas, et al. [31] and ours are faster than real-time. In addition, our method generates much higher resolution videos compared to others.

Table 2: Comparisons between our method and others in terms of number of parameters, inference time and output size.

Method	Number of parameters	Inference time	Output size
Vougioukas, et al. [31]	55.28 M	441 FPS	96x128
Chen et al. [3]	88.43 M	15.57 FPS	128x128
Zhou, et al. [41]	36.40 M	10.32 FPS	256x256
Prajwal, et al. [20]	36.30 M	16 FPS	256x256
Ours	29.68 M	35 FPS	1024x1024




Figure 6: Visual comparison of mouth-closure during bilabial events. The green highlighted areas show closed lip gestures generated by ours and Vougioukas et al in comparison with the ground truth. The yellow area shows out of sync mouth-closure generated by Prajwal et al. while the red area shows failure in producing a closed mouth for Chen et al. and Zhou et al. The video is included in the supplementary material.

4.4 User Study

We conducted a user study to compare our approach with related works using Amazon Mechanical Turk services. We evaluate both the audio-visual synchronisation and the visual quality of the state-of-the-art methods. We show participants a pair of videos: one generated by our method and the other generated by either Chen et al. [3] or Zhou et al. [41]. For each pair, we either ask which video looks more photo-realistic or which video has more accurate lip-sync with the audio. The choices for each question are "right", "left", "none", and "both". We randomly choose the order of videos in each pair. We obtained 80 answers from 20 participants for each question. Figure 7 shows the results of the user study. It can be seen our model achieves a better result in terms of both the audio-visual sync and the visual quality.

4.5 Ablation analysis

We analyse the effect of each loss in Eqn 4 on the performance of the model in generating talking-head videos. We train the model in stage one without \mathcal{L}_{latent} and \mathcal{L}_{LPIPS} separately and test it after tuning the generator in stage two. We observe that the choices of these losses do not affect the visual quality of the generated video but affect the lip-synchronisation accuracy. This is indicated in table 3 on the LMD column. The model trained on both losses

outperforms the model trained on either of the losses alone.

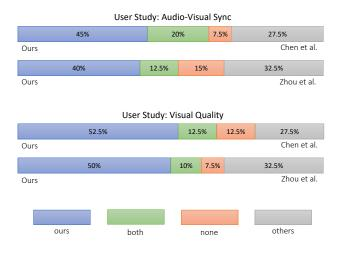


Figure 7: User study results for evaluating our approach with state of the art methods in terms of the audio-visual synchronisation (top) and and the visual quality (bottom)

We also compare the performance of the model at stage one without tuning the generator and after tuning the generator. Figure 8 shows a sample of generated video using the model trained in stage one. It can be seen that the model generates correct mouth positions but the visual quality inherits some distortion caused by the image generator. In stage two, we tune the generator on a single frame or short video of the target speaker. We can see from Table 4 that SSIM and PSNR are higher after tuning the generator, indicating that stage two is important to improve the quality of the generated video.

5 ETHICAL CONSIDERATION

Our framework can synthesise high quality videos from speech audio. This is perfect for video production animation, a talkinghead avatar and video-dubbing. Creative people may use our work to edit content in movies or generate new videos. However, the model can be misused to spread misinformation or manipulate

Table 3: Ablation analysis on losses in Eqn 4

Method	TCD-TIMIT			
	PSNR↑	SSIM†	LMD↓	
w/o L _{latent} , in Eqn 4	20.57	0.65	2.30	
w/o $\mathcal{L}_{\text{LPIPS}}$, in Eqn 4	20.78	0.66	2.75	
Proposed Model	20.55	0.65	2.18	

Table 4: Comparisons between the performance of the model before and after tuning the generator.

Method		TCD-TIMIT			
	PSNR↑	SSIM↑	LMD↓		
Stage one only	17.55	0.49	2.37		
Proposed Model	20.55	0.65	2.18		




Figure 8: This figure compares the visual quality between a video generated before tuning the generator G (stage one) and after tuning the generator (stage two). The top row is the target video.

existing data. Generated videos using deep learning are becoming hard to distinguish from the real thing, although there have been promising advances in forensics on the detection of "deepfake" videos [6, 23]. We will share generated videos of our framework with the community to help detecting manipulated videos.

6 CONCLUSION AND FUTURE WORKS

We propose a novel method for synthesising high-resolution videos from speech audio. The model can generate videos of a target speaker given a short video (or single image) of the speaker. Our model is built on top of a pre-trained image generator. We first learn to generate talking-head videos by constructing motion trajectories conditioned on speech audio. We then improve the image generator by tuning it on a short video of a target speaker.

We show that the method significantly outperforms recent state-of-the-art methods on TCD-TIMIT in quantitative experiments and gives performance comparable to the state-of-the art on GRID. The method also performs best in the user study.

The generated faces depict only mouth movements because the training datasets (TCD-TIMIT and GRID) are neutral and expressionless. We anticipate our approach could in principle generate other facial expressions where these are present in the dataset (e.g. [33]), but have not yet demonstrated that this is the case.

ACKNOWLEDGMENTS

We are grateful to Rebecca Stone and Jose Martinez for their comments on this paper. This work was undertaken on ARC4, part of the High Performance Computing facilities at the University of Leeds. MA is supported by a PhD scholarship from Taif University.

REFERENCES

- Rameen Abdal, Yipeng Qin, and Peter Wonka. 2019. Image2stylegan: How to embed images into the stylegan latent space?. In Proceedings of the IEEE/CVF International Conference on Computer Vision. 4432–4441.
- [2] Lele Chen, Zhiheng Li, Ross K. Maddox, Zhiyao Duan, and Chenliang Xu. 2018. Lip Movements Generation at a Glance. CoRR abs/1803.10404 (2018). arXiv:1803.10404 http://arxiv.org/abs/1803.10404
- [3] Lele Chen, Ross K Maddox, Zhiyao Duan, and Chenliang Xu. 2019. Hierarchical cross-modal talking face generation with dynamic pixel-wise loss. In Proceedings of the IEEE Conference on Computer Vision and Pattern Recognition. 7832–7841.
- [4] Joon Son Chung, Amir Jamaludin, and Andrew Zisserman. 2017. You said that?. In British Machine Vision Conference.
- [5] Martin Cooke, Jon Barker, Stuart P. Cunningham, and Xu Shao. 2006. An audiovisual corpus for speech perception and automatic speech recognition. The Journal of the Acoustical Society of America 120 5 Pt 1 (2006), 2421–4.
- [6] Davide Cozzolino, Justus Thies, Andreas Rössler, Christian Riess, Matthias Nießner, and Luisa Verdoliva. 2018. Forensictransfer: Weakly-supervised domain adaptation for forgery detection. arXiv preprint arXiv:1812.02510 (2018).
- [7] Dipanjan Das, S. Biswas, Sanjana Sinha, and Brojeshwar Bhowmick. 2020. Speech-Driven Facial Animation Using Cascaded GANs for Learning of Motion and Texture. In ECCV.
- [8] Gereon Fox, Ayush Tewari, Mohamed Elgharib, and Christian Theobalt. 2021. StyleVideoGAN: A Temporal Generative Model using a Pretrained StyleGAN. (2021). https://arxiv.org/pdf/2107.07224
- [9] Erik Härkönen, Aaron Hertzmann, Jaakko Lehtinen, and Sylvain Paris. 2020.
 Ganspace: Discovering interpretable gan controls. Advances in Neural Information Processing Systems 33 (2020), 9841–9850.
- [10] Naomi Harte and Eoin Gillen. 2015. TCD-TIMIT: An Audio-Visual Corpus of Continuous Speech. IEEE Transactions on Multimedia 17 (2015), 603–615.
- [11] Xinya Ji, Hang Zhou, Kaisiyuan Wang, Wayne Wu, Chen Change Loy, Xun Cao, and Feng Xu. 2021. Audio-Driven Emotional Video Portraits. In Proceedings of the IEEE Conference on Computer Vision and Pattern Recognition (CVPR).
- [12] Tero Karras, Timo Aila, Samuli Laine, and Jaakko Lehtinen. 2017. Progressive growing of gans for improved quality, stability, and variation. arXiv preprint arXiv:1710.10196 (2017).

- [13] Tero Karras, Miika Aittala, Samuli Laine, Erik Härkönen, Janne Hellsten, Jaakko Lehtinen, and Timo Aila. 2021. Alias-Free Generative Adversarial Networks. In Proc. NeurIPS.
- [14] Tero Karras, Samuli Laine, and Timo Aila. 2019. A Style-Based Generator Architecture for Generative Adversarial Networks. In Proceedings of the IEEE/CVF Conference on Computer Vision and Pattern Recognition (CVPR).
- [15] Tero Karras, Samuli Laine, Miika Aittala, Janne Hellsten, Jaakko Lehtinen, and Timo Aila. 2020. Analyzing and improving the image quality of stylegan. In Proceedings of the IEEE/CVF Conference on Computer Vision and Pattern Recognition. 8110–8119.
- [16] Diederik P Kingma and Jimmy Ba. 2014. Adam: A method for stochastic optimization. arXiv preprint arXiv:1412.6980 (2014).
- [17] Avisek Lahiri, Vivek Kwatra, Christian Frueh, John Lewis, and Chris Bregler. 2021. LipSync3D: Data-Efficient Learning of Personalized 3D Talking Faces From Video Using Pose and Lighting Normalization. In Proceedings of the IEEE/CVF Conference on Computer Vision and Pattern Recognition (CVPR). 2755–2764.
- [18] Moustafa Meshry, Saksham Suri, Larry S. Davis, and Abhinav Shrivastava. 2021. Learned Spatial Representations for Few-Shot Talking-Head Synthesis. In Proceedings of the IEEE/CVF International Conference on Computer Vision (ICCV). 13829–13838.
- [19] Adam Paszke, Sam Gross, Francisco Massa, Adam Lerer, James Bradbury, Gregory Chanan, Trevor Killeen, Zeming Lin, Natalia Gimelshein, Luca Antiga, Alban Desmaison, Andreas Kopf, Edward Yang, Zachary DeVito, Martin Raison, Alykhan Tejani, Sasank Chilamkurthy, Benoit Steiner, Lu Fang, Junjie Bai, and Soumith Chintala. 2019. PyTorch: An Imperative Style, High-Performance Deep Learning Library. In Advances in Neural Information Processing Systems 32, H. Wallach, H. Larochelle, A. Beygelzimer, F. d'Alché-Buc, E. Fox, and R. Garnett (Eds.). Curran Associates, Inc., 8024–8035. http://papers.neurips.cc/paper/9015-pytorchan-imperative-style-high-performance-deep-learning-library.pdf
- [20] K R Prajwal, Rudrabha Mukhopadhyay, Vinay P. Namboodiri, and C.V. Jawahar. 2020. A Lip Sync Expert Is All You Need for Speech to Lip Generation In the Wild. In Proceedings of the 28th ACM International Conference on Multimedia (Seattle, WA, USA) (MM '20). Association for Computing Machinery, New York, NY, USA, 484–492. https://doi.org/10.1145/3394171.3413532
- [21] Elad Richardson, Yuval Alaluf, Or Patashnik, Yotam Nitzan, Yaniv Azar, Stav Shapiro, and Daniel Cohen-Or. 2021. Encoding in Style: a StyleGAN Encoder for Image-to-Image Translation. In IEEE/CVF Conference on Computer Vision and Pattern Recognition (CVPR).
- [22] Daniel Roich, Ron Mokady, Amit H Bermano, and Daniel Cohen-Or. 2021. Pivotal tuning for latent-based editing of real images. arXiv preprint arXiv:2106.05744 (2021).
- [23] Andreas Rossler, Davide Cozzolino, Luisa Verdoliva, Christian Riess, Justus Thies, and Matthias Nießner. 2019. Faceforensics++: Learning to detect manipulated facial images. In Proceedings of the IEEE/CVF International Conference on Computer Vision. 1–11.
- [24] Yujun Shen, Jinjin Gu, Xiaoou Tang, and Bolei Zhou. 2020. Interpreting the Latent Space of GANs for Semantic Face Editing. In CVPR.
- [25] Karen Simonyan and Andrew Zisserman. 2015. Very Deep Convolutional Networks for Large-Scale Image Recognition. In International Conference on Learning Representations.
- [26] Ivan Skorokhodov, Sergey Tulyakov, and Mohamed Elhoseiny. 2021. StyleGAN-V: A Continuous Video Generator with the Price, Image Quality and Perks of

- StyleGAN2. arXiv:2112.14683 [cs] (Dec. 2021). http://arxiv.org/abs/2112.14683 arXiv: 2112.14683.
- [27] Linsen Song, Wayne Wu, Chen Qian, Ran He, and Chen Change Loy. 2020. Everybody's Talkin': Let Me Talk as You Want. arXiv preprint arXiv: (2020).
- [28] Supasorn Suwajanakorn, Steven M. Seitz, and Ira Kemelmacher-Shlizerman. 2017. Synthesizing Obama: Learning Lip Sync from Audio. ACM Trans. on Graph. (Proceedings of SIGGRAPH) 36, 4, Article 95 (July 2017), 13 pages.
- [29] Justus Thies, Mohamed Elgharib, Ayush Tewari, Christian Theobalt, and Matthias Nießner. 2020. Neural Voice Puppetry: Audio-driven Facial Reenactment. ECCV 2020 (2020).
- [30] Yu Tian, Jian Ren, Menglei Chai, Kyle Olszewski, Xi Peng, Dimitris N. Metaxas, and Sergey Tulyakov. 2021. A Good Image Generator Is What You Need for High-Resolution Video Synthesis. arXiv:2104.15069 [cs] (April 2021). http://arxiv.org/abs/2104.15069 arXiv:2104.15069.
- [31] Konstantinos Vougioukas, Stavros Petridis, and Maja Pantic. 2018. End-to-End Speech-Driven Facial Animation with Temporal GANs. In BMVC.
- [32] Konstantinos Vougioukas, Stavros Petridis, and Maja Pantic. 2019. Realistic Speech-Driven Facial Animation with GANs. International Journal of Computer Vision (IJCV) (13 Oct 2019).
- [33] Kaisiyuan Wang, Qianyi Wu, Linsen Song, Zhuoqian Yang, Wayne Wu, Chen Qian, Ran He, Yu Qiao, and Chen Change Loy. 2020. MEAD: A Large-scale Audio-visual Dataset for Emotional Talking-face Generation. In ECCV.
- [34] Suzhen Wang, Lincheng Li, Yu Ding, Changjie Fan, and Xin Yu. 2021. Audio2Head: Audio-driven One-shot Talking-head Generation with Natural Head Motion. In Proceedings of the Thirtieth International Joint Conference on Artificial Intelligence, IJCAI-21, Zhi-Hua Zhou (Ed.). International Joint Conferences on Artificial Intelligence Organization, 1098–1105. https://doi.org/10.24963/ijcai.2021/152 Main Track.
- [35] Zhou Wang, A.C. Bovik, H.R. Sheikh, and E.P. Simoncelli. 2004. Image quality assessment: from error visibility to structural similarity. IEEE Transactions on Image Processing 13, 4 (2004), 600–612. https://doi.org/10.1109/TIP.2003.819861
- [36] Chenxu Zhang, Yifan Zhao, Yifei Huang, Ming Zeng, Saifeng Ni, Madhukar Budagavi, and Xiaohu Guo. 2021. FACIAL: Synthesizing Dynamic Talking Face With Implicit Attribute Learning. In Proceedings of the IEEE/CVF International Conference on Computer Vision (ICCV). 3867–3876.
- [37] Richard Zhang, Phillip Isola, Alexei A Efros, Eli Shechtman, and Oliver Wang. 2018. The Unreasonable Effectiveness of Deep Features as a Perceptual Metric. In CVPR.
- [38] Zhimeng Zhang, Lincheng Li, Yu Ding, and Changjie Fan. 2021. Flow-Guided One-Shot Talking Face Generation With a High-Resolution Audio-Visual Dataset. In Proceedings of the IEEE/CVF Conference on Computer Vision and Pattern Recognition. 3661–3670.
- [39] Hang Zhou, Yu Liu, Ziwei Liu, Ping Luo, and Xiaogang Wang. 2019. Talking Face Generation by Adversarially Disentangled Audio-Visual Representation. In AAAI Conference on Artificial Intelligence (AAAI).
- [40] Hang Zhou, Yasheng Sun, Wayne Wu, Chen Change Loy, Xiaogang Wang, and Ziwei Liu. 2021. Pose-Controllable Talking Face Generation by Implicitly Modularized Audio-Visual Representation. In Proceedings of the IEEE Conference on Computer Vision and Pattern Recognition (CVPR).
- [41] Yang Zhou, Xintong Han, Eli Shechtman, Jose Echevarria, Evangelos Kalogerakis, and Dingzeyu Li. 2020. MakeItTalk: Speaker-Aware Talking-Head Animation. ACM Transactions on Graphics 39, 6 (2020).