Convolutional Neural Network (CNN) to reduce construction loss in JPEG compression caused by Discrete Fourier Transform (DFT)

Suman Kunwar

SUMN2U@GMAIL.COM

Faculty of Computer Science Selinus University of Sciences and Literature Ragusa, Italy

Abstract

In recent decades, digital image processing has gained enormous popularity. Consequently, a number of data compression strategies have been put forth, with the goal of minimizing the amount of information required to represent images. Among them, JPEG compression is one of the most popular methods that has been widely applied in multimedia and digital applications. The periodic nature of DFT makes it impossible to meet the periodic condition of an image's opposing edges without producing severe artifacts, which lowers the image's perceptual visual quality. On the other hand, deep learning has recently achieved outstanding results for applications like speech recognition, image reduction, and natural language processing. Convolutional Neural Networks (CNN) have received more attention than most other types of deep neural networks. The use of convolution in feature extraction results in a less redundant feature map and a smaller dataset, both of which are crucial for image compression. In this work, an effective image compression method is purposed using autoencoders. The study's findings revealed a number of important trends that suggested better reconstruction along with good compression can be achieved using autoencoders.

Keywords: JPEG Compression, Discrete Fourier Transform (DFT), Construction Loss, Convolutional Neural Network (CNN), Autoencoder

1. Introduction

In today's digital era, human beings are surrounded by digital gadgets. Photographs are now an integral part of a person's daily life, and digital images are widely used in a variety of applications. As digital imaging and multimedia services advance, more and more people can share their data on the Internet. The number of internet users is growing day by day rapidly (Rahman et al., 2018), resulting in increased data transfer, which necessitates efficient image compression. In multimedia, JPEG is one of the most commonly used lossy compression techniques (Hussain et al., 2020). There are several variations of JPEG: JPEG 2000, JPEG XS, JPEG Systems, JPEG Pleno, and JPEG XL (SMPTE, 2020). Based on the data provided by Web Technology Survey, 74.3% of websites use the JPEG image format (W3Techs, 2022). In digital images, pixels have high correlations, and the removal of this correlation will not affect the visual quality of the image (Gonzalez et al., 2009; Yuan and Hu, 2019). To achieve the best quality with the smallest possible size, the low frequency

Kunwar

values are preserved as they define the content of the image, and the high frequency values are truncated by a certain amount (Li and Lo, 2019; Rasheed et al., 2020).

With the help of DFT, images in the spatial domain can be converted into the frequency domain, and certain frequencies can be ignored or modified to produce a low-information image with adequate quality (Siddeq and Al-Khafaji, 2013; Siddeq and Rodrigues, 2014b,a). In practical application, when we compute the DFT of an image, it is impossible to meet the periodic condition that opposite borders of an image are alike, and the image always shows strong discontinuities across the frame border. As a result this affects the registration accuracy and success rate (Dong et al., 2019). To solve this problem, various approaches have been taken. Among them, raised-cosine window (Leprince et al., 2007), blackman window (Podder et al., 2014), and flap-top window (Ge et al., 2014) are the most popular ones.

As CNN have advanced rapidly (Pouyanfar et al., 2019), the problem of removing image artifacts from the decoded images has been re-examined. Several state-of-the-art deep learning-based algorithms (Li et al., 2020; Svoboda et al., 2016; Baig et al., 2017; Santurkar et al., 2017; Dong et al., 2019) have been developed with great success using this approach. Approaches like using the Hann windows for reducing edge-effects in patch based image segmentation with CNNs has shown promising results and pointed out the further investigation with different window functions, and with reducing the amount of context needed (Pielawski and Wählby, 2020). While these solutions are promising, still some information is lost in the process.

To minimize the reconstruction loss, an autoencoder network is purposed. The encoder reduces the dimensionality of an image into a number of feature maps. The feature map contains densely packed color values of an image whose original value can be closely reconstructed using the decoder associated with it. To measure the quality of the reconstructed image Mean Squared Error (MSE), Peak Signal to Noise Ratio (PSNR), and Structural Similarity Index (SSMI) are used. It is also compare with the popular image compression standard JPEG. Here, SSIM measures the similarity in pixels and is used as a second image quality metric.

The remainder of this paper is organized as follows. Proposed method is described in Section II. In Sections III and IV, training and experimental evaluations are described in detail. Section V presents the conclusions of this research.

2. Methods

This section gives more information about the implementation, including deep learning network architecture, and the loss function.

2.1 Network Architecture

As autoencoder pipeline claims to provide efficient compression efficiency (Cheng et al., 2018; Alexandre et al., 2019), an autoenoder network is constructed. Here, the encoder takes the input to represent the data in the simplest possible way. This is done by extracting the most prominent features and presenting them in a way that the decoder can understand. Whereas, the decoder learns to read compressed code representations and generate them based on those representations. The proposed network architecture is depicted in Figure 1.

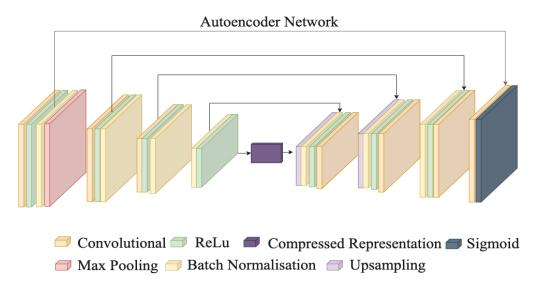


Figure 1: Proposed Network Architecture that consists of different level of convolutional layer

The encoders are trained along with the decoders without labels. Eight layer of convolution is used in the auto encoder network. Batch Normalization is used to enable faster and more stable training of deep neural networks (Santurkar et al., 2018). The benefit of using a layer is, it allows similar operations to be performed simultaneously. With more convolution kernels, the number of parameters increases linearly. As a result, the number of output channels also increases linearly and helps to reduce the artifacts caused by the gaussian noise (Audhkhasi et al., 2016). The computation time is also proportional to the size of the input channel and to the number of kernels.

Sigmoid activation function is used in the output layer, whose output is bound between 0 and 1 range, and can be prone to suffering from the vanishing gradient problem (Gustineli, 2022). To overcome this, Rectified Linear Unit (ReLU) is used as an activation function to increase to speed up the application and for better results (Dubey et al., 2021). Upsampling is also done to increase the spatial dimensions of the feature maps (Kundu et al., 2020). Adam optimizer is used as optimizer which uses momentum and adaptive gradient to compute adaptive learning rates for each parameter (Kingma and Ba, 2014).

Kunwar

Alg	gorithm 1 Compression Model					
1:	Build the compression model:					
2:	def build_compression_model(img_shape):					
3:	$encoder \leftarrow $ Sequential()					
4:	$encoder.add(Conv2D(32, kernel_size = 3, strides =$	1, padding	='			
	$same', activation =' relu', input_shape = img_shape))$ {32x32x32}					
5:						
6:	: $encoder.add(MaxPooling2D(2, padding =' same')) \{16x16x32\}$					
7:	$encoder.add(Conv2D(16, kernel_size = 3, strides =$	1, padding	='			
	$same', activation =' relu')) \{16x16x16\}$					
8:	$encoder.add(BatchNormalization()) \{16x16x16\}$					
9:	$encoder.add(Conv2D(8, kernel_size) = 3, strides =$	1, padding	='			
	$same', activation =' relu')) \{16x16x8\}$					
10:	$encoder.add(BatchNormalization()) \{16x16x8\}$					
11:	$encoder.add(Conv2D(8, kernel_size) = 3, strides =$	1, padding	='			
	$same', activation =' relu'))$ {16x16x8}					
12:	$decoder \leftarrow Sequential()$,			
13:	$decoder.add(Conv2D(32, kernel_size = 3, strides =$	1, padding	='			
	$same', activation =' relu')) \{16x16x32\}$					
14:	$decoder.add(BatchNormalization()) \{16x16x32\}$					
15:	$decoder.add(UpSampling2D()) \{32x32x32\}$	o 11:	,			
16:	$decoder.add(Conv2D(16, kernel_size = 3, strides =$	2, padding	='			
	$same', activation =' relu')) \{16x16x16\}$					
17:	$decoder.add(BatchNormalization()) \{16x16x16\}$					
18:	decoder.add(UpSampling2D()) {32x32x16}	1 maddin a	,			
19:	$decoder.add(Conv2D(16, kernel_size = 3, strides = 3, strides)$	1, padding	=			
20.	$same', activation =' relu')) \{32x32x16\}$					
20: 21:	$decoder.add(BatchNormalization()) \{32x32x16\}$ $decoder.add(Conv2D(3, kernel_size = 1, strides =$	1, padding	_/			
21:	$decoder.add(Conv2D(3, kernel_size) = 1, strides = same', activation =' sigmoid')) \{32x32x3\}$	1, pauaing	_			
22:	return encoder, decoder					
44.						

Algorithm 2 Model Training

1: Load CIFAR-10 dataset: $(X_{\text{train}}, Y_{\text{train}}), (X_{\text{test}}, Y_{\text{test}}) \leftarrow \text{cifar10.load_data}()$ 2: Normalize the input data: $\begin{array}{l} X_{\mathrm{train}} \leftarrow \frac{X_{\mathrm{train}}}{255} \\ X_{\mathrm{test}} \leftarrow \frac{X_{\mathrm{test}}}{255} \\ Y_{\mathrm{test}} \leftarrow \frac{Y_{\mathrm{test}}}{255} \end{array}$ 3: 4: 5: 6: Determine image dimensions: $img_rows \leftarrow X_{train}[0].shape[0]$ 7: $img_cols \leftarrow X_{test}[0]$.shape[1] 8: 9: Reshape training and test datasets: $X_{\text{train}} \leftarrow X_{\text{train}}.\text{reshape}(\text{len}(X_{\text{train}}), X_{\text{train}}.\text{shape}[1], X_{\text{train}}.\text{shape}[2], 3)$ 10: 11: Define image input shape: IMG_SHAPE $\leftarrow X_{\text{train}}$.shape[1 :] 12: $input_img \leftarrow \text{Input}(\text{shape}=\text{IMG}_S\text{HAPE})$ 13:encoder, decoder \leftarrow build_compression_model(IMG_SHAPE) 14: 15: $code \leftarrow encoder(input_img)$ $reconstruction \leftarrow decoder(code)$ 16: $autoencoder \leftarrow Model(input_img, reconstruction)$ 17:18: Compile the compression model: compression model.compile(optimizer =' adam', metrics = ['accuracy'], loss =' 19:mean_squared_error') 20: Set up early stopping and model checkpoint: $es \leftarrow \text{EarlyStopping}(\text{monitor} =' val_loss', \text{mode} =' min', \text{patience} = 200)$ 21:='ModelCheckpoint('auto_encoder_model.h5', monitor 22:mc \leftarrow $val_accuracy', mode =' max', verbose = 1, save_best_only = True)$ 23: Train the compression model: compression model.fit(x X_{train} , validation_data 24:= X_{train}, y == $[X_{\text{test}}, X_{\text{test}}], \text{epochs} = 200, \text{callbacks} = [es, mc])$

2.2 Loss Function

Loss functions are used to calculate predicted errors created across the training samples. Here, loss is measured in terms of Mean Squared Error (MSE). It calculates the mean of square error of the predicted value and the actual value. It results are derivable and is possible to control the update rate.

$$\sum_{i=1}^{D} (x_i - y_i)^2 \tag{1}$$

3. Training

This section describes the training procedure and parameter settings used in this research.

3.1 Datasets

CIFAR-10 dataset is used here to train and test the model (Shorten and Khoshgoftaar, 2019). It consists of 60000 32x32 colour images and is divided into training and test datasets. Simple random sampling is used here to represent the different sets of images as it gives an equal probability of selecting a particular item (Gupta, 2021). Here, samples are only taken from the training images, the dataset used to train the algorithm. As the method aims to evaluate itself using both real and representative data, no training were done on holdout tests (Yadav and Shukla, 2016).

3.2 Procedure

The training dataset is run through the model in an incremental fashion. While training the model, Adam is used as a optimizer and loss is calculated in terms of Mean Square Error (MSE) as it has better generalization performances than the Cross Entropy (CE) loss (Hui and Belkin, 2020). Loss values and accuracy scores while training at different iterations are measured. For error correction, regularization options (Steck and Garcia, 2021) such as early stopping and dropout are carried out.

4. Evaluation

This section compares the results that happened while training the model with different settings. First, the model is tested with lower epochs as shown in Figure 2 and then gradually increased.

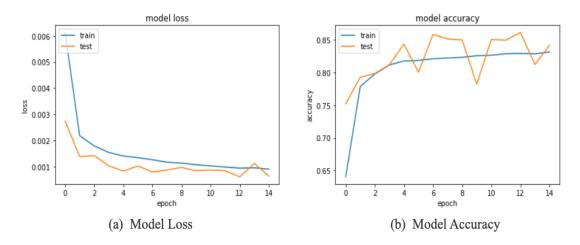


Figure 2: Loss vs Model Loss (a) and Accuracy vs Model Accuracy after 15 epoches of training

Certain spikes can be seen in Figure 3 (a). Here, the loss first decreases, increases, and decreases at last. These spikes are often encountered when training with high learning rates, high order loss functions or small batch sizes (Ede and Beanland, 2020). The batch size is reduced and early stopping is added to the model for to avoid overfitting (Rice et al.,

2020). A checkpoint is also added to save the best value weights obtained while training. The maximum accuracy value has reached up to 0.90104 within 200 epochs training.

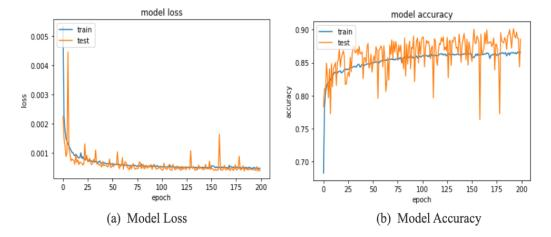


Figure 3: Loss vs Model Loss (a) and Loss vs Model Accuracy (b) after 200 epoches of training

From the comparison shown in Table 1, the model shows high accuracy with regularization and has higher loss with low training. With the increasing number of training variation on loss and accuracy can be seen. The model shows low accuracy with the addition of noise value to the model with normalization.

· · ·		0	
Model (variations)	Loss	Accuracy	Epoches
Model	0.162	80.236	15
Model	0.092	85.352	100
Model	0.089	82.307	200
Model with batch size 32	0.13	84.269	200
Model with normalization	0.07	85.94	100
Model with normalization	0.08	87.22	200

Model with normalization and noise

Table 1: Comparison of proposed model with different settings

Image quality can be compromised as a result of distortions during the acquisition and processing of images. Different metrics have been used to measure the quality of compressed results, including Mean Square Error (MSE), Peak Signal to Noise Ratio (PSNR), and Structural Similarity Index (SSMI) (Deshmukh, 2019). To measure the performance of the reconstructed images of the purposed system, PSNR and SSIM are used.

0.111

56.74

30

Kunwar

Compression Ratio	MSE	PSNR	SSIM	Size
90	0.000194	37.102	0.982	2.613 KB
80	0.000267	35.722	0.97	$2.602~\mathrm{KB}$
70	0.00037	34.309	0.96	$2.599~\mathrm{KB}$
60	0.000521	32.827	0.956	$2.577~\mathrm{KB}$
50	0.000731	31.356	0.938	2.560 KB

Table 2: Performance comparison of original and DFT output

Table 3: Size comparison of original and model output image

	Original Image	Model Output
Size	$2.594 \mathrm{KB}$	2.543 KB

Table 4: Performance comparison of original and model output

	MSE	PSNR	SSIM
Values	0.000199	37.0081	0.986

The results from Table 2, Table 3, and Table 4 shows that the purposed system has better compression while preserving the quality. Figure 4 presents few sample images to compare the subjective quality of these methods.



(a) Original Image



(b) Compressed Image using DFT (compression ratio = 0.9)



(c) Model Output

Figure 4: Original image (a) and the reconstructed image produced by (b) DFT and the (c) purposed model

5. Conclusion

An autoencoder-based image compression technique is presented in the paper, which uses a lower-dimensional representation to reconstruct the image with less reconstruction loss by capturing the most significant elements. While it outperforms JPEG compression using DFT, there are still other variations of JPEG, that needs further research. Among others, the impact of noise as a regularization method deserves further investigation. In our case, the addition of noise resulted in moderate quality images.

See https://github.com/sumn2u/neuralnetwork-jpeg for source code.

References

- David Alexandre, Chih-Peng Chang, Wen-Hsiao Peng, and Hsueh-Ming Hang. An autoencoder-based learned image compressor: Description of challenge proposal by nctu, 2019. URL https://arxiv.org/abs/1902.07385.
- Kartik Audhkhasi, Osonde Osoba, and Bart Kosko. Noise-enhanced convolutional neural networks. Neural Networks, 78:15-23, June 2016. ISSN 08936080. doi: 10. 1016/j.neunet.2015.09.014. URL https://linkinghub.elsevier.com/retrieve/pii/S0893608015001896.
- Mohammad Haris Baig, Vladlen Koltun, and Lorenzo Torresani. Learning to inpaint for image compression. arXiv:1709.08855 [cs], November 2017. URL http://arxiv.org/ abs/1709.08855. arXiv: 1709.08855.
- Zhengxue Cheng, Heming Sun, Masaru Takeuchi, and Jiro Katto. Deep convolutional autoencoder-based lossy image compression. In 2018 Picture Coding Symposium (PCS), pages 253–257, 2018. doi: 10.1109/PCS.2018.8456308.
- Kunal Rajan Deshmukh. Image compression using neural networks. Master of Science, San Jose State University, San Jose, CA, USA, May 2019. URL https://scholarworks.sjsu.edu/etd_projects/666.
- Yunyun Dong, Weili Jiao, Tengfei Long, Lanfa Liu, and Guojin He. Eliminating the effect of image border with image periodic decomposition for phase correlation based remote sensing image registration. Sensors, 19(10):2329, May 2019. ISSN 1424-8220. doi: 10. 3390/s19102329. URL https://www.mdpi.com/1424-8220/19/10/2329.
- Shiv Ram Dubey, Satish Kumar Singh, and Bidyut Baran Chaudhuri. Activation functions in deep learning: A comprehensive survey and benchmark, 2021. URL https://arxiv. org/abs/2109.14545.
- Jeffrey M Ede and Richard Beanland. Adaptive learning rate clipping stabilizes learning. Machine Learning: Science and Technology, 1(1):015011, mar 2020. doi: 10.1088/ 2632-2153/ab81e2. URL https://doi.org/10.1088%2F2632-2153%2Fab81e2.
- Peng Ge, Caiyu Lan, and Hong Wang. An improvement of image registration based on phase correlation. *Optik*, 125(22):6709-6712, 2014. ISSN 0030-4026. doi: https://doi.org/ 10.1016/j.ijleo.2014.07.086. URL https://www.sciencedirect.com/science/article/ pii/S0030402614010377.
- Rafael C Gonzalez, Richard E Woods, and Barry R Masters. Digital image processing, 2009.
- Bhisham C. Gupta. *Sampling Methods*, pages 89–121. 2021. doi: 10.1002/9781119671718. ch4.
- Murilo Gustineli. A survey on recently proposed activation functions for deep learning, 2022. URL https://arxiv.org/abs/2204.02921.

- Like Hui and Mikhail Belkin. Evaluation of neural architectures trained with square loss vs cross-entropy in classification tasks, 2020. URL https://arxiv.org/abs/2006.07322.
- Abdullah A. Hussain, Ghadah K. AL-Khafaji, and Mohammed M. Siddeq. Developed JPEG algorithm applied in image compression. *IOP Conference Series: Materials Science* and Engineering, 928(3):032006, nov 2020. doi: 10.1088/1757-899x/928/3/032006. URL https://doi.org/10.1088/1757-899x/928/3/032006.
- Diederik P. Kingma and Jimmy Ba. Adam: A method for stochastic optimization, 2014. URL https://arxiv.org/abs/1412.6980.
- Souvik Kundu, Hesham Mostafa, Sharath Nittur Sridhar, and Sairam Sundaresan. Attention-based image upsampling, 2020. URL https://arxiv.org/abs/2012.09904.
- Sbastien Leprince, Sylvain Barbot, Franois Ayoub, and Jean-Philippe Avouac. Automatic and precise orthorectification, coregistration, and subpixel correlation of satellite images, application to ground deformation measurements. *IEEE Transactions on Geoscience and Remote Sensing*, 45(6):1529–1558, 2007.
- Jianwei Li, Yongtao Wang, Haihua Xie, and Kai-Kuang Ma. Learning a single model with a wide range of quality factors for jpeg image artifacts removal. *IEEE Transactions on Image Processing*, 29:8842–8854, 2020. ISSN 1941-0042. doi: 10.1109/tip.2020.3020389. URL http://dx.doi.org/10.1109/TIP.2020.3020389.
- Peiya Li and Kwok-Tung Lo. Joint image encryption and compression schemes based on 16
 * 16 dct. Journal of Visual Communication and Image Representation, 58:12–24, 2019.
- Nicolas Pielawski and Carolina Wählby. Introducing Hann windows for reducing edgeeffects in patch-based image segmentation. *PLOS ONE*, 15(3):e0229839, March 2020. ISSN 1932-6203. doi: 10.1371/journal.pone.0229839. URL https://dx.plos.org/10. 1371/journal.pone.0229839.
- Prajoy Podder, Tanvir Zaman Khan, Mamdudul Haque Khan, and M. Muktadir Rahman. Comparative performance analysis of hamming, hanning and blackman window. *International Journal of Computer Applications*, 96(18):1–7, June 2014. ISSN 09758887. doi: 10.5120/16891-6927. URL http://research.ijcaonline.org/volume96/number18/ pxc3896927.pdf.
- Samira Pouyanfar, Saad Sadiq, Yilin Yan, Haiman Tian, Yudong Tao, Maria Presa Reyes, Mei-Ling Shyu, Shu-Ching Chen, and S. S. Iyengar. A survey on deep learning: algorithms, techniques, and applications. ACM Computing Surveys, 51(5):1–36, September 2019. ISSN 0360-0300, 1557-7341. doi: 10.1145/3234150. URL https: //dl.acm.org/doi/10.1145/3234150.
- Md. Atiqur Rahman, Syed Mohammed Shamsul Islam, Jungpil Shin, and Md. Rashedul Islam. Histogram alternation based digital image compression using base-2 coding. In 2018 Digital Image Computing: Techniques and Applications, pages 1–8, Canberra, Australia, December 2018. IEEE. ISBN 9781538666029. doi: 10.1109/DICTA.2018.8615830. URL https://ieeexplore.ieee.org/document/8615830/.

- Mohammed H. Rasheed, Omar M. Salih, Mohammed M. Siddeq, and Marcos A. Rodrigues. Image compression based on 2D Discrete Fourier Transform and matrix minimization algorithm. Array, 6:100024, July 2020. ISSN 25900056. doi: 10.1016/j.array.2020.100024. URL https://linkinghub.elsevier.com/retrieve/pii/S2590005620300096.
- Leslie Rice, Eric Wong, and J. Zico Kolter. Overfitting in adversarially robust deep learning, 2020. URL https://arxiv.org/abs/2002.11569.
- Shibani Santurkar, David Budden, and Nir Shavit. Generative Compression. arXiv:1703.01467 [cs], June 2017. URL http://arxiv.org/abs/1703.01467. arXiv: 1703.01467.
- Shibani Santurkar, Dimitris Tsipras, Andrew Ilyas, and Aleksander Madry. How does batch normalization help optimization?, 2018. URL https://arxiv.org/abs/1805.11604.
- Connor Shorten and Taghi M. Khoshgoftaar. A survey on Image Data Augmentation for Deep Learning. Journal of Big Data, 6(1):60, December 2019. ISSN 2196-1115. doi: 10.1186/s40537-019-0197-0. URL https://journalofbigdata.springeropen. com/articles/10.1186/s40537-019-0197-0.
- MM Siddeq and MA Rodrigues. A novel image compression algorithm for high resolution 3d reconstruction. 3D Research, 5(2):7, 2014a.
- MM Siddeq and Marcos Rodrigues. A new 2d image compression technique for 3d surface reconstruction. 2014b.
- Mohammed Mustafa Siddeq and Ghadah Al-Khafaji. Applied minimized matrix size algorithm on the transformed images by dct and dwt used for image compression. *International Journal of Computer Applications*, 70(15), 2013.
- SMPTE. The future of the JPEG standard, 2020. URL https://www.smpte.org/blog/ the-future-of-the-jpeg-standard.
- Harald Steck and Dario Garcia Garcia. On the regularization of autoencoders, 2021. URL https://arxiv.org/abs/2110.11402.
- Pavel Svoboda, Michal Hradis, David Barina, and Pavel Zemcik. Compression artifacts removal using convolutional neural networks. *arXiv:1605.00366 [cs]*, May 2016. URL http://arxiv.org/abs/1605.00366. arXiv: 1605.00366.
- W3Techs. Usage statistics of image file formats for websites, 2022. URL https://w3techs. com/technologies/overview/image_format.
- Sanjay Yadav and Sanyam Shukla. Analysis of k-fold cross-validation over hold-out validation on colossal datasets for quality classification. In 2016 IEEE 6th International Conference on Advanced Computing (IACC), pages 78–83, 2016. doi: 10.1109/IACC.2016.25.
- Shuyun Yuan and Jianbo Hu. Research on image compression technology based on huffman coding. Journal of Visual Communication and Image Representation, 59:33–38, 2019.