(In) Visible signatures of the minimal dark abelian gauge sector

Ana Luisa Foguel,^a Gabriel M. Salla^a and Renata Zukanovich Funchal^a

^aDepartamento de Física Matemática, Instituto de Física Universidade de São Paulo, C. P. 66.318, 05315-970 São Paulo, Brazil E-mail: afoguel@usp.br, gabriel.massoni.salla@usp.br, zukanov@if.usp.br

ABSTRACT: In this paper we study the present and future sensitivities of the rare meson decay facilities KOTO, LHCb and Belle II to a light dark sector of the minimal dark abelian gauge symmetry where a dark Higgs S and a dark photon Z_D have masses $\lesssim 10$ GeV. We have explored the interesting scenario where S can only decay to a pair of Z_D 's and so contribute to visible or invisible signatures, depending on the life-time of the latter. Our computations show that these accelerator experiments can access the dark Higgs (mass and scalar mixing) and the dark photon (mass and kinetic mixing) parameters in a complementary way. We have also discussed how the CMS measurement of the SM Higgs total decay width and their limit on the Higgs invisible branching ratio can be used to extend the experimental reach to dark photon masses up to ~ 10 GeV, providing at the same time sensitivity to the gauge coupling associated with the broken dark abelian symmetry.

\mathbf{C}	ontents				
1	1 Introduction				
2	The HAHM model	3			
	2.1 Theoretical framework	3			
	2.2 Decay Widths of the Dark Sector	5			
3	Limits from Hadronic Decays	7			
	3.1 KOTO	8			
	3.2 LHCb	11			
	3.3 Belle II	17			
4	Higgs Invisible Decay				
5	Discussion and Conclusions				
\mathbf{A}	Mixing with the SM and decay widths	23			
	A.1 Scalar sector mixing	23			
	A.2 Gauge sector mixing	25			
	A.3 Decay widths	26			
В	B Hadronic matrix elements				

1 Introduction

Despite the enormous success of the Standard Model (SM) in describing the interactions of elementary particles, it still fails to give an explanation to neutrino masses, dark matter and dark energy. In light of all null results from the LHC in the search of Beyond the Standard Model (BSM) physics, feebly interacting dark sectors became one of the most well motivated extensions of the SM. Out of all such extensions, the addition of a new massive vector, named here dark photon, associated to a new $U(1)_D$ gauge symmetry, has strong theoretical motivations and also offers a rich phenomenology. If we further assume that no state is charged under this new $U(1)_D$, this model is controlled by only two parameters: the mass of the dark photon and its kinetic mixing ϵ to the hypercharge gauge field. For recent reviews on the subject and a summary of the present experimental bounds, we refer the reader to [1, 2].

In spite of its compelling simplicity, the model of a massive dark photon is nothing but an effective theory due to the absence of a mass generation mechanism and bad

ultraviolet (UV) behavior of the longitudinal modes ¹. To take this into account, we must modify the dark photon model by either embedding it into an Effective Field Theory or by directly UV completing it. The first scenario assumes that all other BSM states that might be charged under $U(1)_D$ are very heavy and one can thus include their effects in the low energy theory by adding higher dimensional operators. The impacts of the dimension 6 operators to the dark photon phenomenology was first investigated in [4, 5], and it was found that under certain circumstances the effective operators can dramatically change the present bounds on the dark photon parameter space. In the second scenario the theory is complemented by a scalar sector that spontaneously breaks the dark $U(1)_D$ and therefore gives mass to the dark photon. The simplest realization of this mechanism, in which the new scalar S is a SM singlet, is known in the literature as the Hidden Abelian Higgs Model (HAHM) [6]. Interestingly, the HAHM is a particular combination of the scalar and vector renormalizable portals with the addition of an interaction between the dark Higgs S and the dark photon due to gauge interactions. Previous studies show that the standard experimental constraints on the dark Higgs and dark photon parameter spaces are also drastically modified in this case [6–15].

In this paper we further explore how the phenomenology of the dark Higgs and of the dark photon in the context of the HAHM affect experimental observables, focusing on the situation where both particles are light ($\lesssim 10 \text{ GeV}$). More precisely, we are interested in novel meson decay signatures involving 4 charged leptons in the final state, which in this model can take place through the gauge connection of scalar and vector portals. In the search for these signatures, one can benefit from the future prospects of experiments at the *intensity* and *high precision* frontiers. In particular, the KOTO [16], LHCb [17] and Belle II [18, 19] experiments aim to probe, respectively, extremely rare kaons, B-mesons and Υ 's decays with increasing luminosity in the years to come. Their data, as we show here, can be used to search for the HAHM signatures in meson decays leading to potential discovery or to stringent constraints on the HAHM parameter space. Apart from rare meson decays, the scalar-vector connection can deeply affect the SM-like Higgs boson phenomenology due to the mixing with the dark scalar. Since the new dark sector will be taken to be much lighter than the SM-like Higgs, the latter can decay into dark particles and thus contribute to its invisible width. As we are going to see, we can obtain a set of conditional constraints from requiring the invisible branching ratio to be consistent with experimental bounds.

The paper is organized as follows. In section 2 we review the most important theoretical aspects of the model, giving particular emphasis to the connection between the scalar and vector portals. Section 3 is dedicated to the analysis of KOTO, LHCb

¹Invoking a Stückelberg mass might avoid problems in this regard, however, as indicated in [3], there are other allowed operators that could spoil the model in the UV.

and Belle II experiments using the relevant meson decays. Then, in section 4, we show how the bounds from these experiments can be complemented by constraints coming from measurements of the Higgs invisible branching ratio in CMS. We conclude in section 5. We have two appendices, in appendix A we give a brief summary of the HAHM and show explicitly the expressions for the relevant decay widths, and in appendix B we collect the expressions for the matrix elements we used in sections 3.2.

2 The HAHM model

2.1 Theoretical framework

The model known as HAHM [6] consists of extending the SM gauge content by an extra $U(1)_D$ in the simplest UV complete way. This additional abelian gauge group is associated with a new neutral vector boson Z_D , the dark photon, which acquires mass due to the vacuum expectation value (vev) v_S of a new SM scalar singlet S. Due to this, the physical particle associated with this field will be referred to as the dark Higgs. While the SM particles are uncharged under the new symmetry, S can take an arbitrary charge q_S , which from now on we fix to be 1. In this setup, the SM Lagrangian is modified in both the scalar and neutral gauge sectors and, as a consequence, we end up having both portals to the hidden sector.

At very high energies, before any spontaneous symmetry break takes place, the dark abelian gauge boson $\hat{Z}_{D\mu}$ mixes kinematically with the hypercharge gauge boson \hat{B}_{μ} through the following Lagrangian

$$\mathcal{L}_{ZB} = -\frac{1}{4}\hat{B}_{\mu\nu}\hat{B}^{\mu\nu} - \frac{1}{4}\hat{Z}_{D\mu\nu}\hat{Z}_{D}^{\mu\nu} + \frac{\epsilon}{2c_W}\hat{Z}_{D\mu\nu}\hat{B}^{\mu\nu}, \tag{2.1}$$

where $\hat{B}_{\mu\nu}$ and $\hat{Z}_{D\mu\nu}$ are, respectively, the $U(1)_Y$ and $U(1)_D$ field strength tensors, ϵ parameterizes their kinetic mixing and $c_W \equiv \cos \theta_W$ is the cosine of the weak mixing angle. The hatted fields indicate states with non-canonical kinetic terms. At the same time, in the scalar sector, the dark scalar S interacts with the SM-like doublet H via a quartic term in the potential. The Lagrangian that contains this latter interaction reads

$$\mathcal{L}_{\text{scalar}} = |D_{\mu}H|^2 + |D_{\mu}S|^2 - V(H, S), \qquad (2.2)$$

where the scalar potential V(H, S) is given by

$$V(H,S) = -\mu^2 |H|^2 + \lambda |H|^4 - \mu_S^2 |S|^2 + \lambda_S |S|^4 + \kappa |H|^2 |S|^2, \tag{2.3}$$

with κ parametrizing the scalar mixing and we require that $\mu^2, \mu_S^2, \lambda, \lambda_S > 0$ in order to spontaneously break both $SU(2)_L \times U(1)_Y$ and $U(1)_D$. The SM-like Higgs and the dark Higgs covariant derivatives are

$$D_{\mu}H = \partial_{\mu}H - igW_{a\mu}\tau^{a}H - \frac{1}{2}ig'\hat{B}_{\mu}H, \qquad (2.4)$$

$$D_{\mu}S = \partial_{\mu}S - ig_{D}\hat{Z}_{D\mu}S, \qquad (2.5)$$

where g, g' and g_D are the $SU(2)_L$, $U(1)_Y$ and $U(1)_D$ gauge couplings, respectively.

After spontaneous symmetry breaking, kinetic and mass diagonalizations, we recover the physical states: Z, Z_D , h and S^2 . In the gauge sector, for $\epsilon \ll 1$ and $m_{Z_D} \ll m_Z$, the Z-boson state is almost entirely given by the un-diagonalized SM Z^0 -boson with only a small mixing with the dark vector. Furthermore, the mass of the physical dark photon will be approximately expressed as $m_{Z_D} = g_D v_S$ while its couplings to the SM fermions will take place via the kinetic mixing, i.e. in a photon-like manner with the fermion charge substitution $q_{\rm em}^f e \to \epsilon q_{\rm em}^f e$. Similarly in the scalar sector, for $\kappa \ll 1$ and $m_S \ll m_h$, the masses of the physical states are written as

$$m_h^2 \simeq 2\lambda v^2 (1 + s_h^2) - s_h^2 2\lambda_S v_S^2, m_S^2 \simeq 2\lambda_S v_S^2 (1 + s_h^2) - s_h^2 2\lambda v^2,$$
(2.6)

where we have defined the scalar mixing angle $\sin \theta_h \equiv s_h$ as

$$s_h \simeq \frac{\kappa v v_S}{m_S^2 - m_h^2} + \mathcal{O}(\kappa^2). \tag{2.7}$$

Given that in eq. (2.6) only s_h appear instead of κ , we will focus on the former and express all physical observables in terms of it. In particular, we will assume that $s_h \ll 1$. Thus, for a small mixing, we conclude that the SM Higgs h is mostly constituted by the un-mixed Higgs h_0 with a small contamination of the un-mixed dark scalar S_0 . As a direct consequence of this mixing, the Higgs (dark Higgs) inherits all interactions involving S_0 (h_0) with an extra s_h suppression. Similarly, all SM-like Higgs physical couplings get suppressed by $c_h \equiv \cos \theta_h^{-3}$.

It is worth remarking that the Lagrangians in eqs. (2.1) and (2.2) represent, respectively, a particular combination of the standard vector and scalar renormalizable extensions of the SM. What makes this model special is the fact that the dark scalar interacts with the dark vector through the covariant derivative (2.5). Consequently, the modifications from the usual phenomenology of the vector and scalar portals will strongly depend on this dark gauge coupling. In order to quantify such changes, we will explore in this paper the regime in which the dark gauge interaction dominates the dynamics of the dark Higgs.

One last remark about the HAHM is in order. As it will be shown in sections 3 and 4, the sensitivity of the experiments considered here can reach regions in parameter space where $\epsilon \ll s_h$. Such a large parametric separation between the two

 $^{^2}$ We make a slight abuse of notation and use S to denote both the complex scalar before spontaneous symmetry breaking as well as the physical dark Higgs. The discrimination between the two should be clear from the context.

³Measurements of the Higgs coupling strength imposes that $c_h \gtrsim 0.9$, which in turn implies that $s_h \lesssim 0.1$ [20].

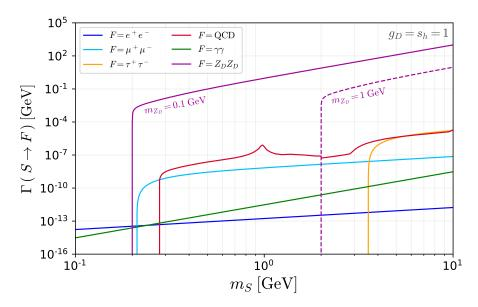


Figure 1. Dark Higgs partial decay widths into electrons (dark blue), muons (light blue), taus (orange), light hadrons, quarks and gluons (dark red), photons (green) and dark photons (purple) with $m_{Z_D}=0.1\,\mathrm{GeV}$ (solid) and $m_{Z_D}=1\,\mathrm{GeV}$ (dashed). We fixed the couplings to $g_D=1$ and $s_h=1$.

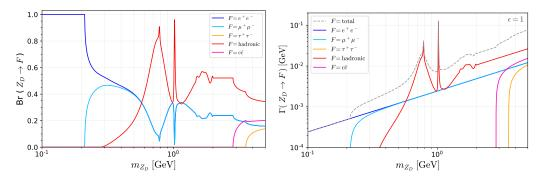


Figure 2. The left panel shows the branching ratio of the dark photon into electrons (dark blue), muons (light blue), taus (orange), hadrons and light quarks (red) and $c\bar{c}$ (pink). The right panel shows the dark photon total (dashed) and partial (solid) decay widths for a fixed kinetic mixing parameter $\epsilon = 1$.

couplings is not very natural, as the kinetic mixing parameter can receive contributions from two-loop diagrams that are proportional to s_h . In order to achieve $\epsilon \ll s_h$ we assume some degree of fine-tuning of the parameters.

2.2 Decay Widths of the Dark Sector

After spontaneous symmetry breaking, the dark Higgs covariant derivative in eq. (2.2) contains the following term

$$\mathcal{L}_{\text{scalar}} \supset g_D m_{Z_D} S Z_D^{\mu} Z_{D\mu}, \tag{2.8}$$

where we took $c_h \simeq 1$. If $m_S \geq 2 m_{Z_D}$, the corresponding decay width reads

$$\Gamma(S \to Z_D Z_D) = \left(\frac{g_D}{m_{Z_D}}\right)^2 \frac{1}{32\pi \, m_S} \left(m_S^4 - 4 \, m_S^2 m_{Z_D}^2 + 12 \, m_{Z_D}^4\right) \sqrt{1 - \frac{4m_{Z_D}^2}{m_S^2}} \,. \tag{2.9}$$

All other possible decay channels of S into SM states must proceed via the mixing with the Higgs and are therefore suppressed by s_h^2 . We give the formulas for other decay widths in appendix A. Since the width to dark photons is independent of s_h^2 , there is a particular regime where $\Gamma(S \to Z_D Z_D) \ll \Gamma_S(\text{total})$, thus reproducing the usual dark Higgs phenomenology, and the opposite regime $\Gamma(S \to Z_D Z_D) \simeq \Gamma_S(\text{total})$ in which the gauge sector dominates. For the latter scenario to hold, the condition

$$g_D \gg 7 \cdot 10^{-3} s_h \,, \tag{2.10}$$

must be satisfied, where we have used that $m_S \geq 2 m_{Z_D}$. In figure 1 we show the partial decay widths of the dark Higgs as a function of its mass, fixing $s_h = g_D = 1$. In particular, we highlight the Higgs-inherited contributions from charged leptons, photons and from QCD⁴ that scale with s_h^2 , and also show the width (2.9) for two dark photon masses. In the figure, we can clearly see the dominant behavior of $\Gamma(S \to Z_D Z_D)$.

Fixing the mass hierarchy $m_S \geq 2 m_{Z_D}$, the partial widths of the dark photon will not be affected by the scalar sector and will be thus described entirely by the kinetic mixing. The decay rate to fermions is then

$$\Gamma(Z_D \to \bar{f}f) = N_c \frac{(q_{\rm em}^f e \epsilon)^2}{12\pi} m_{Z_D} \left(1 + \frac{2m_f^2}{m_{Z_D}^2} \right) \sqrt{1 - \frac{4m_f^2}{m_{Z_D}^2}}, \tag{2.11}$$

where the number of colors $N_c = 3$ (1) for quarks (leptons), $q_{\rm em}^f = -1$ for charged leptons and $q_{\rm em}^f = 2/3 \, (-1/3)$ for *u*-type (*d*-type) quarks. In the range $0.2 \lesssim m_{Z_D}/{\rm GeV} \lesssim 2$, the decays of Z_D to hadrons are extremely relevant⁵. Above $m_{Z_D} \sim 2$ GeV, the perturbative QCD contribution, at first order given by eq. (2.11), dominates.

On the left panel of figure 2 we show the branching ratio of Z_D to charged fermions, hadrons and $c\bar{c}$ as a function of m_{Z_D} . For $m_{Z_D} \lesssim 0.5$ GeV, Z_D will mainly decay into a pair of charged leptons (electrons or muons), above this mass hadronic decays start to dominate but, except for the masses that correspond to hadronic resonances, leptonic decays can still make up for 10 to 30% of the total Z_D decays. On the right panel of figure 2 we show the partial and total decay width of the dark photon as a function of m_{Z_D} for $\epsilon = 1$.

⁴Here QCD denotes hadrons when $m_S \lesssim 2$ GeV and quarks and gluons for higher masses. The low-energy width to hadrons was taken from [21].

⁵For a recent evaluation of these hadronic decays, see for instance ref. [22].

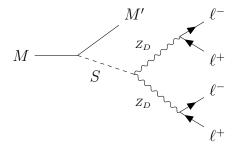


Figure 3. Representative diagram for the process we consider in our analysis of a meson M decaying to a SM state M' and a dark Higgs S, that subsequently decays to a pair of dark photons. See text for more details.

3 Limits from Hadronic Decays

We will be discussing here exotic meson decays involving dark particles in three experiments: the rare kaon decay experiment KOTO, LHCb and the *B*-factory Belle II. More precisely, we will be interested in observing how different is the HAHM phenomenology when compared to the one of the usual scalar and vector portals.

In section 2 we saw that the HAHM presents the feature of connecting both renormalizable portals via the dark gauge interaction given in eq. (2.8). This interaction can contribute to the dark Higgs decay width, as evidenced by eq. (2.9), and can even completely dominate the total width if the condition stated in eq. (2.10) is met. Since many searches for light scalars rely on Higgs-like decays that are suppressed by s_h [21, 23–26], having BR $(S \to Z_D Z_D) \simeq 1$ will deeply impact such searches. For the following analysis of KOTO, LHCb and Belle II, we will assume the condition given in eq. (2.10) to hold and thus that the dark Higgs decays 100% to a pair of dark photons. In this regime, each dark photon will afterwards decay to SM particles, which for our visible analysis we take to be a pair of charged leptons. Therefore, in a similar spirit to [27, 28], we consider novel signatures in meson decays with four leptons in the final state (see figure 3 for a representative diagram).

If the experimental signal is visible, *i.e.* the four leptons are being measured, the number of events at each experiment is given by

$$N_{\mathrm{evt}} = N_M \, \mathrm{BR} \left(M \to S + M' \right) \, P_{\mathrm{dec}} \left(l_{\mathrm{in}} \to l_{\mathrm{out}} \right) \, f_{\mathrm{geom}} \, \mathrm{BR} \left(Z_D \to \ell^- \ell^+ \right)^2 \, \varepsilon, \quad (3.1)$$

where N_M is the initial number of mesons produced, BR $(M \to S + M')$ is the branching ratio of the meson M to decay into S plus another SM state M' and $P_{\text{dec}}(l_{\text{in}} \to l_{\text{out}})$ is the total decay probability with $l_{\text{in,out}}$ the distances at which the particles enter and exit the detector, respectively. In eq. (3.1) we also consider the geometrical acceptance f_{geom} of the detector and the efficiency ε of detection. The decay probability above takes into account the fact that the dark particles can be long-lived and travel macroscopic distances. For the case of the dark photon the decay

length is controlled by its mass and the kinetic-mixing parameter ϵ , and can typically be long-lived for $\epsilon \lesssim 10^{-4}$. For the dark Higgs instead, under the assumption that $\Gamma_S(\text{total}) \simeq \Gamma(S \to Z_D Z_D)$, the decay length is dictated by the dark gauge coupling g_D . Considering not too small values of g_D , i.e. $g_D \gtrsim 10^{-3}$, and $m_S \gtrsim \mathcal{O}(0.1 \text{ GeV})$, we can guarantee that the dark Higgs decays promptly and the number of events will thus not depend on its decay length. In this situation we can rewrite the decay probability as

$$P_{\text{dec}}(l_{\text{in}} \to l_{\text{out}}) = P_{\text{dec}}^{Z_D, 1} P_{\text{dec}}^{Z_D, 2},$$
 (3.2)

where each $P_{\text{dec}}^{Z_D,i}$ is the probability for the *i*th dark photon to decay inside the detector and has the following expression

$$P_{\text{dec}}^{Z_D,i} = e^{-l_{\text{in}}^i/\lambda^i} - e^{-l_{\text{out}}^i/\lambda^i}, \tag{3.3}$$

with λ^i the corresponding decay length. If on the other hand the experiment relies on invisible signatures to constraint New Physics, we must guarantee that the dark particles escape the detector rather than falling inside of it. Still considering that the dark Higgs decays promptly, this condition is translated to having both dark photons escaping the detector, meaning that the decay probability of eq. (3.3) is modified to

$$P_{\text{dec}}^{Z_D,i} \to e^{-l_{\text{out}}^i/\lambda^i}$$
. (3.4)

In order to consider an invisible signal we must further modify eq. (3.1) by taking BR $(Z_D \to \ell^- \ell^+) \to 1$.

One very important property of the number of events is that, when considering that S decays solely to dark photons and promptly, we achieve a de-correlation between production and the decay probability. As we will see more explicitly, the production branching ratio of S will depend on the mixing angle s_h^2 , while the decay probability will depend on ϵ because only the dark photons might be long-lived. Hence, production and detection depend on different sets of parameters and so on different couplings. This will allow us to observe drastic changes on the present and future experimental sensitivity to the model. We again emphasize that this is only possible due to the dark gauge interaction shown in eq. (2.8).

3.1 KOTO

KOTO is an experiment at the Japan Proton Accelerator Research Complex (J-PARC) [16] dedicated to studying the CP-violating rare decay $K_L \to \pi^0 \nu \bar{\nu}$ aiming to measure the SM predicted branching fraction of $(3.00 \pm 0.30) \times 10^{-11}$ [29].

The K_L beam is produced by colliding 30 GeV protons from J-PARC Main Ring accelerator with a gold production target. The measured flux at the exit of the beam line is $2.1 \times 10^{-7} K_L$'s per protons on target (POT) [30], with the peak K_L momentum being 1.4 GeV, while a total of 3.05×10^{19} POT was collected from 2016 to 2018. The

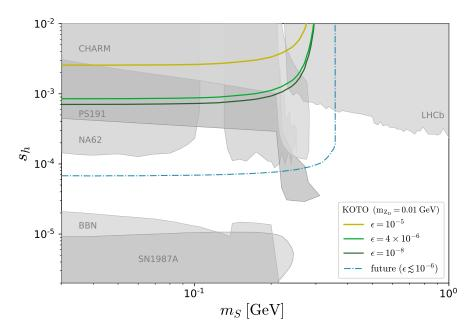


Figure 4. Current bound on the HAHM dark Higgs parameter space considering KOTO upper limit $BR(K_L \to \pi^0 X)$ [31] and fixing $m_{Z_D} = 0.01$ GeV. The different solid curves consider $\epsilon = 10^{-5}$ (yellow), 4×10^{-6} (green) and 10^{-8} (dark green). We show in blue dashed-dotted the maximum future sensitivity of the KOTO experiment assuming the SM prediction for $BR(K_L \to \pi^0 \nu \bar{\nu})$ can be attained. The gray regions represent the limits from the LHCb collider experiment $(B \to KS \text{ search})$ [23, 24], from proton beam dump experiments CHARM [21] and PS191 [32], from the fixed-target experiment NA62 [33], as well as the SN1987A [21] and BBN [34] constraints.

main background events to the $K_L \to \pi^0 \nu \bar{\nu}$ signal were estimated to be $K^{\pm} \to \pi^0 e^{\pm} \nu$, $K_L \to 3\pi^0$ and beam-halo $K_L \to 2\gamma$, contributing to a total of 1.22 ± 0.26 expected background events for the total data set [30]. The collaboration observed 3 events in the signal region, which is consistent with the expected background allowing them to place the bound $\text{BR}(K_L \to \pi^0 \nu \bar{\nu}) < 4.9 \times 10^{-9}$ at 90% CL [30]. According to ref. [31], the same number of K_L decays considered in this analysis as well as the same estimated background applies for $K_L \to \pi^0 X$, with X a neutral stable state, however, the acceptance is not the same. Taking into account the different acceptance they obtained the bound $\text{BR}(K_L \to \pi^0 X) < 3.7 \times 10^{-9}$ at 90% CL for a massless X.

We can translate this bound on a limit on the mixing s_h as a function of m_S , using the branching ratio of K_L decaying to a dark Higgs

$$BR(K_L \to \pi^0 S) = \frac{s_h^2}{\Gamma_{K_L}} \frac{2 \, p_S^{K\pi}}{m_K} \frac{|\mathcal{M}_K|^2}{16\pi \, m_K}, \qquad (3.5)$$

where $p_S^{K\pi} = \lambda^{1/2}(m_K^2, m_\pi^2, m_S^2)/(2 m_K)$ with $\lambda(a, b, c) = a^2 + b^2 + c^2 - 2(ac + ab + bc)$

and the matrix element \mathcal{M}_K , calculated in ref. [35], is

$$\mathcal{M}_K = -\frac{m_K^2}{v} \left[\frac{7}{18} \gamma_1 \left(1 - \frac{m_S^2 - m_\pi^2}{m_K^2} \right) - \frac{7}{9} \gamma_2 + \frac{1}{2} \frac{3\sqrt{2} G_F}{16\pi^2} \sum_{i=u,c,t} V_{id}^* m_i^2 V_{is} \right], \quad (3.6)$$

where m_K and Γ_{K_L} are, respectively, the neutral kaon mass and the K_L total decay width, m_{π} is the neutral pion mass, G_F is the Fermi constant, $V_{id,is}$ and m_i (i = u, c, t) are the CKM matrix elements and quark masses. The dominant contribution comes from the quark-W loop diagram given by last term of the amplitude. According to ref. [35], the parameter γ_1 can be extracted from data, resulting in $\gamma_1 \simeq 3.1 \times 10^{-7}$, while $\gamma_2 \ll \gamma_1$ and so it will be neglected here. The effect of the γ_1 term amounts to decrease the main contribution by $\sim 14\%$. Considering all this we may re-write eq. (3.5) as

$$BR(K_L \to \pi^0 S) \approx 7.5 \times 10^{-3} s_h^2 \frac{2 p_S^{K\pi}}{m_K},$$
 (3.7)

where the numerical pre-factor can vary between 7.3 and 7.8 due to the weak dependence on m_S . Since we are in the regime in which the dark Higgs decays promptly to a pair of dark photons, the experimental constraint on $BR(K_L \to \pi^0 X)$ does not apply directly to $BR(K_L \to \pi^0 S)$, but rather to the following effective branching ratio

$$BR_{\text{eff}} \equiv BR(K_L \to \pi^0 S) BR(S \to Z_D Z_D) P_{\text{dec}}^{Z_D, 1} P_{\text{dec}}^{Z_D, 2}, \tag{3.8}$$

where $P_{\text{dec}}^{Z_D,i}$ is the probability of the dark photon to decay outside the KOTO detector, given by eq. (3.4). The quantity above takes into account the fact that the dark photons must necessarily escape in order to contribute to the signal searched by KOTO. We then see from eq. (3.8) that, for given values of m_{Z_D} and ϵ , we can set limits on the $m_S \times s_h$ plane by requiring that $BR_{\text{eff}} \leq BR(K_L \to \pi^0 X)$.

To estimate the effective branching ratio of eq. (3.8) we simulate a K_L flux according to ref. [36] with approximately $6.4 \cdot 10^{12}$ kaons produced and consider the decay volume used in refs. [30, 31]. The geometry of the KOTO detector is implemented in MadDump [37], that, together with the initial K_L flux, allowed us to compute the decay probabilities of the dark photons.

We show in figure 4 these limits for some choices of the kinetic-mixing parameter ϵ and the dark photon mass $m_{Z_D}=0.01$ GeV. We see that, in general, the bounds depend strongly on the dark photon parameters, in particular, KOTO looses sensitivity as ϵ grows and gains sensitivity as the kinetic-mixing diminishes until saturating around $\epsilon \sim 10^{-6}$ (for $\epsilon \lesssim 10^{-6}$ all Z_D 's will decay outside KOTO). This behavior owes to the fact that the KOTO experiment is prone to measure/constrain an invisible signal; if the dark photons decay inside the detector, the event is vetoed and does not contribute to the signal. As such, for any point in the $m_S \times s_h$ plane that is excluded, we can also exclude all points in the $m_{Z_D} \times \epsilon$ plane for which the dark photons have a larger life-time. This point is made more explicit in figure 5, where

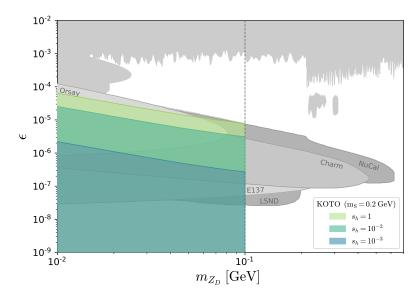


Figure 5. Limits from KOTO translated to the dark photon parameter space of the HAHM, where we have fixed $m_S = 0.2$ GeV and colored regions are excluded for $s_h = 1$ (light green), 10^{-2} (green) and 10^{-3} (blue green). The regions extend down to $\epsilon = 0$. The other gray bounds are dark photon limits coming from the following experiments: APEX [40], A1 [41, 42], PS191 [43], NuCal [25, 44], CHARM [45], E137 [46, 47], Orsay [47], BaBar [48], KLOE [49–51], BESIII [52], LHCb [53, 54], NA48 [55] and LSND [56, 57].

we plot the excluded region in the dark photon parameter space for some values of s_h and $m_S = 0.2$ GeV. Contrary to what one would naively expect, the experiment excludes all the values of ϵ below a certain maximal value which is a function of $m_{ZD}{}^6$. However, these upper bounds are conditional upper bounds: they depend on s_h . In figure 4 we also present an estimate of the future sensitivity of KOTO to the model for values of the kinetic-mixing smaller than $\sim 10^{-6}$, considering that the experiment will be able to measure the SM branching ratio $\text{BR}(K_L \to \pi^0 \bar{\nu} \nu)$. It is thus clear that KOTO is already able to constraint the dark photon HAHM parameter space in a non-trivial way for $m_{Z_D} \lesssim 0.1$ GeV, and that it will in the future be able to put novel constraints on the dark Higgs parameters as well for $m_S \lesssim 0.3$ GeV.

3.2 LHCb

The LHCb experiment at the Large Hadron Collider (LHC) at CERN was conceived to perform precision measurements of CP violation and rare B meson decays. They have studied B^{\pm} production in pp collisions at the center of mass energies of 7 TeV and 13 TeV, reporting the production cross-sections $\sigma(pp \to B^{\pm}X, \sqrt{s} = 7 \text{ TeV}) = (43.0 \pm 3.0) \,\mu\text{b}$ and $\sigma(pp \to B^{\pm}X, \sqrt{s} = 13 \text{ TeV}) = (86.6 \pm 6.4) \,\mu\text{b}$ summed over both charges and integrated over the transverse momentum range $0 < p_T < 40$

⁶For values of ϵ between 10^{-10} and 10^{-17} we also have bounds coming from Big-Bang Nucleosynthesis and Cosmic-Microwave-Background [38, 39].

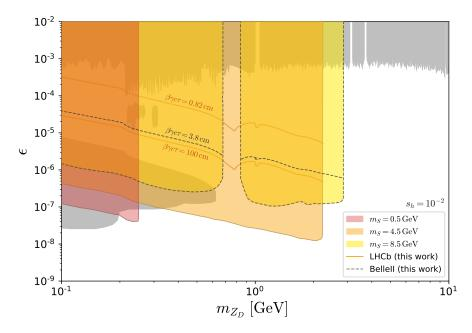


Figure 6. Expected sensitivity in the $m_{Z_D} \times \epsilon$ parameter space for the LHCb (solid) and Belle II (dashed) searches. The colors represent different dark photon mass choices, as indicated by the labels. The dashed black line crossing Belle II bound indicates where the dark photon decay length reaches 3.8 cm, which is the distance at which it enters the vertex detector, such that the signal can be recognized as displaced. Similarly, we indicate with the upper solid orange line the distance of the LHCb vertex discriminator. The lower solid line denotes the distance at which the dark photons exit the vertex detector of LHCb. Gray bounds represent the same dark photon exclusion limits as described in figure 5.

GeV and rapidity range $2.0 < \eta < 4.5$ [58]. These measurements which correspond, respectively, to 1.0 fb^{-1} and 0.3 fb^{-1} imply that about a few 10^{10} pairs of B^{\pm} were produced at each luminosity. This makes the LHCb detector ideal to look for $B \to KS$ decays⁷ in the mass range $0.6 \lesssim m_S/\text{GeV} \lesssim 5$. This is even more so if we think about the future upgrades that predict that the LHCb experiment will have accumulated a data sample corresponding to a minimum integrated luminosity of 300 fb^{-1} [59] by the start of the next decade.

Taking the B^{\pm} mesons to decay into kaons and a dark Higgs, the signature we look for in LHCb is therefore $B^{\pm} \to K + 4\ell$, where K includes several different kaon states (see below). Opposed to the case of KOTO, the 4 leptons in the final state must be reconstructed in order for the corresponding branching ratio to be measured, thus characterizing a visible signal. As discussed in section 3, the formula for the number of events in this case is given by eq. (3.1), with the relevant branching ratio

⁷We do not consider decays of neutral states, namely B^0/\bar{B}^0 , because the identification and reconstruction of $K_{L,S}$ is experimentally much more challenging. We estimate that these modes, however, would only increase by a few percent the sensitivity we present here.

being

$$BR(B^{\pm} \to KS) = s_h^2 \frac{|g_{sb}|^2}{\Gamma_B} \frac{2 \, p_S^{BK}}{m_B} \frac{|\langle K | \bar{s}_L b_R | B^{\pm} \rangle|^2}{16\pi \, m_B} \,, \tag{3.9}$$

where $p_S^{BK} = \lambda^{1/2}(m_B^2, m_K^2, m_S^2)/(2 m_B)$, Γ_B is the B^{\pm} total decay width, m_B is the B^{\pm} mass, m_K is the mass of the appropriate kaon state, g_{sb} is the contribution from the electroweak sbW-loop diagram

$$g_{sb} = \frac{m_b}{v} \frac{3\sqrt{2} G_F}{16\pi^2} \sum_{i=uct} V_{is}^* m_i^2 V_{ib}, \tag{3.10}$$

and the matrix elements $\langle K|\bar{s}_Lb_R|B^\pm\rangle$ depend on the parity and spin of the final kaon. We summarize all the expressions for them in appendix B. Then, in eq. (3.1) the geometric acceptance is given approximately by $2 \lesssim \eta \lesssim 5$ and the baseline distances taken for the detector are $l_{\min} = 0$ and $l_{\max} = 20$ m [17]. Finally, the efficiency is the combination of the efficiencies for particle identification and reconstruction, which are respectively given by 0.9/0.97/0.95 and 0.96 for electrons/muons/kaons [60]. The values for these efficiencies hold if the respective particles fall inside the vertex locator detector near the interacting point (up to 1 m along the beam axis). If the dark photons are sufficiently long-lived such that they decay outside the vertex locator, we expect that the reconstruction efficiency diminishes.

In order to compute exclusion regions in the parameter space, we need to have control over the background coming from the SM. Though the process $B^{\pm} \to K + 4\ell$ can take place in the SM, just as $B^{\pm} \to K + 2\ell$ does, the former has not yet been experimentally observed and we can thus only rely on theoretical estimates for its branching ratio. The most naive estimate⁸ is given by $BR(B^{\pm} \to K + 4\ell)_{SM} \ll$ ${\rm BR}(B^\pm \to K + 2\ell)_{\rm SM} \simeq 10^{-6}$, while the same branching ratio is in the HAHM case roughly BR $(B^{\pm} \to K + 4\ell)_{\text{HAHM}} \simeq 0.5 \times s_h^2$ for a prompt signal and $m_S = 0$. Whence, we see that if $s_h \gtrsim 10^{-3}$, the signal of the HAHM is much larger than the SM one and we can thus neglect the SM contribution to the background. If, however, the process in the SM and in the model have similar branching ratios, it may be quite difficult to distinguish them if the decay is prompt. In this case, to be able to ignore the SM background we can rely on the long-lived nature of the dark photons and impose the signal to be exclusively displaced, i.e. that the decays of the dark photons occur some distance away from the interaction point. This requirement puts a lower bound on the decay length $d = \beta \gamma c \tau$ of the dark photons that can be probed, whose precise value depends on the spatial resolution of each experiment. In the case of LHCb, this value is approximately 0.8 cm [17]. Note, however, that this requirement could be relaxed if one used the distribution of the reconstructed mass of the pair of leptons with the same flavor, to discriminate between signal and background. This distribution would have a peak at the m_{Z_D} mass in the case of the HAHM signal

⁸A recent calculation for kaon decaying to 4 leptons reads BR $(K^+ \to \pi^+ + 4\ell) \sim \mathcal{O}(10^{-11})$ [62].

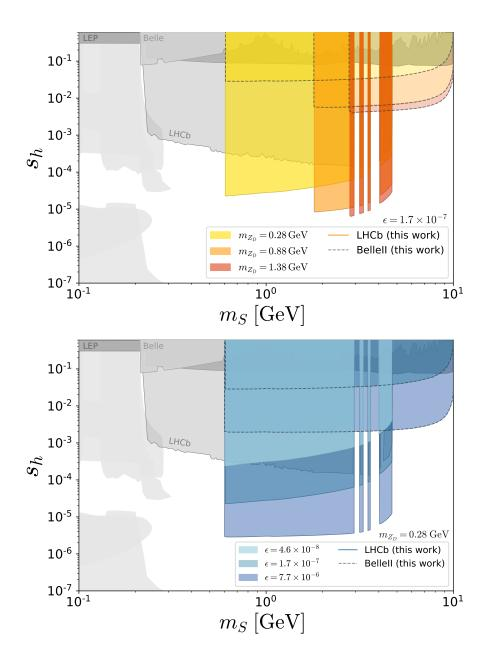


Figure 7. In the upper panel we show the expected bounds in the $m_S \times s_h$ plane for the LHCb search (solid) and the future sensitivity projection for the Belle II search (dashed). The colors denote different dark photon mass choices, as indicated in the labels. We fixed the kinetic mixing parameter to $\epsilon = 1.6 \times 10^{-7}$. The lower panel shows the same projection, but for a fixed dark photon mass of $m_{Z_D} = 0.28$ GeV and varying kinetic mixing parameter values according to the labels. In both figures, the vetoed regions represent the meson resonances that we have considered as irreducible backgrounds and the gray bounds are similar to the ones of figure 4 with the addition of the limits from Belle [26] and LEP [61].

that could be used to mitigate the SM background. We will refrain from including this here, but this could potentially improve the final sensitivity.

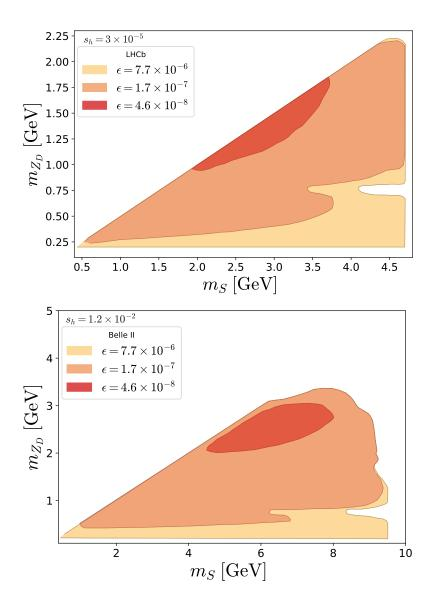


Figure 8. Regions on the $m_S \times m_{Z_D}$ parameter space for the LHCb (upper panel) and Belle II (lower panel) searches that satisfy $N_{\rm evts} \geq 3$. The colors denote different choices for the kinetic mixing value, as indicated in the labels. The sine of the mixing angle was fixed to $s_h = 3 \times 10^{-5}$ ($s_h = 1.2 \times 10^{-2}$) in the upper (lower) panel.

To compute the number of events from eq. (3.1) we have simulated a B^{\pm} meson flux with Pythia8 [63] using the heavy quark mode. The implementation of the detector geometry and the computation of the decay probability was done through MadDump using the UFO model of ref. [6].

Our results are shown in figures 6 and 7. In figure 6 the solid curves represent the exclusion regions in the dark photon parameter space at 95% C.L. for LHCb, that corresponds to 3 events. We fix $s_h = 10^{-2}$ to avoid the SM background in the prompt region, and we indicate the solid line corresponding to $\beta \gamma c\tau = 0.82$ cm, below which

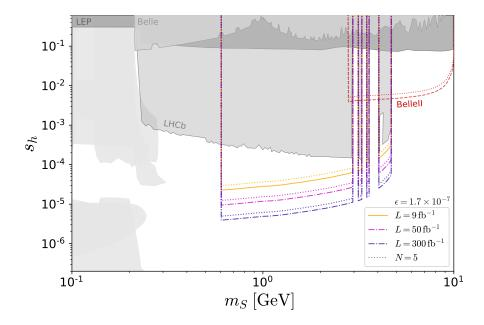


Figure 9. Projected sensitivities on the dark Higgs parameter space for the LHCb (solid) and Belle II (dashed) searches considering the current LHCb integrated luminosity (orange), and the future reach perspectives of $L=50\,\mathrm{fb^{-1}}$ (pink) in Run 3-4 and $L=300\,\mathrm{fb^{-1}}$ (purple) in Run 5-6 [59]. The dotted lines are the corresponding N=5 events curves that represent the discovery sensitivities. We fixed the dark photon mass to $m_{Z_D}=0.28\,\mathrm{GeV}$ for the LHCb curves and to $m_{Z_D}=1.38\,\mathrm{GeV}$ in the Belle II curves. The kinetic mixing parameter was fixed to $\epsilon=1.7\times10^{-7}$. The remaining gray excluded regions are similar to the ones in figure 7.

the signal is displaced. From the plot it is clear that we can achieve a very large sensitivity in ϵ , which is due to the fact that the production depends only on s_h^2 and not on ϵ . We also observe a strong dependence on the mass of the dark Higgs, that in particular sets a maximum value for the dark photon mass. In figure 7 instead we show the same in the dark Higgs parameter space, fixing the value of ϵ (m_{Z_D}) on the upper (lower) panel, while the colors denote different choices of m_{Z_D} (ϵ). All values of ϵ are chosen in order to give displaced signals. We see that we lose sensitivity as we raise the mass of the dark photon, due to the kinematics of $S \to Z_D Z_D$, and as we lower the kinetic-mixing, since then the Z_D 's start to decay outside the detector. It is important to note that although we indicate in gray previous dark Higgs searches, they should be viewed with caution as they were not derived for the HAHM model where the dark Higgs decays in a completely different way. We can see this point explicitly for the case of the LHCb, in which the previous search in gray and our bounds cover different regions of the parameter space.

In figure 8 we show instead the contour regions for a given number of events in the $m_S \times m_{Z_D}$ plane while fixing the couplings, here each colored region satisfy $N_{\text{evts}} \geq 3$

for distinct values of ϵ . From such a plot we can better understand the kinematics of this process and its interplay with different experiments. On the upper panel we show the contours for LHCb and bring attention to three features: i) the curves vary smoothly with m_S , as $\mathrm{BR}(S \to Z_D Z_D) \simeq 1$ and P_{dec} is independent of the dark Higgs width; ii) the dependence on m_{Z_D} is very sizable, due to $N_{\mathrm{evts}} \propto \mathrm{BR}(Z_D \to \ell^- \ell^+)^2$; iii) the number of events grow with the masses and are the largest near the threshold $m_S \to 2 \, m_{Z_D}$. This latter point follows from the fact that as $m_S \to 2 \, m_{Z_D}$, the dark photons are produced more collimated and thus tend more frequently to fall inside the geometric acceptance of LHCb.

Finally, in figure 9 we show by the dotted lines the projected discovery sensitivity (5 events) in the plane $m_S \times s_h$ for the LHCb experiment assuming $m_{Z_D} = 0.28$ GeV and $\epsilon = 1.7 \times 10^{-7}$ and three different integrated luminosities L = 9 (orange), 50 (pink) and 300 (purple) fb⁻¹ [59].

3.3 Belle II

The Belle II experiment [19] is operating at the asymmetric SuperKEKB e^+e^- (4 GeV/7 GeV) collider aiming to collect about a billion $\Upsilon(4S)$ events in about ten years of data taking. The idea is to work in the intensity frontier to try to observe signatures of BSM particles and processes by means of measuring rare flavor physics reactions at lower energies with very high precision and at the same time improve the measurements of the SM parameters [18]. Although the range of beam energies covers from the $\Upsilon(1S)$ up to the $\Upsilon(6S)$ resonance, the main contributions for our signal comes from $\Upsilon(1S, 2S, 3S)$ as they have larger branching ratios to leptons. We will assume here Belle II will take data equivalent to 40 times Belle running luminosity in each of these modes according to table 2 of ref. [18], i.e. 240 fb⁻¹, 10^3 fb⁻¹ and 120 fb⁻¹, respectively, for $\Upsilon(1S)$, $\Upsilon(2S)$ and $\Upsilon(3S)$, corresponding to 4×10^9 , 6.3×10^9 and 4.8×10^8 events.

The signal here is $\Upsilon \to \gamma S$ and the corresponding branching ratio can be obtained in terms of BR($\Upsilon \to e^+e^-$) as

$$BR(\Upsilon \to \gamma S) = \frac{s_h^2 m_b^2 G_F}{\sqrt{2}\pi\alpha} \left[1 - \frac{m_S^2}{m_\Upsilon^2} \right] BR(\Upsilon \to e^+ e^-), \qquad (3.11)$$

where $\alpha = e^2/4\pi$ is the fine structure constant and $m_{\Upsilon} = 9460, 10023$ and 10355 MeV for $\Upsilon(1S)$, $\Upsilon(2S)$ and $\Upsilon(3S)$, respectively. Both $\Upsilon(1S, 2S) \to e^+e^-$ have been experimentally observed with BR($\Upsilon(1S) \to e^+e^-$) = 0.0238 and BR($\Upsilon(2S) \to e^+e^-$) = 0.0191, while $\Upsilon(3S) \to e^+e^-$ has been seen and BR($\Upsilon(3S) \to e^+e^-$) is estimated to be 0.021 according to the Review of Particle Physics [20]. From this we expect a branching ration BR($\Upsilon \to e^+e^-$) $\sim 4 \times 10^{-4} s_h^2$ for $m_S \to 0$. We also expect a non-vanishing SM background in this case. The four lepton electromagnetic decay of the quarkonia $\Upsilon \to \ell^+\ell^-\ell'^+\ell'^-$ has not yet been observed, but they are predicted to have a branching ratio of about 10^{-5} [64], from which we estimate BR($\Upsilon \to \ell^+\ell^-\ell'^+\ell'^-\gamma$) $\sim 10^{-7}$

for the SM. To avoid this background we can use the same strategies as in section 3.2. If we search for displaced signals, we will select signal events when the dark photon decays after the innermost layer of the silicon vertex detector at 3.8 cm. If the signal is prompt, we can either impose that the HAHM signal is much larger than the SM contribution, which in this case holds for $s_h \gtrsim 10^{-2}$, or by studying the kinematical distributions of the leptons ⁹.

For the computation of the decay probability P_{dec} in eq. (3.1), we implemented inside MadDump the Belle II spectrometer volume as a 738 cm long cylinder with a radius of 348 cm. The interaction point is dislocated 45 cm from the center of the detector in the z (beam) direction due to the beam asymmetry. Furthermore, the geometric acceptance of the experiment is $17^{\circ} < \theta < 150^{\circ}$, where θ is the polar angle with respect to the displaced interaction point [19]. For the detection efficiency, we considered a factor of 0.95 for each lepton identification [18], which accounts to a overall factor of $\varepsilon = (0.95)^4$.

In figure 6 we show the predicted sensitivity for the signal at Belle II in the plane $m_{Z_D} \times \epsilon$ for $m_S = 8.5$ GeV and $s_h = 10^{-2}$. There we also show a dashed line for $\beta \gamma c \tau = 3.8$ cm, marking the dark photon decay length d corresponding to the entrance of the vertex detector. Beyond this point the signal can be deemed to be displaced at Belle II. Clearly here we can profit from the relatively large quarkonia masses to access m_{Z_D} up to ~ 5 GeV but the signal dies for $m_S \gtrsim 2 \, m_{Z_D}$ as in this case the Z_D 's are produced collimated and so can escape detection. Similarly, in figure 7 we show by a dashed line the sensitive region in the plane $m_S \times s_h$ for Belle II and $\epsilon = 1.7 \times 10^{-7}$ (upper panel) and $m_{Z_D} = 0.28$ GeV (lower panel). Although the sensitivity to s_h is about three orders of magnitude less than that of LHCb, it extends to $m_S \sim 10$ GeV in a region not covered by any other experiment.

As before, we show in the lower panel of figure 8 the $N_{\rm evts} \geq 3$ contour regions in the $m_S \times m_{Z_D}$ plane for Belle II. We notice that the contours have similar properties to the ones of LHCb in the left panel, except for the loss of sensitivity in the large mass region as stressed previously. We can also see in figure 9, as an illustration, the expected discovery sensitivity (5 events) of Belle II to the HAHM dark Higgs in the plane $m_S \times s_h$, for $m_{Z_D} = 1.38$ GeV and $\epsilon = 1.7 \times 10^{-7}$ (red dotted line).

4 Higgs Invisible Decay

In the HAHM the SM Higgs-like scalar h can decay to dark particles, that can potentially contribute to its invisible width as long as they evade detection. The search for invisible decays of the SM Higgs at the LHC resulted in the current limit BR^{exp}($h \rightarrow$ invisible) < 0.19 [65]. On the other hand, its total decay width

⁹In this particular case of vector meson decays, the invariant mass distribution of lepton pairs in the SM would present a slight linear growth in the region $3 < m_{Z_D}/\text{GeV} < 9$ (see figure 5 of ref. [64]).

 $\Gamma_{\text{total}}^{\text{exp}} = 3.2 \pm_{2.2}^{2.8}$ MeV has been experimentally obtained by CMS using the on-shell and off-shell production in four-lepton final states under the assumption of a coupling structure similar to the SM one [66]. These experimental results allow us to use our predictions for the invisible branching ratio of the HAHM at CMS to constrain a new region of the model parameter space.

Analogous to eq. (3.8) we have used in the case of the KOTO experiment, we define an effective branching ratio of h as

$$BR_{\text{eff}}^{\text{inv}} \equiv BR(h \to \text{invisible})|_{\text{HAHM}} = \frac{1}{\Gamma_{\text{total channel } i}^{\text{exp}}} \sum_{i} P_i^{\text{out}} \Gamma(h \to i), \qquad (4.1)$$

where i is a final state containing only dark particles, P_i^{out} is the corresponding probability for them to decay outside the detector and the sum is performed over all possible channels. Here we maintain our original assumption that the dark Higgs decays instantaneously inside the detector, such that only dark photons can be long-lived. Restricting ourselves to first order in s_h , on-shell intermediate states only and neglecting processes with extra suppression factors of ϵ or $1/v^2$, we find 4 possible channels: $h \to Z_D Z_D$, $h \to SS \to 4Z_D$, $h \to SZ_D Z_D \to 4Z_D$ and $h \to 3S \to 6Z_D$. The respective widths in the limit $m_{Z_D}, m_S \ll m_h$ are

$$\Gamma(h \to Z_D Z_D) \simeq \Gamma(h \to SS) \simeq \left(\frac{g_D s_h}{m_{Z_D}}\right)^2 \frac{m_h^3}{32\pi},$$
 (4.2)

and

$$\Gamma(h \to SZ_D Z_D) \simeq \frac{(g_D^2 s_h)^2}{3(64)^2 \pi^3} \frac{m_h^5}{m_{Z_D}^4} \left(1 - 12 \frac{m_{Z_D}^2}{m_h^2} + 108 \frac{m_{Z_D}^4}{m_h^4}\right),$$
 (4.3)

independent of m_S , the last expression being valid for $m_S \lesssim 10$ GeV. We do not show here the width for the case of the decay into 3 pairs of Z_D 's through $h \to SSS$ as it can be safely ignored. See appendix A for the complete expressions for all these widths as well as a visual illustration of their relevance given in figure 11. Since we assume S to be on-shell, the subsequent decay $S \to Z_D Z_D$ in eqs. (4.2) and (4.3) is obtained by multiplying the widths by the appropriate power of $BR(S \to Z_D Z_D)$, which is very close to 1 since we assume g_D satisfies eq. (2.10).

Before describing how we have simulated these decays at CMS in order to calculate P_i^{out} , let us comment on the size of each of these contributions to the h invisible decay width. We see from eq. (4.2) that the two main contributions to the total invisible decay width are $\Gamma(h \to Z_D Z_D) \simeq \Gamma(h \to SS)$, which are practically independent of m_S and will impose a constraint on $(g_D s_h)/m_{Z_D}$. The channel $h \to S Z_D Z_D$, is proportional to $g_D^4 m_{Z_D}^{-4}$, instead of to $g_D^2 m_{Z_D}^{-2}$ as the two aforementioned major channels. As a consequence, the latter channel will be more important at lower values of m_{Z_D} as long as $g_D \gtrsim 10^{-1}$. The last mode, $h \to SSS$, is at least two orders of magnitude smaller than the previous channels and can be neglected (see appendix A for the explicit expression and comparison with other decay widths).

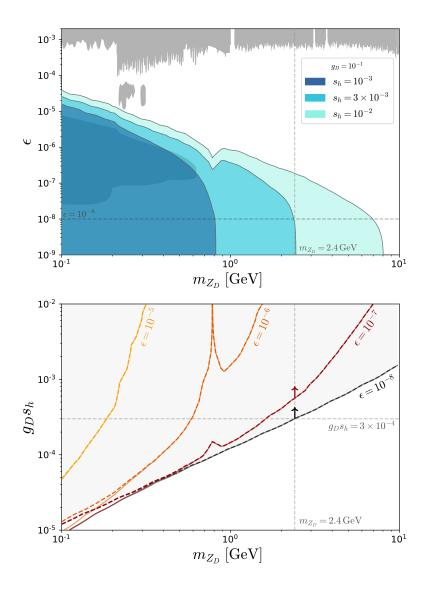


Figure 10. In the upper panel we show the bound on $m_{Z_D} \times \epsilon$ obtained by using the CMS limit BR $_{\rm eff}^{\rm inv} < 0.19$ [65] for $s_h = 10^{-3}$ (blue), 3×10^{-3} (cyan) and 10^{-2} (light blue) and dark gauge coupling fixed to $g_D = 10^{-1}$. In the lower panel we show the same, but in the plane $m_{Z_D} \times g_D s_h$ and for $\epsilon = 10^{-5}$ (yellow), 10^{-6} (orange), 10^{-7} (red) and 10^{-8} (black). The dependence on the dark Higgs mass m_S can be neglected in the mass range considered here. In the upper (lower) panel the curves are limited from above (below) by the condition that the dark photons must decay outside the CMS detector, but are unlimited from below (above). For a fixed value of m_{Z_D} we can read from the lower plot the exclusion limit on $g_D s_h$ for different choices of kinetic mixing ϵ , as indicated by the arow for $m_{Z_D} = 2.4$ GeV (vertical dashed grey line).

The decay probabilities in eq. (4.1) were computed by simulating the SM-like h boson in the vector boson fusion (VBF) production mode using MadGraph5 [67], assuming a center of mass energy of $\sqrt{s} = 13$ TeV. According to ref. [65], the VBF

production channel is not the only relevant one to the determination of BR^{exp}($h \rightarrow$ invisible), which includes gluon fusion and associated production as well. However, since VBF is the channel that most contribute to the bound, we use it as a benchmark to make our predictions. We have checked that the kinematical distributions of the simulated h are in good agreement with refs. [65, 68]. We then used these distributions to calculate the Z_D decay probabilities for each invisible decay channel by implementing the CMS detector geometry [69] in MadDump.

In the upper panel of figure 10 we show the exclusion region in the $m_{Z_D} \times \epsilon$ plane for three different scalar mixing values $s_h = 10^{-3}$ (blue), 3×10^{-3} (cyan) and 10^{-2} (light blue) and for $g_D = 10^{-1}$. As explained before, these limits do not depend on m_S as long as $m_S \ll m_h$. The upper limit of each curve represents the constraint that the produced dark photons should decay outside the CMS detector. The dip that appears close to $m_{Z_D} = 1$ GeV is a consequence of the appearance of several hadronic resonances in this energy range that affect the dark photon total width (see figure 2). We can also note that there is no lower bound since the production of dark photons does not depend on ϵ , so by decreasing its value the only effect is to increase the probability of outside decay. Hence, as we have seen for KOTO, the invisible decay sets a minimum allowed value for ϵ as a function of m_{Z_D} in a complementary way to the limits obtained with LHCb and Belle II. From the figure it is also clear that as we increase the value of $g_D s_h$ we can also exclude larger regions in the parameter space, since we are augmenting the Higgs invisible width.

The lower panel of figure 10 shows the exclusion region in the $m_{Z_D} \times g_D s_h$ parameter space for four different values of kinetic mixing $\epsilon = 10^{-5}$ (yellow), 10^{-6} (orange), 10^{-7} (red) and 10^{-8} (black). The dashed curves were made including only the two body decay channels $h \to Z_D Z_D$ and $h \to SS$, while the solid curves include also the $h \to SZ_D Z_D$ mode by considering a fixed $g_D = 10^{-1}$. The inclusion of this latter channel is relevant only for $g_D \gtrsim 10^{-1}$ and dark photon masses below 0.2 GeV, and accounts only for a slight deviation compared to the dashed lines. Hence, the mode $h \to SZ_D Z_D$ can be safely neglected and the Higgs invisible width becomes the weighted sum of the 2-body decay channels. Within this approximation and noticing that $P^{\text{out}} \leq 1$, the experiment loses sensitivity when

$$m_{Z_D} \to g_D s_h \sqrt{(2m_h^3)/(32\pi \Gamma_{\text{total}}^{\text{exp}} \text{BR}^{\text{exp}}(h \to \text{invisible}))} \sim 8 \times 10^3 g_D s_h.$$
 (4.4)

In a similar and more precise way, we can read off from the lower plot the bounds on the couplings while taking into account the effects of the dark photon decay probability. Choosing for example $m_{Z_D} = 2.4$ GeV and $\epsilon = 10^{-8}$, we can exclude $g_D s_h > 3 \times 10^{-4}$. If we lower the value of ϵ to 10^{-7} , this bound is softened to $g_D s_h \gtrsim 5 \times 10^{-4}$.

5 Discussion and Conclusions

We have studied the current limits and future sensitivities of accelerator experiments at the high intensity and precision frontier to a light realization of the dark sector of the HAHM. This means we have focused here on the scenario where both the dark Higgs S and the dark photon Z_D are light, i.e. have masses below 10 GeV. The HAHM presents an interesting combination of the scalar and vector renormalizable portals with an additional gauge interaction between the dark Higgs and the dark photon. This opens up a particularly interesting window that we explore in this paper, namely when the gauge sector dominates the dark Higgs decays. This regime is characterized by $\Gamma_S(\text{total}) \simeq \Gamma(S \to Z_D Z_D)$, which holds for $m_S \geq 2 m_{Z_D}$ and for gauge couplings that satisfy $g_D \gg 7 \times 10^{-3} s_h$.

In this scenario we have shown that accelerator experiments have sensitivity to explore the model and access the dark Higgs $(m_S \text{ and } s_h)$, the dark photon (m_{Z_D}) and ϵ) and the gauge (g_D) parameters. We have primarily studied the possibility of the light dark Higgs being produced by meson (kaons, B-mesons and Υ 's) decays in facilities like KOTO, LHCb and Belle II. In these experiments, after production, the dark Higgs in the assumed scenario can promptly decay to a pair of dark photons, which can subsequently decay outside or inside the detector volume, depending on the value of the kinetic mixing ϵ . On the one hand, if Z_D is sufficiently long-lived (small enough ϵ), it can decay outside the sensitive volume and be considered an invisible signal. On the other hand, if Z_D is sufficiently short-lived (large enough ϵ), it can decay inside the detector volume. In the latter case we have only explored $Z_D \to \ell^+\ell^-$ because of the cleaner signature and lower background. This strategy allowed us to decouple the S production mechanism (which depends on the mixing as s_h^2) from the decay of the Z_D (which depends on the kinetic mixing as ϵ^2). Each of the examined experiments are prone to scrutinize a different m_S, m_{Z_D} range and so they are complementary.

The rare kaon decay experiment KOTO can potentially provide the best limits for $m_S \lesssim 0.3$ GeV. We have considered KOTO's upper bound on BR($K_L \to \pi^0 X$) applied to S and long-lived Z_D 's that decay outside the detector. This experiment can currently set limits on the scalar mixing and the kinetic mixing parameters, that are respectively given by $s_h < 7 \times 10^{-4}$ for $m_S \lesssim 0.2$ GeV and $\epsilon \lesssim 7 (20) \times 10^{-7}$ for $m_{Z_D} = 0.1 (0.01)$ GeV. These limit can potentially improve by about an order of magnitude in the future, if KOTO achieves the SM sensitivity to $K_L \to \pi^0 \nu \bar{\nu}$.

The rare B-meson decay experiment LHCb can best explore the model in the range $0.5 \lesssim m_S/\text{GeV} \lesssim 5$. We have evaluated the sensitivity of this experiment to observe the dark Higgs in $B^{\pm} \to KS \to K + 4\ell$. In this region, current data can set bounds on $s_h \lesssim (10^{-3} - 10^{-5})$ depending on m_{Z_D} (except for some values of m_S which correspond to charmonium resonances) and considering that the Z_D decay is displaced (i.e. for $\epsilon \lesssim 10^{-4} - 10^{-5}$ depending on m_{Z_D}). If the Z_D decay is prompt,

limits on $m_{Z_D} \times \epsilon$ can be set if we consider larger values of s_h . For instance, if $s_h = 10^{-2}$ one can probe ϵ down to 10^{-7} and even a bit bellow, depending on m_S and m_{Z_D} . In the future, if the LHCb experiment collects data corresponding to 50 (300) fb⁻¹, these limits can be potentially improved by one (two) order(s) of magnitude.

The asymmetric e^+e^- collider Belle II is positioned to have the best sensitivity in the range $5 \lesssim m_S/\text{GeV} \lesssim 10$. At Belle II the dark Higgs can be produced and observed in the modes $\Upsilon(1\mathrm{S},2\mathrm{S},3\mathrm{S}) \to \gamma S \to \gamma + 4\ell$. We have shown that Belle II can probe down to $s_h \lesssim 3 \times (10^{-3} - 10^{-2})$ depending on m_{Z_D} and on ϵ , as long as the Z_D decay is displaced to avoid SM background. The displacement requirement can perhaps be relaxed by the experiment by using other kinematical distributions, such as the invariant mass of the pair of charged leptons, which is peaked in the case of the signal. This could increase Belle II's sensitivity to the model to some extent, but hardly by an order of magnitude.

Finally, we have examined the CMS experiment as it can indirectly probe a higher range of dark photon masses, $m_{Z_D} \lesssim 10$ GeV, basically independently of the value of $m_S \ll m_h$. This is also the only experiment that can provide some sensitivity to the gauge coupling g_D . Since in the HAHM h is a SM Higgs-like scalar, we were able to use the CMS limit on the BR^{exp}($h \to \text{invisible}$) and their measurement of the h total decay width to constrain $g_D s_h$ and m_{Z_D} . This is because in the envisage scenario there are several ways h can decay invisibly at CMS, given that Z_D decays outside the detector. As an example, we have shown that for $m_{Z_D} = 2.4$ GeV one can exclude $g_D s_h > 3 \times 10^{-4}$ as long as ϵ is sufficiently small to allow for a long-lived Z_D , i.e. $\epsilon \lesssim 10^{-7}$. Note that these CMS bounds could be combined to Belle II and lead to limits on g_D .

Acknowledgments

R.Z.F. were partially supported by Fundação de Amparo à Pesquisa do Estado de São Paulo (FAPESP) under contract 2019/04837-9 and Conselho Nacional de Desenvolvimento Científico e Tecnológico (CNPq). A.L.F was supported by FAPESP under contract 2022/04263-5. G.M.S. was supported by FAPESP under contract 2020/14713-2.

A Mixing with the SM and decay widths

A.1 Scalar sector mixing

Let us begin by discussing in more depth the scalar sector of the HAHM model. The relevant interactions are given by the scalar potential in eq. (2.3),

$$V(H,S) = -\mu^2 |H|^2 + \lambda |H|^4 - \mu_S^2 |S|^2 + \lambda_S |S|^4 + \kappa |H|^2 |S|^2.$$

Assuming that μ_S^2 , $\lambda_S > 0$, the dark Higgs develops a vacuum expectation value (vev) $\langle S \rangle = v_S/\sqrt{2}$ responsible for the spontaneous symmetry breaking of the $U(1)_D$ gauge symmetry, which in turn results in a mass term for the dark photon. Another consequence of the S getting a vev is that there will be mixing between the dark Higgs and the SM Higgs. In order to compute this mass mixing we need to consider the broken phase after both scalars acquire a vev

$$H \to \begin{pmatrix} 0 \\ (v + h_0)/\sqrt{2} \end{pmatrix}$$
, (A.1)

$$S \to \frac{(v_S + S_0)}{\sqrt{2}} \,, \tag{A.2}$$

where we already transformed the fields according to unitary gauge. Collecting the quadratic terms of the potential:

$$V(h_0, S_0) = \frac{1}{2} (h_0 \ S_0) \mathcal{M}_{hs}^2 \begin{pmatrix} h_0 \\ S_0 \end{pmatrix}$$
(A.3)

where the mass matrix is given by

$$\mathcal{M}_{hs}^2 = \begin{pmatrix} 2\lambda v^2 & \kappa v v_S \\ \kappa v v_S & 2\lambda_S v_S^2 \end{pmatrix}. \tag{A.4}$$

This matrix is diagonalized by the following orthogonal transformation

$$\begin{pmatrix} h \\ S \end{pmatrix} = \begin{pmatrix} \cos \theta_h - \sin \theta_h \\ \sin \theta_h & \cos \theta_h \end{pmatrix} \begin{pmatrix} h_0 \\ S_0 \end{pmatrix},$$
 (A.5)

with h and S the physical mass states (where we use the same label convention to the dark Higgs before and after the spontaneous breaking) and θ_h the scalar mixing angle, defined as

$$\tan^{2}(2\theta_{h}) = \frac{(2 \kappa v v_{S})^{2}}{(m_{h}^{2} - m_{S}^{2})^{2} - (2 \kappa v v_{S})^{2}}$$

$$\simeq \left(\frac{2 \kappa v v_{S}}{m_{h}^{2} - m_{S}^{2}}\right)^{2} + \mathcal{O}(\kappa^{4}),$$
(A.6)

assuming the limit of small κ . The Higss and dark Higgs squared masses, m_h^2 and m_S^2 , respectively, are the eigenvalues of the mass matrix \mathcal{M}^2 , given by

$$m_{h,S}^2 = \lambda v^2 + \lambda_S v_S^2 \pm \sqrt{v^4 \lambda^2 + v_S^4 \lambda_S^2 + v^2 v_S^2 (\kappa^2 - 2\lambda \lambda_S)},$$
 (A.7)

where we already considered a specific mass hierarchy $m_h > m_S$, which is the relevant one for our study. Now, in the limit where $\kappa \ll 1$, *i.e.* in the limit of small mixing angles, we have that

$$\tan 2\theta_h \simeq 2\theta_h \simeq \frac{2 \kappa v v_S}{m_S^2 - m_h^2},$$
 (A.8)

and, hence, $s_h \equiv \sin \theta_h \simeq \theta_h$, such that

$$s_h \simeq \frac{\kappa v v_S}{m_S^2 - m_h^2} \,. \tag{A.9}$$

In this limit, the mass eigenvalues become

$$m_h^2 = 2\lambda v^2 + 2s_h^2(\lambda v^2 - \lambda_S v_S^2),$$
 (A.10)

$$m_S^2 = 2\lambda_S v_S^2 - 2s_h^2 (\lambda v^2 - \lambda_S v_S^2),$$
 (A.11)

up to order κ^2 . Note that the SM-like Higgs mass would be only corrected from the SM value $m_h^{\rm SM}=2\lambda v^2$ by a small factor proportional to the sine of the mixing angle. The fields will also mix according to

$$h_0 = c_h h + s_h S$$
, $S_0 = c_h S - s_h h$, (A.12)

where $c_h \equiv \cos \theta_h \simeq 1 + \mathcal{O}(\kappa^2)$.

A.2 Gauge sector mixing

In the neutral gauge sector, the mixing is realized by the kinetic mixing with the hypercharge gauge boson of eq. (2.1)

$$\mathcal{L}_{ZB} = -\frac{1}{4}\hat{B}_{\mu\nu}\hat{B}^{\mu\nu} - \frac{1}{4}\hat{Z}_{D\mu\nu}\hat{Z}_{D}^{\mu\nu} - \frac{\epsilon}{2c_W}\hat{B}_{\mu\nu}\hat{Z}_{D}^{\mu\nu},$$

that can be canonically normalized according to the field redefinitions

$$\hat{Z}_D^{\mu} = \eta \tilde{Z}_D^{\mu},$$

$$\hat{B}^{\mu} = B^{\mu} - \frac{\epsilon}{c_W} \eta \tilde{Z}_D,$$
(A.13)

with $\eta = 1/\sqrt{1 - \epsilon^2/c_W^2}$. Using eq. (A.13) after the scalars acquire a vev will generate a mass mixing between the gauge bosons. The relevant terms emerge from the kinetic terms of the scalars,

$$|D_{\mu}S|^2 + |D_{\mu}H|^2 \supset \frac{1}{2} \left(Z^0 \ \tilde{Z}_D \right) \mathcal{M}_{ZZ_D}^2 \begin{pmatrix} Z^0 \\ \tilde{Z}_D \end{pmatrix}, \tag{A.14}$$

where we have used eqs. (2.4) and (2.5). In the equation above, Z^0 denotes the SM Z^0 -boson while the mass matrix is

$$\mathcal{M}_{ZZ_D}^2 = m_{Z^0}^2 \begin{pmatrix} 1 & \eta t_W \epsilon \\ \eta t_W \epsilon & \eta^2 t_W^2 \epsilon^2 + \delta^2 \end{pmatrix}, \tag{A.15}$$

with m_{Z^0} the SM Z^0 -boson mass, $t_W = s_W/c_W$ and $g_D v_S = m_{Z^0} \delta$. The physical states Z and Z_D are obtained diagonalizing the matrix above via the orthogonal transformation

$$\begin{pmatrix} Z \\ Z_D \end{pmatrix} = \begin{pmatrix} \cos \alpha & \sin \alpha \\ -\sin \alpha & \cos \alpha \end{pmatrix} \begin{pmatrix} Z^0 \\ \tilde{Z}_D \end{pmatrix}, \tag{A.16}$$

where

$$\tan 2\alpha = \frac{2\eta t_W \epsilon}{1 - \delta^2 - \eta^2 t_W^2 \epsilon^2}.$$
 (A.17)

In the scenario where $m_Z \gg m_{Z_D}$, which is the relevant hierarchy we are interested in, and also for suppressed kinetic mixing, we end up with

$$m_{Z_D}^2 \simeq \delta^2 m_{Z^0}^2 (1 - \epsilon^2 t_W^2) \,,$$
 (A.18)

$$m_Z^2 \simeq m_{Z^0}^2 (1 + \epsilon^2 t_W^2)$$
. (A.19)

Hence, we can see that the SM-like Z-boson mass will suffer a correction proportional to ϵ^2 . Similarly we have

$$Z^0 \simeq Z - \epsilon t_W Z_D \,,$$
 (A.20)

$$\tilde{Z}_D \simeq Z_D + \epsilon t_W Z$$
 (A.21)

A.3 Decay widths

Considering that the masses of the dark particles satisfy $m_{Z_D} \lesssim \mathcal{O}(5 \text{ GeV})$ and $2m_{Z_D} \leq m_S \lesssim \mathcal{O}(10 \text{ GeV})$, only a few interactions become relevant. In the neutral gauge sector we have up to first order in the couplings

$$\mathcal{L}_{NC} = g' B_{\mu} J_{B}^{\mu} + g W_{3\mu} J_{3}^{\mu}$$

$$\simeq e A_{\mu} J_{EM}^{\mu} - \epsilon e Z_{D\mu} J_{EM}^{\mu},$$
(A.22)

with J_B^{μ} , J_{3}^{μ} , $J_{\rm EM}^{\mu}$ the respective currents. Hence, the dark photon couples to the SM via a photon-like current suppressed by an extra factor of ϵ . The scalar sector has many more interactions, but only a few are important for our purposes. These are given by

$$\mathcal{L}_{\text{int}} \supset g_D m_{Z_D} S Z_{D\mu} Z_D^{\mu} + s_h \sum_f \frac{m_f}{v} S \bar{f} f, \tag{A.23}$$

where we made use of the relation $m_{Z_D} = g_D v_S$. The first term above comes from the kinetic term $|D_{\mu}S|^2$ while the second are the interactions with the fermions inherited from the Higgs. For more details on all other possible interactions, we refer to [6].

With eq. (A.22) we can compute the partial widths of the dark photon to a pair of fermions:

$$\Gamma(Z_D \to \bar{f}f) = \frac{(\epsilon e q_{\rm em}^f)^2 N_c}{12\pi} m_{Z_D} \left(1 + \frac{2m_f^2}{m_{Z_D}^2} \right) \sqrt{1 - \frac{4m_f^2}{m_{Z_D}^2}}, \tag{A.24}$$

where $N_c = 3(1)$ for quarks (leptons) and $q_{\rm em}^f$ is the electromagnetic charge of the fermion. Note that for dark photon masses below 2 GeV the perturbative calculation to quarks is not valid, since the physical degrees of freedom are hadrons. In this case we use the R-ratio [70] to re-scale the width to muons as

$$\Gamma(Z_D \to \text{hadrons}) = R(m_{Z_D}^2)\Gamma(Z_D \to \mu^- \mu^+),$$
 (A.25)

using that $R(s) = \sigma(e^-e^+ \to \text{hadrons})/\sigma(e^-e^+ \to \mu^-\mu^+)$ for a center of mass energy s. A plot of partial and total widths, together with the respective branching rations is given in figure 2. Note that the branching ratios are independent of ϵ .

The case of the dark Higgs is a bit more subtle. From the mixing in eq. (A.12), the dark Higgs inherits all Higgs couplings suppressed by a factor of s_h . Therefore, the widths to pair of fermions, photons and gluons are given by expressions similar to that of the Higgs. We report here explicitly the decay of S to fermions:

$$\Gamma(S \to \bar{f}f) = \frac{N_c s_h^2 m_f^2}{8\pi v^2} m_S \left(1 - \frac{4m_f^2}{m_S^2}\right)^{3/2}.$$
 (A.26)

As in the case of the dark photon, if $m_S \lesssim 2$ GeV, then the perturbative calculation to quarks and gluons does not hold and we need to perform decays directly to hadrons. However, we do not posses a R-ratio for scalars, thence we must rely solely on theoretical computations. To this end, we use the results from ref. [21]. Finally, given the hierarchy $2m_{Z_D} < m_S$, we have the additional width to a pair of dark photons coming from the first term in eq. (A.23)

$$\Gamma(S \to Z_D Z_D) = \left(\frac{g_D}{m_{Z_D}}\right)^2 \frac{1}{32\pi m_S} (m_S^4 - 4 m_S^2 m_{Z_D}^2 + 12 m_{Z_D}^4) \sqrt{1 - \frac{4m_{Z_D}^2}{m_S^2}} . \quad (A.27)$$

We show in figure 1 all the partial widths of the dark Higgs, including the ones to hadrons and to two photons.

In section 4 it will be necessary to compute novel decay channels of the Higgs to dark sector particles. The Lagrangian that induces such decays is

$$\mathcal{L}_{\text{int}} \supset \frac{s_h g_D}{4m_{Z_D}} \left(m_h^2 + 2m_S^2 \right) hSS + s_h g_D m_{Z_D} h Z_D^{\mu} Z_{D\mu} + \frac{\lambda_S s_h}{4} S^3 h + \frac{g_D^2 s_h}{2} S h Z_{D\mu} Z_{D\mu}, \tag{A.28}$$

where the quartic coupling is fixed as $\lambda_S = \frac{1}{2} \left(\frac{g_D m_S}{m_{Z_D}} \right)^2$. From the Lagrangian above, we see that the Higgs can decay to dark photons as $h \to Z_D Z_D$, $h \to SS \to 4Z_D$, $h \to SZ_D Z_D \to 4Z_D$ and $h \to 3S \to 4Z_D$. Decays with more dark photons in the final state are either suppressed by extra powers of s_h , ϵ or $1/v^2$. We also do not consider intermediate off-shell dark particles. The corresponding 2-body widths are

$$\Gamma(h \to Z_D Z_D) = \left(\frac{g_D s_h}{m_{Z_D}}\right)^2 \frac{1}{32\pi m_h} \left((m_h^2 + 2m_{Z_D}^2)^2 - 8(m_h^2 - m_{Z_D}^2) m_{Z_D}^2 \right) \sqrt{1 - \frac{4m_{Z_D}^2}{m_h^2}},$$

$$\Gamma(h \to SS) = \left(\frac{g_D s_h}{m_{Z_D}}\right)^2 \frac{(m_h^2 + 2m_S^2)^2}{32\pi m_h} \sqrt{1 - \frac{4m_S^2}{m_h^2}}.$$
(A.29)

Note that in the limit $m_{Z_D}, m_S \ll m_h$ both widths are approximately equal

$$\Gamma(h \to SS) \simeq \Gamma(h \to Z_D Z_D) \simeq \left(\frac{g_D s_h}{m_{Z_D}}\right)^2 \frac{m_h^3}{32\pi}.$$
 (A.30)

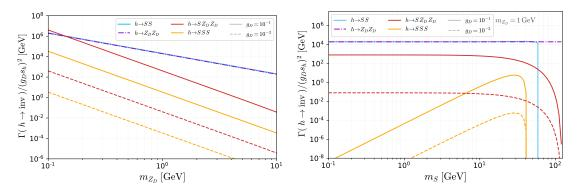


Figure 11. Contributions to the h total decay width from $h \to SS$ (blue), $h \to Z_D Z_D$ (purple), $h \to SZ_D Z_D$ (red) and $h \to SSS$ (yellow) for $g_D = 10^{-1} (10^{-3})$ solid (dashed) lines as a function of m_{Z_D} (left panel) and m_S for $m_{Z_D} = 1$ GeV (right panel).

The differential 3-body decay widths read

$$\frac{\mathrm{d}\Gamma(h \to SZ_D Z_D)}{\mathrm{d}m_{12}^2} = \frac{(g_D^2 s_h)^2}{256\pi^3} \frac{1}{x_h m_h} \left[2 + \left(1 - \frac{1}{2x_{Z_D}} \right)^2 \right] \sqrt{\lambda \left(1, x_{Z_D}, x_{Z_D} \right) \lambda \left(1, x_h, x_S \right)}$$
(A.31)

$$\frac{\mathrm{d}\Gamma(h \to SSS)}{\mathrm{d}m_{12}^2} = \frac{9(g_D^2 s_h)^2}{4096\pi^3} \frac{1}{x_h m_h} \frac{x_S^2}{x_{Z_D}^2} \sqrt{\lambda (1, x_S, x_S) \lambda (1, x_h, x_S)},\tag{A.32}$$

with $x_i \equiv m_i^2/m_{12}^2$ and $\lambda(a,b,c) = a^2 + b^2 + c^2 - 2(ac + ab + bc)$. Furthermore, m_{12}^2 takes values in the range $\left[4m_{Z_D}^2, (m_h - m_S)^2\right]$ for eq. (A.31) and $\left[4m_S^2, (m_h - m_S)^2\right]$ for eq. (A.32). Taking $m_{Z_D}, m_S \ll m_h$ we obtain an approximate expression for the integral of eq. (A.31)

$$\Gamma(h \to SZ_D Z_D) \simeq \frac{(g_D^2 s_h)^2}{3(64)^2 \pi^3} \frac{m_h^5}{m_{Z_D}^4} \left(1 - 12 \frac{m_{Z_D}^2}{m_h^2} + 108 \frac{m_{Z_D}^4}{m_h^4}\right),$$
 (A.33)

which, similarly to Eq. (A.30), is independent of m_S . More precisely, the formula above holds for $m_S \lesssim 10$ GeV. For higher dark Higgs masses the relative error between this approximation and the exact result can be larger than 20%.

In figure 11 we compare the contributions to the h total decay width for the four channels described above. The left panel shows the values of the widths, normalized by $(g_D s_h)^{-2}$, as a function of the dark photon mass, considering two values of dark gauge coupling: $g_D = 10^{-1}$ (solid) and $g_D = 10^{-3}$ (dashed). The colors represent the different channels as we indicate in the plot labels. Note that in the case of $h \to SS$ and $h \to Z_D Z_D$ the normalized width does not change for different choices of s_h or g_D due to the $(g_D s_h)^{-2}$ normalization. This is not the case for the 3-body decay channels. The right panel shows the same but as a function of the dark Higgs mass and for a fixed dark photon mass of $m_{Z_D} = 1$ GeV. Note that the 2-body channels

are independent of the scalar mass while the $h \to SZ_DZ_D$ is almost independent until $m_S \approx 10$ GeV. We can also see that the $h \to SSS$ mode reach its peak for higher scalar mass values but is always at least two orders of magnitude suppressed in comparison with $h \to SZ_DZ_D$.

B Hadronic matrix elements

f_X									
X	a_X	b_X	c_X [GeV]						
K^{\pm}	0.	0.33	6.13						
$K^{*\pm}(892)$	1.36	-0.99	6.06						
$K^{*\pm}(1410)$	$0.22 \left(1 - \frac{2m_{K^*}^2}{m_B^2 + m_{K^*}^2 - m_S^2}\right)$ $0.18 \left(1 - \frac{2m_{K^*}^2}{2m_{K^*}^2 - m_S^2}\right)$	$0.28 \left(\frac{m_{K^*}}{m_B}\right)$	m_B						
$K^{*\pm}(1680)$	$0.18 \left(1 - \frac{2m_{K^*}^2}{m_B^2 + m_{K^*}^2 - m_S^2}\right)$	$0.24 \left(\frac{m_{K^*}}{m_B}\right)$	m_B						

Table 1. Values of the coefficients for the form factor f_X used in this work, which were taken from [71, 72] and [73]. Here, m_{K^*} is the mass of the corresponding vector kaon.

A_X									
X	$g_1(X)$	$\alpha_1(X)$	$\beta_1(X)$	$g_2(X)$	$\alpha_2(X)$	$\beta_2(X)$			
$K_0(700)$	0.46	1.6	1.35	0	0	0			
$K_0(1430)$	0.17	4.4	6.4	0	0	0			
$K_1(1270)$	-0.13	2.4	1.78	-0.39	1.34	0.69			
$K_1(1400)$	0.17	2.4	1.78	-0.24	1.34	0.69			
$K_2(1430)$	$0.23 \left(1 - \frac{m_S^2}{m_R^2}\right)^{-1}$	1.23	0.76	0	0	0			

Table 2. Values of the coefficients for the for factor A_X used in this work that were taken from [74, 75] and [76].

We collect here the expressions for the hadronic elements used in section 3.2 that are relevant for $B^{\pm} \to KS$ decays. For the pseudo-scalar kaons (K^{\pm}) the matrix element can be written as [21]

$$|\langle K|\bar{s}_L b_R|B^{\pm}\rangle|^2 = \frac{1}{4} \frac{(m_B^2 - m_K^2)^2}{(m_b - m_s)^2} f_K^2,$$
 (B.1)

while for scalar kaons $(K_0^{*\pm}(700), K_0^{*\pm}(1430))$ it takes the form

$$|\langle K_0 | \bar{s}_L b_R | B^{\pm} \rangle|^2 = \frac{1}{4} \frac{(m_B^2 - m_{K_0}^2 - m_S)^2}{(m_b + m_s)^2} A_{K_0}^2.$$
 (B.2)

For vector kaons $(K^{*\pm}(892), K^{*\pm}(1410), K^{*\pm}(1680))$ we have instead

$$|\langle K^*|\bar{s}_L b_R|B^{\pm}\rangle|^2 = \frac{1}{4} \frac{\lambda(m_B^2, m_{K^*}^2, m_S^2)}{(m_b + m_s)^2} f_{K^*}^2,$$
 (B.3)

and for axial vector kaons $(K_1^{\pm}(1270), K_1^{\pm}(1400))$ we obtain

$$|\langle K_1|\bar{s}_L b_R|B^{\pm}\rangle|^2 = \frac{1}{4} \frac{\lambda(m_B^2, m_{K_1}^2, m_S^2)}{(m_b - m_s)^2} A_{K_1}^2.$$
 (B.4)

Finally, in the case of a tensor kaon $(K_2^{*\pm}(1430))$ the matrix element is

$$|\langle K_2|\bar{s}_L b_R|B^{\pm}\rangle|^2 = \frac{2}{3} \frac{\lambda^2(m_B^2, m_{K_2}^2, m_S^2)}{(m_b + m_s)^2} \left(\frac{m_B}{m_{K_2}}\right)^2 A_{K_2}^2.$$
 (B.5)

In all expressions above m_b (m_s) is the *b*-quark (*s*-quark) mass and the form factors can be written as [21, 77]

$$f_X = \frac{a_X}{1 - (\frac{m_S}{m_B})^2} + \frac{b_X}{1 - (\frac{m_S}{c_X})^2},$$
 (B.6)

$$A_X = \frac{g_1(X)}{1 - \alpha_1(X)(\frac{m_S}{m_P})^2 + \beta_1(X)(\frac{m_S}{m_P})^4} + \frac{g_2(X)}{1 - \alpha_2(X)(\frac{m_S}{m_P})^2 + \beta_2(X)(\frac{m_S}{m_P})^4}, \quad (B.7)$$

where the coefficients can be found in Tables 1 and 2.

References

- [1] M. Fabbrichesi, E. Gabrielli and G. Lanfranchi, The Dark Photon, 2005.01515.
- [2] M. Graham, C. Hearty and M. Williams, Searches for Dark Photons at Accelerators, Ann. Rev. Nucl. Part. Sci. 71 (2021) 37 [2104.10280].
- [3] G. D. Kribs, G. Lee and A. Martin, Effective Field Theory of Stückelberg Vector Bosons, 2204.01755.
- [4] T. G. Rizzo, Dark moments for the Standard Model?, JHEP 11 (2021) 035 [2106.11150].
- [5] D. Barducci, E. Bertuzzo, G. Grilli di Cortona and G. M. Salla, *Dark photon bounds in the dark EFT*, *JHEP* 12 (2021) 081 [2109.04852].
- [6] D. Curtin, R. Essig, S. Gori and J. Shelton, Illuminating Dark Photons with High-Energy Colliders, JHEP 02 (2015) 157 [1412.0018].
- [7] CMS collaboration, Search for long-lived particles decaying to a pair of muons in proton-proton collisions at $\sqrt{s} = 13$ TeV, .
- [8] ATLAS collaboration, Search for light long-lived neutral particles that decay to collimated pairs of leptons or light hadrons in pp collisions at $\sqrt{s} = 13$ TeV with the ATLAS detector, .

- [9] CMS collaboration, Search for long-lived particles decaying into muon pairs in proton-proton collisions at $\sqrt{s} = 13$ TeV collected with a dedicated high-rate data stream, JHEP **04** (2022) 062 [2112.13769].
- [10] T. Elkafrawy, M. Hohlmann, T. Kamon, P. Padley, H. Kim, M. Rahmani et al., Illuminating long-lived dark vector bosons via exotic Higgs decays at $\sqrt{s} = 13 \ TeV$, PoS LHCP2021 (2021) 224 [2111.03960].
- [11] CMS collaboration, Search for low-mass dilepton resonances in Higgs boson decays to four-lepton final states in proton-proton collisions at $\sqrt{s} = 13$ TeV, Eur. Phys. J. C 82 (2022) 290 [2111.01299].
- [12] ATLAS collaboration, Search for Higgs bosons decaying into new spin-0 or spin-1 particles in four-lepton final states with the ATLAS detector with 139 fb⁻¹ of pp collision data at $\sqrt{s} = 13$ TeV, JHEP **03** (2022) 041 [2110.13673].
- [13] T. Ferber, C. Garcia-Cely and K. Schmidt-Hoberg, BelleII sensitivity to long-lived dark photons, Phys. Lett. B 833 (2022) 137373 [2202.03452].
- [14] T. Araki, K. Asai, H. Otono, T. Shimomura and Y. Takubo, *Dark photon from light scalar boson decays at FASER*, *JHEP* **03** (2021) 072 [2008.12765].
- [15] Belle collaboration, Search for the dark photon in $B^0 \to A'A'$, $A' \to e^+e^-$, $\mu^+\mu^-$, and $\pi^+\pi^-$ decays at Belle, JHEP **04** (2021) 191 [2012.02538].
- [16] KOTO collaboration, The J-PARC KOTO experiment, PTEP 2012 (2012) 02B006.
- [17] LHCB collaboration, The LHCb Detector at the LHC, JINST 3 (2008) S08005.
- [18] Belle-II collaboration, The Belle II Physics Book, PTEP 2019 (2019) 123C01 [1808.10567].
- [19] Belle-II collaboration, Belle II Technical Design Report, 1011.0352.
- [20] Particle Data Group collaboration, Review of Particle Physics, PTEP 2022 (2022) 083C01.
- [21] M. W. Winkler, Decay and detection of a light scalar boson mixing with the Higgs boson, Phys. Rev. D 99 (2019) 015018 [1809.01876].
- [22] A. L. Foguel, P. Reimitz and R. Z. Funchal, A robust description of hadronic decays in light vector mediator models, JHEP 04 (2022) 119 [2201.01788].
- [23] LHCB collaboration, Search for hidden-sector bosons in $B^0 \to K^{*0} \mu^+ \mu^-$ decays, Phys. Rev. Lett. 115 (2015) 161802 [1508.04094].
- [24] LHCB collaboration, Search for long-lived scalar particles in $B^+ \to K^+ \chi(\mu^+ \mu^-)$ decays, Phys. Rev. D **95** (2017) 071101 [1612.07818].
- [25] J. Blumlein et al., Limits on the mass of light (pseudo)scalar particles from Bethe-Heitler e+ e- and mu+ mu- pair production in a proton iron beam dump experiment, Int. J. Mod. Phys. A 7 (1992) 3835.
- [26] Belle collaboration, Search for a light Higgs boson in single-photon decays of $\Upsilon(1S)$

- using $\Upsilon(2S) \to \pi^+\pi^-\Upsilon(1S)$ tagging method, Phys. Rev. Lett. **128** (2022) 081804 [2112.11852].
- [27] B. Batell, M. Pospelov and A. Ritz, Multi-lepton Signatures of a Hidden Sector in Rare B Decays, Phys. Rev. D 83 (2011) 054005 [0911.4938].
- [28] M. Hostert and M. Pospelov, Novel multilepton signatures of dark sectors in light meson decays, Phys. Rev. D 105 (2022) 015017 [2012.02142].
- [29] A. J. Buras, D. Buttazzo, J. Girrbach-Noe and R. Knegjens, $K^+ \to \pi^+ \nu \overline{\nu}$ and $K_L \to \pi^0 \nu \overline{\nu}$ in the Standard Model: status and perspectives, JHEP 11 (2015) 033 [1503.02693].
- [30] KOTO collaboration, Study of the $K_L \to \pi^0 \nu \bar{\nu}$ Decay at the J-PARC KOTO Experiment, Phys. Rev. Lett. 126 (2021) 121801 [2012.07571].
- [31] J. Liu, N. McGinnis, C. E. M. Wagner and X.-P. Wang, A light scalar explanation of $(g-2)_{\mu}$ and the KOTO anomaly, JHEP **04** (2020) 197 [2001.06522].
- [32] D. Gorbunov, I. Krasnov and S. Suvorov, Constraints on light scalars from PS191 results, Phys. Lett. B 820 (2021) 136524 [2105.11102].
- [33] NA62 collaboration, Measurement of the very rare $K^+ \rightarrow \pi^+ \nu \overline{\nu}$ decay, JHEP **06** (2021) 093 [2103.15389].
- [34] A. Fradette and M. Pospelov, BBN for the LHC: constraints on lifetimes of the Higgs portal scalars, Phys. Rev. D 96 (2017) 075033 [1706.01920].
- [35] H. Leutwyler and M. A. Shifman, Light Higgs Particle in Decays of K and η Mesons, Nucl. Phys. B 343 (1990) 369.
- [36] KOTO collaboration, Measurement of K_L^0 flux at the J-PARC neutral-kaon beam line, Nucl. Instrum. Meth. A 664 (2012) 264.
- [37] L. Buonocore, C. Frugiuele, F. Maltoni, O. Mattelaer and F. Tramontano, *Event generation for beam dump experiments*, *JHEP* **05** (2019) 028 [1812.06771].
- [38] A. Fradette, M. Pospelov, J. Pradler and A. Ritz, Cosmological Constraints on Very Dark Photons, Phys. Rev. D 90 (2014) 035022 [1407.0993].
- [39] L. Forestell, D. E. Morrissey and G. White, *Limits from BBN on Light Electromagnetic Decays*, *JHEP* **01** (2019) 074 [1809.01179].
- [40] APEX collaboration, Search for a New Gauge Boson in Electron-Nucleus Fixed-Target Scattering by the APEX Experiment, Phys. Rev. Lett. 107 (2011) 191804 [1108.2750].
- [41] A1 collaboration, Search for Light Gauge Bosons of the Dark Sector at the Mainz Microtron, Phys. Rev. Lett. 106 (2011) 251802 [1101.4091].
- [42] H. Merkel et al., Search at the Mainz Microtron for Light Massive Gauge Bosons Relevant for the Muon g-2 Anomaly, Phys. Rev. Lett. 112 (2014) 221802 [1404.5502].
- [43] G. Bernardi et al., Search for Neutrino Decay, Phys. Lett. B 166 (1986) 479.

- [44] J. Blumlein et al., Limits on neutral light scalar and pseudoscalar particles in a proton beam dump experiment, Z. Phys. C 51 (1991) 341.
- [45] CHARM collaboration, Search for Axion Like Particle Production in 400-GeV Proton Copper Interactions, Phys. Lett. B 157 (1985) 458.
- [46] J. D. Bjorken, R. Essig, P. Schuster and N. Toro, New Fixed-Target Experiments to Search for Dark Gauge Forces, Phys. Rev. D 80 (2009) 075018 [0906.0580].
- [47] S. Andreas, C. Niebuhr and A. Ringwald, New Limits on Hidden Photons from Past Electron Beam Dumps, Phys. Rev. D 86 (2012) 095019 [1209.6083].
- [48] BABAR collaboration, Search for a Dark Photon in e^+e^- Collisions at BaBar, Phys. Rev. Lett. 113 (2014) 201801 [1406.2980].
- [49] A. Anastasi et al., Limit on the production of a low-mass vector boson in $e^+e^- \to U\gamma$, $U \to e^+e^-$ with the KLOE experiment, Phys. Lett. B **750** (2015) 633 [1509.00740].
- [50] KLOE-2 collaboration, Combined limit on the production of a light gauge boson decaying into $\mu^+\mu^-$ and $\pi^+\pi^-$, Phys. Lett. B **784** (2018) 336 [1807.02691].
- [51] KLOE-2 collaboration, Limit on the production of a light vector gauge boson in phi meson decays with the KLOE detector, Phys. Lett. B 720 (2013) 111 [1210.3927].
- [52] BESIII collaboration, Dark Photon Search in the Mass Range Between 1.5 and 3.4 GeV/c^2 , Phys. Lett. B 774 (2017) 252 [1705.04265].
- [53] LHCB collaboration, Search for Dark Photons Produced in 13 TeV pp Collisions, Phys. Rev. Lett. 120 (2018) 061801 [1710.02867].
- [54] LHCB collaboration, Search for $A' \to \mu^+ \mu^-$ Decays, Phys. Rev. Lett. **124** (2020) 041801 [1910.06926].
- [55] NA48/2 collaboration, Search for the dark photon in π^0 decays, Phys. Lett. B **746** (2015) 178 [1504.00607].
- [56] LSND collaboration, Evidence for muon-neutrino —> electron-neutrino oscillations from pion decay in flight neutrinos, Phys. Rev. C 58 (1998) 2489 [nucl-ex/9706006].
- [57] M. Bauer, P. Foldenauer and J. Jaeckel, Hunting All the Hidden Photons, JHEP 07 (2018) 094 [1803.05466].
- [58] LHCB collaboration, Measurement of the B^{\pm} production cross-section in pp collisions at $\sqrt{s} = 7$ and 13 TeV, JHEP 12 (2017) 026 [1710.04921].
- [59] LHCB collaboration, Physics case for an LHCb Upgrade II Opportunities in flavour physics, and beyond, in the HL-LHC era, 1808.08865.
- [60] "Standard set of performance numbers." https://lhcb.web.cern.ch/speakersbureau/html/PerformanceNumbers.html.
- [61] L3 collaboration, Search for neutral Higgs boson production through the process e+ e- > Z* H0, Phys. Lett. B **385** (1996) 454.

- [62] T. Husek, Standard Model estimate of $K^+ \to \pi^+ 4e$ branching ratio, 2207.02234.
- [63] T. Sjostrand, S. Mrenna and P. Z. Skands, A Brief Introduction to PYTHIA 8.1, Comput. Phys. Commun. 178 (2008) 852 [0710.3820].
- [64] W. Chen, Y. Jia, Z. Mo, J. Pan and X. Xiong, Four-lepton decays of neutral vector mesons, Phys. Rev. D 104 (2021) 094023 [2009.12363].
- [65] CMS collaboration, Search for invisible decays of a Higgs boson produced through vector boson fusion in proton-proton collisions at $\sqrt{s} = 13$ TeV, Phys. Lett. B **793** (2019) 520 [1809.05937].
- [66] CMS collaboration, Measurements of the Higgs boson width and anomalous HVV couplings from on-shell and off-shell production in the four-lepton final state, Phys. Rev. D 99 (2019) 112003 [1901.00174].
- [67] J. Alwall, R. Frederix, S. Frixione, V. Hirschi, F. Maltoni, O. Mattelaer et al., The automated computation of tree-level and next-to-leading order differential cross sections, and their matching to parton shower simulations, JHEP 07 (2014) 079 [1405.0301].
- [68] LHC Higgs Cross Section Working Group collaboration, Handbook of LHC Higgs Cross Sections: 4. Deciphering the Nature of the Higgs Sector, 1610.07922.
- [69] CMS collaboration, The CMS Experiment at the CERN LHC, JINST 3 (2008) S08004.
- [70] Particle Data Group collaboration, Review of Particle Physics, PTEP 2020 (2020) 083C01.
- [71] P. Ball and R. Zwicky, $B_{d,s} \to \rho, \omega, K^*, \phi$ decay form-factors from light-cone sum rules revisited, Phys. Rev. D **71** (2005) 014029 [hep-ph/0412079].
- [72] P. Ball and R. Zwicky, New results on $B \to \pi, K, \eta$ decay formfactors from light-cone sum rules, Phys. Rev. D 71 (2005) 014015 [hep-ph/0406232].
- [73] C.-D. Lu and W. Wang, Analysis of $B \to K_J^*(\to K\pi)\mu^+\mu^-$ in the higher kaon resonance region, Phys. Rev. D 85 (2012) 034014 [1111.1513].
- [74] Y.-J. Sun, Z.-H. Li and T. Huang, $B_{(s)} \to S$ transitions in the light cone sum rules with the chiral current, Phys. Rev. D 83 (2011) 025024 [1011.3901].
- [75] V. Bashiry, Lepton polarization in $B \to K_1 \ell^+ \ell^-$ Decays, JHEP **06** (2009) 062 [0902.2578].
- [76] H.-Y. Cheng and K.-C. Yang, Charmless Hadronic B Decays into a Tensor Meson, Phys. Rev. D 83 (2011) 034001 [1010.3309].
- [77] I. Boiarska, K. Bondarenko, A. Boyarsky, V. Gorkavenko, M. Ovchynnikov and A. Sokolenko, *Phenomenology of GeV-scale scalar portal*, *JHEP* 11 (2019) 162 [1904.10447].