Review of the Assurance of Machine Learning for use in Autonomous Systems (AMLAS) Methodology for Application in Healthcare

Shakir Laher^{1,4*}, Carla Brackstone², Sara Reis³, An Nguyen³, Sean White¹, Ibrahim Habli⁴

* Correspondence: shakir.laher1@nhs.net sl2318@york.ac.uk

- 1. NHS Digital
- 2. Kheiron Medical Technologies
- 3. Health Navigator
- 4. University of York

Abstract

In recent years, the number of machine learning (ML) technologies gaining regulatory approval for healthcare has increased significantly allowing them to be placed on the market. However, the regulatory frameworks applied to them were originally devised for traditional software, which has largely rule-based behaviour, compared to the data-driven and learnt behaviour of ML. As the frameworks are in the process of reformation, there is a need to proactively assure the safety of ML to prevent patient safety being compromised. The Assurance of Machine Learning for use in Autonomous Systems (AMLAS) methodology was developed by the Assuring Autonomy International Programme based on well-established concepts in system safety. This review has appraised the methodology by consulting ML manufacturers to understand if it converges or diverges from their current safety assurance practices, whether there are gaps and limitations in its structure and if it is fit for purpose when applied to the healthcare domain. Through this work we offer the view that there is clear utility for AMLAS as a safety assurance methodology when applied to healthcare machine learning technologies, although development of healthcare specific supplementary quidance would benefit those implementing the methodology.

Keywords - Machine Learning, Safety, Assurance, Regulation, Healthcare

1. Introduction

The development of machine learning technologies for healthcare has seen significant growth in recent years. This can be witnessed through hundreds of ML-based medical devices gaining regulatory approval in the US and Europe between 2015 - 2020 [1]. However, these approvals are based on regulatory frameworks originally devised for traditional software, by which we mean, software that is constructed of rule-based algorithms for a specific task [2]. In comparison, ML software is not explicitly coded but instead developed by constructing a model that is learned through mathematical algorithms and training datasets to identify patterns which can be harnessed to make predictions on previously unseen data. This makes ML intrinsically data-driven and stochastic [3]. Therefore, possessing a fit for purpose safety assurance methodology for these emergent technologies will be a fundamental component in managing patient safety. We define safety assurance as "all planned and systematic actions necessary to afford adequate confidence that a product, a service, an organisation or a functional system achieves acceptable or tolerable safety" [4].

The novelty offered by ML has led to those with policy, safety and regulatory responsibility needing to appraise and update their existing regulatory frameworks and safety assurance routes through a series of projects and initiatives. Examples of such work include the UK Medicines and Healthcare Products Regulatory Agency (MHRA) changing its regulatory framework through the Software and AI as a Medical Device Change Programme [5] [6]; in England the Care Quality Commission (CQC), as part of their regulatory sandbox project on the use of ML as part of a service, highlighted in their findings a need to improve their methods to better regulate services which include ML [7] and; the US Food and Drug Administration (FDA) released a discussion paper in 2019 [8] from which they now have an action plan [9] to begin addressing their challenges. Similarly, the international standards community who develop standards that are often harmonised to regulation are embarking on similar projects to develop AI specific standards [10] [11]. While these nascent endeavours are being worked through a gap exists in how ML safety should be assured. The Assurance of Machine Learning for use in Autonomous Systems (AMLAS) [12] may offer a solution towards bridging this gap.

This paper presents an appraisal of the AMLAS methodology for its suitability as a safety assurance methodology to be utilised by digital health technology (DHT) manufacturers. Specific objectives were three-fold, (1) appraise how AMLAS converges or diverges from DHT manufacturers' existing safety assurance practices for ML; (2) to identify any gaps and limitations; and, (3) to identify key themes towards healthcare specific supplementary guidance for AMLAS. It should be noted, any divergence, gaps and limitations are scoped to the AMLAS and does not imply manufacturers are not compliant with their existing regulatory obligations.

The rest of the paper is organised as follows. Section 2 describes the methods. Section 3 describes in summary form the AMLAS methodology. Section 4 presents the results of how each AMLAS stage converges or diverges from existing manufacturer safety assurance practices and includes any gaps and limitations. Section 5 presents a discussion according to key themes and Section 6 concludes the paper.

2. Methods

2.1 Manufacturer Recruitment

Due to the nature of the expertise required to conduct this review, only those manufacturers deploying or ready to deploy their ML technologies were approached to participate. The researchers selected two manufacturers who fulfilled this criterion and are referenced throughout as **Manufacturer A** and **Manufacturer B**.

The core technology of each manufacturer is summarised below:

Manufacturer A – Developed a deep learning implementation of ML to assist radiologists with the decision to recall a patient if cancer is suspected on a mammogram. The current use case focuses on the ML being used as a second reader as currently all mammograms are read by two readers (i.e., a double reading workflow). It is envisaged the ML component will be integrated into existing breast screening pathways. This will involve them having a need to deploy their ML at various healthcare organisations' screening sites.

Manufacturer B – Developed a deep learning implementation of ML to identify patients who are at greatest risk of requiring non-elective care, with the ultimate goal of preventing these non-elective events from occurring. Once identified, patients are coached by the manufacturer's employees who work directly with patients, building up their health literacy and empowering them to take an active role in managing their health. This manufacturer both develops and deploys their technology and therefore is more analogous to a service provider.

2.2 Review Instrument

Prior to conducting the review, which was achieved through a series of workshops the lead researcher formulated a framework of questions based on each stage (1-6) of the AMLAS which needed DHT manufacturer input (see Appendix A for the entire framework). This approach ensured discussions focused on those salient points which needed exploration.

Table 1 illustrates a sample of the framework which showcases how the questions were presented and corresponding answers captured, all labelled with unique identifiers (e.g., MVA-1, MVA-1.Q1 etc). Each heading's purpose was as follows:

- Key Discussion Point A key discussion point was extrapolated from the AMLAS directly quoting the text, where possible.
- Review Question A question is presented linked directly to the key discussion point.
- Review Answer A Manufacturer A response.
- Review Answer B Manufacturer B response.

Key Discussion Point	Review Question	Review Answer - A	Review Answer - B
MVA-1:	MVA-1.Q1:	MVA-1.Q1_A:	MVA-1.Q1_B:
Model verification may consist of two sub-activities: test-based verification and formal verification. For every ML safety requirement at least one verification activity shall be undertaken.	Do you agree with the key discussion point MVA-1 as a sensible approach to verification?	At each new site we engage with we run a pass of our current ML model. Depending on performance we will calibrate with this new site data if needed. Additionally we have run and intend to run formal clinical investigations on performance in both a double reading and standalone workflow	Yes, we currently verify our models with test-based verification

Table 1: AMLAS Review Questions Framework

2.3 Data Collection

Online workshops consisting of 3×1 hr were conducted with each manufacturer separately to collect the data. Each workshop was attended by the lead researcher, research team members and representatives from the manufacturer. Online document templates, as described in 2.2, were set up for each manufacturer. These were populated during the workshops and offline as some questions required input from the wider organisation.

2.4 Data Analysis

On completion of the data collection phase, the lead researcher combined the data into aggregate form to begin analysis. Since the sample size was small, specific coding was not utilised. Instead, each AMLAS stage has a convergence, divergence and gaps & limitation heading where each manufacturer's responses have been reported thematically. A convention adopted for clarity was as follows. If the combined responses reached agreement, they have been reported in the results section (4) as "both manufacturers ...". Where there were no clear themes or agreement amongst the manufacturers, we reported them specifically as "manufacturer A/B ..."

3. The Assurance of Machine Learning for use in Autonomous Systems

3.1 AMLAS Stages

AMLAS is a safety assurance methodology for autonomous systems which aims to integrate safety assurance during the development of ML components. For this reason, it is primarily constructed of iterative stages that resemble a typical ML engineering life cycle. There are six stages in total; (1) ML safety assurance scoping, (2) ML requirements, (3) Data management, (4) Model learning, (5) Model verification and (6) Model deployment. Figure 1 illustrates the six stages. There is a prerequisite to stage 1, which is to establish the system safety requirements that are used as an input into AMLAS. This is due to AMLAS taking a whole system safety approach even though the primary focus of the assurance methodology is on the ML component. AMLAS considers safety assurance to be meaningful if scoped as part of the wider system and operational context. The final box in Figure 1 labelled "Safety Case¹ for ML component" depicts the final artefact produced as part of implementing the entire methodology and should not be considered as a stage.

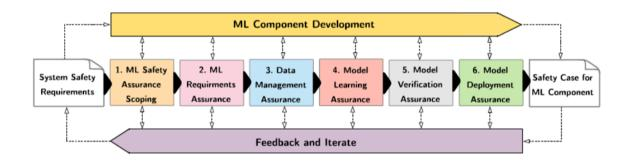


Figure 1: Overview of AMLAS

3.2 Processes & Argument Patterns

Each stage of AMLAS comprises of a process which takes in inputs that are used by the activities to produce stage outputs. Figure 2 is an example of the stage 1 process. Here, inputs A, B, C, D & F are all supplied to the activities 1 & 2, which output E & G.

¹ A safety case can be defined as "a documented body of evidence that provides a convincing and valid argument that a system is adequately safe for a given application in a given environment" [13]. The concept of a ML safety case in AMLAS harmonises with current healthcare safety standards (DCB0129 [14] & DCB0160 [15]) which include a requirement to produce a clinical safety case.

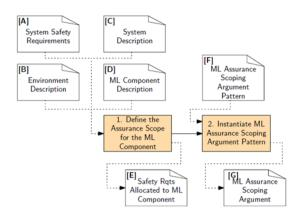


Figure 2: ML Assurance Scoping Process (Stage 1)

Furthermore, each stage as part of its process has an activity (e.g., see Figure 2, Activity 2) for instantiating a safety argument pattern² which references the artefacts of each stage. This gives implementers of the methodology clear guidance on how to present a safety argument informed by the safety work carried out at each stage. Figure 3 is an example of the safety argument pattern for stage 1. All six stages' arguments contribute to the final ML safety case.

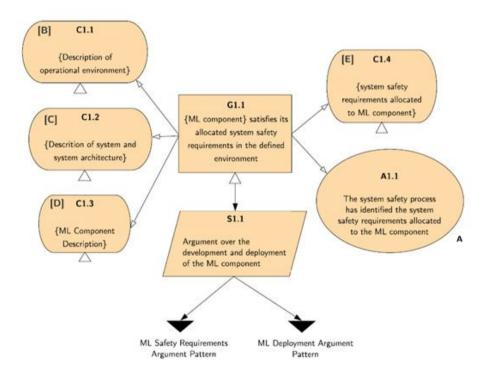


Figure 3: Argument Pattern for ML Safety Assurance Scoping

² A safety argument pattern explicitly illustrates the relationships between a safety claim, the context and the evidence required to satisfy the claim. AMLAS employs The Goal Structuring Notation Standard to formulate these patterns [16].

4. Results

This section presents the results of the review structured according to each stage of AMLAS.

4.1 Stage 1: ML Safety Assurance Scoping

Discussions at this stage centred around understanding current manufacturer practice of safety assurance using a whole system safety approach and the feasibility of addressing the inputs (A, B, C, D & F), activities (1 & 2) and producing outputs (E & G) as prescribed by AMLAS.

Convergence

Both manufacturers understood and accepted the concept of carrying out a system safety assessment prior to the ML safety assurance scope.

Manufacturer A explained how the inputs of this stage are already in part addressed through harmonised standards, clinical workflow plans, risk assessments and deployment methodologies. In addition, manufacturer A stated,

"In depth understanding of the breast screening system was essential when building the integrations needed for the ML component to fit seamlessly into the current clinical workflow"

Manufacturer B, being both a manufacturer and deployer of the ML component understood the need to scope the safety of the ML from a system-level. They expressed how they had already scoped the safety of the ML according to decisions it made and how that impacted the wider clinical pathway.

Both manufacturers were confident they would be able to address the inputs and activities leading to the desired outputs as prescribed by AMLAS at this stage.

Divergence

Both manufacturers stated their ML component safety scope was gathered from its binary output and how that decision affected the wider system. This invariably led conversations towards performance metrics. This involved assessing the safety of the ML mostly against performance metrics, which if acceptable to the manufacturer, would translate into the ML's contribution to the wider system as being safe. However, if performance metrics are not context specific enough (e.g., different patient types may require specific metrics), they could contribute towards compromising safety of the wider system. Further guidance for manufacturers of how to explicitly consider the ML safety assurance scope linked to a wider system safety assessment would be beneficial.

In practice, both manufacturers were producing content similar to the inputs A, B, C, D for their regulatory tasks and internal quality assurance routes, although not always as distinct artefacts as defined per AMLAS at this stage.

Gaps and Limitations

Discussions highlighted the importance of including qualified healthcare professionals (HCPs) as subject matter experts due to the nature of how integral they are in healthcare pathways. AMLAS allows for this and provides some guidance through the notes and examples. However, explicit identification of where they should be involved would provide benefit.

4.2 Stage 2: ML Requirements Assurance

Discussions at this stage centred around understanding current manufacturer practice of assigning safety requirements to the ML component.

Convergence

It was clear from discussions, both manufacturers understood and made use of performance and robustness metrics for safe operation of the ML. However, their assignment was with an implied system level thinking, e.g., ML false negative equals potential towards patient harm.

Manufacturer A performance metrics included "recall rate (RR), cancer detection rate (CDR), sensitivity, specificity assessed as part of each deployment to ensure performance on a per site basis". Robustness of the component was addressed through "any cases that the ML cannot read i.e., technical recalls, not sufficient images etc, are not processed through the tool".

Manufacturer B made use of "no false negatives (FN) associated with extreme events such as mortality" and an "area under the curve (AUC) of >0.80%". Furthermore, measuring the ML performs equally across differing patient attributes was a key performance concern for this manufacturer. Regarding robustness, they augmented missing data by accessing alternative data sources which in turn allowed the model to continue with desired outputs.

Divergence

This paragraph repeats the corresponding comment in the above stage. Both manufacturers were not explicitly cascading the system level safety requirements to a ML safety assurance scope and then assigning ML safety requirements, as prescribed per AMLAS.

Gaps and Limitations

Interpretability was the only area which was discussed as a potential addition to the types of ML safety requirements. AMLAS allows for additional ML safety requirements to be added. Manufacturer B raised an interesting point of "... maybe to distinguish between interpretability vs explainability". A way forward would be to consider them under the broader term "transparency", which expands further to include attributes such as fairness etc. This will need to be explored further by the research team.

4.3 Stage 3: Data Management Assurance

Discussions at this stage centred around understanding the concept of data requirements which are sufficient to allow for the ML safety requirements to be encoded as features against which the data sets to be produced in this stage may be assessed.

Convergence

Both manufacturers made use of well-established data spitting methods. Specifically, the data set is split into a development (training) set and a verification/validation set.

Manufacturer A stated:

"data set for our large scale Trial 2 was split into 2 sets; trial set vs development set. Where the development set was used for machine learning and the trial set was used to verify/evaluate the tool against. Reason for this was to evaluate on before unseen data"

Manufacturer B stated:

"The model is trained on 75% of the total data, where 25% of the data is heldout for validation and reporting purposes."

Terminology differs amongst manufacturers in a similar fashion to the ML community, although the concepts hold.

Divergence

Currently, both manufacturers obtain their data sets from real-world settings. Primarily, this data is obtained from partnered healthcare organisations. This does provide data of the intended target population but comes with associated biases and limitations. For example, real-world data does not necessarily ensure the entire population is present in the data set as this is dependent on attendance or having access to data of all types of patients. However, it is not always necessary for all patient types to attend or be present in the data set, in order for a model to generalise due to the prevailing concept of ML (i.e., to learn patterns from training data which can be applied to unseen data). However, this can only be assessed from rigorous evaluation.

The challenge here is for manufacturers to develop explicit safety requirements based on the AMLAS data attributes, "relevant", "complete", "accurate" and "balance", to assess the safety of the ML component when generalising for previously unseen population.

Gaps and Limitations

This point formulated below as a question was explicitly raised by the lead researcher and will continue to be explored further as no clear consensus was reached.

Will the AMLAS data attributes suffice towards data safety requirements associated with healthcare data? For example, under which attribute would data distribution drift/shift be included? It should be noted. AMLAS does allow for additional attributes to be added.

4.4 Stage 4: Model Learning Assurance

This stage focuses on developing the machine learnt model using the development data obtained in the previous stage such that the allocated ML safety requirements are satisfied. However, since this was not explicitly occurring as part of current assurance practices the discussions involved understanding how it could be achieved and managed by the manufacturer.

Convergence

Regarding the activities as prescribed by AMLAS, both manufacturers create models and test them based on performance metrics and robustness requirements in an iterative manner. This feedback loop informs optimisation techniques which leads to the candidate model for deployment. This is similar in nature to the requirements of AMLAS, except they would need to align existing model learning to ensure ML safety requirements are met based on the data set

The practice of discussing trade-offs is followed by both manufacturers as it is a fundamental aspect of acquiring the best fit model. Manufacturer A pointed towards aspects of their regulatory requirements as a factor that drove their discussions but were limited in what they could state due to Intellectual Property (IP).

Manufacturer B mentioned having a need to maintain an area under the curve (AUC) >0.80%. This informed their decision of how regular the data acquisition cycle should run to maintain their metrics leading to trade-offs between what can be practically achieved with partnered organisations and internal metrics.

Divergence

Both manufacturers are expecting specific metrics to be met in order to provide evidence of the viability of their ML component. Hence, it is implied safety of the component will be justified from the metrics. However, these metrics will need to be explicitly linked to the wider system safety requirements to be meaningful. Manufacturer A exemplifies this thinking by stating:

"As discussed, in the context of our product it is difficult to separate improved performance with improved safety; i.e., if the model is more accurate with its binary decision it is safer. However, when looking at safety as a whole it comes down to more than just ML performance metrics when implemented into a wider system and this is covered through robust deployment methodologies and novel workflows using AI".

Manufacturer B concerns were:

"ML engineers want to deploy models and safety could be considered as additional work that takes them away from their core role so I believe the form of communication should be in the easiest/least time-consuming way to follow."

Both points of view highlight that ML engineering teams are immersed in solving complex problems that are intrinsically linked to metrics. The research team will need to address explicit

inclusion in any guidance of the potential pitfalls of linking metrics to safety. To elaborate, more thought will need to be given on how specific metrics translate towards safety for a specific use case and whether the metrics are applicable to all types of patients and rare conditions.

The Model Development Log has a pivotal role as per the AMLAS. This was not something that was currently used as part of a safety process. However, manufacturer B provided a sensible approach to how it could be utilised with the time constraints already placed on ML engineering teams:

"The project/workstream owner to map out the process, where the ML engineers have to mark which stages will have the highest impact on the performance of the model and all changes made to these key pivots are to be logged"

As mentioned, "... impact on the performance of the model and all changes made to these key pivots are to be logged" could be explicitly linked to how it affects the safety requirements. Any associated work that needs to be conducted could be recorded in the model development log.

Gaps and Limitations

A specific inclusion criterion in the argument could be to provide explicit justification as to why specific metrics are chosen for optimisation of performance particularly to enhance the safety. This is best expressed by manufacturer B as:

"It won't be superfluous to also describe what it will mean if one of the metrics is chosen for optimisation. E.g., if you choose false negatives that means you will have higher sensitivity and lower positive predictive value. Again, helping to build a common understanding on related but often assumed similar metrics"

4.5 Stage 5: Model Verification Assurance

Discussions at this stage were centred on verification of the ML model based on current manufacturer practice in comparison to specific AMLAS verification requirements.

Convergence

Of the two available options in AMLAS to verify a model, both manufacturers made use of test-based verification. Manufacturer A conducted their verification by stating:

"At each new site we engage with we run a pass of our current ML model. Depending on performance we will calibrate with this new site data if needed. Additionally, we have run and intend to run formal clinical investigations on performance in both a double reading and standalone workflow"

Based on AMLAS guidance, the verification data not being made available to the development team was seen as a sound concept by the manufacturers, however manufacturer B did state,

"this is tricky as additional data for verification might be difficult to obtain". The lack of good quality data available in ample quantities is an ongoing challenge for the machine learning community. A further practical challenge involves shielding the verification data from the development team.

Divergence

No divergence to report.

Gaps and Limitations

One particular area that was discussed and could be included is an explicit requirement to verify against bias/fairness of the model for sub-groups of patients. These sub-groups would need to be proactively identified as those that are most at risk of being unfairly discriminated against, depending on the use case being executed.

Manufacturer B explains this by stating:

"... additionally models could also be tested/verified on their bias/fairness for particular unprivileged groups. This is particularly relevant in healthcare"

4.6 Stage 6: Model Deployment Assurance

AMLAS is written from a development (ML engineering) perspective, therefore it is fair to state that within its guidance much of the responsibility of deploying safely is placed on the manufacturer. However, if the technology is to be deployed into a third-party environment, responsibility of deploying safely becomes more a joint responsibility between the manufacturer and healthcare organisation. This aspect was given emphasis through discussions at this stage.

Convergence

Deployment was seen as a multi-stage activity involving integration into the existing hardware & software infrastructure and the corresponding clinical pathway to test safety requirements satisfied during pre-deployment stages continue to be satisfied. In line with this, manufacturer A is taking the approach of deploying a model which is frozen and then monitored. Any subsequent changes that are required that affect the wider system safety requirements are discussed and approved by a multi-disciplinary team. Routine monitoring and modification of the model will be necessary to continue meeting safety requirements. Regarding this matter, Manufacturer B stated, we should be asking prior to any modifications or updates "why are we changing the model?". Furthermore, keeping "track of what changed and its impact on output" should be logged which aligns with the AMLAS.

With regard to specific safety assurance process and documentation, Manufacturer A are complying both with the CE marking process (Medical Device Regulation) [17] and the Health Information Technology (HIT) standard for manufacturers, DCB0129 [14]. The evidence is being developed as a technical file and safety case, respectively. In addition, Manufacturer A

has instructed the healthcare organisations to complete the DCB0160 (HIT standard for the deployment and use of HIT systems) [15]. Involving the healthcare organisation and their clinicians in this process is seen as vital as manufacturer A stated, "our phased deployment has vast involvement from the deploying organisation, particularly the clinicians".

Divergence

AMLAS places significant responsibility on those who follow the methodology to complete logs (development, error, etc). This is widely used in engineering, however it was felt from a practical perspective, completing logs should in the most be automated rather than human led. This is not a clear divergence from AMLAS, more a clarification of opinion.

Gaps and Limitations

Deployment in itself will provide safety assurance linked to temporality, whereas routine monitoring and modification of the ML will be needed to continue satisfaction of safety requirements. Therefore, we see a need for routine monitoring and modification to be expanded into additional stages as they are not covered in sufficient detail at stage 6. Within the healthcare domain, on-going monitoring and modification are crucial stages where safety assessments continue as part of regulatory compliance and HIT standards.

5. Discussion

Five conceptual themes emerged from this deep review of the AMLAS which are discussed below as, (1) ML safety as part of whole system safety; (2) explicit inclusion of HCPs leading to richer safety assessments; (3) mapping the contribution of performance metrics & soft constraints towards the ML safety profile; (4) data management processes to satisfy safety requirements; and, (5) apportioning roles and responsibilities between the manufacturer and deploying organisation to maintain safety requirements of the ML in live operation.

The manufacturers, depending on the nature of how they build and deploy ML, are considering the safety of their product as part of the wider system. Based on the classification of their technology, this involved formal safety assessments through their work associated with regulatory compliance routes or internal quality & safety approaches. Manufacturers understood the concept of safety assurance from a whole system approach which is decomposed to specific ML safety requirements. This concept is in part addressed through their existing processes although not from the initiating phases of development as prescribed by AMLAS. However, both manufacturers agreed they could comply with ML safety from a whole system approach. The proposed future work (healthcare specific supplementary guidance for AMLAS) should include current methods in place that allow for derivation of system safety requirements.

AMLAS throughout its guidance makes reference to the inclusion of experts in the safety assurance process. This was a recurring discussion point in the workshops of where qualified HCPs should be included to provide much needed clinical expertise in safety assessments. The benefits of their participation is self-evident due to being subject matter experts bringing numerous benefits, one of which is to contribute to those areas which need human factors to be considered as part of safety assessments, such as automation bias, handover, etc. A key finding from this work is to consider where HCPs shall/should be included explicitly in the AMLAS assurance process and argument patterns. It should be noted, the group recognised best-practice to have HCPs included throughout, although the reality of obtaining their time can be challenging, therefore leading towards selective inclusion or creation of dedicated roles.

Metrics are fundamental to how the manufacturers assess the safety of their ML. Discussions identified common metrics used were sensitivity and specificity, expressed as Area Under the curve of the Receiver Operating Characteristic (AUROC), and benchmarked recall rates to satisfy internal target performance criteria which linked to implied safety. However, having high-performance levels is only part of the solution to assuring the safety of the ML. "Soft constraints", such as transparency (e.g., interpretability, explainability, etc), will need to be considered from the viewpoint of how they impact human factors [18] and should potentially be explicit criteria as part of safety assessments. One specific standard, but by no means the only one, ISO 62366: Application of Usability Engineering to Medical Devices can assist the thinking required to address soft constraints. Furthermore, manufacturers will need to consider what trade-offs would need to be made to the performance of the ML to achieve these soft constraints.

As expected, manufacturers made use of well-established data management techniques and were splitting their data sets as per current methods. However, they were not setting safety requirements of their data to be relevant, complete, accurate & balanced as per AMLAS guidance. This does not imply manufacturers are not making use of their own techniques and the concepts were accepted as being extremely important and integral to any ML project. A question that arose from this which requires further research was, under which attribute/s would data distribution drift/shift be included?

Currently, both manufacturers obtain their data sets from real-world settings (partnered healthcare organisations) which come with associated biases and limitations. Therefore, to comply with AMLAS the challenge for manufacturers here is more to change their mindset in how they currently approach data management and the assignment of safety requirements to data which produce models that satisfy ML safety requirements. This is by no means a simple task and the hope is future guidance will help towards this goal.

Finally, any argument for having an appropriate data set should present why it is sufficient to produce models that generalise for previously unseen populations (i.e., patient subgroups). This is particularly relevant to healthcare as models will eventually be deployed on thousands of patients coming from diverse and somewhat fluid populations.

During the engineering of a ML component heavy emphasis is placed on its performance accuracy and for that to hold when deployed in a real-world live setting. This can often translate as a safe product which is not the case as there are other factors, such as transparency, which will be just as integral in safe deployment. This responsibility, as per AMLAS, is apportioned to the manufacturer. However, if deploying at a third-party site, the deploying organisation should be fully involved with the manufacturer in safely integrating the ML into their existing hardware/software infrastructure and clinical pathway. AMLAS currently does not explicitly include the deploying organisation to be involved in the deployment phase, nevertheless it is flexible enough for its inclusion. Furthermore, routine monitoring is crucial to satisfying safety requirements as this stage allows for data to be gathered on safety requirements being maintained and justification for when change is required. AMLAS does not include any stages beyond deployment and therefore, additional stages or safety argument updates will need to be considered by the research team as per their future work.

5.1. Limitations

Every effort was made to recruit and work with DHT manufacturers with ML technologies which are deployed or in the process. While this was achieved, having two manufacturers does limit the review to specific technologies, scenarios and working practices. A greater number of manufacturers may have yielded further conceptual themes of interest.

6. Conclusion

Assuring the safety of ML-based technologies has never been more pressing with the current upward trend of ML technologies gaining regulatory approval through frameworks originally devised for traditional software. As those organisations with policy, regulatory and safety responsibility continue to reform their frameworks, methodologies such as the AMLAS need to be appraised and evaluated to assess whether they are fit for purpose as safety assurance methodologies alongside regulation. This work has concluded the methodology to be one that is appropriate to be applied in the healthcare domain with additional healthcare supplementary guidance.

Acknowledgements

This work is part of work package 2 of the Safety Assurance FRamework for Machine Learning in the Healthcare Domain (SAFR) project, funded through the Assuring Autonomy International Programme (AAIP), which is overseen by the University of York and Lloyd's Register Foundation.

Appendix A - AMLAS Review Questions Framework

ML Safety Assurance Scoping (MLSAS)

MLSAS-1. This stage defines an ML component as: An ML component comprises an ML model, e.g. a neural network, that is deployed onto the intended computing platform MLSAS-1.Q2: Is your product a combination of traditional IT and ML? Provide a brief description MLSAS-2: The safety requirements allocated to the ML component to system hazards. This shall take account of the defined system architecture and the operating environment. At this stage the requirement is independent of any ML component of ML component of the product is the definition of a ML component of that outputs a binary decision of recall or no recall. This is integrated into a standard clinical workflow MLSAS-1.Q2: Is your product a combination of traditional IT and ML? Provide a brief description MLSAS-1.Q2: Is your product a combination of traditional IT and ML component that runs in the cloud with integrations into local breast screening IT systems which includes the ability to query PACS systems and intergate and write into NBSS MLSAS-2: The safety requirements allocated to the ML component to system and its architecture in sufficient detail? MLSAS-2.Q1: During the early stages of development, would you have been able to obtain information and describe the system and its architecture in sufficient detail? Please choose from Yes/ No/ Unsure and provide a justification for your chosen option. MLSAS-1.Q2: Is your product a combination of recall or no recall. This is integrated into a standard clinical workflow MLSAS-1.Q2.A - The product is an ML component that runs in the cloud with integrations into local breast screening IT systems which includes the ability to query PACS systems and intergate and write into NBSS MLSAS-2.Q1: During the early stages of development, would you have been able to obtain information and describe the system and its architecture in sufficient detail? Please choose from Yes/ No/ Unsure and provide a brief equirement is independent of any ML the provide a brief explanation of how and who would approved a brief	Key Discussion Point	Review Question	Review Answer - A	Review Answer - B
Please choose from Yes/ No/ Unsure and provide a justification for your chosen option. MLSAS-1.Q2: Is your product a combination of traditional IT and ML? Provide a brief description MLSAS-2: The safety requirements allocated to the ML component shall be defined to control the risk of the identified contributions of the ML component to system hazards. This shall take account of the defined system architecture and the operating environment. At this stage the requirement is independent of any ML Please choose from Yes/ No/ Unsure and provide a justification for your chosen option. Please choose from Yes/ No/ Unsure and provide a justification for your chosen option. Please choose from Yes/ No/ Unsure and provide a justification for your chosen option. Please choose from Yes/ No/ Unsure and provide a justification for your chosen option. Please choose from Yes/ No/ Unsure and provide a justification for your chosen option. Please choose from Yes/ No/ Unsure and provide a justification for recall or no recall. This is integrated into a standard clinical workflow MLSAS-1.Q2 B: Whats the definition of traditional IT: - series of processes that comes before ML actions based on set of pre defined conditions (which we're not) MLSAS-2.Q1_A:Yes, software requirements prior to coding. Medical device processes - IEC62304. Medical device software lifecycle processes - IEC62304. Medical device software lifecycle processes, frame how you do medical software engineering and quality control. This process would be a combination of ML, engineering teams	MLSAS-1: This stage defines an ML	MLSAS-1.Q1: Do you agree with	MLSAS-1.Q1_A: - confirm agree. The	MLSAS-1.Q1_B: Yes
Insure and provide a justification for your chosen option. MLSAS-1.Q2: Is your product a combination of traditional IT and ML? Provide a brief description defined to control the risk of the identified contributions of the ML component to system hazards. This shall take account of the defined system architecture and the operating environment. At this stage the requirement is independent of any ML MLSAS-1.Q2: Is your product a combination of traditional IT and ML? Provide a brief description description description and provide a justification for your chosen option. MLSAS-1.Q2: A - The product is an ML component that runs in the cloud that integrates into a standard clinical workflow MLSAS-1.Q2: A - The product is an ML component that runs in the cloud that integrations into local breast screening IT systems which includes the ability to query PACS systems and intergrate and write into NBSS MLSAS-2.Q1: During the early stages of development, would you have been able to obtain information and describe the system and its architecture in sufficient detail? Please choose from Yes/ No/ Unsure and provide a brief or your chosen option. MLSAS-1.Q2: A - The product is an ML component that runs in the cloud traditional IT: - series of processes that comes before ML actions based on set of pre defined conditions (which we're not) MLSAS-2.Q1: B: Daily feed from hospital -> ML -> risk scores -> patient device processes - IEC62304. Medical device software lifecycle process, frame how you do medical software engineering and quality control. This process would be a combination of ML, engineering teams architecture.	component as: An ML component			
for your chosen option. MLSAS-1.Q2: Is your product a combination of traditional IT and ML? Provide a brief description MLSAS-2: The safety requirements allocated to the ML component to system hazards. This shall take account of the defined system and its architecture and the operating environment. At this stage the requirement is independent of any ML MLSAS-1.Q2: Is your product a combination of traditional IT and ML component that runs in the cloud with integrations into local breast screening IT systems which includes the ability to query PACS systems and intergate and write into NBSS MLSAS-2: The safety requirements allocated to the ML component shall be defined to control the risk of the identified contributions of the ML component to system and its architecture in sufficient detail? Please choose from Yes/ No! Unsure and provide a brief MLSAS-1.Q2 A - The product is an ML component that runs in the cloud with integrations into local breast screening IT systems which includes the ability to query PACS systems and intergate and write into NBSS MLSAS-2.Q1 - A - The product is an ML component that runs in the cloud with integrations into local breast screening IT systems which includes the ability to query PACS systems and intergate and write into NBSS MLSAS-2.Q1 - A - The product is an ML component that runs in the cloud with integrations into local breast screening IT systems which includes the ability to query PACS systems and intergate and write into NBSS MLSAS-2.Q1 - A - The product is an ML component that runs in the cloud with integrations into local breast screening IT systems which includes the ability to query PACS systems and intergate and write into NBSS MLSAS-2.Q1 - A - The product is an ML component that runs in the cloud with integrations into local breast screening IT systems which includes the ability to query PACS systems and intergate and write into NBSS MLSAS-2.Q1 - A - The product is an ML satisfactory in ML satisfactory in ML satisfactory in ML satisfactory in ML satisfactory		l		
MLSAS-1.Q2: Is your product a combination of traditional IT and ML component that runs in the cloud with integrations into local breast screening IT systems which includes the ability to query PACS systems and intergate and write into NBSS MLSAS-2: The safety requirements allocated to the ML component to system hazards. This shall take account of the defined system architecture and the operating environment. At this stage the requirement is independent of any ML MLSAS-1.Q2 A - The product is an ML component that runs in the cloud with integrations into local breast screening IT systems which includes the ability to query PACS systems and intergate and write into NBSS MLSAS-2.Q1: During the early stages of development, would you have been able to obtain information and describe the system and its architecture in sufficient detail? Please choose from Yes/ No/ Unsure and provide a brief MLSAS-1.Q2 A - The product is an ML component that runs in the cloud with integrations into local breast screening IT: - series of processes that comes before ML - actions based on set of pre defined conditions (which we're not) MLSAS-2.Q1_A:Yes, software requirements prior to coding. Medical device processes - IEC62304. Medical device software lifecycle process, frame how you do medical software engineering and quality control. This process would be a combination of ML, engineering teams	network , that is deployed onto the intended			
MLSAS-1.Q2: Is your product a combination of traditional IT and ML? Provide a brief description MLSAS-1.Q2_A - The product is an ML component that runs in the cloud with integrations into local breast screening IT systems which includes the ability to query PACS systems and intergate and write into NBSS MLSAS-2: The safety requirements allocated to the ML component shall be defined to control the risk of the identified contributions of the ML component to system hazards. This shall take account of the defined system architecture and the operating environment. At this stage the requirement is independent of any ML MLSAS-2.Q1: During the early stages of development, would you have been able to obtain information and describe the system and its architecture in software engineering and quality control. This process would be a requirement is independent of any ML MLSAS-1.Q2_A - The product is an ML component that runs in the cloud with integrations into local breast screening IT systems which includes the ability to query PACS systems and intergate and write into NBSS MLSAS-2.Q1. During the early stages of development, would you have been able to obtain information and describe the system and its architecture in software engineering and quality control. This process would be a combination of ML, engineering teams	computing platform	for your chosen option.		
combination of traditional IT and ML? Provide a brief description ML component that runs in the cloud with integrations into local breast screening IT systems which includes the ability to query PACS systems and intergate and write into NBSS MLSAS-2: The safety requirements allocated to the ML component shall be defined to control the risk of the identified contributions of the ML component to system hazards. This shall take account of the defined system architecture and the operating environment. At this stage the requirement is independent of any ML Component that runs in the cloud with integrations into local breast screening IT systems which includes the ability to query PACS systems and intergate and write into NBSS MLSAS-2.Q1: During the early stages of development, would you have been able to obtain information and describe the system and its architecture in sufficient detail? Please choose from Yes/ No/ Unsure and provide a brief ML component that runs in the cloud with integrations into local breast screening IT systems which includes the ability to query PACS systems and intergate and write into NBSS MLSAS-2.Q1: During the early stages of development, would you have been able to obtain information and describe the system and its architecture in sufficient detail? Please choose from Yes/ No/ Unsure and provide a brief MLSAS-2.Q1=B: Daily feed from hospital -> ML -> risk scores -> patient screening by clinical coach The datasets that the prediction ML model needs for daily scoring is dependent on the system and its architecture.			workflow	
ML? Provide a brief description with integrations into local breast screening IT systems which includes the ability to query PACS systems and intergate and write into NBSS - series of processes that comes before ML - actions based on set of pre defined conditions (which we're not) MLSAS-2. The safety requirements allocated to the ML component shall be defined to control the risk of the identified contributions of the ML component to system hazards. This shall take account of the defined system architecture and the operating environment. At this stage the requirement is independent of any ML MLSAS-2.Q1: During the early stages of development, would you have been able to obtain information and describe the system and its architecture in sufficient detail? Please choose from Yes/ No/ Unsure and provide a brief with integrations into local breast screening IT systems which includes the ability to query PACS systems and intergate and write into NBSS - series of processes that comes before ML - actions based on set of pre defined conditions (which we're not) MLSAS-2.Q1_B: Daily feed from hospital -> ML -> risk scores -> patient device processes - IEC62304. Medical device software lifecycle process, frame how you do medical software engineering and quality control. This process would be a combination of ML, engineering teams architecture.		MLSAS-1.Q2: Is your product a	MLSAS-1.Q2_A - The product is an	MLSAS-1.Q2_B: Whats the definition of
Screening IT systems which includes the ability to query PACS systems and intergrate and write into NBSS MLSAS-2: The safety requirements allocated to the ML component shall be defined to control the risk of the identified contributions of the ML component to system hazards. This shall take account of the defined system architecture and the operating environment. At this stage the requirement is independent of any ML MLSAS-2.Q1: During the early stages of development, would you have been able to obtain information and describe the system and its architecture in sufficient detail? Please choose from Yes/ No/ Unsure and provide a brief MLSAS-2.Q1_A:Yes, software requirements prior to coding. Medical device processes - IEC62304. Medical device software lifecycle process, frame how you do medical software engineering and quality control. This process would be a combination of ML, engineering teams		l	·	
the ability to query PACS systems and intergrate and write into NBSS - actions based on set of pre defined conditions (which we're not) MLSAS-2: The safety requirements allocated to the ML component shall be defined to control the risk of the identified contributions of the ML component to system hazards. This shall take account of the defined system architecture and the operating environment. At this stage the requirement is independent of any ML MLSAS-2.Q1_A:Yes, software requirements prior to coding. Medical device processes - IEC62304. Medical device software lifecycle process, frame how you do medical software engineering and quality control. This process would be a combination of ML, engineering teams - actions based on set of pre defined conditions (which we're not) MLSAS-2.Q1_A:Yes, software requirements prior to coding. Medical device processes - IEC62304. Medical device software lifecycle process, frame how you do medical software engineering and quality control. This process would be a combination of ML, engineering teams		ML? Provide a brief description	9	- series of processes that comes before
MLSAS-2: The safety requirements allocated to the ML component shall be defined to contributions of the ML component to system hazards. This shall take account of the defined system architecture and the operating environment. At this stage the requirement is independent of any ML MLSAS-2.Q1: During the early stages of development, would you have been able to obtain information and describe the system and its architecture in sufficient detail? MLSAS-2.Q1_A:Yes, software requirements prior to coding. Medical device processes - IEC62304. Medical device software lifecycle process, frame how you do medical software engineering and quality control. This process would be a combination of ML, engineering teams architecture.				
MLSAS-2: The safety requirements allocated to the ML component shall be defined to control the risk of the identified contributions of the ML component to system hazards. This shall take account of the defined system architecture and the operating environment. At this stage the requirement is independent of any ML MLSAS-2.Q1: During the early stages of development, would you have been able to obtain information and describe the system and its architecture in sufficient detail? MLSAS-2.Q1_A:Yes, software requirements prior to coding. Medical device processes - IEC62304. Medical device software lifecycle process, frame how you do medical software engineering and quality control. This process would be a combination of ML, engineering teams architecture.				•
allocated to the ML component shall be defined to control the risk of the identified contributions of the ML component to system hazards. This shall take account of the defined system architecture and the operating environment. At this stage the requirement is independent of any ML stages of development, would you have been able to obtain information and describe the system able to obtain information and describe the system and its architecture in sufficient detail? Please choose from Yes/ No/ Unsure and provide a brief requirements prior to coding. Medical device processes - IEC62304. Medical device software lifecycle process, frame how you do medical software engineering and quality control. This process would be a combination of ML, engineering teams			intergate and write into NBSS	conditions (which we're not)
allocated to the ML component shall be defined to control the risk of the identified contributions of the ML component to system hazards. This shall take account of the defined system architecture and the operating environment. At this stage the requirement is independent of any ML stages of development, would you have been able to obtain information and describe the system able to obtain information and describe the system and its architecture in sufficient detail? requirements prior to coding. Medical device processes - IEC62304. Medical device processes - IEC62304. Medical device software lifecycle process, frame how you do medical software engineering and quality control. This process would be a combination of ML, engineering teams				
defined to control the risk of the identified contributions of the ML component to system hazards. This shall take account of the defined system architecture and the operating environment. At this stage the requirement is independent of any ML and the defined to obtain information and describe the system and its architecture in sufficient detail? I device processes - IEC62304. Medical device software lifecycle process, frame how you do medical software engineering and quality control. This process would be a combination of ML, engineering teams architecture.				
contributions of the ML component to system hazards. This shall take account of the defined system architecture and the operating environment. At this stage the requirement is independent of any ML information and describe the system and its architecture in sufficient detail? Medical device software lifecycle process, frame how you do medical software engineering and quality control. This process would be a combination of ML, engineering teams	·			
system hazards. This shall take account of the defined system architecture and the operating environment. At this stage the requirement is independent of any ML system and its architecture in sufficient detail? process, frame how you do medical software engineering and quality control. This process would be a combination of ML, engineering teams.				screening by clinical coach
the defined system architecture and the operating environment. At this stage the requirement is independent of any ML sufficient detail? Software engineering and quality control. This process would be a combination of ML, engineering teams architecture.	•		-	
operating environment. At this stage the requirement is independent of any ML Please choose from Yes/ No/ Unsure and provide a brief Control. This process would be a combination of ML, engineering teams architecture.		1 *		
requirement is independent of any ML Unsure and provide a brief combination of ML, engineering teams architecture.				
technology or metric but instead reflects the jexplanation of how and who would jand QARA (Quality Assurance and	1			architecture.
Devictor Affine		l .		
need for the component to perform safely do this Regulatory Affairs)	need for the component to perform safely	do this	Regulatory Affairs)	

MLSAS-2.Q2: During the early stages of development, would you have been able to obtain information of the operating environment that your technology was deploying into? Please choose from Yes/ No/ Unsure and provide a brief explanation of how and who would do this	cloud but integrates the PACS and the breast screening systems local to the site of deployment. Indepth understanding of the breast screening system was essential when building the integrations needed for the ML component to fit seemlessly into the current clinical workflow. MDDS - medical device data system acts as a linkage between the medical device with the ML component and the PACS/NBSS. The ML component	MLSAS-2.Q2_B: Before developing the ML model, the team would obtain information about: - data refresh (key in deployment since we need to identify at-risk patients as soon as possible, thus we require data to be refreshed as soon as possible/is available), - pseudo anonimisation, - data period (the model is trained on at least 3 years worth of hospital data) - availability of the team that manages the environment in which the model will be deployed
MLSAS-2.Q3: Are you be able to describe the ML component in sufficient detail, including explicitly the intended use? Please choose from Yes/ No/ Unsure and provide a brief description.	MLSAS-2.Q3_A: Yes. Included in CE marking technical file including the intended use	MLSAS-2.Q3_B: A generalised linear model (GLMnet) that uses routinely collected data to predict risk of care consumption, defined by the patient's predicted likelihood of staying in the hospital for 3 bed days or more.
MLSAS-2.Q4: During the early stages of development would you have been able to explain the role of the ML component in the system? Please choose from Yes/ No/ Unsure and provide a brief explanation of the role of the ML	MLSAS-2.Q4_A: Yes - ML component is the key part of the intended use of the medical device, captured in product requirement specifications and software requirement specifications. Informed by IEC. Breaking the product down and then the software coding requirements to each of these parts	MLSAS-2.Q4_B: Yes, the ML takes routinely collected data to identify high cost high need patients. This is done by estimating the likelihood of a patient spending 3 unplanned bed days or more in hospital.

MLSAS-2.Q5: During the early stages of development would you have been able to conduct a system safety assessment (hazard identification & risk analysis)? Please choose from Yes/ No/ Unsure and explain briefly how and who would do this.	part of the CE marking. QARA team - collaboration effort	MLSAS-2.Q5_B: Yes, by looking at the model's performance metrics. In particular, we use false negative rate to assess if any false negatives are associated with extreme events such as mortality, or the misclassification is acceptable.
MLSAS-2.Q6: Would you be able to explicitly consider the human (human factors) as part of the system safety assessment (handover, automation bias)? Please choose from Yes/ No/ Unsure and provide some rationale for your answer	MLSAS-2.Q6_A: Yes. Undertaken as part of the CE marking	MLSAS-2.Q6_B: Yes - but it is unclear where to draw the line and if there is no human factor what should be in place. For example if we focus on false positives & false negatives which can be easily covered by clinical staff reviews, should there be mechanisms to track this?
MLSAS-2.Q7: Would you be able to allocate safety requirements to the ML component from the system safety assessment? Please choose from Yes/ No/ Unsure and provide a brief explanation of your approach	MLSAS-2.Q7_A: Yes, the ML component is what supplies the binary recall/no-recall decision for a breast screening participant, therefore any safety considerations related to this decision are attributed to the ML component. Also part of risk review, evaluated and risk controls and mitigations are implemented	MLSAS-2.Q7_B: Yes. Our safety requirements fall out from our focus on patients with spiralling levels of unplanned care, therefore performance metrics are key (AUC and FN and FP). Additionally for the health domain, we recognise two more important factors - helping patients to live longer & ensuring outcomes dont differ by deprivation/ethnicity

MLSAS-2.Q8: Would you be able to setup a system level risk acceptance criteria? Please choose from Yes/ No/ Unsure and briefly describe the criteria	QMS). V&V (verification and	MLSAS-2.Q8_B: Unsure - our current checks are based on Yes / No rather than specific thresholds and acceptance criteria
--	-----------------------------	---

ML Safety Requirements Assurance (MLRA)

Key Discussion Point	Review Question	Review Answer - A	Review Answer - B
system safety requirements. ML safety	you take to allocating ML safety requirements from the system safety requirements?	MLRA-1.Q1_A: The ML is responsible for the binary recall/no recall decision - safety considerations associated with this decision are part of the ML component. Whereas the wider system is responsible for the tool's integration into hospital systems and workflows, therefore any risks associated with this are less dependent on the ML component. Full system V&V is conducted as part of the ML quality assurance. Wider clinical workflow system safety is ensured as we do local level service evaluation and clinical investigations	MLRA-1.Q1_B:
shall always include requirements for performance and robustness (see	metrics do you use at present to assure your ML component operates safely?	MLRA-2.Q1_A: recall rate (RR), cancer detection rate (CDR), sensitivity, specificity assessed as part of each deployment to ensure performance on a per site basis. Medical device V&V as part of quality assurance is done	MLRA-2.Q1_B: No false negatives (FN) associated with extreme events such as mortality AUC > 0.80% Ensure the ML performs equally between patients of different ethnicities/deprivation levels Mortality and ethnicity are particularly relevant for health (i.e. no patients have passed away in the FNs and that differences by social demographics are captured and actioned on)
	ensure your ML component is robust and operates safely when it encounters a situation it can't deal with?	MLRA-2.Q2_A: any cases that the ML cannot read i.e. technical recalls, not sufficient images etc. are not processed through the tool. System operations are being built to ensure this is flagged or processed alternatively through the clinical workflow. Any dataset that doesnt ahdere to the ML's data learning spec is not analysed and event is recorded in error logs and failure logs for user interrogation.	MLRA-2.Q2_B: Comment: Our metrics for robustness is an AUC of >0.8. We don't have a threshold for FN or FP yet, but safe operation revolves around avoiding harm and monitoring whether patients with unplanned care events who haven't been identified by the prediction model have had extreme events. The model performed fairly well during the COVID-19, but we might want to built explicit tests for any future models that will factor in significant changes in the environment. We also ensure robustness by using alternative data sources like A&E (and not just Inpatient) which helps fill in the information gap. If there is missing data, this results in lower risk scores.

MLRA-3: 'Soft constraints' such as interpretability may be crucial to the acceptance of an ML component especially where the system is part of a socio-technical solution. All such constraints defined as ML safety requirements must be clearly linked to safety outcomes.	MLRA-3.Q1: Should interprebility of the ML component be considered as an explicit safety criteria? Please choose from Yes/ No/ Unsure and provide some rationale for your answer	MLRA-3.Q1_A: - yes, should be considered from a usability engineering perspective and binary recall/no recall has been designed to minimise misinterpretation or misuse	MLRA-3.Q1_B: Comment: Yes, but we have to balance benefit vs cost. E.g. imaging is extremely ineffective with non-deep learning methods so having lower levels of interpretability should be ok. However, requirements for developers to show incremental benefits of different models could be made compulsory. A good idea will be maybe to distinguish between interpretability vs explainability
MLRA-4: Validate the ML safety requirements against the allocated safety requirements, the system and software architecture and operational environment.	MLRA-4.Q1: At this stage, how would the ML safety requirements be validated against the allocated system safety requirements? E.g. AMLAS states common approaches as domain expert reviews and simulations	MLRA-4.Q1_A: System tests are performed between the ML component and Medical Device Data System (MDDS) and full system testing is done on site by site level. Clinical workflow system impacts are measured through the deployment phases and formal clinical investigations. Technical workflow systems are tested in both test environments and also eventually within a prospective clinical investigation	MLRA-4.Q1_B: Comment: This is a very good point to make explicit and most importantly to think about whether the ML is deployed into an existing or new clinical pathway. If it's an existing pathway a majority of the safety requirements will fall from the Al model. However, if it is a new pathway it could be a compulsory requirement to embed with safety requirements of the operational and deploying environment.

Data Management Assurance (DMA)

Key Discussion Point	Review Question	Review Answer - A	Review Answer - B
DMA-1: Develop data requirements which are sufficient to allow for the ML safety requirements to be encoded as features against which the data sets to be produced in this stage may be assessed.	DMA-1.Q1: Gather ML developer opinion on DMA-1	DMA-1.Q1_A: Data is collected from a broad set of partners to ensure there is sufficient opportuity to train on data from various hardware vendors and demographics	DMA-1.Q1_B: - at least 3 years worth of data covering all A&E and Outpatient attendances and Inpatient admissions - activity and medical diagnosis data is a minimum requirement - patient characteristics should be included (age, gender, deprivation index)
DMA-2: ML data requirements shall include consideration of the relevance, completeness, accuracy and balance of the data	DMA-2.Q2: What other considerations need to be taken into account?	DMA-2.Q2_A:	DMA-2.Q2_B: Data missingness should be <5% especially for fields which are of highest importance or for models that are built on target variables where the target attribute is less than <10% (e.g. the thresholds we use marks ~92% of all inpatient spells as 0)
DMA-3: This shall include three separate datasets: Development data [N], Internal test data [O] and Verification data [P]2. The first two of these sets are for use in the development process (Stage 3) whilst verification set is used in model verification (Stage 4).	DMA-3.Q1: Currently how do you split data sets?	DMA-3.Q1_A: - data set for our large scale Trial 2 was split into 2 sets; trial set vs development set. Where the development set was used for machine learning and the trial set was used to verify/evaluate the tool against. Reason for this was to evaluate on before unseen data	DMA-3.Q1_B: The model is trained on 75% of the total data, where 25% of the data is held-out for validation and reporting purposes.
	DMA-3.Q2: How are they used for verification?	DMA-3.Q2_A: model verification is done by running the ML on the before unseen data set to assess performance against key relevant metrics i.e. sensitivity and specificity	DMA-3.Q2_B: Outputs validated by clinical staff at the point of training, and in deployment through fortnightly review sessions. The feedback loop between technology and front-line staff is the foundation of AICC.
DMA-4: The generation of ML data will typically consider three sub-process: collection, pre-processing and augmentation.	DMA-4.Q1: How are data sets currently generated? Augmented?	DMA-4.Q1_A: - data sets are obtained through extraction of retrospective data from clinical partners. This consists of an extraction of all historic digital mammograms (DICOM files) and their associated clinical information as ground truthing	DMA-4.Q1_B: Datasets are combined to form a holistic, cross-department view of the patient's medical and care utilisation history. Time-dependent features are created to represent patients' historical activity and conditions. The source of data is the hospital, we pre-process and create the features. Re augmentation - i think we can think about it from an internal view (what the model generates) and the direct feedback (From the clinical coach screening). And also external systems such as community recorded mortality (vs just hospital) or Navigator to further augment the impactability question

DMA-5: Validation of data relevance shall consider the gap between the samples obtained and the real world environment in which the system is to be deployed	DMA-5.Q1: How is data relevance currently managed?	DMA-5.Q1_A: - data obtained is from real world settings and is therefore completly relevant to the environment the tool will be deployed in	DMA-5.Q1_B: Our models are always trained with data from the population where we are deploying our system in. This ensures the model is tuned to the particular consumption patterns and chronic conditions of the population.
DMA-6: Validation of data completeness shall demonstrate that the collected data covers all the dimensions of variation stated in the ML safety requirements sufficiently.	DMA-6.Q1: How do you currently assure data completeness?	DMA-6.Q1_A: - data sets obtained merge together DICOM files and associated clinical information. The fields of associated clinical information required are defined through our de-identification process and those required for learning/analysis are kept just justifications	DMA-6.Q1_B: Drop rows where crucial information is missing (patient ID, age, record ID) Comment: I think we definitely check that the dropped rows are not >5% of the total data?
DMA-7: Validation of data balance shall consider the distribution of samples in the data set	DMA-7.Q1: How is the data balanced? Equal number of data sample?	DMA-7.Q1_A: - data is obtained from real world data sets and is therefore representative of real world distributions, with any real world limitations existing	DMA-7.Q1_B: Class imbalance is handled by applying weights that impose a heavier cost when errors are made in the minority class
DMA-8: Validation of data accuracy shall consider the extent to which the data samples, and meta data added to the set during pre-processing (e.g. labels), are representation of the ground truth associated with samples.	DMA-8.Q1: How do you assure data accuracy?	DMA-8.Q1_A: - data set accuracy are limited by the accuracy of local medical records. Ground truth labels are obtained from historic entries into systems e.g. pathology results and historic human read of the images and are merged with the image files to create a holisitic case view	DMA-8.Q1_B: Comment: We don't do that at the moment partially due to data access, but national stats provided by NHS Digital could be a way to externally verify this. At the moment we can only verify A&E attendances and NELs for a deploying hospital but that is not sufficient.
DMA-9: Verification data is gathered with the aim of testing the models to breaking point.	DMA-9.Q1: What factors would need to be taken into consideration to gather a verification dataset that tests models to breaking point?	DMA-9.Q1_A:	DMA-9.Q1_B: Comment: I think the key will be to capture what data was used at the point of training and then test against real data that doesn't have the same distribution (e.g. a model trained on hospital data before 2020 vs COVID-19)

Model Learning Assurance (MLA)

Key Discussion Point	Review Question	Review Answer - A	Review Answer - B
MLA-1: The creation of an ML model starts		MLA-1.Q1_A: Struggling with this question - as	MLA-1.Q1_B: Comment: ML engineers want to deploy models and
with a decision as to the form of model that		satisfying the safety requirements i.e. having sufficient	safety could be considered as additional work that takes them away from
is most appropriate for the problem at hand	need to create a model which solves the		their core role so I belive the form of communication should be in the
and shall be most effective at satisfying the	problem and satisfies safety	a model that works - I don't necesseciarly see them as	easiest/least time consuming way to follow. However, it might be down
ML safety requirements. This decision may	requirements?	two separate things? As discussed, in the context of	to the project owner to define the overall requirements and then translate
be based on expert knowledge and		our product it is difficult to separate improved	to the technical team.
previous experience of best practice.		performance with improved safety; i.e. if the model is	Having dans come evaluations (or honofite tracking) and testing will
		more accuarte with its binary decision it is safer. The larger safety concerns come into play when it is in a	Having done some evaluations (or benefits tracking) and testing will definitely help supplement the gathering of requirements.
		clinical workflow and there are other factors in play;	definitely neip supplement the gathering of requirements.
		here we are thinking more about the robustness of the	
		model and the integrations into a workflow. Examples	
		of this are cases that the ML cannot read e.g. technical	
		recalls of more than 4 images, or women with implants -	
		a process needs to be in place to ensure these cases	
		take a route not through our product. To note that	
		these are also exclusion criteria on our CE marking	
		authorised uses.	
	MLA-2.Q1: How are tradeoffs discussed		MLA-2.Q1_B: Trade-offs discussed include:
is important to note that it is not only the	and agreed amongst the development	marking (will dig into this with ML team on what this	data period required for training;
performance of the model that matters. It is	team?	decision was based on)	AUC should achieve >0.8;
important to consider trade-offs between different properties such as trade-offs			maximum data latency that ensures performance does not decrease;
between cost of hardware and			Comments We didn't do it possessed to from a cofety concert but up
performance, performance and robustness			Comment: We didn't do it necessarily from a safety aspect, but we calculated the time between flagged as a risk & crossing the threshold to
or sensitivity and specificity.			inform the question about data latency?
or sensitivity and specificity.			illionn the question about data latency?
	MLA-2.Q2: Do you see the involvement of	MLA-2.Q2 A - in my mind from a customer	MLA-2.Q2_A: Yes, in particular for what performance metrics to
	a clinician beneficial in discussing how to	perspective no, we provide a tool to customers with a	optimised the model to. For the case of identifying patients at risk of
	balance the tradeoffs? Please choose	set sens/spec as per the approved CE marking i.e. this	becoming high-cost high-need patients, we want to ensure false
	from Yes/ No/ Unsure and provide	isn't then customisable. However we have in house	negatives do not include any events related to mortality.
	some rationale for your answer	clinicians who advise on the development of new	Clinicians will have an holistic view that will include the healthcare
		products on what would/wouldn't be acceptable as a	system, the patient and their health
		tradeoff	
			Comment: I guess the clinician will also have a view of what extreme
			events we can use to validate the FNs beyond mortality?

MLA-3: Several measures are available to	MLA-3.Q1: What would be the best		MLA-3.Q1_B: It will depend on the purpose of the task. When optimising
assess some of these trade-offs. For	guidance to provide for the types of ML		the model, we focus on AUC and false negatives because the output of
example the Area Under ROC Curves	performance metrics that should be taken		the model is always screened by a clinician, thus reviewing all false
enable the trade-offs between	into account for healthcare?		positives.
false-positive and false-negative			
classifications to be evaluated.			Comment: It won't be superfluous to also describe what it will mean if one of the metrics is chose for optimisation. E.g. if you choose false negatives that means you will have higher sensitivity and lower positive predictive value. Again helping to build a common understanding on related (But often assumed similar metrics)
			Perhaps worth considering that other metrics might be needed for regression based problems?
MLA-4: Rational and decisions made need	MLA-4.Q1: Who do you see managing	MLA-4.Q1_A: Applied ML Lead	MLA-4.Q1_B: Comment: The project/workstream owner to map out the
to be logged in the Model Development	the Model Development Log?		process, where the ML engineers have to mark which stages will have
Log			the highest impact on the performance of the model and all changes made to these key pivots are to be logged

Model Verification Assurance (MVA)

Key Discussion Point	Review Question	Review Answer - A	Review Answer - B
MVA-1: Model verification may consist of two sub-activities: test-based verification and formal verification. For every ML safety requirement at least one verification activity shall be undertaken.	MVA-1.Q1: Do you agree with key discussion point MVA-1 as a sensible approach to verfication? Please choose from Yes/ No/ Unsure and provide a justification for your chosen option.	MVA-1.Q1_A: At each new site we engage with we run a pass of our current ML model. Depending on performance we will callibrate with this new site data if needed. Additionally we have run and intend to run formal clinical investigations on performance in both a double reading and standalone workflow	MVA-1.Q1_B: Yes, we currently verify our models with test- based verification.
	MVA-1.Q2: Are these model verification (test-based/formal verification) techniques sufficent for healthcare? Please choose from Yes/ No/ Unsure and provide a justification for your chosen option.	MVA-1.Q2_A: The verification and metrics used are the same for both a local site testing and for clinical investigations - mathematical/statistical analysis of sensitivity/specificity on both double reading and standalone performance. To confirm with ML team whether any formal verifications are used, but assume not.	MVA-1.Q2_B: Yes, additionally models could also be tested/verified on their bias/fairness for particular unprivileged groups. This is particular relevant in healthcare (example, google's skin cancer detection performance is lower for darker skin)
MVA-2: It is important to ensure that the verification data is not made available to the development team since if they are to have oversight of the verification data this is likely to lead to techniques at development time which circumvent specific samples in the verification set rather than considering the problem of generalisation more widely.	MVA-2.Q1: In what form should the healthcare AMLAS request evidence from an organisation that their ML dev team have not had sight of the verification dataset?	MVA-2.Q1_A:	MVA-2.Q1_B: This is tricky as additional data for verification might be difficult to obtain (we are given 3 years of historical data 1.we perform initial EDA to verify our approach/feature skeleton captures the local population disease profile and consumption patterns 2. we develop the model, adapt the feature skeleton, train and validate 3. deployment on live data
	MVA-2.Q2: What is your opinion on - a healthcare organisation who deploys your technology using its own dataset (possibly synthetic data) to verify the model?	MVA-2.Q2_A: Our data sets are all real world data from partner sites	MVA-2.Q2_B: In our case, we are the deployment org. We do not use syntetic data at the moment to verify our models. Example of an adverse event: patient with continuous unplanned admissions, but ICD10 codes not part of the feature skeleton, is not being identified by the prediction model. Possible verification test: at what point would the pred model identify the patient just based on their activity consumption?

MVA-3: [Note 34] For some safety-related properties, such as interpretability, it may be necessary to verification process? include a human in the loop evaluation mechanism. This may involve placing the component into the application and generating explanations for experts to evaluate & [Example 35] The DeepMind retinal diagnosis system generates a segmentation map as part of the diagnosis pipeline. This image may be shown to clinical staff to ensure that the end user is able to understand the rationale for the diagnosis. As part of a verification stage these maps may be presented to users without the associated diagnosis to ensure that the images are sufficiently interpretable.

MVA-3.Q1: Should humans (healthcare professionals) be included in the

MVA-3.Q1 A: This is planned as part of both our deployment and intended clinical investigation. For example, as part of phase 2 the model or test edge cases. we are engaging with our local site clinical leads to undertake a detailed discordant case review, where they will have the opportunity to further understand the ML component's outputs. Additionally, we are also planning an arbitration reader study where clinicians will have the opportunity to understand the impact of the ML component on the arbitration routes as well as a prospective study where the component will be running on live cases under a research setting where clinicians will work with the tool in a live clinical workflow (can dig into the protocol for more detail here)

MVA-3.Q1 B: Humans with the clinical and technical knowledge could be an additional step to verify the outputs of

Model Deployment Assurance (MDA)

Key Discussion Point	Review Question	Review Answer - A	Review Answer - B
MDA-1: AMLAS states the deployment process shall be followed	MDA-1.Q1: Prior to deployment should there be a distinction between ML	MDA-1.Q1_A: At the moment we are working through our first time rollouts for a full roll out. The ML model that is ultimately deployed will be frozen. Any updates to the model will need to go through an additional CE marking process before getting	MDA-1.Q1_B: Yes, should keep track of what changed and its impact on the outputs etc (test against adverse scenarios - model verification).
not only for initial deployment of the	component which is First of Type (FoT),	regulatory approval for use. Then we would roll out to all of our sites.	
component but also for any	going for Full Rollout (FR) or existing live	We are currently exploring the method of using a change advisory board (CAB) for this. Once the tool is fully deployed on	Also ask "why are we changing the model?"
subsequent deployment required to	ML components being updated through	sites there will be formal KPIs, performance metrics, up times etc that we will be commerically contracted to deliver. As part	- because monitoring scripts identified a problem, so we retrain/modify to avoid the
update the component within the	Request For Change (RFC)?	of this contract there will also be a process implemented for roll out of upgrades. Current thinking is through a CAB, but	problem. This might trigger another problems (adverse events), which means a new
system.		detailed still being worked through.	verification method would need to be worked on.
		Note that any model updates will just be cloud pushed in - no physical changes or work needed	Example: missing data for one feature has increased significantly, so we replace it with a proxy in the new version of the model.
		Those diat any model apolates will just be aloud pusited in 1 to physical dianges of work needed	with a proxy in the new version of the model.
			Important to distinguish FoT and RFC:
			FoT - simply focys on model performance
			RFC - model verification is more important here?
	MDA-2.Q1: What role does the deploying	MDA-2.Q1_A: Our phased deployment has vast involvement from the deploying organisation; particularly the clinicians. We	MDA-2.Q1_B: We are the manufacturer and deploying org.
manufacturer deploys onto the intended hardware and does the	organisation need to play here?	have three phases of analysis done on retrospective data each of which concludes with a write up summary report of the analysis which needs to be signed off by clincians before proceeding intot the next phase. The three types of retrospective	Development org sets a quality criteria for the model. Deploying org needs to ensure the outputs of the deployed model meet those criteria.
safety activity.		analysis which needs to be signed on by circulars before proceeding module liest phase. The three types of recospective analysis done in the three phases are; a general population test of generalisability, a case by case discordance review and a	Deploying org needs to ensure the outputs of the deployed model meet those criteria.
,,		workflow arbitration simulation.	In summary:
		Additionally, we will be undertaking system integration testing with deployment site IT teams and PACS teams. All conducted	- ensure that it works (system environment)
		in system test environments usually with dummy data	- ensure it works well (meets quality/ safety criteria)
			Example:
			If deployment environment is different from model development, deployment org
			needs to perform adjustments and ensure performance is maintained.
	MDA-2.Q2: Should the manufacturer and	MDA 2 CO A. W	MDA 2 02 D. V
	deploying organisation compare safety	MDA-2.Q2_A: We are currently doing this through the DCB0129 / DCB 0160 process. We have completed the deliverables for the 129 and the deploying organisation will be completing the 160.	MDA-2.Q2_B: Yes model performance checks (for example ensure model is fair and does not
	cases (still being worked on) prior to		discriminate)
	deploying into the target environment?	only working on retrospective analysis and parallel clinical investigatinos in the hope to generate evidence to change national	
		stakeholder opinion. At this point the requirements of the use of AI in screening may be different.	
		For now the safety cases are being written from a holistic perspective with a view of the retrospective analysis and the current plans for live use (which may evolve as evidence is generated and national stakeholders input into this)	
		current plans for live use (which may evolve as evidence is generated and national stakeholders input into this)	
MDA-3: Measures shall be put in	MDA-3:Q1: Could you comment on	MDA-3:Q1_A: Yes, we have teams (software engineers) currently working on the integrations for online monitoring of the	MDA-3:Q1_B: Since we fulfill both roles, we are the ones who would monitor and
place to monitor and check validity throughout the operation of the	whether healthcare organsiations you work with would have the right personnel	tool.	escalate with the hospital in case something goes wrong. Our point of contact is usual the local informatics team.
system of the key system and	in place to address MDA-3?		our point of contact is usual the local informatics team.
environmental assumptions.			But because it is not always expected that the manufacturer will be deploying their Al
Mechanisms shall be put in place to			model, the healthcare org should have in place a local team who has the knowledge
mitigate the risk posed if any of the			and capability for deployment, monitoring and risk mitigation.
assumptions are violated			
Deployment org would have a big role			
in this as it is unrealistic for a			
manufacturer to engineer self-			
monitoring which triggers a timely mitigating intervention.			
For e.g. if system malfunctions.			
mitigation may need to come from a			
human (handover) which would most			
likely be a deploying org HCP.			

	MDA-3:Q2: Is there a need for a certified/gualified Al-Health Care	MDA-3:Q2_A: Do you mean within the deployment organisation? Or within the manufacturer?	MDA-3:Q2_B: Yes, both clinical and technical. Someone who can verify the ML on a clinical safety basis.
	Professional or Al-Clinical Safety Officer?	Our in house clinicians have recently gone through the NHS D provided Clinical Safety Officer training. Their insights are also	
	Professional of Arctifical Safety Officer:	deeping involved in product development internally.	Someone who can verify the ML on a technical safety basis (Al
			approach/performance metrics understanding/monitoring/risk mitigation/can
		At our deploying organisations I'm not aware of any specific Al focussed health care professionals, we are mainly dealing with	
		Consultant Radiologists	question or allienge).
			Additionally, day to day users of the ML outputs should be knowlegeable enough to
			spot any system malfunction.
MDA-4: The system shall monitor the	MDA-4 Q1: AMI AS places much	MDA-4.Q1 A: I would imagine this is what is being referred to in my answer to MDA3-Q1 in terms of the cloud clinical	MDA-4.Q1 B: The development organisation should create the structure of the
outputs of the ML model during	emphasis on the the [DD] erroneous	monitoring.	erroneous log in partnership with the deployment organisation. However, it is the
	behaviour log.		deployment's organisation responsibility to track and fill in the log.
states of the model, in order to	Who should fill this log in?	so would trigger an alert. My expectation would be that this would fall into an automatic log.	
identify when erroneous behaviour			The deploying organisation should monitor the inputs for the prediction model, where
occurs. These erroneous outputs,			if they match a certain quality criteria then the outputs of the prediction model should
and model states, shall be			also meet that criteria. For example, a "classic/standard" case might be developed for
documented in the erroneous			the model/algorithm which should always receive a high risk score. The computation
behaviour log ([DD])			of that "classic/standard" case should be done with a different language/programme
			(R vs Python) than the one being used for deployment.
			A second algorithm might also be used to ensure that erroneous behaviour is
			minimised (e.g. a high-risk scoring patient in a given model such as 3 or more bed
			days, should also be a high-risk scoring patient for a model predicting patients at risk
			of 2 or more bed days)
			Does erroneous output mean unintended answer to a
			boes entitled a supplement a minerioed drismer to a
MDA-5: As well as considering how	MDA-5.Q1: Would you agree the	MDA-5.Q1 A: Yes 100%	MDA-5.Q1 B: Yes. The deployment organisation should consult with the
the system can tolerate erroneous	healthcare organisation would need to	This is something we are currently working through and is a huge challenge.	development organisation to monitor the most important features/variables so that if
outputs from the ML model,	provide expertise to address this point?	We are looking for ways that the system tags cases that shouldn't be read by the ML component. For example where is it	any sigificant deviations occur a corrective action can be done or at least
integration shall consider erroneous		tagged in the clinical system that a woman has an implant and therefore her mammogram shouldn't be read by the ML. This	considered/discussed between all stakeholders.
inputs to the model.		is a challenge to automate that we are working through with huge input from our site partners. For example we have been	
		doing detailed walkthroughs of the patient pathway from arrival to screening to result receiving to understand exactly where	
Very important for assurance -		each piece of information is logged and where it can automatically alert the ML to not read a case. Or if the ML does read this	
injecting erroneous inputs from		case it needs to be tagged as going through a separate pathway or to ignore the ML's output for these types of cases	
adversarial behaviour or through			
'work as is' vs 'work as imagined'.			

References

- [1] U. J. Muehlematter et al., 2021. 'Approval of artificial intelligence and machine learning-based medical devices in the USA and Europe (2015–20): a comparative analysis'. The Lancet Digital Health, vol. 3, no. 3, pp. e195–e203, Mar.
- [2] D. Sculley et al., 2015. 'Hidden Technical Debt in Machine Learning Systems', in Advances in Neural Information Processing Systems. vol. 28. [Online] Available: https://proceedings.neurips.cc/paper/2015/file/86df7dcfd896fcaf2674f757a2463eba-Paper.pdf.
- [3] C. Garbin and O. Marques. 2021. 'Assessing Methods and Tools to Improve Reporting, Increase Transparency, and Reduce Failures in Machine Learning Applications in Health Care'. Radiology Artificial Intelligence, vol. 4, no. 2, p. e210127, Mar.
- [4] The European Commission (EU). 2011. 'COMMISSION IMPLEMENTING REGULATION (EU) No 1035/2011, laying down common requirements for the provision of air navigation services and amending Regulations (EC) No 482/2008 and (EU) No 691/2010'. eur-lex.europa.eu. EU. [Online]Available:https://eurlex.europa.eu/LexUriServ/LexUriServ.do?uri=OJ:L:2011:271 :0023:0041:EN:PDF.
- [5] Medicines and Healthcare products Regulatory Agency (MHRA). 2021. 'Software and Al as a Medical Device Change Programme'. GOV.UK: MHRA. [Online] Available: https://www.gov.uk/government/publications/software-and-ai-as-a-medical-device-change-programme/software-and-ai-as-a-medical-device-change-programme.
- [6] U. K. Govt. 2021. 'Medicines and Medical Devices Act 2021'. Parliamentary Bills. [Online] Available: https://bills.parliament.uk/bills/2700.
- [7] Care Quality Commission (CQC). 2020. 'Using machine learning in diagnostic services A report with recommendations from CQC's regulatory sandbox'. CQC. [Online] Available: https://www.cqc.org.uk/sites/default/files/20200324%20CQC%20sandbox%20report_machine%20learning%20in%20diagnostic%20services.pdf.
- [8] US Food and Drug Administration (FDA). 2019. 'Proposed Regulatory Framework for Modifications to Al/ML-Based Software as a Medical Device (SaMD)', FDA. [Online] Available: https://www.fda.gov/media/122535/download.
- [9] US Food and Drug Administration (FDA). 2021. 'Artificial Intelligence and Machine Learning (AI/ML) Software as a Medical Device Action Plan'. FDA. [Online] Available: https://www.fda.gov/medical-devices/software-medical-device-samd/artificial-intelligence-and-machine-learning-software-medical-device.
- [10] International Organization for Standardization (ISO). 2017. 'ISO/IEC JTC 1/SC 42'. ISO. [Online] Available: https://www.iso.org/committee/6794475.html
- [11] Joint Technical Committee (JTC 21). 2022. 'Artificial Intelligence'. CEN CENELEC. [Online]Available: https://www.cencenelec.eu/areas-of-work/cen-cenelec-topics/artificial-intelligence/
- [12] R. Hawkins et al., 2021. 'Guidance on the Assurance of Machine Learning in Autonomous Systems (AMLAS)'. University of York.
 [Online] Available: https://www.york.ac.uk/assuring-autonomy/guidance/amlas/

- [13] P. Bishop and R. Bloomfield. 2000. 'A Methodology for Safety Case Development'. Safety and Reliability, vol. 20, no. 1, pp. 34–42, Mar.
- [14] National Health Service (NHS). 2018. 'DCB0129: Clinical Risk Management: its Application in the Manufacture of Health IT Systems'. Specification NPFIT-FNT-TO-TOCLNSA-1792.06, V4.2, 02.05.2018. NHS Digital. [Online] Available: https://digital.nhs.uk/data-and-information/information-standards/information-standardsand-data-collections-including-extractions/publications-and-notifications/standards-andcollections/dcb0129-clinical-risk-management-its-application-in-the-manufacture-ofhealth-it-systems
- [15] National Health Service (NHS). 2018. 'DCB0160: Clinical Risk Management: its Application in the Deployment and Use of Health IT Systems'. Specification NPFIT-FNT-TO-TOCLNSA-1793.05, V3.2, 02.05.2018. NHS Digital. [Online] Available: https://digital.nhs.uk/data-and-information/information-standards/information-standardsand-data-collections-including-extractions/publications-and-notifications/standards-andcollections/dcb0160-clinical-risk-management-its-application-in-the-deployment-anduse-of-health-it-systems
- [16] The Assurance Case Working Group (ACWG). 2018. 'Goal Structuring Notation Community Standard Version 2', [Online] Available: https://scsc.uk/r141B:1?t=1
- [17] European Union (EU). 2017. 'EU Medical Device Regulation 2017/745 (EU MDR)'. EUR-Lex. [Online] Available: https://eurlex.europa.eu/legalcontent/EN/TXT/?uri=CELEX%3A32017R0745
- [18] M. Sujan et al., 2021. 'Human Factors and Ergonomics in Healthcare AI', The Chartered Institute of Ergonomics and Human Factors (CIEHF). [Online] Available: https://www.ergonomics.org.uk/common/Uploaded%20files/Publications/CIEHF-AI-in-Healthcare-White-Paper.pdf