MTS Kion Implicit Contextualised Sequential Dataset for Movie Recommendation

Aleksandr Petrov a.petrov.1@research.gla.ac.uk University of Glasgow Glasgow, United Kingdom

Daria Tikhonovich daria.m.tikhonovich@gmail.com MTS Moscow, Russia

ABSTRACT

We present a new movie and TV show recommendation dataset collected from the real users of MTS Kion video-on-demand platform. In contrast to other popular movie recommendation datasets, such as MovieLens or Netflix, our dataset is based on the implicit interactions registered at the watching time, rather than on explicit ratings. We also provide rich contextual and side information including interactions characteristics (such as temporal information, watch duration and watch percentage), user demographics and rich movies meta-information. In addition, we describe the MTS Kion Challenge—an online recommender systems challenge that was based on this dataset—and provide an overview of the best performing solutions of the winners. We keep the competition sandbox open, so the researchers are welcome to try their own recommendation algorithms and measure the quality on the private part of the dataset.

ACM Reference Format:

Aleksandr Petrov, Ildar Safilo, Daria Tikhonovich, and Dmitry Ignatov. 2022. MTS Kion Implicit Contextualised Sequential Dataset for Movie Recommendation. In Proceedings of 16th ACM Conference on Recommender Systems -Workshop on Context-Aware Recommender Systems (RecSys CARS '22). ACM, New York, NY, USA, 6 pages. https://doi.org/<TBC>

1 INTRODUCTION

Today, recommender systems help us to interact with marketplaces, such as Amazon or eBay, select the most relevant entertainment on streaming platforms, such as Netflix or Spotify, and receive a personalised feed of recommendations in social networks, such as Twitter or Facebook. *Movie recommendation* is a particular kind of personalisation problem where algorithms select the next videos/movies/series to watch. Modern recommender systems are based on machine learning models (e. g. Matrix Factorisationbased [18] or Deep Learning-based [10, 22, 23]), and these models need to be trained on user-item interactions data. Some of the models [13, 20] can also use additional contextual and side information,

© 2022 Association for Computing Machinery.

Ildar Safilo irsafilo@gmail.com MTS, Higher School of Economics Moscow, Russia

Dmitry Ignatov Higher School of Economics Moscow, Russia

such as item descriptions, user features or features of the useritem interaction (e. g. day of week). Many models also utilise the sequential nature of user behaviour [9, 10, 15, 17, 19, 22].

Unfortunately, popular movie recommendation datasets, such as MovieLens [8] and Netflix [2], lack this contextual information, and only provide explicit post-view rating feedback. Since metainformation provided by these datasets is limited, they poorly work with cold-start users and items. Another problem of these datasets is that they are somewhat "artificial" - they do not represent actual views of the movies, but rather contain events of rating assignments. Therefore, the sequential nature of video consumption may be broken: rating assignments may be done in a different order compared to the order of movie watches. Often users watch movies without rating them at all. Therefore, a sequence of user's ratings does not always reflect the evolution of the user's interests. As Petrov and Macdonald argue [15], with these datasets the task is better described as *the next movie to rate* rather than *the next movie to watch*.

Hence, we present a new dataset for movie recommendation task that does not have these limitations¹. We gathered the data from the users of MTS Kion video streaming platform from 13.03.2021 to 22.08.2021. The dataset includes 5,476,251 interactions of 962,179 users with 15,706 items. Because the dataset is gathered from the real users, it reflects the typical features of a real-world video-on-demand system. We only perform a minimal preprocessing of the data to preserve user's privacy². For example, in this dataset one can observe strong periodical patterns and strong time-depended trends. The dataset includes both cold and warm users and items, respectively as it often happens in the real-world applications. We provide more details about these features of the dataset in Section 2.3

With the rich meta-information, the dataset enables research beyond accuracy metrics. For example, the meta-information enables measuring such metrics as diversity, novelty, and serendipity [1]. In contrast to other popular movie datasets, it includes user demographic features, such as age, sex, and income level, and also contains rich movie features, such as descriptions, directors, actors and countries of production. This meta-data may help to analyse the

RecSys CARS '22, September 23, 2022, Seattle, WA, USA

This is the author's version of the work. It is posted here for your personal use. Not for redistribution. The definitive Version of Record was published in *Proceedings of 16th ACM Conference on Recommender Systems - Workshop on Context-Aware Recommender Systems (RecSys CARS '22)*, https://doi.org/<TBC>.

¹The dataset available to download on Github: https://github.com/MobileTeleSystems/RecTools/tree/main/datasets/KION

 $^{^2{\}rm The}$ only reprocessing we do is an onymisation and adding a small amount of noise in order to preserve the privacy of Kion's users

RecSys CARS '22, September 23, 2022, Seattle, WA, USA

deep relationships between the users and the items. For example, we have discovered that the proportion of female users among the movie watchers is a very strong feature for the recommendation models.

We used this dataset for the MTS Kion recommender systems challenge that we ran in November 2021 - January 2022. During the time of the competition, 46 contestants submitted 844 solutions. We provide an overview of the winning recommendation models in Section 3. The importance of the meta-information, presented in the dataset, was confirmed during the Kion challenge by all of the winning solutions.

Overall, the dataset enables researchers to build more complex models and to perform more deep and interesting analysis compared to the other existing datasets.

In short, our contributions may be described as follows:

- We provide researchers with a new implicit contextualised sequential dataset for movies recommendation.
- (2) We analyse the salient features of the dataset.
- (3) We review the recommendation models, which were built by the winners of the recommender systems challenge that we ran using the dataset.
- (4) We release a public sandbox, where researchers can benchmark the quality of their own recommendation models on the private part of the dataset.

In the rest of the paper we provide more details about the dataset and the Kion challenge. In particular, Section 2 provides an overview of the salient characteristics of the dataset, including deeper analysis of the data. Section 3 reviews the MTS Kion challenge and describes the selected contestant's solutions. Section 4 contains the final remarks.

2 KION DATASET

2.1 Kion Video-On-Demand platform

In order to help researchers to better understand the nature of our dataset, we briefly review the Kion platform that provided us with the data.

Kion is one of the biggest video streaming platforms in the Eastern Europe with more than 3,5 millions subscribers. At the same time, Kion is a relatively new platform founded by the MTS holding in 2021; therefore, the dataset includes the patterns of rapid growth from the foundation of the service to 1 million users. We now provide more details about the dataset.

2.2 Dataset Description

Kion dataset is an implicit contextualised sequential dataset with information about user-item interactions. It provides interactions over a 5 months period starting on 13.03.2021 and ending on 22.08.2021. The dataset contains 5,476,251 interactions of 962,179 users with 15,706 items. Each interaction is described with the date, total watch duration and percent of the content watched by the user. In case of multiple interactions with the same item we only include the last interaction in the dataset, however total duration and percentage is aggregated over all watches.

We also provide side information for both users and items. Users are described with demographics, such as age, sex, income and "has kids" flag. Items have such features as content type (movies or series), title, title in the original language, release year, genres, countries, age rating, studios, directors, actors, keywords and description.

2.3 Exploratory Analysis

Datasets with movie interactions usually have power-law distribution with a few items dominating in user preferences [21]. Figure 1a illustrates this fact for Kion dataset, showing item frequencies in a log-log scale. As the figure shows, the data can be approximated quite well with Zipf's law distribution with degree parameter $\alpha = 0.8$. It is also important to emphasise clear time trends of items popularity. Figure 1b shows the growing number of interactions each week in Kion dataset. Figure 2 illustrates individual jumps of popularity of top 100 movies (excluding TV shows). Not only some of the items have huge excess weight over the majority of the catalogue, but also top items popularity can vary greatly during a short period of two or three weeks. These particular qualities of popularity distribution in time and within items may have notable consequences for building a correct validation scheme and successfully solving the movie recommendation problem on such data.

User and item features are another important aspect for recommender systems. The vast majority of the items in the dataset have both features and interactions, while 30 percent of the users have only one of the above. Figure 3 illustrates data availability for both users and items.

Overall, Kion dataset reflects specific challenges of the real world recommender systems, including: (i) implicit feedback, (ii) Zipf's distribution of items popularity, (iii) time-depended spikes of popularity of individual items, (iv) cold-start problem for both users and items, (v) diverse but incomplete meta-information.

2.4 Comparison with Existing Movie Recommendation Datasets

In this section we compare the Kion dataset with other movie recommendation datasets available prior to our work. In particular, we compare the Kion dataset with MovieLens-25M, the largest dataset of the MovieLens family [8], and with the Netflix dataset, which was released for the famous Netflix Prize challenge [2].

We first compare the quantitative characteristics of the datasets, which are presented in Table 1. As we can see from the table, the number of users in the Kion dataset is by far larger compared to both Netflix (+100%) and MovieLens (+493%). However, at the same time the number of interactions in Kion is smaller compared to the other two datasets. These two facts lead to much shorter average interaction sequences: in Kion average sequence length is just 5.69, compared to 153.80 in MovieLens and 209.25 in Netflix. We argue that these shorter sequences and large numbers of cold-start users are common in the real-world recommender systems, especially during the rapid growth phase.

We now compare the qualitative characteristics of the datasets, which are presented in Table 2. As we can see, Netflix and Movie-Lens have quite similar characteristics: they are both explicit ratings datasets that are collected some time after movie watching events. They both provide only limited contextual information

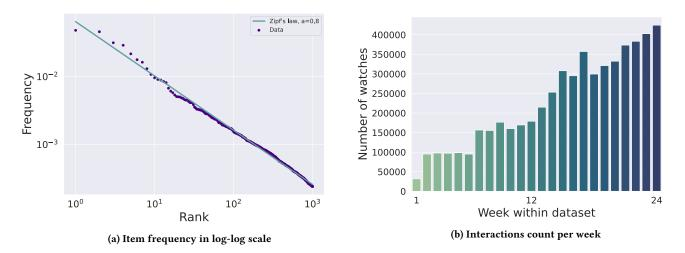


Figure 1: Interactions distribution

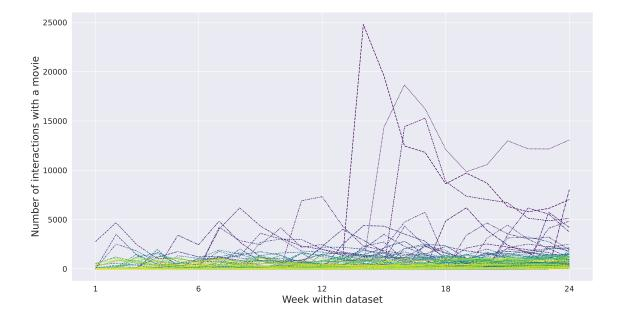


Figure 2: Top 100 movies: interactions count per week

about movies and do not provide users data at all. In contrast, Kion is an implicit dataset, with events registered at the watching time. It includes rich meta-information for both users and items. It also includes additional information about events themselves, such as duration and percentage of the view.

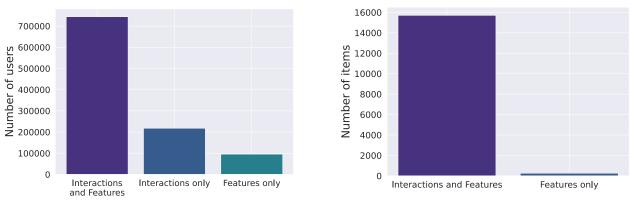
Overall, as we can see from both Tables 1 and 2 the Kion dataset has very different qualitative and quantitative features compared to the existing datasets and may facilitate new kinds of research in movies recommendation field that were not possible with Movie-Lens or Netflix.

2.5 English Translation of the Meta-data

Most of the users of Kion service are Russian-speaking. Therefore, it stores the movies meta-data, such as titles, descriptions, actors and directors in Russian language. In order to make the dataset

RecSys CARS '22, September 23, 2022, Seattle, WA, USA

Aleksandr Petrov, Ildar Safilo, Daria Tikhonovich, and Dmitry Ignatov



(a) Data available for users

(b) Data available for items

Figure 3: Features and interactions data availability

Dataset Name	Users	Items	Interactions	Avg. Sequence Length	Sparsity
Netflix	480,189	17,770	100,480,507	209.25	98.82%
Movielens-25M	162,541	59,047	25,000,095	153.80	99.73%
Kion	962,179	15,706	5,476,251	5.69	99.9 %

Table 1: Quantitative characteristics of movie datasets

Dataset Name	Netflix	Movielens-25M	Kion	
Туре	Explicit (Ratings)	Explicit (Rating)	Implicit (Interactions)	
Interaction registration time	After watching	After watching	At watching	
Interaction features	Date, Rating	Date, Rating	Date, Duration, Watched Percent	
User features	eatures None		Age, Income, Kids	
			Content Type, Title,	
		Release Year,	Original Title, Release Year,	
Item features	Release Year, Title	Title,	Genres, Countries, For Kids,	
		Genres, Tags	Age Rating, Studios, Directors,	
			Actors, Description, Keyword	

more accessible for the researchers around the world, we translate this meta-information to English using Facebook FAIR's WMT19 Ru->En machine translation model [14] within Hugging Face Transformers [24] machine translation pipeline. For the names we also use transliteration available in the python transliterate package³. Despite the imperfections of the automated translation, we find that the results are acceptable and can be used as the auxiliary features for the recommender models. We publish both original Russian and translated English versions of the meta-data.

3 KION RECOMMENDER SYSTEMS COMPETITION

3.1 Competition Details

We used the dataset for an online competition, which we conducted in November 2021 - December 2022. We hosted the competition on the ODS.ai platform ⁴. The main goal of the competition was to predict movies that the users watched within one week following the period covered by the dataset. We keep these interactions in the *private* part of the dataset, which was not available to the participants.

³https://pypi.org/project/transliterate/

⁴https://ods.ai/competitions/competition-recsys-21

MTS Kion Implicit Contextualised Sequential Dataset for Movie Recommendation

RecSys CARS '22, September 23, 2022, Seattle, WA, USA



Figure 4: Interactions count per user in test dataset

3.1.1 Competition Metric. As the main performance metric we used Mean Average Precision at cutoff K (MAP@K), which we measured on the private dataset. One third of the users from the private dataset can be considered "cold" (i. e., these users do not have interactions during the train period). Figure 4 shows the distribution of users by the number of interactions in the public dataset.

Mean Average Precision is a precision-based metric. Consider a list of recommendations $\{i_1, i_2, ..., i_n\}$ for a user with ground truth binary relevance labels $\{r_1, r_2, ..., r_n\}$. Then, *Precision* at cutoff *K* (*P*@*K*) is defined as

$$P@K = \frac{\sum_{i=1}^{k} r_i}{K} \tag{1}$$

Average Precision at cutoff *K* (*AP*@*K*) for the user is defined by averaging Precisions and normalising them:

$$AP@K(user) = \frac{1}{C_{user}} \sum_{i=1}^{K} P@i \cdot r_i$$
⁽²⁾

where C_{user} is the total count of relevant items for the user in the private dataset. To get *Mean Average Precision* at cutoff *K* we average AP@K metric over the dataset.

$$MAP@K = \sum_{i=1}^{N} AP@K(user_i)$$
(3)

where N is the number of users in the private dataset. For the competition we chose cutoff 10, so the main metric of the competition was MAP@10.

3.2 Competition sandbox

We do not release the private dataset publicly, however we keep the competition sandbox open⁵, so other researchers are welcome to make a submission and measure their MAP@10 result measured on the private part of the dataset.

To make a submission, one needs to use *sample_submission.txt* file, and replace the sample item ids with the ids of the recommended items according to a recommendation model.

In the next section we provide an overview of some of the notable solutions, provided by the contestants.

3.3 Notable Solutions

Table 3 contains results of the top 5 best participants measured on the private dataset. All of the winners used a two-stage approach, generating candidates for recommendations with a single or multiple base models at the first stage and rearranging them with Gradient Boosting Trees on the second stage, using outputs from the first-stage-models along with additionally engineered features.

3.3.1 Neural Ensembles. Participants Oleg Lashinin and Aleksandr Petrov, who achieved the first and the second positions in the final leaderbord, used 2-stage ensembles with multiple recommender models at the first stage. The ensembles included a mixture of strong deep-learning based models – including BERT4Rec [22], SASRec [10] and Caser [23] – and traditional recommendation approaches, such as Bayesian Personalised Rank [18]. Oleg used implementations of the neural models from RecBole library [25] and implementations of some of the models published by Dacrema et al. [4], whereas Aleksandr used the implementations described in replicability paper [16]

To ensemble the first-stage models, the participants used Gradient Boosting Trees from the LightGBM library [11]. Oleg used a classification training objective, and Aleksandr used the LambdaRank [3] ranking objective.

Both winning participants supplemented the outcomes of the first-stage models with the manually engineered features, such as time since last user's interaction or proportion of men among movie viewers.

3.3.2 Non-neural solutions. Participant Stepan Zimin followed the same approach as the top 2 winners, building an ensemble of the first-stage models, but didn't include any deep learning models. Their solution was based on the output of the five different baselines, including a hybrid matrix factorisation model LightFM [12], which utilises user and item meta-data. They enriched the outcome of the models with diverse interactions statistics of both users and items and also included item genres while building features for the ensemble. They used Gradient Boosting Trees from the Cat-Boost [6] library with the YetiRank [7] ranking objective for the final predictions and achieved MAP@10 score which was almost identical to the top 2 solutions.

Participants Daria Tikhonovich and Olga, who took the fourth and the fifth winning places in the competition, achieved competitive MAP@10 scores with only one model at the first stage. Daria used an item-item nearest neighbour model (Item KNN) on useritem matrix [5] and Olga used a simple popularity model. Both participants used Gradient Boosting Trees from the CatBoost library with a classification training objective at the second stage. Daria added manually generated features based on items popularity trends (e. g. number of interactions during last weeks, popularity trend slope from the last week and distance in days to the 0.95 quantile of the item interactions dates distribution). Olga utilised items from user history as features. Both participants also added demographic characteristics of users.

Overall, the top 5 winning solutions of the competition on the Kion dataset utilised a wide range of approaches, including sequential recommendation models (BERT4Rec, SASRec, Caser), contextualised models (LightFM) and classical recommendation approaches

⁵https://ods.ai/competitions/competition-recsys-21/leaderboard/public_sandbox

Position	Name	MAP@10	Solution Type
1	Oleg Lashinin	0.1221	Neural and Non-Neural ensemble
2	Aleksandr Petrov	0.1214	Neural and Non-Neural ensemble
3	Stepan Zimin	0.1213	Non-Neural ensemble
4	Daria Tikhonovich	0.1148	Gradient Boosting Trees
5	Olga	0.1135	Gradient Boosting Trees
Popularity Baseline		0.0910	

Table 3: Results of the best-performing participants.

(Matrix Factorisation, Item KNN). All of the winners enriched model outputs with diverse features exploiting user and item meta-data as well as interactions statistics. This broad variety of successful approaches to the recommendation task of the competition shows the value of the dataset for recommender systems researchers and the comprehensive nature of its data.

4 CONCLUSION

In summary, we offer a novel movies recommendation dataset from the MTS Kion streaming platform. We compared it with MovieLens-25M and Netflix datasets and concluded that our dataset better represents real-world challenges: (i) implicit feedback, (ii) Zipf's distribution of items popularity, (iii) time-depended spikes of popularity of individual items, (iv) cold-start problem for both users and items, (v) diverse but incomplete meta-data. We have also described the best solutions of the MTS Kion Challenge which was based on our dataset. We hope that our paper and its online appendices will spark further research in the field of contextualised and sequential recommender systems.

5 ACKNOWLEDGEMENTS

We would would like to acknowledge Kion challenge participants Oleg Lashinin, Stepan Zimin, and Olga for providing descriptions of their Kion Challenge solutions, MTS Holding for providing the Kion dataset, ODS.ai international platform for hosting the competition.

REFERENCES

- Sivan Yogev Asela Gunawardana, Guy Shani. 2022. Evaluating Recommendation Systems. 547–601. https://doi.org/10.1007/978-0-387-85820-3_8
- [2] James Bennett and Stan Lanning. 2007. The Netflix Prize. In Proc. KDD.
- [3] Christopher JC Burges. 2010. From RankNet to LambdaRank to LambdaMart: An overview. Learning 11, 23-581 (2010), 81.
- [4] Maurizio Ferrari Dacrema, Paolo Cremonesi, and Dietmar Jannach. 2019. Are we really making much progress? A worrying analysis of recent neural recommendation approaches. In Proc. RecSys. 101–109.
- [5] Mukund Deshpande and George Karypis. 2004. Item-based top-n recommendation algorithms. ACM Transactions on Information Systems (TOIS) 22, 1 (2004), 143-177.
- [6] Anna Veronika Dorogush, Vasily Ershov, and Andrey Gulin. 2018. CatBoost: gradient boosting with categorical features support. arXiv preprint arXiv:1810.11363 (2018).

- [7] Andrey Gulin, Igor Kuralenok, and Dimitry Pavlov. 2011. Winning the transfer learning track of yahool's learning to rank challenge with yetirank. In Proc. Learning to Rank Challenge. PMLR, 63–76.
- [8] F Maxwell Harper and Joseph A Konstan. 2015. The MovieLens datasets: History and context. ACM Transactions on Interactive Intelligent Systems (TIIS) 5, 4 (2015), 1–19.
- [9] Balázs Hidasi, Alexandros Karatzoglou, Linas Baltrunas, and Domonkos Tikk. 2016. Session-based Recommendations with Recurrent Neural Networks. In Proc. ICLR.
- [10] Wang-Cheng Kang and Julian McAuley. 2018. Self-attentive sequential recommendation. In Proc. ICDM. 197–206.
- [11] Guolin Ke, Qi Meng, Thomas Finley, Taifeng Wang, Wei Chen, Weidong Ma, Qiwei Ye, and Tie-Yan Liu. 2017. LightGBM: A highly efficient gradient boosting decision tree. In *Proc. NeurIPS*. 3146–3154.
- [12] Maciej Kula. 2015. Metadata embeddings for user and item cold-start recommendations. arXiv preprint arXiv:1507.08439 (2015).
- [13] Jiacheng Li, Yujie Wang, and Julian McAuley. 2020. Time interval aware selfattention for sequential recommendation. In Proceedings of the 13th international conference on web search and data mining. 322–330.
- [14] Nathan Ng, Kyra Yee, Alexei Baevski, Myle Ott, Michael Auli, and Sergey Edunov. 2019. Facebook FAIR's WMT19 news translation task submission. arXiv preprint arXiv:1907.06616 (2019).
- [15] Aleksandr Petrov and Craig Macdonald. 2022. Effective and Efficient Training for Sequential Recommendation using Recency Sampling. Proc. RecSys (2022).
- [16] Aleksandr Petrov and Craig Macdonald. 2022. A Systematic Review and Replicability Study of BERT4Rec for Sequential Recommendation. In Proc. RecSys.
- [17] Aleksandr Petrov and Yuriy Makarov. 2021. Attention-based neural re-ranking approach for next city in trip recommendations. In Proc. WSDM WebTour. 41–45.
- [18] Steffen Rendle, Christoph Freudenthaler, Zeno Gantner, and Lars Schmidt-Thieme. 2009. BPR: Bayesian personalized ranking from implicit feedback. In Proc. CUAL 452–461.
- [19] Steffen Rendle, Christoph Freudenthaler, and Lars Schmidt-Thieme. 2010. Factorizing personalized markov chains for next-basket recommendation. In Proc. WWW. 811–820.
- [20] Steffen Rendle, Zeno Gantner, Christoph Freudenthaler, and Lars Schmidt-Thieme. 2011. Fast context-aware recommendations with factorization machines. In Proc. SIGIR. 635–644.
- [21] Harald Steck, Linas Baltrunas, Ehtsham Elahi, Dawen Liang, Yves Raimond, and Justin Basilico. 2021. Deep learning for recommender systems: A Netflix case study. AI Magazine 42, 3 (2021), 7–18.
- [22] Fei Sun, Jun Liu, Jian Wu, Changhua Pei, Xiao Lin, Wenwu Ou, and Peng Jiang. 2019. BERT4Rec: Sequential recommendation with bidirectional encoder representations from transformer. In Proc. CIKM. 1441–1450.
- [23] Jiaxi Tang and Ke Wang. 2018. Personalized top-n sequential recommendation via convolutional sequence embedding. In Proc. WSDM. 565–573.
- [24] Thomas Wolf, Lysandre Debut, Victor Sanh, Julien Chaumond, Clement Delangue, Anthony Moi, Pierric Cistac, Tim Rault, Rémi Louf, Morgan Funtowicz, et al. 2019. Huggingface's transformers: State-of-the-art natural language processing. arXiv preprint arXiv:1910.03771 (2019).
- [25] Wayne Xin Zhao, Shanlei Mu, Yupeng Hou, Zihan Lin, Yushuo Chen, Xingyu Pan, Kaiyuan Li, Yujie Lu, Hui Wang, Changxin Tian, et al. 2021. Recbole: Towards a unified, comprehensive and efficient framework for recommendation algorithms. In Proc. CIKM. 4653–4664.