OPTIMAL GEOMETRIC MULTIGRID PRECONDITIONERS FOR HDG-P0 SCHEMES FOR THE REACTION-DIFFUSION EQUATION AND THE GENERALIZED STOKES EQUATIONS

GUOSHENG FU AND WENZHENG KUANG

ABSTRACT. We present the lowest-order hybridizable discontinuous Galerkin schemes with numerical integration (quadrature), denoted as HDG-P0, for the reaction-diffusion equation and the generalized Stokes equations on conforming simplicial meshes in two- and three-dimensions. Here by lowest order, we mean that the (hybrid) finite element space for the global HDG facet degrees of freedom (DOFs) is the space of piecewise constants on the mesh skeleton. A discontinuous piecewise linear space is used for the approximation of the local primal unknowns. We give the optimal a priori error analysis of the proposed HDG-P0 schemes, which hasn't appeared in the literature yet for HDG discretizations as far as numerical integration is concerned.

Moreover, we propose optimal geometric multigrid preconditioners for the statically condensed HDG-P0 linear systems on conforming simplicial meshes. In both cases, we first establish the equivalence of the statically condensed HDG system with a (slightly modified) nonconforming Crouzeix-Raviart (CR) discretization, where the global (piecewise-constant) HDG finite element space on the mesh skeleton has a natural one-to-one correspondence to the nonconforming CR (piecewise-linear) finite element space that live on the whole mesh. This equivalence then allows us to use the well-established nonconforming geometry multigrid theory to precondition the condensed HDG system. Numerical results in two- and three-dimensions are presented to verify our theoretical findings.

1. INTRODUCTION

Since their first unified introduction for the second order elliptic equation [27], hybridizable discontinuous Galerkin (HDG) methods have been gaining popularity for numerically solving partial differential equations (PDEs), and have been successfully applied in computational fluid dynamics [25,57], wave propagation [28,35] and continuum mechanics [37,52]. Besides succeeding attractive features from the discontinuous Galerkin (DG) schemes including local conservation, allowing unstructured meshes with hanging nodes, and ease of hp-adaptivity, linear systems of HDG schemes can be statically condensed such that only global DOFs on the mesh skeleton remain, resulting in increased sparsity, decreased matrix size, and computational cost [24]. One HDG technique, known as projected jumps [46, Remark 1.2.4], further reduces the size of the condensed HDG scheme by making the polynomial spaces of the facet unknowns one order lower than those of the primal variables without loss of accuracy. Thus superconvergence is obtained for the primal variables from the point of view of the globally coupled DOFs. The superconvergence result was rigorously proved for the primal HDG schemes with projected jumps for diffusion and Stokes problems in [53, 54]. and also for the mixed HDG schemes with projected jumps for linear elasticity [55], convectiondiffusion [56], and incompressible Navier-Stokes [57]. However, no numerical integration effects were considered in these works.

Large-scale simulations based on HDG schemes still face the challenge of constructing scalable and efficient solvers for the condensed linear systems, for which geometric multigrid techniques have

²⁰²⁰ Mathematics Subject Classification. 65N30, 65N12, 76S05, 76D07.

Key words and phrases. HDG, multigrid preconditioner, Crouzeix-Raviart element, reaction-diffusion, generalized Stokes equations.

We gratefully acknowledge the partial support of this work by the U.S. National Science Foundation through grant DMS-2012031.

been previously explored as either linear system solvers or preconditioners for iterative methods [26, 49]. The main difficulty in designing geometric multigrid algorithms for HDG is the construction of intergrid transfer operators between the coarse and fine meshes, since the spaces of global unknowns on hierarchical meshes live (only) on mesh skeletons and are non-nested.

In the literature, two techniques have been used to overcome this difficulty. The first approach, which is in the spirit of auxiliary space preconditioning [66], uses the conforming piecewise linear finite element method on the same mesh as the coarse grid solver and applies the standard geometric multigrid for conforming finite elements from then on. Hence, the difficulty of constructing integergrid transfer operators between global HDG facet spaces on fine and coarse grids was completely bypassed as the coarse grid HDG space was never used in the multigrid algorithm. This technique was first introduced for HDG schemes in [26] for the diffusion problem, and similarly used in [3, 19, 20, 32] for diffusion and other equations.

The second approach still keeps the HDG facet spaces on coarser meshes to construct the multigrid algorithms, which is referred to as homogeneous multigrid in [49] since it uses the same HDG discretization scheme on all mesh levels. Here the issue of stable intergrid transfer operators between coarse and fine grid HDG facet spaces has to be addressed. Several "obvious" HDG prolongation operators were numerically tested in Tan's 2009 PhD thesis [62], which, however, failed to be optimal. The work [65] proposed an integrid transfer operator based on Dirichlet-to-Neumann maps where operators on coarser levels were recursively changed for energy preservation. Numerical results in [65] supported the robustness of their multigrid algorithm, but no theoretical analysis was presented. More recently, a three-step procedure was used in [49] to construct a robust prolongation operator: first, define a continuous extension operator from coarse grid HDG facet space to an H^1 -conforming finite element space of the same degree on the same mesh by averaging; next, use the natural injection from the coarse grid conforming finite element space to the fine grid conforming finite element space; lastly, restrict the fine grid conforming finite elements data to the fine grid mesh skeleton to recover the fine grid HDG facet data (see more details in [49]). The optimal convergence result of the standard V-cycle algorithm was proven in [49] for an HDG scheme with stabilization parameter $\tau = O(1/h)$ for polynomial degree $k \ge 1$ for the diffusion problem, where h is the mesh size. Therein, taking stabilization parameter $\tau = O(1/h)$ is crucial in the optimal multigrid analysis in [49], which however is not usually preferred in practice as the resulting scheme loses the important property of superconvergence due to too strong stabilization. Nevertheless, the numerical results presented in [49] suggested the multigrid algorithm was still optimal when the stabilization parameter $\tau = O(1)$, which has the superconvergence property. We note that in these cited works, the finite element spaces in the HDG schemes use the same polynomial degree for all the variables. Intergrid operators based on (superconvergent) post-processing and smoothing was also presented in [29,30] for the hybrid high-order (HHO) methods. We finally note that the above cited works in the second approach only focus on the pure diffusion problem.

In this study, we work on HDG discretizations for the reaction-diffusion equation and the generalized Stokes equations on conforming simplicial meshes. Specifically, we construct lowest-order HDG schemes with projected jumps and numerical integration, denoted as HDG-P0, for these two sets of equations and present their optimal (superconvergent) a priori error analysis. We use the space of piecewise constants for the approximation of the (global) hybrid facet unknowns, and piecewise linears for the (local) primal unknowns, and take stabilization parameter $\tau = O(1/h)$. Due to the use of piecewise linears for the element-wise primal unknowns and the projected jumps in the stabilization, the proposed schemes still enjoy the superconvergence property. We further provide their optimal multigrid preconditioners for the global HDG linear systems with easy-to-implement intergrid transfer operators. The key of our optimal multigrid preconditioner is the establishment of the equivalence of the condensed HDG-P0 schemes with the (slightly modified) nonconforming CR discretizations. Such equivalence enables us to build HDG multigrid preconditioners easily following the rich literature on nonconforming multigrid theory for the reaction-diffusion equation [4,6,8,14,16,22,31] and the generalized Stokes equations [10,12,58,59,61,63]. We specifically note that equivalence of the lowest order Raviart-Thomas mixed method with certain nonconforming methods was well-known in the literature [1, 50], and multigrid algorithms for hybrid-mixed methods have been designed based on this fact [11, 21]. Moreover, an equivalence between the lowest-order primal HDG schemes with projected jumps and the nonconforming CR schemes for pure diffusion and Stokes problems have already been established by Oikawa in [53, 54]. Here we use the mixed HDG formulation with projected jumps and establish the stronger equivalence of the two methods for reaction-diffusion and generalized Stokes equations, which has application in time-dependent diffusion and time-dependent incompressible flow problems. As far as the low-order terms are concerned, we find the mixed HDG formulation more robust to formulate and easier to analyze compared with their primal HDG counterparts. In particular, our final algorithm does not involve any (sufficiently large) tunable stabilization parameters. We note that our HDG-P0 multigrid methods rely on conforming and shape-regular simplicial meshes, which can not handle hanging nodes. Besides, the approach of building multigrid methods based on the equivalence to the CR discretizations is specific to HDG-P0, which can not be directly applied to higher order HDG schemes. However, it can be used as a building block when constructing robust hp-multigrid methods for higher order HDG schemes, which is our ongoing research.

The rest of the paper is organized as follows. Basic notations and the finite element spaces to be applied in HDG-P0 are introduced in Section 2. In Section 3, we propose the HDG-P0 scheme for the mixed formulation of the reaction-diffusion equation, give the optimal a priori error analysis, and present the optimal multigrid preconditioner for the static condensed linear system. We then focus on the HDG-P0 scheme for the generalized Stokes equations in Section 4 and present the optimal a priori error estimates and multigrid preconditioner. Numerical results in two- and three-dimensions are presented in Section 5 to verify the theoretical findings in Section 3–4, and we conclude in Section 6.

2. NOTATIONS AND PRELIMINARIES

Let $\Omega \subset \mathbb{R}^d$, $d \in \{2,3\}$, be a bounded polygonal/polyhedral domain with boundary $\partial\Omega$. We denote \mathfrak{T}_h as a conforming, shape-regular, and quasi-uniform simplicial triangulation of Ω . Let \mathcal{E}_h be the collection of the facets (edges in 2D, faces in 3D) of the triangulation \mathfrak{T}_h , which is also referred to as the mesh skeleton. We split the mesh skeleton \mathcal{E}_h into the boundary contribution $\mathcal{E}_h^\partial := \{F \in \mathcal{E}_h : F \subset \partial\Omega\}$, and the interior contribution $\mathcal{E}_h^o := \mathcal{E}_h \setminus \mathcal{E}_h^\partial$. For any simplex $K \in \mathfrak{T}_h$ with boundary ∂K , we denote the measure of K by |K|, the L_2 -inner product on K by $\langle \cdot, \cdot \rangle_{\partial K}$. We denote \underline{n}_K as the unit normal vector on the element boundaries ∂K pointing outwards. Furthermore, we denote h_K as the mesh size of K defined only on the facets ∂K , whose restriction on a facet $F \subset \partial K$ is given as $h_K|_F := |K|/|F|$, where |F| is the measure of F, and set

$$h := \max_{K \in \mathfrak{T}_h} \max_{F \subset \partial K} h_K|_F$$

as the maximum mesh size of the triangulation \mathcal{T}_h . To further simplify the notation, we define the discrete L_2 -inner product on the whole mesh as $(\cdot, \cdot)_{\mathcal{T}_h} := \sum_{K \in \mathcal{T}_h} (\cdot, \cdot)_K$ and the L_2 -inner product on all element boundaries as $\langle \cdot, \cdot \rangle_{\partial \mathcal{T}_h} := \sum_{K \in \mathcal{T}_h} \langle \cdot, \cdot \rangle_{\partial K}$. As usual, we denote $\|\cdot\|_{m,p,S}$ and $|\cdot|_{m,p,S}$ as the norm and semi-norm of the Sobolev spaces

As usual, we denote $\|\cdot\|_{m,p,S}$ and $|\cdot|_{m,p,S}$ as the norm and semi-norm of the Sobolev spaces $W^{m,p}(S)$ for the domain $S \subset \mathbb{R}^d$, with p omitted when p = 2, and S omitted when $S = \Omega$ is the whole domain. To this end, we define some numerical integration rules that will be used in this work. Given a simplex $K \subset \mathbb{R}^d$, we define the following two integration rules for the volume

integral $\int_K g \, \mathrm{dx}$:

$$Q_K^0(g) := |K| g(m_K),$$
$$Q_K^1(g) := \frac{|K|}{d+1} \sum_{i=1}^{d+1} g(m_K^i).$$

where m_K is the barycenter of the element K, and m_K^i is the barycenter of the *i*-th facet of K for $i \in [1, d+1]$. The one-point integration rule Q_K^0 is exact for linear functions, while the (d+1)-point integration rule Q_K^1 is exact for linear functions when d = 3 and exact for quadratic functions when d = 2. We also define a one-point quadrature rule for the facet integral $\int_F g \, ds$ over a facet $F \subset \mathbb{R}^{d-1}$:

$$Q_F^0(g) := |F| g(m_F),$$

where m_F is the barycenter of the facet F, which is exact for linear functions. Then we denote the numerical integration on the element boundary ∂K as

$$Q_{\partial K}^{0}(g) := \sum_{i=1}^{d+1} Q_{F^{i}}(g) = \sum_{i=1}^{d+1} |F^{i}| g(m_{F^{i}}),$$

where $\{F^i\}_{i=1}^{d+1}$ is the collection of facets of K with $F^i \subset \partial K$.

Moreover, we will use the following finite element spaces:

(1a)
$$W_h := \{q_h \in L_2(\Omega) : q_h|_K \in \mathcal{P}^0(K), \forall K \in \mathcal{T}_h\},\$$

(1b)
$$W_h^0 := \{q_h \in W_h : \int_{\Omega} q_h \mathrm{dx} = 0\},$$

(1c)
$$V_h := \{ v_h \in L_2(\Omega) : v_h |_K \in \mathcal{P}^1(K), \forall K \in \mathfrak{T}_h \},$$

(1d) $V_h^{CR} := \{ v_h \in V_h : v_h \text{ is continuous at the barycenter } m_F \text{ of } F, \forall F \in \mathcal{E}_h^o \},$

(1e)
$$V_h^{CR,0} := \{ v_h \in V_h^{CR} : v_h(m_F) = 0, \forall F \in \mathcal{E}_h^{\partial} \}$$

(1f)
$$M_h := \{ \widehat{v}_h \in L_2(\mathcal{E}_h) : \widehat{v}_h |_F \in \mathcal{P}^0(F), \forall F \in \mathcal{E}_h \},\$$

(1g)
$$M_h^0 := \{ \widehat{v}_h \in M_h : \widehat{v}_h |_F = 0, \forall F \subset \partial \Omega \}.$$

We use underline to denote the vector version of the spaces $\underline{\cdot} := [\cdot]^d$, and double-underline to denote the matrix version $\underline{\cdot} := [\cdot]^{d \times d}$; e.g., $\underline{W}_h := [W_h]^{d \times d}$ is the $d \times d$ tensor space of piecewise constant functions.

For two positive constants a and b, we denote $a \leq b$ if there exists a positive constant C independent of mesh size and model parameters such that $a \leq Cb$. We denote $a \simeq b$ when $a \leq b$ and $b \leq a$.

3. HDG-P0 FOR THE REACTION-DIFFUSION EQUATION

3.1. The model problem. Let $f \in L_2(\Omega)$, $\alpha \in C^1(\overline{\Omega})$ and $\beta \in C^0(\overline{\Omega})$. We assume there exist positive constants α_0 , α_1 and β_1 with $\alpha_1 \leq \alpha_0$ such that $\alpha_1 \geq \alpha \geq \alpha_0 > 0$ and $\beta_1 \geq \beta \geq 0$. We consider the following model problem with a homogeneous Dirichlet boundary condition:

(2)
$$-\nabla \cdot (\alpha \nabla u) + \beta u = f \quad \text{in } \Omega,$$
$$u = 0 \quad \text{on } \partial \Omega.$$

To define the HDG-P0 scheme, we shall reformulate equation (2) as the following first-order system by introducing the flux $\underline{\sigma} := -\alpha \nabla u$ as a new variable:

(3a)
$$\alpha^{-1}\underline{\sigma} + \nabla u = 0 \quad \text{in } \Omega,$$

(3b)
$$\nabla \cdot \underline{\sigma} + \beta u = f \quad \text{in } \Omega,$$

(3c)
$$u = 0$$
 on $\partial \Omega$.

3.2. The HDG-P0 scheme. With the mesh and finite element spaces given in Section 2, we are ready to present the HDG-P0 scheme for the system (3). A defining feature of hybrid finite element schemes is the use of finite element spaces to approximate the primal variable u both in the mesh \mathcal{T}_h and on the mesh skeleton \mathcal{E}_h . We use the (discontinuous) piecewise linear finite element space V_h to approximate u in the mesh \mathcal{T}_h , and the (discontinuous) piecewise constant space M_h^0 to approximate u on the mesh skeleton \mathcal{E}_h , where the homogeneous Dirichlet boundary condition has been builtin to the space M_h^0 . For the flux variable $\underline{\sigma}$, we approximate it using the vectorial piecewise constant function space \underline{W}_h . Using these finite element spaces and the numerical integration rules introduced in Section 2, the weak formulation of the HDG-P0 scheme is now given as follows: find $(\underline{\sigma}_h, u_h, \hat{u}_h) \in \underline{W}_h \times V_h \times M_h^0$ such that:

(4a)
$$\sum_{K \in \mathfrak{T}_h} \left(Q_K^0(\alpha_h^{-1}\underline{\sigma}_h \cdot \underline{r}_h) + Q_{\partial K}^0(\widehat{u}_h \, \underline{r}_h \cdot \underline{n}_K) \right) = 0,$$

(4b)
$$\sum_{K\in\mathfrak{T}_h} \left(Q^0_{\partial K}(\tau_K(u_h - \widehat{u}_h)v_h) + Q^1_K(\beta u_h v_h) \right) = \sum_{K\in\mathfrak{T}_h} Q^1_K(fv_h),$$

(4c)
$$\sum_{K\in\mathfrak{T}_h} \left(Q^0_{\partial K}(\underline{\sigma}_h \cdot \underline{n}_K \widehat{v}_h) + Q^0_{\partial K}(\tau_K(u_h - \widehat{u}_h) \widehat{v}_h) \right) = 0,$$

for all $(\underline{r}_h, v_h, \hat{v}_h) \in \underline{W}_h \times V_h \times M_h^0$, where $\alpha_h^{-1} \in W_h$ is the L_2 -projection of α^{-1} onto the piecewise constant space W_h , and $\tau_K := \frac{\alpha_h}{h_K}$ is the stabilization parameter, with $\alpha_h := (\alpha_h^{-1})^{-1}$. Taking test functions $\underline{r}_h = \underline{\sigma}_h, v_h = u_h$, and $\hat{v}_h = -\hat{u}_h$ in (4), and adding, we have the following energy identity:

$$\sum_{K\in\mathfrak{T}_h} \left(Q_K^0(\alpha_h^{-1}|\underline{\sigma}_h|^2) + Q_{\partial K}^0(\tau_K(u_h - \widehat{u}_h)^2) + Q_K^1(\beta u_h^2) \right) = \sum_{K\in\mathfrak{T}_h} Q_K^1(fu_h).$$

We note that the quadratures used in (4) guarantees the scheme is locally mass-conservative with the numerical flux defined as

$$\underline{\widehat{\sigma}}_h \cdot \underline{n}_K := \underline{\sigma}_h \cdot \underline{n}_K + \tau_K \Pi_0 (u_h - \widehat{u}_h),$$

where Π_0 is the L₂-projection onto the skeleton space M_h , since the equation (4c) is equivalent to

$$\langle \widehat{\underline{\sigma}}_h \cdot \underline{n}_K, \widehat{v}_h \rangle_{\partial \mathfrak{T}_h} = 0, \quad \forall \widehat{v}_h \in M_h^0$$

See more discussion in Lemma 3.2 below.

3.3. An a priori error analysis for HDG-P0. To simplify the a priori error analysis in this subsection, we assume the exact solution $(\underline{\sigma}, u) \in \underline{H}^1(\Omega) \times (H^2(\Omega) \cap H^1_0(\Omega))$ for the model problem (3), together with the following full elliptic regularity result:

(5)
$$\alpha_0^{-1/2} \|\underline{\sigma}\|_1 + (\alpha_1^{1/2} + \beta_1^{1/2}) \|u\|_2 \lesssim c_{reg} \|f\|_0,$$

which holds when the domain Ω is convex.

To perform an a priori error analysis of the scheme (4) with numerical integration, we follow the standard convention [23] by assuming the following stronger regularity for β and f:

$$\beta \in W^{1,\infty}(\overline{\Omega}), \quad f \in W^{1,\infty}(\overline{\Omega}).$$

We use the following approximation results of the quadrature rule Q_K^1 , which is adapted from Ciarlet [23, Theorem 4.1.4–4.1.5].

Lemma 3.1. For any $K \in \mathfrak{T}_h$, $f, u \in W^{1,\infty}(\overline{K})$, and $v \in \mathfrak{P}^1(K)$, we have:

(6a)
$$|(f, v)_K - Q_K^1(fv)| \lesssim h^{1+d/2} ||f||_{1,\infty,K} ||v||_{1,K},$$

(6b)
$$|(fu, v)_K - Q_K^1(fuv)| \lesssim h ||f||_{1,\infty,K} ||u||_{1,K} ||v||_{0,K},$$

We will compare the solution to (4) with the solution to a similar scheme with exact integration. To this end, let $(\underline{\sigma}_h^1, u_h^1, \widehat{u}_h^1) \in \underline{W}_h \times V_h \times M_h^0$ be the solution to the following system:

(7a)
$$\sum_{K\in\mathfrak{T}_h} \left(Q_K^0(\alpha_h^{-1}\underline{\sigma}_h^1 \cdot \underline{r}_h) + Q_{\partial K}^0(\widehat{u}_h^1 \underline{r}_h \cdot \underline{n}_K) \right) = 0,$$

(7b)
$$\sum_{K\in\mathfrak{T}_h} \left(Q^0_{\partial K} (\tau_K (u_h^1 - \widehat{u}_h^1) v_h) + (\beta u_h^1, v_h)_K \right) = \sum_{K\in\mathfrak{T}_h} (f, v_h)_K,$$

(7c)
$$\sum_{K \in \mathfrak{T}_h} \left(Q^0_{\partial K}(\underline{\sigma}^1_h \cdot \underline{n}_K \widehat{v}_h) + Q^0_{\partial K}(\tau_K(u^1_h - \widehat{u}^1_h) \widehat{v}_h) \right) = 0,$$

for all $(\underline{r}_h, v_h, \hat{v}_h) \in \underline{W}_h \times V_h \times M_h^0$. Note that the only difference between HDG-P0 (4) and the above system (7) is in equations (4b) and (7b), where the former uses Q_K^1 as the volumetric numerical integration rule and the latter uses exact volumetric integration. The following result shows that the scheme (7) is precisely the lowest-order (mixed) HDG scheme with projected jumps (and exact integration) analyzed in [55, 56] for linear elasticity and convection-diffusion problems, hence its a priori error estimates can be readily adapted from [55, 56].

Lemma 3.2. Let $(\underline{\sigma}_h^1, u_h^1, \widehat{u}_h^1) \in \underline{W}_h \times V_h \times M_h^0$ be the solution to (7), then $(\underline{\sigma}_h^1, u_h^1, \widehat{u}_h^1)$ satisfies

(8a)
$$(\alpha^{-1}\underline{\sigma}_h^1, \underline{r}_h)_{\mathfrak{T}_h} - (u_h^1, \nabla \cdot \underline{r}_h)_{\mathfrak{T}_h} + \langle \widehat{u}_h^1, \underline{r}_h \cdot \underline{n}_K \rangle_{\partial \mathfrak{T}_h} = 0$$

(8b)
$$(\nabla \cdot \underline{\sigma}_h^1, v_h)_{\mathfrak{I}_h} + \langle \tau_K \Pi_0(u_h^1 - \widehat{u}_h^1), v_h \rangle_{\partial \mathfrak{I}_h} + (\beta u_h^1, v_h)_{\mathfrak{I}_h} = (f, v_h)_{\mathfrak{I}_h},$$

(8c)
$$\left\langle \underline{\sigma}_{h}^{1} \cdot \underline{n}_{K} + \tau_{K} \Pi_{0} (u_{h}^{1} - \widehat{u}_{h}^{1}), \widehat{v}_{h} \right\rangle_{\partial \mathfrak{T}_{h}} = 0,$$

for all $(\underline{r}_h, v_h, \hat{v}_h) \in \underline{W}_h \times V_h \times M_h^0$, where Π_0 is the L_2 -projection onto piecewise constants on the mesh skeleton.

Proof. Using the fact that $\underline{\sigma}_h^1, \underline{r}_h \in \underline{W}_h$ are constant functions on each element K, we have

$$(\alpha^{-1}\underline{\sigma}_h^1, \underline{r}_h)_K = \underline{\sigma}_h^1(m_K^0) \cdot \underline{r}_h(m_K^0) \int_K \alpha^{-1} \,\mathrm{dx} = \underline{\sigma}_h^1(m_K^0) \cdot \underline{r}_h(m_K^0) \alpha_h^{-1} |K| = Q_K^0(\alpha_h^{-1}\underline{\sigma}_h^1 \cdot \underline{r}_h)$$

Similarly, there holds

$$\langle \widehat{u}_h^1, \underline{r}_h \cdot \underline{n}_K \rangle_{\partial K} = Q_{\partial K}^0 (\widehat{u}_h^1 \underline{r}_h \cdot \underline{n}_K).$$

Using the definition of the projection Π_0 and the fact that the restriction of τ_K on each facet $F^i \subset \partial K$ is a constant (denoted as τ_K^i), we have

$$\langle \tau_K \Pi_0(u_h^1 - \widehat{u}_h^1), v_h \rangle_{\partial K} = \sum_{i=1}^{d+1} \tau_K^i |F^i| \left(u_h^1(m_{F^i}) - \widehat{u}_h^1(m_{F^i}) \right) v_h(m_{F^i}) = Q_{\partial K}^0(\tau_K \left(u_h^1 - \widehat{u}_h^1 \right) v_h).$$

Combining these identities with the fact that $\nabla \cdot \underline{r}_h = \nabla \cdot \underline{\sigma}_h^1 \equiv 0$, we conclude that the systems (7) and (8) are exactly the same.

We have the following results on the a priori error estimates of the scheme (7), whose proof is omitted for simplicity. We refer to the works [55, 56] for a similar analysis.

Corollary 3.1. Let $(\underline{\sigma}, u)$ be the exact solution to the model problem (3). Let $(\underline{\sigma}_h^1, u_h^1, \widehat{u}_h^1) \in \underline{W}_h \times V_h \times M_h^0$ be the solution to (7). Then there holds

(9a)
$$\|\alpha^{-1/2}(\underline{\sigma}-\underline{\sigma}_{h}^{1})\|_{0} + \|\beta^{1/2}(u-u_{h}^{1})\|_{0} + \|\tau_{K}^{1/2}\Pi_{0}(u_{h}^{1}-\widehat{u}_{h}^{1})\|_{0,\partial\mathfrak{I}_{h}} \lesssim h\Theta,$$

(9b)
$$\|u - u_h^1\|_0 \lesssim \|\nabla(u - u_h^1)\|_0 + \|h_K^{-1/2}(u_h^1 - \widehat{u}_h^1)\|_{0,\partial\mathfrak{T}_h} \lesssim \alpha_0^{-1/2}h\Theta_0^{-1/2}$$

where

(9c)
$$\Theta := \alpha_0^{-1/2} |\underline{\sigma}|_1 + (\alpha_1^{1/2} + \beta_1^{1/2} h) |u|_2,$$

and $\|\phi\|_{0,\partial\mathfrak{T}_h} := \sqrt{\langle \phi, \phi \rangle_{\partial\mathfrak{T}_h}}$. Moreover, with the full elliptic regularity assumed in (5), we have the following optimal L_2 -convergence for u_h^1 :

(9d)
$$||u - u_h^1||_0 \lesssim c_{reg} h^2 \Theta.$$

Combining the results in this subsection, we are now ready to give the error estimates for the solution to the HDG-P0 scheme (4).

Theorem 3.1. Let $(\underline{\sigma}, u)$ be the exact solution to the model problem (3). Let $(\underline{\sigma}_h, u_h, \widehat{u}_h) \in \underline{W}_h \times V_h \times M_h^0$ be the solution to (4). Then there holds

(10a)
$$\|\alpha^{-1/2}(\underline{\sigma}-\underline{\sigma}_h)\|_0 + \|\tau_K^{1/2}\Pi_0(u_h-\widehat{u}_h)\|_{0,\partial\mathfrak{T}_h} \le h(\Theta+\Xi),$$

(10b)
$$||u - u_h||_0 \lesssim ||\nabla (u - u_h)||_0 + ||h_K^{-1/2} (u_h - \hat{u}_h)||_{0,\partial \mathfrak{I}_h} \lesssim \alpha_0^{-1/2} h(\Theta + \Xi),$$

where Θ is given in (9c) and

$$\Xi := \alpha_0^{-1/2} \|\beta\|_{1,\infty} \left(\|u\|_0 + \alpha_0^{-1/2} h\Theta \right) + \alpha_0^{-1/2} h^{d/2} \|f\|_{1,\infty}.$$

Moreover, assuming full elliptic regularity (5), we have the following optimal L_2 -convergence for u_h :

$$||u - u_h||_0 \lesssim h^2 \Psi,$$

where

$$\Psi := c_{reg}(\Theta + \Xi) + \frac{c_{reg}\alpha_0^{-1/2}\beta_1}{\alpha_1^{1/2} + \beta_1^{1/2}h} \Xi + \|\beta\|_{1,\infty}\alpha_0^{-3/2}(\Theta + \Xi) + h^{d/2-1}\alpha_0^{-1}\|f - \beta u\|_{1,\infty}.$$

Proof. The proof of (10a)-(10b) follows from a standard energy argument, while that of (10c) follows from a duality argument. Here we prove the energy estimates (10a)-(10b), and postpone the (slightly more technical) proof of (10c) to the Appendix below.

We denote the difference of the solution $(\underline{\sigma}_h, u_h, \hat{u}_h)$ to the system (4) and the solution $(\underline{\sigma}_h^1, u_h^1, \hat{u}_h^1)$ to the system (7) as

$$\underline{e}_{\sigma} := \underline{\sigma}_h - \underline{\sigma}_h^1, \quad e_u := u_h - u_h^1, \quad e_{\widehat{u}} := \widehat{u}_h - \widehat{u}_h^1$$

Subtracting equations (4) from (7) and using Lemma 3.2, we get the following error equation:

(11a)
$$(\alpha^{-1}\underline{e}_{\sigma}, \underline{r}_{h})_{\mathfrak{T}_{h}} - (e_{u}, \nabla \cdot \underline{r}_{h})_{\mathfrak{T}_{h}} + \langle e_{\widehat{u}}, \underline{r}_{h} \cdot \underline{n}_{K} \rangle_{\partial \mathfrak{T}_{h}} = 0,$$

(11b)
$$(\nabla \cdot \underline{e}_{\sigma}, v_h)_{\mathfrak{T}_h} + \langle \tau_K \Pi_0(e_u - e_{\widehat{u}}), v_h \rangle_{\partial \mathfrak{T}_h} + \sum_{K \in \mathfrak{T}_h} Q_K^1(\beta e_u v_h) = T_1(v_h) - T_2(v_h),$$

(11c)
$$\langle \underline{e}_{\sigma} \cdot \underline{n}_{K} + \tau_{K} \Pi_{0} (e_{u} - e_{\widehat{u}}), \widehat{v}_{h} \rangle_{\partial \mathfrak{T}_{h}} = 0,$$

for all $(\underline{r}_h, v_h, \hat{v}_h) \in \underline{W}_h \times V_h \times M_h^0$ where

$$T_1(v_h) := (\beta u_h^1, v_h)_{\mathfrak{I}_h} - \sum_{K \in \mathfrak{I}_h} Q_K^1(\beta u_h^1 v_h),$$

$$T_2(v_h) := (f, v_h)_{\mathfrak{I}_h} - \sum_{K \in \mathfrak{I}_h} Q_K^1(fv_h).$$

Using Lemma 3.1, we have

(12)
$$T_1(v_h) - T_2(v_h) \lesssim \sum_{K \in \mathcal{T}_h} \left(h \|\beta\|_{1,\infty,K} \|u_h^1\|_{0,K} + h^{1+d/2} \|f\|_{1,\infty,K} \right) \|v_h\|_{1,K}$$

Taking test function $\underline{r}_h := \nabla e_u$ in equation (11a), by integration by parts, reordering terms, and applying the Cauchy-Schwarz inequality and inverse inequality, we get

$$(\nabla e_u, \nabla e_u)_{\mathfrak{I}_h} = - (\alpha^{-1} \underline{e}_{\sigma}, \nabla e_u) + \langle \Pi_0(e_u - e_{\widehat{u}}), \nabla e_u \cdot \underline{n}_K \rangle_{\partial \mathfrak{I}_h}$$

$$\leq \alpha_0^{-1/2} \left(\|\alpha^{-1/2} \underline{e}_{\sigma}\|_0 \|\nabla e_u\|_0 + h_K^{1/2} \|\tau_K^{1/2} \Pi_0(e_u - e_{\widehat{u}})\|_{0,\partial \mathfrak{I}_h} \|\nabla e_u\|_{0,\partial \mathfrak{I}_h} \right)$$

$$\lesssim \alpha_0^{-1/2} \left(\|\alpha^{-1/2} \underline{e}_{\sigma}\|_0 + \|\tau_K^{1/2} \Pi_0(e_u - e_{\widehat{u}})\|_{0,\partial \mathfrak{I}_h} \right) \|\nabla e_u\|_0.$$

Hence,

$$\|\nabla e_u\|_0 \lesssim \alpha_0^{-1/2} \left(\|\alpha^{-1/2} \underline{e}_{\sigma}\|_0 + \|\tau_K^{1/2} \Pi_0(e_u - e_{\widehat{u}})\|_{0,\partial \mathfrak{T}_h} \right).$$

Moreover, by the definition of Π_0 , the trace-inverse inequality and Poincaré inequality, we have

$$\begin{split} \|h_{K}^{-1/2}(e_{u}-e_{\widehat{u}})\|_{0,\partial\mathfrak{T}_{h}} &\leq \|h_{K}^{-1/2}(e_{u}-\Pi_{0}e_{u})\|_{0,\partial\mathfrak{T}_{h}} + \|h_{K}^{-1/2}\Pi_{0}(e_{u}-e_{\widehat{u}})\|_{0,\partial\mathfrak{T}_{h}} \\ &\leq \|h_{K}^{-1/2}(e_{u}-P_{0}e_{u})\|_{0,\partial\mathfrak{T}_{h}} + \|h_{K}^{-1/2}\Pi_{0}(e_{u}-e_{\widehat{u}})\|_{0,\partial\mathfrak{T}_{h}} \\ &\lesssim \|\nabla e_{u}\|_{0} + \|h_{K}^{-1/2}\Pi_{0}(e_{u}-e_{\widehat{u}})\|_{0,\partial\mathfrak{T}_{h}} \\ &\lesssim \alpha_{0}^{-1/2} \left(\|\alpha^{-1/2}\underline{e}_{\sigma}\|_{0} + \|\tau_{K}^{1/2}\Pi_{0}(e_{u}-e_{\widehat{u}})\|_{0,\partial\mathfrak{T}_{h}}\right), \end{split}$$

where $P_0(e_u)$ is the L_2 -projection of e_u onto the piecewise constant space W_h . Combining the above two inequalities with the discrete Poincaré inequality for piecewise H^1 functions [15, Remark 1.1], we get

(13)
$$||e_u||_0 \lesssim ||\nabla e_u||_0 + ||h_K^{-1/2}(e_u - e_{\widehat{u}})||_{0,\partial\mathfrak{T}_h} \lesssim \alpha_0^{-1/2} \left(||\alpha^{-1/2}\underline{e}_{\sigma}||_0 + ||\tau_K^{1/2}\Pi_0(e_u - e_{\widehat{u}})||_{0,\partial\mathfrak{T}_h} \right).$$

Now taking test functions $\underline{r}_h = \underline{e}_{\sigma}, v_h = e_u, \hat{v}_h = -e_{\widehat{u}}$ in (11) and adding, we get

$$\begin{aligned} \|\alpha^{-1/2}\underline{e}_{\sigma}\|_{0}^{2} + \|\tau_{K}^{1/2}\Pi_{0}(e_{u} - e_{\widehat{u}})\|_{0,\partial\mathbb{T}_{h}}^{2} + \|\beta^{1/2}e_{u}\|_{0,h} &= T_{1}(e_{u}) - T_{2}(e_{u}) \\ \lesssim h\left(\alpha_{0}^{-1/2}\|\beta\|_{1,\infty}\|u_{h}^{1}\|_{0} + \alpha_{0}^{-1/2}h^{d/2}\|f\|_{1,\infty}\right)\left(\|\alpha^{-1/2}\underline{e}_{\sigma}\|_{0} + \|\tau_{K}^{1/2}\Pi_{0}(e_{u} - e_{\widehat{u}})\|_{0,\partial\mathbb{T}_{h}}\right).\end{aligned}$$

where $\|\phi\|_{0,h} := \sqrt{\sum_{K \in \mathfrak{T}_h} Q_K^1(\phi^2)}$. Combining the above inequality with the triangle inequality

$$||u_h^1||_0 \le ||u - u_h^1||_0 + ||u||_0,$$

and the estimates (9a)-(9b) we get the energy estimate (10a). The estimate (10b) is a direct consequence of (13), (9b), and (10a).

3.4. Equivalence to a nonconforming discretization. We define an interpolation operator $\Pi_h^{CR}: M_h \to V_h^{CR}$ from the piecewise constant facet space M_h to the nonconforming (piecewise linear) CR space V_h^{CR} :

(14)
$$\Pi_h^{CR}\widehat{v}_h(m_F) = \widehat{v}_h(m_F), \quad \forall \widehat{v}_h \in M_h, F \in \mathcal{E}_h.$$

It is clear that Π_h^{CR} is an isomorphic map between these two spaces, which share the same set of DOFs (one DOF per facet). The following result builds a link between the HDG-P0 scheme (4) and a (slightly modified) nonconforming CR discretization.

Theorem 3.2. Let $u_h^{CR} \in V_h^{CR,0}$ be the solution to the following nonconforming scheme

(15)
$$\sum_{K\in\mathfrak{T}_h} \left(Q_K^0(\alpha_h \nabla u_h^{CR} \cdot \nabla v_h^{CR}) + Q_K^1(\gamma_h \beta u_h^{CR} v_h^{CR}) \right) = \sum_{K\in\mathfrak{T}_h} Q_K^1(\gamma_h f v_h^{CR}), \quad \forall v_h^{CR} \in V_h^{CR,0},$$

where $\gamma_h := \frac{\alpha_h}{\alpha_h + \frac{h_K^2}{d+1}\beta}$. Then the solution $(\underline{\sigma}_h, u_h, \widehat{u}_h)$ to the HDG-P0 scheme (4) satisfies

(16a)
$$\underline{\sigma}_h = -\alpha_h \nabla \Pi_h^{CR} \widehat{u}_h,$$

(16b)
$$u_h(m_K^i) = \gamma_h(m_K^i) \left(\widehat{u}_h(m_K^i) + \frac{(h_K^i)^2}{(d+1)\alpha_h} f(m_K^i) \right), \quad \forall i \in \{1, \dots, d+1\}, \forall K \in \mathfrak{T}_h,$$

(16c) $\Pi_h^{CR}\widehat{u}_h = u_h^{CR},$

where recall that m_K^i is the barycenter of the *i*-th facet F^i of the element K, and $h_K^i = \frac{|K|}{|F^i|}$.

Proof. By (4a) and the definition of Π_h^{CR} in (14), we have, for any $\underline{r}_h \in \mathcal{P}^0(K)$,

$$\begin{aligned} Q_{K}^{0}(\alpha_{h}^{-1}\underline{\sigma}_{h} \cdot \underline{r}_{h}) &= -Q_{\partial K}^{0}(\Pi_{h}^{CR}\widehat{u}_{h}\,\underline{r}_{h} \cdot \underline{n}_{K}) \\ &= -\langle \Pi_{h}^{CR}\widehat{u}_{h}, \underline{r}_{h} \cdot \underline{n}_{K} \rangle_{\partial K} \\ &= -(\nabla \Pi_{h}^{CR}\widehat{u}_{h}, \underline{r}_{h})_{K} - \underbrace{(\Pi_{h}^{CR}\widehat{u}_{h}, \nabla \cdot \underline{r}_{h})_{K}}_{\equiv 0} \end{aligned}$$

Hence,

$$(\alpha_h^{-1}\underline{\sigma}_h + \nabla \Pi_h^{CR} \widehat{u}_h, \underline{r}_h)_{\mathfrak{T}_h} = 0,$$

which implies the identity (16a) thanks to the fact that $\alpha_h|_K \in \mathcal{P}^0(K)$ and $\underline{\sigma}_h, \nabla \Pi_h^{CR} \widehat{u}_h \in [\mathcal{P}^0(K)]^d$.

Next, for $i \in \{1, \ldots, d+1\}$, taking test function v_h in (4b) to be supported only on an element K, whose values is 1 on m_K^i and zero on m_K^j for $j \neq i$, we get

$$\tau_K^i(u_h(m_K^i) - \widehat{u}_h(m_K^i))|F^i| + \frac{|K|}{d+1}\beta(m_K^i)u_h(m_K^i) = \frac{|K|}{d+1}f(m_K^i).$$

Solving for the value $u_h(m_K^i)$ and using the definition of τ_K and h_K , i.e., $\tau_K^i = \frac{\alpha_h}{h_K}$ and $h_K^i = \frac{|K|}{|F^i|}$, we immediately get the equality (16b).

Finally, let us prove the identity (16c). By the definition of Π_h^{CR} and (16a)–(16b), we have

 $Q^{0}_{\partial K}(\underline{\sigma}_{h} \cdot \underline{n}_{K}\widehat{v}_{h}) = \langle \underline{\sigma}_{h} \cdot \underline{n}_{K}, \Pi_{h}^{CR}\widehat{v}_{h} \rangle_{\partial K} = \ (\underline{\sigma}_{h}, \nabla \Pi_{h}^{CR}\widehat{v}_{h})_{K} = -Q^{0}_{K}(\alpha_{h}\nabla \Pi_{h}^{CR}\widehat{u}_{h}\nabla \Pi_{h}^{CR}\widehat{v}_{h})_{K},$

$$\begin{aligned} Q_{\partial K}^{0}(\tau_{K}(u_{h}-\widehat{u}_{h})\widehat{v}_{h}) &= \sum_{i=1}^{d+1} |F^{i}|\tau_{K}^{i}(u_{h}(m_{K}^{i})-\widehat{u}_{h}(m_{K}^{i}))\widehat{v}_{h}(m_{K}^{i}) \\ &= \sum_{i=1}^{d+1} \frac{|K|}{d+1}\gamma_{h}(m_{K}^{i})\left(-\beta(m_{K}^{i})\widehat{u}_{h}(m_{K}^{i})+f(m_{K}^{i})\right)\widehat{v}_{h}(m_{K}^{i}) \\ &= -Q_{K}^{1}(\gamma_{h}\beta\Pi_{h}^{CR}\widehat{u}_{h}\Pi_{h}^{CR}\widehat{v}_{h})+Q_{K}^{1}(\gamma_{h}f\Pi_{h}^{CR}\widehat{v}_{h}), \end{aligned}$$

where we skipped the algebraic manipulation in the above second equality. Combining the above two identities with (4c), we get

(17)
$$\sum_{K\in\mathfrak{T}_h} \left(Q_K^0(\alpha_h \nabla \Pi_h^{CR} \widehat{u}_h \cdot \nabla \Pi_h^{CR} \widehat{v}_h) + Q_K^1(\gamma_h \beta \Pi_h^{CR} \widehat{u}_h \Pi_h^{CR} \widehat{v}_h) \right) = \sum_{K\in\mathfrak{T}_h} Q_K^1(\gamma_h f \Pi_h^{CR} \widehat{v}_h),$$

for all $\hat{v}_h \in M_h^0$, which implies the equivalence (16c).

Remark 3.1 (Equivalence between HDG-P0 and CR discretizations). Theorem 3.2 implies the equivalence between the HDG-P0 scheme (4) and the slightly modified CR discretization (15) with numerical integration, where the modification is the introduction of the scaling parameter γ_h . This result is motivated by the equivalence of the lowest order Raviart-Thomas mixed method and the nonconforming CR method [1, 50]. Note that, when $\beta \neq 0$, the HDG-P0 scheme (4) converges to the original CR discretization (with γ_h set to 1 in (15)) in the asymptotic limit as the mesh size h approaches zero. Moreover, for the pure diffusion case with $\beta = 0$, the scheme (4) is always equivalent to the original CR discretization for any choice of non-zero stabilization parameter τ in the sense that the equality (16c) always holds.

Remark 3.2 (On HDG-P0 solution procedure). In the practical implementation of the HDG-P0 scheme, we first locally eliminate $\underline{\sigma}_h$ and u_h from (4) to arrive at the global (condensed) linear system (17) for \hat{u}_h . After solving for \hat{u}_h in the system (17), we then recover $\underline{\sigma}_h$ and u_h . The next subsection focuses on the efficient linear system solver for (17) via geometric multigrid. Due to the algebraic equivalence between the condensed HDG system (17) and the (modified) nonconforming system (15), we can simply use the rich multigrid theory for nonconforming methods [4, 6, 8, 14, 16, 22, 31] to precondition the condensed HDG system (17).

3.5. Multigrid algorithm. In this subsection, we present the detailed multigrid algorithm for the condensed system (17), using the nonconforming multigrid theory of Brenner [16].

We consider a set of hierarchical meshes for the multigrid algorithm. Let \mathcal{T}_1 be a conforming simplicial triangulation of Ω and let \mathcal{T}_l be obtained by successive mesh refinements for $l = 2, \ldots, J$, with the final mesh $\mathcal{T}_J = \mathcal{T}_h$. We denote h_l as the maximum mesh size of the triangulation \mathcal{T}_l . We assume the triangulation \mathcal{T}_l is conforming, shape-regular, and quasi-uniform on each level, and the difference of the mesh size between two adjacent mesh levels is bounded, i.e. $h_l \leq h_{l+1}$. Let \mathcal{E}_l be the mesh skeleton of \mathcal{T}_l . Denote W_l , V_l , V_l^{CR} as the corresponding finite element spaces on the *l*-th level mesh \mathcal{T}_l , and M_l as the corresponding piecewise constant finite element space on the *l*-th level mesh skeleton \mathcal{E}_l . We define the following L_2 -like inner product on the space M_l :

$$(\widehat{u}_{l}, \ \widehat{v}_{l})_{0,l} := \sum_{K \in \mathcal{T}_{l}} Q_{K}^{1}(\Pi_{l}^{CR}\widehat{u}_{l} \Pi_{l}^{CR}\widehat{v}_{l}) = \sum_{K \in \mathcal{T}_{l}} \sum_{i=1}^{d+1} \frac{|K|}{d+1} \widehat{u}_{l}(m_{K}^{i}) \widehat{v}_{l}(m_{K}^{i}),$$

with its induced norm as $\|\cdot\|_{0,l}$, where Π_l^{CR} is the interpolation operator (14) from M_l to V_l^{CR} . We define $A_l: M_l^0 \to M_l^0$ as the linear operator satisfying

(18)
$$(A_l \widehat{u}_l, \widehat{v}_l)_{0,l} := a_l (\widehat{u}_l, \widehat{v}_l), \quad \forall \widehat{u}_l, \widehat{v}_l \in M_l^0,$$

where a_l is the following bilinear form on the *l*-th level mesh:

(19)
$$a_l(\widehat{u}_l, \widehat{v}_l) := \sum_{K \in \mathfrak{I}_l} \left(Q_K^0(\alpha_l \nabla \Pi_l^{CR} \widehat{u}_l \cdot \nabla \Pi_l^{CR} \widehat{v}_l) + Q_K^1(\beta_l \Pi_l^{CR} \widehat{u}_l \Pi_l^{CR} \widehat{v}_l) \right), \quad \forall \widehat{u}_l, \widehat{v}_l \in M_l^0,$$

where $\alpha_l = (\alpha_l^{-1})^{-1}$ with $\alpha_l^{-1} \in W_l$ being the L_2 -projection of α^{-1} onto the piecewise constant space W_l , and $\beta_l \in V_h$ satisfies

$$\beta_l(m_K^i) = \gamma_l(m_K^i)\beta(m_K^i), \quad \forall i \in \{1, \dots, d+1\}, \forall K \in \tau_l,$$

with $\gamma_l := \frac{\alpha_l}{\alpha_l + \frac{h_{K_l}^2}{d+1}\beta}$ and h_{K_l} being the mesh size of elements in \mathcal{T}_l . Further denoting $f_l \in M_l^0$ such

that

$$(f_l, \widehat{v}_l)_{0,l} = \sum_{K \in \mathfrak{T}_l} Q_K^1(\gamma_l f \Pi_l^{CR} \widehat{v}_l), \quad \forall \widehat{v}_l \in M_l^0,$$

the operator form of the linear system (17) is simply to find $\hat{u}_h \in M_J^0$ such that

(20)
$$A_J \widehat{u}_h = f_J.$$

A multigrid algorithm for the above system (20) needs two ingredients: an intergrid transfer I_{l-1}^l : $M_{l-1}^0 \to M_l^0$ operator that connects the spaces M_{l-1}^0 and M_l^0 on two consecutive mesh levels, and a smoothing operator R_l : $M_l^0 \to M_l^0$ that takes care of high-frequency errors. For the intergrid transfer operator, we use the following well-known nonconforming averaging operator [4,8]:

(21)

$$(I_{l-1}^{l}\widehat{v}_{l-1})(m_{F}) := \begin{cases} (\Pi_{l-1}^{CR}\widehat{v}_{l-1})(m_{F}), & \text{if } F \in \mathcal{E}_{l}^{0} \text{ lies inside } \mathcal{T}_{l-1} \\ \\ \frac{1}{2}\left((\Pi_{l-1}^{CR}\widehat{v}_{l-1})^{+}(m_{F}) + (\Pi_{l-1}^{CR}\widehat{v}_{l-1})^{-}(m_{F})\right), & \text{if } F \in \mathcal{E}_{l}^{0} \text{ lies on } \mathcal{E}_{l-1}^{o}, \end{cases}$$

where $(\Pi_{l-1}^{CR}\hat{v}_{l-1})^+$ and $(\Pi_{l-1}^{CR}\hat{v}_{l-1})^-$ are the values of $\Pi_{l-1}^{CR}\hat{v}_{l-1}$ on two adjacent elements K^+ , $K^- \in \mathcal{T}_{l-1}$ that share the facet F. We further denote the restriction operator I_l^{l-1} : $M_l^0 \to M_{l-1}^0$ as the transpose of I_{l-1}^l with respect to the inner product $(\cdot, \cdot)_{0,l}$:

$$(I_{l}^{l-1}\hat{v},\hat{w})_{0,l-1} = (\hat{v}, I_{l-1}^{l}\hat{w})_{0,l}, \quad \forall \hat{v} \in M_{l}^{0}, \hat{w} \in M_{l-1}^{0}.$$

For the smoothing operator R_l , we simply take it to be the classical Jacobi or Gauss-Seidel smoother for the operator A_l . The proof of multigrid convergence requires another operator $P_l^{l-1}: M_l^0 \to M_{l-1}^0$, which is the transpose of I_{l-1}^l with respect to the bilinear form a_l , i.e.,

$$a_{l-1}(P_l^{l-1}\widehat{u}_l, \widehat{v}_{l-1}) = a_l(\widehat{u}_l, I_{l-1}^l \widehat{v}_{l-1}), \quad \forall \widehat{u}_l \in M_l^0, \widehat{v}_{l-1} \in M_{l-1}^0.$$

The operator P_l^{l-1} is for multigrid analysis only, and never enters the actual multigrid algorithm.

We now follow [16, Algorithm 2.1] to present the classical symmetric V-cycle algorithm for the system $A_l \hat{u}_l = f_l \in M_l^0$.

Algorithm 1 The V-cycle algorithm for $A_l \hat{u}_l = f_l$.

The *l*-th level symmetric *V*-cycle algorithm produces $MG_{A_l}(l, f_l, \hat{u}_l^0, m)$ as an approximation solution for $A_l\hat{u}_l = f_l$ with initial guess \hat{u}_l^0 , where *m* denotes the number of pre-smoothing and post-smoothing steps.

if l = 1 then

 $MG_{A_l}(l, \hat{u}_l, f_l) = (A_l)^{-1} f_l.$

else

Perform the following three steps:

(1) pre-smoothing. For j = 1, ..., m, compute \widehat{u}_l^j by

$$\widehat{u}_l^j = \widehat{u}_l^{j-1} + R_l(f_l - A_l \widehat{u}_l^{j-1}).$$

(2) Coarse grid correction. Let $\hat{r}_{l-1} = I_l^{l-1}(f_l - A_l \hat{u}_l^m)$ and compute \hat{u}_l^{m+1} by $\hat{u}_l^{m+1} = \hat{u}_l^m + I_l^l - MC$

$$\hat{u}_{l}^{m+1} = \hat{u}_{l}^{m} + I_{l-1}^{i} M G_{A_{l-1}}(l-1, \hat{r}_{l-1}, 0, m).$$

(3) Post-smoothing. For j = m + 2, ..., 2m + 1, compute \widehat{u}_l^j by

$$\widehat{u}_l^j = \widehat{u}_l^{j-1} + R_l^T (f_l - A_l \widehat{u}_l^{j-1}),$$

where R_l^T is the transpose of R_l with respect to the inner product $(\cdot, \cdot)_{0,l}$. We then define $MG_{A_l}(l, f_l, \hat{u}_l^0, m) = \hat{u}_l^{2m+1}$.

By the algebraic equivalence of the nonconforming system (15) and the condensed HDG system (17), we immediately have the following optimality result of the above multigrid algorithm from [16]. We note that both the equivalence result in Theorem 3.2 and the optimal multigrid theory in [16] do not require the full elliptic regularity assumption (5). Thus our proposed multigrid algorithm for the HDG-P0 scheme is optimal in the low-regularity case, where $u \in H^{1+s}(\Omega) \cap H_0^1(\Omega)$ and $s \in (\frac{1}{2}, 1]$ is the regularity constant for the model problem (3).

Theorem 3.3 (Theorem 5.2 of [16]). There exist positive mesh-independent constants C and m_* such that

$$\|\!|\!|\mathbb{E}_{l,m}\widehat{v}|\!|\!|_{1,l} \leq \frac{C}{m^s} \|\!|\!|\widehat{v}|\!|\!|_{1,l}, \quad \forall \widehat{v} \in M^0_l, l \geq 1, m \geq m^*$$

where $s \in (\frac{1}{2}, 1]$ is the regularity constant such that the solution u to (2) satisfies

$$||u||_{1+s} \lesssim ||f||_{-1+s},$$

 $\|\cdot\|_{1,l}$ is the mesh-dependent norm induced by the linear operator A_l (18), i.e., $\|\hat{v}\|_{1,l} := \sqrt{(A_l \hat{v}, \hat{v})_{0,l}}$, and $\mathbb{E}_{l,m} : M_l^0 \to M_l^0$ is the operator relating the initial error and the final error of the multigrid V-cycle algorithm, i.e.,

$$\mathbb{E}_{l,m}(\widehat{u}_l - \widehat{u}_l^0) := \widehat{u}_l - MG_{A_l}(l, f_l, \widehat{u}_l^0, m).$$

Proof. This multigrid algorithm is algebraically equivalent to the V-cycle multigrid algorithm for the nonconforming CR scheme (15) with diffusion coefficient $\alpha_l \in W_l$ and reaction coefficient $\beta_l \in V_l$ in each level. It is easy to verify that the assumptions (3.6)–(3.12) of [16] are satisfied for the space M_l^0 and operators I_{l-1}^l and P_l^{l-1} ; see, e.g., [16, Section 6] and [14]. Hence Theorem 3.3 is simply a restatement of Theorem 5.2 of [16].

4. HDG-P0 FOR THE GENERALIZED STOKES EQUATIONS

We follow the same procedures as in the previous section to present the HDG-P0 scheme for the generalized Stokes equations together with its optimal a priori error analysis, and the corresponding multigrid algorithms for the condensed linear system.

4.1. The model problem. We consider the following model problem with a homogeneous Dirichlet boundary condition:

(22a)
$$\beta \underline{u} - \nabla \cdot (\mu \nabla \underline{u}) + \nabla p = \underline{f}, \quad \text{in } \Omega,$$

(22b)
$$\nabla \cdot \underline{u} = 0, \quad \text{in } \Omega,$$

(22c)
$$\underline{u} = \underline{0}, \text{ on } \partial\Omega,$$

where \underline{u} is the velocity, p is the pressure, $\underline{f} \in \underline{L}^2(\Omega)$ is the source term, $\mu > 0$ is the viscosity constant, and $\beta \ge 0$ is the low-order term constant, which typically represents the inverse of time step size in a implicit-in-time discretization of the unsteady Stokes flow.

To present the HDG-P0 scheme, we introduce the tensor $\underline{\underline{L}} := -\mu \nabla \underline{\underline{u}}$ as a new variable and rewrite the equations (22) into a first-order system:

(23a)
$$\mu^{-1}\underline{L} + \nabla \underline{u} = 0, \quad \text{in } \Omega,$$

(23b)
$$\nabla \cdot \underline{\underline{L}} + \beta \underline{\underline{u}} + \nabla p = \underline{f}, \quad \text{in } \Omega,$$

(23c)
$$\nabla \cdot \underline{u} = 0, \text{ in } \Omega,$$

(23d)
$$\underline{u} = \underline{0}, \text{ on } \partial\Omega.$$

4.2. The HDG-P0 scheme. The HDG-P0 discretization for the system (23) reads as follows: find $(\underline{\underline{L}}_h, \underline{\underline{u}}_h, \underline{\widehat{u}}_h, p_h) \in \underline{\underline{W}}_h \times \underline{\underline{V}}_h \times \underline{\underline{M}}_h^0 \times W_h^0$ such that

(24a)
$$\sum_{K\in\mathfrak{T}_h} \left(Q_K^0(\mu^{-1}\underline{\underline{L}}_h \cdot \underline{\underline{G}}_h) + Q_{\partial K}^0(\underline{\underline{G}}_h\underline{\underline{n}} \cdot \underline{\widehat{u}}_h) \right) = 0,$$

(24b)
$$\sum_{K\in\mathfrak{T}_h} \left(Q^0_{\partial K}(\tau_K(\underline{u}_h - \widehat{\underline{u}}_h) \cdot \underline{v}_h) + Q^1_K(\beta \underline{u}_h \cdot \underline{v}_h) \right) = \sum_{K\in\mathfrak{T}_h} Q^1_K(\underline{f} \cdot \underline{v}_h),$$

(24c)
$$\sum_{K\in\mathbb{T}_h} Q^0_{\partial K}(\underline{\widehat{u}}_h \cdot \underline{n}_K q_h) = 0,$$

(24d)
$$\sum_{K\in\mathfrak{T}_h} \left(Q^0_{\partial K}((\underline{\underline{L}}_h + p_h\underline{\underline{I}})\underline{\underline{n}}_K \cdot \underline{\widehat{v}}_h) + Q^0_{\partial K}(\tau_K(\underline{\underline{u}}_h - \underline{\widehat{u}}_h) \cdot \underline{\widehat{v}}_h) \right) = 0,$$

for all $(\underline{\underline{G}}_h, \underline{v}_h, \widehat{\underline{v}}_h, q_h) \in \underline{\underline{W}}_h \times \underline{\underline{V}}_h \times \underline{\underline{M}}_h^0 \times W_h^0$, where $\underline{\underline{I}}$ is the unit diagonal matrix, and $\tau_K = \frac{\mu}{h_K}$ is the stabilization parameter. Taking test functions $(\underline{\underline{G}}_h, \underline{v}_h, \widehat{\underline{v}}_h, q_h) = (\underline{\underline{L}}_h, \underline{u}_h, -\widehat{\underline{u}}_h, p_h)$ in (24) and adding, we have the following energy identity:

$$\sum_{K\in\mathfrak{T}_h} \left(Q_K^0(\mu^{-1}|\underline{\underline{L}}_h|^2) + Q_{\partial K}^0(\tau_K(\underline{u}_h - \widehat{\underline{u}}_h)^2) + Q_K^1(\beta\underline{u}_h^2) \right) = \sum_{K\in\mathfrak{T}_h} Q_K^1(\underline{f} \cdot \underline{u}_h).$$

4.3. An a priori error analysis for HDG-P0. Similar to the reaction-diffusion case, to simplify the a priori error analysis in this subsection, we assume $(\underline{L}, \underline{u}, p) \in \underline{\underline{H}}^1(\Omega) \times (\underline{\underline{H}}^2(\Omega) \cap \underline{\underline{H}}^1_0(\Omega)) \times (\underline{H}^1(\Omega) \setminus \mathbb{R})$, together with the following elliptic regularity result:

(25)
$$\mu^{-1/2} \|\underline{\underline{L}}\|_1 + \mu^{-1/2} \|p\|_1 + (\mu^{1/2} + \beta^{1/2}) \|\underline{u}\|_2 \lesssim c_{reg} \|\underline{f}\|_0$$

which holds when the domain Ω is convex. Furthermore, we assume the following stronger regularity of the source term f to perform the a priori error analysis:

$$f \in \underline{W}^{1,\infty}(\bar{\Omega}),$$

and compare the solution to the HDG-P0 scheme (24) with the solution to a similar HDG scheme with exact integration. Let $(\underline{\underline{L}}_{h}^{1}, \underline{u}_{h}^{1}, \widehat{\underline{u}}_{h}^{1}, p_{h}^{1}) \in \underline{\underline{W}}_{h} \times \underline{\underline{V}}_{h} \times \underline{\underline{M}}_{h}^{0} \times W_{h}^{0}$ be the solution to the following

scheme:

(26a)
$$\sum_{K\in\mathfrak{T}_h} \left(Q_K^0(\mu^{-1}\underline{\underline{L}}_h^1 \cdot \underline{\underline{G}}_h) + Q_{\partial K}^0(\underline{\underline{G}}_h\underline{\underline{n}} \cdot \underline{\widehat{u}}_h^1) \right) = 0,$$

(26b)
$$\sum_{K\in\mathfrak{T}_h} \left(Q^0_{\partial K}(\tau_K(\underline{u}_h^1 - \underline{\widehat{u}}_h^1) \cdot \underline{v}_h) + (\beta \underline{u}_h^1, \underline{v}_h)_K \right) = \sum_{K\in\mathfrak{T}_h} (\underline{f}, \underline{v}_h)_K,$$

(26c) $\sum_{K\in\mathfrak{T}_h} Q^0_{\partial K}(\underline{\widehat{u}}_h^1 \cdot \underline{n}_K q_h) = 0,$

(26d)
$$\sum_{K\in\mathbb{T}_h} \left(Q^0_{\partial K}((\underline{\underline{L}}^1_h + p^1_h \underline{\underline{I}})\underline{n}_K \cdot \underline{\widehat{v}}_h) + Q^0_{\partial K}(\tau_K(\underline{u}^1_h - \underline{\widehat{u}}^1_h) \cdot \underline{\widehat{v}}_h) \right) = 0,$$

for all $(\underline{G}_h, \underline{v}_h, \underline{\widehat{v}}_h, q_h) \in \underline{W}_h \times \underline{V}_h \times \underline{M}_h^0 \times W_h^0$. Note that in two dimension (d = 2), the above two schemes only differ by the right hand side term as Q_K^1 is exact for quadratic polynomial integration, while in three dimensions (d = 3) the quadrature scheme (24) further introduce numerical integration errors in the left hand side volume term in (24b). We use the following lemma to link the above system (26) with the lowest order (mixed) HDG scheme with projected jumps (and exact integration) that has been analyzed in [57] for the incompressible Navier-Stokes equations. The proof procedure is similar to Lemma 3.2 and is omitted here for simplicity.

Lemma 4.1. Let $(\underline{\underline{L}}_{h}^{1}, \underline{\underline{u}}_{h}^{1}, \underline{\widehat{u}}_{h}^{1}, p_{h}^{1}) \in \underline{\underline{W}}_{h} \times \underline{\underline{W}}_{h} \times \underline{\underline{W}}_{h}^{0} \times W_{h}^{0}$ be the solution to (26), then $(\underline{\underline{L}}_{h}^{1}, \underline{\underline{u}}_{h}^{1}, \underline{\widehat{u}}_{h}^{1}, p_{h}^{1})$ satisfies

(27a)
$$\mu^{-1}(\underline{\underline{L}}_{h}^{1}, \underline{\underline{G}}_{h})_{\mathfrak{I}_{h}} - (\underline{\underline{u}}_{h}^{1}, \nabla \cdot \underline{\underline{G}}_{h})_{\mathfrak{I}_{h}} + \langle \underline{\widehat{u}}_{h}^{1}, \underline{\underline{G}}_{h}\underline{\underline{n}} \rangle_{\partial\mathfrak{I}_{h}} = 0,$$

(27b)
$$\left(\nabla \cdot (\underline{\underline{L}}_{h}^{1} + p_{h}^{1}\underline{\underline{I}}), \underline{v}_{h}\right)_{\mathfrak{T}_{h}} + \left\langle \tau_{K}\underline{\Pi}_{0}(\underline{\underline{u}}_{h}^{1} - \underline{\widehat{u}}_{h}^{1}), \underline{v}_{h}\right\rangle_{\partial\mathfrak{T}_{h}} + \beta(\underline{\underline{u}}_{h}^{1}, \underline{v}_{h})_{\mathfrak{T}_{h}} = (\underline{f}, \underline{v}_{l})_{\mathfrak{T}_{h}}$$

(27c)
$$-(\underline{u}_{h}^{1}, \nabla q_{h})_{\mathfrak{I}_{h}} + \langle \underline{\widehat{u}}_{h}^{1} \cdot \underline{n}_{K}, q_{h} \rangle_{\partial \mathfrak{I}_{h}} = 0,$$

(27d)
$$\left\langle (\underline{\underline{L}}_{h}^{1} + p_{h}^{1}\underline{\underline{I}})\underline{\underline{n}}_{K} + \tau_{K}\underline{\underline{\Pi}}_{0}(\underline{\underline{u}}_{h}^{1} - \underline{\widehat{u}}_{h}^{1}), \ \underline{\widehat{v}}_{h} \right\rangle_{\partial \mathfrak{I}_{h}} = 0,$$

for all $(\underline{\underline{G}}_h, \underline{v}_h, \widehat{\underline{v}}_h, q_h) \in \underline{\underline{W}}_h \times \underline{\underline{V}}_h \times \underline{\underline{M}}_h^0 \times W_h^0$, where $\underline{\underline{\Pi}}_0$ is the L₂-projection on to the piecewise constant vector on the mesh skeletons.

With Lemma 4.1, we adapt from [57] and get the following a priori error estimates for the HDG scheme (26) with exact integration; see [57] for more details.

Corollary 4.1. Let $(\underline{\underline{L}}, \underline{u}, p)$ be the exact solution to the model problem (23). Let $(\underline{\underline{L}}_{h}^{1}, \underline{\underline{u}}_{h}^{1}, p_{h}^{1}) \in \underline{\underline{W}}_{h} \times \underline{\underline{V}}_{h} \times \underline{\underline{M}}_{h}^{0} \times W_{h}^{0}$ be the solution to (26). Then there holds

(28a)
$$\|\mu^{-1/2}(\underline{\underline{L}}-\underline{\underline{L}}_{h}^{1})\|_{0}+\|\beta^{1/2}(\underline{\underline{u}}-\underline{\underline{u}}_{h}^{1})\|_{0}+\|\tau_{K}^{1/2}\underline{\underline{\Pi}}_{0}(\underline{\underline{u}}_{h}^{1}-\underline{\widehat{u}}_{h}^{1})\|_{0,\partial\mathfrak{T}_{h}}\lesssim h\Theta_{1},$$

(28b)
$$\|\underline{u} - \underline{u}_h^1\|_0 \lesssim \|\nabla(\underline{u} - \underline{u}_h^1)\|_0 + \|h_K^{-1/2}(\underline{u}_h^1 - \underline{\widehat{u}}_h^1)\|_{0,\partial\mathcal{T}_h} \lesssim \mu^{-1/2}h\Theta_1.$$

where

(29)
$$\Theta_1 := \mu^{-1/2} |\underline{\underline{L}}|_1 + \mu^{-1/2} |p|_1 + (\mu^{1/2} + \beta^{1/2} h) |\underline{\underline{u}}|_2$$

Moreover, with the full elliptic regularity assumed in (25), we have the optimal L_2 -convergence for \underline{u}_h^1 :

(30)
$$\|\underline{u} - \underline{u}_h^1\|_0 \lesssim h^2 (c_{reg}\Theta_2 + |\underline{u}|_2),$$

where

(31)
$$\Theta_2 := \mu^{-1/2} |\underline{\underline{L}}|_1 + \mu^{-1/2} |p|_1 + \mu^{1/2} |\underline{\underline{u}}|_2.$$

Now we are ready to present the optimal convergence results of the HDG-P0 scheme (24). We note the proof procedures are essentially the same as in Theorem 3.1 and the detailed proof is omitted here for simplicity.

Theorem 4.1. Let $(\underline{\underline{L}}, \underline{u}, p)$ be the exact solution to the model problem (23). Let $(\underline{\underline{L}}_h, \underline{u}_h, \widehat{\underline{u}}_h) \in \underline{W}_h \times \underline{W}_h \times \underline{M}_h^0 \times W_h^0$ be the solution to (24). Then there holds

(32a)
$$\|\mu^{-1/2}(\underline{\underline{L}}-\underline{\underline{L}}_{h})\|_{0} + \|\tau_{K}^{1/2}\underline{\underline{\Pi}}_{0}(\underline{\underline{u}}_{h}-\underline{\widehat{u}}_{h})\|_{0,\partial\mathcal{T}_{h}} \le h(\Theta_{1}+\Xi)$$

(32b) $\|\underline{u} - \underline{u}_h\|_0 \lesssim \|\nabla(\underline{u} - \underline{u}_h)\|_0 + \|h_K^{-1/2}(\underline{u}_h - \underline{\widehat{u}}_h)\|_{0,\partial\mathcal{T}_h} \lesssim \mu^{-1/2}h(\Theta_1 + \Xi),$

where Θ_1 is defined in (29) and

$$\Xi := \mu^{-1/2} \beta(\|\underline{u}\|_0 + \mu^{-1/2} h \Theta_1) + \mu^{-1/2} h^{d/2} \|\underline{f}\|_{1,\infty}.$$

Moreover, assuming the full elliptic regularity in (25), we have the following optimal L_2 -convergence of \underline{u}_h :

$$(32c) ||\underline{u} - \underline{u}_h||_0 \lesssim h^2 \Psi,$$

where

$$\Psi := c_{reg}(\Theta_2 + \Xi) + |\underline{u}|_2 + \frac{c_{reg}\mu^{-1/2}\beta}{\mu^{1/2} + \beta^{1/2}h} \Xi + ||\beta||_{1,\infty}\mu^{-3/2}(\Theta_1 + \Xi) + h^{d/2-1}\mu^{-1}||\underline{f} - \beta\underline{u}||_{1,\infty}$$

and Θ_2 is defined in (31).

Remark 4.1 (On pressure robustness). Corollary 4.1 and Theorem 4.1 implies the HDG velocity approximation errors depend on the regularity of the pressure, which is not pressure-robust in the sense of [41]. A source modification technique based on discrete Helmholtz decomposition was used in [7,47] for the nonconforming CR discretization of the Stokes problem ($\beta = 0$) to recover pressurerobust velocity approximations. When $\beta > 0$, a further modification of the mass term using a BDM interpolation [48] was needed to recover pressure-robustness. Due to the equivalence of the proposed HDG-P0 scheme (24) and a nonconforming CR discretization (see Theorem 4.2 below), similar modification can be used for the HDG-P0 scheme to render it pressure-robust by changing the two volume integration terms in (24b) with the following:

$$Q_{K}^{1}(\underline{f} \cdot \underline{v}_{h}) \longrightarrow Q_{K}^{1}(\underline{f} \cdot \underline{\Pi}_{h}^{BDM} \underline{v}_{h}),$$
$$Q_{K}^{1}(\beta \underline{u}_{h} \cdot \underline{v}_{h}) \longrightarrow Q_{K}^{1}(\beta \underline{\Pi}_{h}^{BDM} (\underline{\Pi}_{h}^{CR} \underline{\widehat{u}}_{h}) \cdot \underline{\Pi}_{h}^{BDM} \underline{v}_{h}),$$

where $\underline{\Pi}_{h}^{BDM}$ is the classical BDM interpolation into the space $V_{h} \cap H(\operatorname{div}; \Omega)$, and $\underline{\Pi}_{h}^{CR}$ is the interpolation from \underline{M}_{h} to \underline{V}_{h}^{CR} given in (33) below. Optimal pressure-robust velocity error estimates can be obtained for this modified HDG scheme following the work [7].

4.4. Equivalence to CR discretization. Similar to the reaction-diffusion case, a bijective interpolation operator $\underline{\Pi}_{h}^{CR} : \underline{M}_{h} \to \underline{V}_{h}^{CR}$ from the facet space \underline{M}_{h} to the CR space \underline{V}_{h}^{CR} is defined such that:

(33)
$$\underline{\Pi}_{h}^{CR}\underline{\widehat{v}}_{h}(m_{F}) = \underline{\widehat{v}}_{h}(m_{F}), \quad \forall \underline{\widehat{v}}_{h} \in \underline{M}_{h}, \ F \in \mathcal{E}_{h}.$$

Then we have the following equivalence result between the HDG-P0 scheme (24) and a (slightly modified) CR discretization for the generalized Stokes problem:

Theorem 4.2. Let $(\underline{u}_h^{CR}, p_h^{CR}) \in \underline{V}_h^{CR,0} \times W_h^0$ be the solution to the following nonconforming scheme:

$$\sum_{K\in\mathfrak{T}_{h}} \left(Q_{K}^{0}(\mu\nabla\underline{u}_{h}^{CR}\cdot\nabla\underline{v}_{h}^{CR}) + Q_{K}^{1}(\gamma_{h}\beta\underline{u}_{h}^{CR}\cdot\underline{v}_{h}^{CR}) - Q_{K}^{0}(p_{h}^{CR}\nabla\cdot\underline{v}_{h}^{CR}) \right) = \sum_{K\in\mathfrak{T}_{h}} Q_{K}^{1}(\gamma_{h}\underline{f}\cdot\underline{v}_{h}^{CR}),$$
(34b)
$$\sum_{K\in\mathfrak{T}_{h}} \left(Q_{K}^{0}(q_{h}\nabla\cdot\underline{u}_{h}^{CR}) \right) = 0,$$

for all $(\underline{v}_h^{CR}, q_h) \in \underline{V}_h^{CR,0} \times W_h^0$, where $\gamma_h := \frac{\mu}{\mu + \frac{h_K^2}{d+1}\beta}$. Then the solution $(\underline{\underline{L}}_h, \underline{u}_h, \underline{\widehat{u}}_h, p_h)$ to the HDG-P0 scheme (24) satisfies

(35a)
$$\underline{\underline{L}}_{h} = -\mu \nabla \underline{\Pi}_{h}^{CR} \underline{\widehat{u}}_{h},$$

(35b)
$$\underline{u}_h(m_K^i) = \gamma_h(m_K^i) \left(\underline{\widehat{u}}_h(m_K^i) + \frac{(h_K^i)^2}{(d+1)\mu} \underline{f}(m_K^i) \right), \quad \forall i \in \{1, \dots, d+1\}, \forall K \in \mathfrak{T}_h,$$

(35c) $\underline{\Pi}_{h}^{CR}\underline{\widehat{u}}_{h} = \underline{u}_{h}^{CR},$

$$(35d) p_h = p_h^0$$

where m_K^i is the barycenter of the *i*-th facet F^i of the element K, and $h_K^i = \frac{|K|}{|F^i|}$.

Proof. The proof procedure is the same as in Theorem 3.2 and we only sketch the main steps here. By the definition of $\underline{\Pi}_{h}^{CR}$ and integration by parts, we get from (24a), for all $\underline{G}_{h} \in \underline{W}_{h}$,

$$\begin{split} \sum_{K\in\mathfrak{T}_h} \left(Q_K^0(\mu^{-1}\underline{\underline{L}}_h \cdot \underline{\underline{G}}_h) + Q_{\partial K}^0(\underline{\underline{G}}_h \underline{\underline{n}} \cdot \underline{\widehat{u}}_h) \right) &= \sum_{K\in\mathfrak{T}_h} Q_K^0 \left((\mu^{-1}\underline{\underline{L}}_h + \nabla \underline{\Pi}_h^{CR} \underline{\widehat{u}}_h) \cdot \underline{\underline{G}}_h \right) \\ &= (\mu^{-1}\underline{\underline{L}}_h + \nabla \underline{\Pi}_h^{CR} \underline{\widehat{u}}_h, \underline{\underline{G}}_h)_{\mathfrak{T}_h} = 0, \end{split}$$

where we used the fact that Q_K^0 is exact for $\mathcal{P}^1(K)$ and Q_F^0 is exact for $\mathcal{P}^1(F)$ for all $F \in \partial K$. The identity (35a) follows thanks to $(\mu^{-1}\underline{\underline{L}}_h + \nabla \underline{\Pi}_h^{CR} \widehat{\underline{u}}_h) \in \underline{\underline{W}}_h$.

Next, for $i \in \{1, \ldots, d+1\}$, taking test function $\underline{\underline{v}}_h$ in (24b) to be supported only on an element K, whose values is 1 on m_K^i and zero on m_K^j for $j \neq i$. By the definition of $Q_{\partial K}^0$ and Q_K^1 , we get

$$\tau_K^i(\underline{u}_h(m_K^i) - \underline{\widehat{u}}_h(m_K^i))|F^i| + \frac{|K|}{d+1}\beta(m_K^i)\underline{u}_h(m_K^i) = \frac{|K|}{d+1}\underline{f}(m_K^i).$$

We immediately get the equality (35b) by solving for the value $\underline{u}_h(m_K^i)$ and using the definition of τ_K and h_K .

Finally, by the definition of $\underline{\Pi}_{h}^{CR}$, $Q_{\partial K}^{0}$ and Q_{K}^{1} , the identities (35a)-(35b), and integration by parts, we have:

$$\begin{split} Q^{0}_{\partial K}((\underline{\underline{L}}_{h}+p_{h}\underline{\underline{I}})\underline{n}_{K}\cdot\underline{\widehat{v}}_{h}) =& ((\underline{\underline{L}}_{h}+p_{h}\underline{\underline{I}}), \nabla \underline{\Pi}_{h}^{CR}\underline{\widehat{v}}_{h})_{K} \\ &= -Q^{0}_{K}(\mu\nabla \underline{\Pi}_{h}^{CR}\underline{\widehat{v}}_{h}\cdot\nabla \underline{\Pi}_{h}^{CR}\underline{\widehat{v}}_{h}) + Q^{0}_{K}(p_{h}\nabla \underline{\Pi}_{h}^{CR}\underline{\widehat{v}}_{h}) \\ Q^{0}_{\partial K}(\tau_{K}(\underline{u}_{h}-\underline{\widehat{u}}_{h})\cdot\underline{\widehat{v}}_{h}) = -Q^{1}_{K}(\gamma_{h}\beta\underline{\Pi}_{h}^{CR}\underline{\widehat{u}}_{h}\cdot\underline{\Pi}_{h}^{CR}\underline{\widehat{v}}_{h}) + Q^{1}_{K}(\gamma_{h}\underline{f}\cdot\underline{\Pi}_{h}^{CR}\underline{\widehat{v}}_{h}) \\ Q^{0}_{\partial K}(\underline{\widehat{u}}_{h}\cdot\underline{n}_{K}q_{h}) = \langle \underline{\Pi}_{h}^{CR}\underline{\widehat{u}}_{h}\cdot\underline{n}_{K},q_{h}\rangle_{\partial K} \\ = Q^{0}_{K}(q_{h}\nabla\cdot\underline{\Pi}_{h}^{CR}\underline{\widehat{u}}_{h}), \end{split}$$

where we used the fact that Q_K^0 is exact for $\mathcal{P}^0(K)$ and Q_F^0 is exact for $\mathcal{P}^1(F)$ for all $F \in \partial K$. By plugging the above identities into (24c)-(24d), we get the condensed HDG-P0 scheme:

$$(36a) \qquad \sum_{K \in \mathfrak{T}_{h}} \left(Q_{K}^{0}(\mu \nabla \underline{\Pi}_{h}^{CR} \underline{\widehat{u}}_{h} \cdot \nabla \underline{\Pi}_{h}^{CR} \underline{\widehat{v}}_{h}) + Q_{K}^{1}(\gamma_{h} \beta \underline{\Pi}_{h}^{CR} \underline{\widehat{u}}_{h} \cdot \underline{\Pi}_{h}^{CR} \underline{\widehat{v}}_{h}) \right) = \sum_{K \in \mathfrak{T}_{h}} Q_{K}^{1}(\gamma_{h} \underline{f} \cdot \underline{\Pi}_{h}^{CR} \underline{\widehat{v}}_{h}),$$

$$(36b) \qquad \qquad \sum_{K \in \mathfrak{T}_{h}} \left(Q_{K}^{0}(q_{h} \nabla \cdot \underline{\Pi}_{h}^{CR} \underline{\widehat{u}}_{h}) \right) = 0,$$

for all $(\underline{\widehat{u}}_h, q_h) \in \underline{M}_h^0 \times W_h^0$, which implies the result (35c)-(35d).

Same as in Section 3.4 for the reaction-diffusion equation, the above result demonstrates the equivalence between the condensed linear system of HDG-P0 for the generalized Stokes equations (36) and a slightly modified CR discretization (34) with numerical integration, where the modification is introduced by the scaling parameter γ_h . In practice we first locally eliminate $\underline{\underline{L}}_h$ and $\underline{\underline{u}}_h$ from the linear system of HDG-P0 (24) to arrive at the condensed system (36), and then recover these local variables after solving for $\underline{\widehat{u}}_h$ and p_h from (36).

Remark 4.2 (On multigrid algorithm for (36)). The saddle-point structure (36) creates extra difficulty in design robust multigrid solvers for the system. In the literature, there are three approach to construct a convergent multigrid algorithm for the nonconforming scheme (34), which is equivalent to the condensed system (36). The first approach [10, 61, 63] explores the fact that the CR discretization produces a cell-wise divergence free velocity approximation

$$\underline{u}_h^{CR} \in \underline{Z}_h^{CR,0} := \{ \underline{v}_h \in \underline{V}_h^{CR,0} : \ \nabla \cdot \underline{v}_h |_K = 0, \forall K \in \mathfrak{T}_h \}$$

and applies multigrid algorithms for the positive definite system on the divergence-free kernel space $\underline{Z}_{h}^{CR,0}$. This approach is restricted to two dimensions only, which is closely related to multigrid for the nonconforming Morley scheme for the Biharmonic equation [9]. Its extension to three dimensions is highly nontrivial due to the need of constructing (highly complex) intergrid transfer operators between these divergence-free subspaces. The second approach proposed by Brenner [12, 13] directly works with the saddle point system (with a penalty term), which, however, cannot be applied to the positive definite Schur complement subsystem. The third approach proposed by Schöberl [58,59] also works with a penalty formulation of the saddle point system, where a multigrid theory was applied to the positive definite subsystem for the velocity approximation. The key ingredients in [58, 59] are (i) a robust intergrid transfer operator that transfer coarse-grid divergence-free functions to fine-grid (nearly) divergence-free functions, and (ii) a robust block-smoother capturing the divergence free basis functions. This approach is attractive in three dimensions as the intergrid transfer operator does not need to directly work with the divergence-free kernel space, and is much easier to realize in practice than the first approach. Schöberl's approach was originally introduced for the P^2/P^0 discretization on triangles, it has been applied to other finite element schemes in two- and threedimensions by other researchers; see, e.g., [33, 34, 39, 42, 44]. In the next subsection, we follow the last approach to provide a robust multigrid algorithm for the system (36) in combination with an augmented Lagrangian Uzawa iteration method [36, 64].

4.5. Multigrid-based augmented Lagrangian Uzawa iteration. We use the same notations for the hierarchical meshes and finite element spaces as in Section 3.5. With slight abuse of notations, we define the following L_2 -like inner product on the vector facet space \underline{M}_l :

$$(\underline{\widehat{u}}_l, \ \underline{\widehat{v}}_l)_{0,l} := \sum_{K \in \mathfrak{I}_l} Q_K^1(\underline{\Pi}_l^{CR} \underline{\widehat{u}}_l, \ \underline{\Pi}_l^{CR} \underline{\widehat{v}}_l) = \sum_{K \in \mathfrak{I}_l} \sum_{i=1}^{d+1} \frac{|K|}{d+1} \underline{\widehat{u}}_l(m_K^i) \ \underline{\widehat{v}}_l(m_K^i),$$

with the induced norm $\|\cdot\|_{0,l}$, where $\underline{\Pi}_l^{CR}: \underline{M}_l \to \underline{V}_l^{CR}$ is the interpolation operator (33) on *l*-th mesh level. The pressure space W_l is equipped with the standard L_2 -norm, which we denote as

$$[p_l, q_l]_{0,l} := \sum_{K \in \mathfrak{I}_l} Q_K^0(p_l q_l) \quad \forall p_l, q_l \in W_l.$$

We define the following linear operators $\underline{A}_l : \underline{M}_l^0 \to \underline{M}_l^0$, and $\underline{B}_l : \underline{M}_l^0 \to W_h$

where $\underline{a}_l, \underline{b}_l$ are the following bilinear forms on the *l*-th mesh level:

$$\begin{split} \underline{a}_{l}(\underline{\widehat{u}}_{l},\underline{\widehat{v}}_{l}) &:= \sum_{K\in\mathfrak{T}_{l}} \left(Q_{K}^{0}(\mu\nabla\underline{\Pi}_{l}^{CR}\underline{\widehat{u}}_{l}\cdot\nabla\underline{\Pi}_{l}^{CR}\underline{\widehat{v}}_{l}) + Q_{K}^{1}(\beta_{l}\underline{\Pi}_{l}^{CR}\underline{\widehat{u}}_{l}\cdot\underline{\Pi}_{l}^{CR}\underline{\widehat{v}}_{l}) \right), \quad \forall \underline{\widehat{u}}_{l}, \underline{\widehat{v}}_{l} \in \underline{M}_{l}^{0} \\ \underline{b}_{l}(\underline{\widehat{u}}_{l},q_{l}) &:= \sum_{K\in\mathfrak{T}_{l}} Q_{K}^{0}(q_{l}\nabla\cdot\underline{\Pi}_{l}^{CR}\underline{\widehat{u}}_{l}), \quad \forall \underline{\widehat{u}}_{l} \in \underline{M}_{l}^{0}, q_{l} \in W_{l}, \end{split}$$

with $\beta_l(m_K^i) := \gamma_l(m_K^i)\beta(m_K^i)$ for all $K \in \mathcal{T}_l$. Further denoting $\underline{B}_l^* : W_l \to \underline{M}_l^0$ as the transpose of \underline{B}_l with respect to the L_2 -inner products:

$$(\underline{B}_l^* p_l, \underline{\widehat{v}}_l)_{0,l} := [p_l, \underline{B}_l \underline{\widehat{v}}_l]_{0,l}, \quad \forall p_l \in W_l, \underline{\widehat{u}}_l \in \underline{M}_l^0,$$

and $\underline{f}_l \in \underline{M}_l^0$ such that

$$(\underline{f}_l, \ \underline{\widehat{v}}_l)_{0,l} := \sum_{K \in \mathcal{T}_l} Q_K^1(\gamma_l \underline{f} \cdot \underline{\Pi}_l^{CR} \underline{\widehat{v}}_l), \quad \forall \underline{\widehat{v}}_l \in \underline{M}_l^0.$$

Then the operator form of the system (36) is to find $(\underline{\hat{u}}_J, p_J) \in \underline{M}_J^0 \times W_J^0$ satisfying:

(37a)
$$\underline{A}_{J}\underline{\widehat{u}}_{J} + \underline{B}_{J}^{*}p_{J} = \underline{f}_{J}.$$

$$(37b) \underline{B}_J \underline{\widehat{u}}_J = 0.$$

Similar to [39,45], we apply the augmented Lagrangian Uzawa iteration method [36,64] to the above saddle-point system (37), which solves the following (equivalent) augmented Lagrangian formulation of (37) iteratively using the Uzawa method

(38a)

$$(\underline{\underline{A}_{J}} + \epsilon^{-1} \underline{\underline{B}_{J}^{*}} \underline{\underline{B}_{J}}) \underline{\widehat{u}}_{J} + \underline{\underline{B}_{J}^{*}} p_{J} = \underline{\underline{f}}_{J},$$
(38b)

$$\underline{\underline{B}_{J}} \underline{\widehat{u}}_{J} = 0.$$

The Uzawa method for (38) with damping parameter $\epsilon^{-1} \gg 1$ reads as follows: Start with $p_J^0 = 0$, for $k = 1, 2, \cdots$, find $(\underline{\hat{u}}_J^k, p_J^k) \in \underline{M}_J^0 \times W_J^0$ such that

(39a)
$$\underline{A}_{J}^{\epsilon} \, \underline{\widehat{u}}_{J}^{k} = \underline{f}_{J} - \underline{B}_{J}^{*} p_{J}^{k-1},$$

(39b)
$$p_J^k = p_J^{k-1} - \epsilon^{-1} \underline{B}_J \widehat{\underline{u}}_J^k.$$

Here the singularly perturbed operator $\underline{A}_{J}^{\epsilon}$ is associated with the bilinear form

$$\underline{a}_{l}^{\epsilon}(\underline{\widehat{u}}_{l},\ \underline{\widehat{v}}_{l}) := \underline{a}_{l}(\underline{\widehat{u}}_{l},\ \underline{\widehat{v}}_{l}) + \sum_{K\in\overline{\mathbb{T}}_{l}} Q_{K}^{0}(\epsilon^{-1}\nabla\cdot\underline{\Pi}_{l}^{CR}\underline{\widehat{u}}_{l}\ \nabla\cdot\underline{\Pi}_{l}^{CR}\underline{\widehat{v}}_{l})$$

We quote a convergence result from [45, Lemma 2.1] for the above Uzawa method (39).

Lemma 4.2 (Lemma 2.1 of [45]). Let $(\hat{\underline{u}}_J, p_J) \in \underline{M}_J^0 \times W_J^0$ be the solution of (37), and let $(\underline{\widehat{u}}_J^k, p_J^k)$ be the k-th Uzawa iteration solution to (39). Then the following estimate holds:

$$\|\underline{\widehat{u}}_{J}^{k} - \underline{\widehat{u}}_{J}\|_{A_{J}} \lesssim \sqrt{\epsilon} \|p_{J}^{k} - p_{J}\|_{0} \lesssim \sqrt{\epsilon} \left(\frac{\epsilon}{\epsilon + \mu_{0}}\right)^{k} \|p_{J}\|_{0}$$

where μ_0 is the minimal eigenvalue of the Schur complement $S_J = \underline{B}_J \underline{A}_J^{-1} \underline{B}_J^*$, which is independent of the mesh size.

Remark 4.3 (On practical choice of ϵ). The first step Uzawa iteration solution $(\widehat{\underline{u}}_J^1, p_J^1)$ is simply the penalty method applied to (37) where a small mass term $[\epsilon p_l, q_l]_{0,l}$ is subtracted from the continuity equation (37b). The above convergence result indicates to take $0 < \epsilon \ll 1$ for faster convergence in terms of Uzawa iteration counts. However, taking ϵ extremely small will leads to round-off issues as the non-zero matrix entries in \underline{A}_J is of $\mathcal{O}(1)$ while that of $\epsilon^{-1}\underline{B}_J^*\underline{B}_J$ is of $\mathcal{O}(\epsilon^{-1})$. In our numerical experiments, the machine precision is 10^{-16} , and we use $\epsilon = 10^{-8}$ and perform one Uzawa iteration.

Since the pressure space W_J is a discontinuous piecewise constant space, there is no equation solve needed for (39b). Hence the major computational cost of a Uzawa iteration is in solving velocity from (39a), for which we use a multigrid following [58,59]. As mentioned in Remark 4.2, two key ingredients of a robust multigrid algorithm for the system (39a) are a robust intergrid transfer operator and a robust block smoother.

It turns out that a vectorial version of the averaging intergrid transfer operator, denoted as \underline{I}_{l-1}^{l} , used in (21) is not robust for $\epsilon \ll 1$. Here we stabilize this averaging operator with a local correction using discrete harmonic extensions [58], which takes care of the coarse-grid divergence. Denoting $M_{l,T}^{0}$ as the local subspace of M_{l}^{0} whose DOFs vanishes on the (l-1)-th level mesh skeleton \mathcal{E}_{l-1} , the integer grid transfer operator $\underline{\mathcal{I}}_{l-1}^{l}: \underline{M}_{l-1}^{0} \to \underline{M}_{l}^{0}$ is defined as follows:

(40)
$$\underline{\mathcal{I}}_{l-1}^{l} := (id - \underline{P}_{\mathcal{A}_{l}}^{T}) \underline{I}_{l-1}^{l},$$

where id is the identity operator and the local projection $\underline{P}_{\underline{A}_{l}^{\epsilon}}^{T}: \underline{M}_{l}^{0} \to \underline{M}_{l,T}^{0}$ satisfies

(41)
$$\underline{a}_{l}^{\epsilon}(\underline{P}_{\mathcal{A}_{l}^{\epsilon}}^{T}\widehat{\underline{u}}_{l},\ \underline{\widehat{v}}_{l}^{T}) = \underline{a}_{l}^{\epsilon}(\underline{\widehat{u}}_{l},\ \underline{\widehat{v}}_{l}^{T}), \quad \forall \underline{\widehat{u}}_{l} \in \underline{M}_{l}^{0},\ \underline{\widehat{v}}_{l}^{T} \in \underline{M}_{l,T}^{0},$$

which can be solved element-by-element on the coarse mesh \mathcal{T}_{l-1} .

A robust smoother for (39a) needs to take care of the discretely divergence-free kernel space. Here the classical block smoothers for H(div)-elliptic problems from Arnold, Falk and Winther are used [2]. In particular, we use vertex-patch based damped block Jacobi or block Gauss-Seidel smoother, which is of additive Schwarz type ¹. For completeness, we formulate the vertex-patch damped block Jacobi smoother below. Denoting \mathcal{V}_l as the set of vertices of the triangulation \mathcal{T}_l . We define the subset of facets $\mathcal{E}_{l,v}$ meeting at the vertex $v \in \mathcal{V}_l$ as

$$\mathcal{E}_{l,v} := \bigcup_{F \in \mathcal{E}_l, \ v \in F} F,$$

and decompose the finite element space \underline{M}_{l}^{0} into overlapping subspaces with support on $\mathcal{E}_{l,v}$:

$$\underline{M}_{l}^{0} = \sum_{v \in \mathcal{V}_{l}} \underline{M}_{l,v}^{0} := \sum_{v \in \mathcal{V}_{l}} \{ \widehat{\underline{v}}_{l} \in \underline{M}_{l}^{0} : \text{ supp } \widehat{\underline{v}}_{l} \subset \mathcal{E}_{l,v} \},$$

Further defining $\underline{P}_{\underline{A}_{l}^{\epsilon}}^{v}: \underline{M}_{l}^{0} \to \underline{M}_{l,v}^{0}$ as the local projection onto the subspace $\underline{M}_{l}^{0,v}$ with respect to the bilinear form a_{l}^{ϵ} such that:

$$\underline{a}_{l}^{\epsilon}(\underline{P}_{\underline{A}_{l}}^{v}\underline{\widehat{u}}_{l},\ \underline{\widehat{v}}_{l,i}) = \underline{a}_{l}^{\epsilon}(\underline{\widehat{u}}_{l},\ \underline{\widehat{v}}_{l,v}), \quad \forall \underline{\widehat{u}}_{l} \in \underline{M}_{l}^{0},\ \underline{\widehat{v}}_{l,v} \in \underline{M}_{l,v}^{0},\ v \in \mathcal{V}_{l},$$

the damped block Jacobi smoother is then given as:

(42)
$$\underline{R}_l := \varsigma \sum_{v \in \mathcal{V}_l} \underline{P}_{\underline{A}_l^{\epsilon}}^v (\underline{A}_l^{\epsilon})^{-1}.$$

where ς is the damping parameter that is small enough (independent of ϵ) to ensure the operator $(id - \underline{R}_l \underline{A}_l^{\epsilon})$ is a positive definite contraction.

¹Edge-patch based block smoother can also be used in three dimensions [2] to reduce memory consumption.

With these two ingredients ready, we are ready to present the W-cycle and variable V-cycle multigrid algorithms for the linear system $\underline{A}_{l}^{\epsilon}\underline{u}_{l} = \underline{g}_{l} \in \underline{M}_{l}^{0}$ as below:

Algorithm 2 The multigrid algorithm for $\underline{A}_{l}^{\epsilon} \widehat{\underline{u}}_{l} = g_{l}$.

The *l*-th level multigrid algorithm produces $MG_{\underline{A}_{l}^{\epsilon}}(l, \underline{g}_{l}, \underline{\widehat{u}}_{l}^{0}, m(l), q)$ as an approximation solution for $\underline{A}_{l}^{\epsilon}\underline{\widehat{u}}_{l} = \underline{g}_{l}$ with initial guess $\underline{\widehat{u}}_{l}^{0}$, where m(l) denotes the number of pre-smoothing and postsmoothing steps on the *l*-th mesh level, and $q \in \{1, 2\}$. Here q = 1 corresponding to the V-cycle algorithm, and q = 2 corresponding to the W-cycle algorithm in which constant smoothing steps $m(1) = \cdots = m(l) = m$ is used.

if
$$l = 1$$
 then

$$MG_{\underline{A}_{l}^{\epsilon}}(l,\underline{g}_{l},\underline{\widehat{u}}_{l},m(l),q) = (\underline{A}_{l}^{\epsilon})^{-1}\underline{g}_{l}.$$

else

Perform the following three steps:

(1) *Pre-smoothing.* For j = 1, ..., m(l), compute $\underline{\widehat{u}}_l^j$ by

$$\underline{\widehat{u}}_{l}^{j} = \underline{\widehat{u}}_{l}^{j-1} + \underline{R}_{l}(\underline{g}_{l} - \underline{A}_{l}^{\epsilon}\underline{\widehat{u}}_{l}^{j-1}).$$

(2) Coarse grid correction. Let $\delta \underline{u}_{l-1}^0 = \underline{0}$ and $\hat{\underline{r}}_{l-1} = \underline{\mathcal{I}}_l^{l-1} (\underline{g}_l - \underline{A}_l^{\epsilon} \underline{\widehat{u}}_l^{m(l)})$. For $k = 1, \ldots, q$, compute $\delta \underline{u}_{l-1}^k$ by

$$\delta \underline{u}_{l-1}^k = MG_{\underline{A}_{l-1}^{\epsilon}}(l-1, \underline{\widehat{r}}_{l-1}, \delta \underline{u}_{l-1}^{k-1}, m(l-1)).$$

Then we get $\underline{\widehat{u}}_{l}^{m(l)+1} = \underline{\widehat{u}}_{l}^{m(l)} + \underline{\mathcal{I}}_{l-1}^{l} \delta \underline{u}_{l-1}^{q}$, where $\underline{\mathcal{I}}_{l}^{l-1} : \underline{M}_{l}^{0} \to \underline{M}_{l-1}^{0}$ is the restriction operator satisfying

$$(\underline{\mathcal{I}}_{l}^{l-1}\underline{\widehat{u}}_{l}, \ \underline{\widehat{v}}_{l-1})_{0,l-1} = (\underline{\widehat{u}}_{l}, \ \underline{\mathcal{I}}_{l-1}^{l}\underline{\widehat{v}}_{l}^{T})_{0,l}, \quad \forall \underline{\widehat{u}}_{l} \in \underline{M}_{l}^{0}, \ \underline{\widehat{v}}_{l-1} \in \underline{M}_{l-1}^{0}.$$

(3) Post-smoothing. For $j = m(l) + 2, \ldots, 2m(l) + 1$, compute $\underline{\widehat{u}}_{l}^{j}$ by

$$\underline{\widehat{u}}_{l}^{j} = \underline{\widehat{u}}_{l}^{j-1} + \underline{R}_{l}^{T}(\underline{g}_{l} - \underline{A}_{l}^{\epsilon}\underline{\widehat{u}}_{l}^{j-1}),$$

where \underline{R}_l^T is the transpose of \underline{R}_l with respect to the inner product $(\cdot, \cdot)_{0,l}$. We then define $MG_{\underline{A}_l}(l, \underline{g}_l, \underline{\widehat{u}}_l^0, m(l), q) = \underline{\widehat{u}}_l^{2m(l)+1}$.

The analysis of the above multigrid algorithm follows directly from Schöberl's work [58,59], which is based on classical multigrid theories [5,6,38], and boils down to the verification of three properties of the underlying operators. To perform the analysis, we denote the following parameter-dependent L_2 -like norm $\|\cdot\|_{\epsilon,l}$ on \underline{M}_l^0 :

$$\|\underline{\widehat{u}}_l\|_{\epsilon,l}^2 := \|\underline{\widehat{u}}_l\|_{0,l}^2 + \epsilon^{-1}h_l^2 \|\nabla \cdot \underline{\Pi}_l^{CR}\underline{\widehat{u}}_l\|_0^2 + \epsilon^{-2}h_l^2 \|\Pi_{l-1}^W (\nabla \cdot \underline{\Pi}_l^{CR}\underline{\widehat{u}}_l)\|_0^2,$$

where Π_{l-1}^W is the L_2 -projection onto the piecewise constant space W_{l-1} on the (l-1)-th level mesh. We define $\|\cdot\|_{\underline{A}_l^{\epsilon}}$ as the norm induced by the SPD operator $\underline{A}_l^{\epsilon}$, i.e. $\|\cdot\|_{\underline{A}_l^{\epsilon}} := \sqrt{(\underline{A}_l^{\epsilon} \cdot, \cdot)}$, and denote $\underline{P}_{\mathcal{A}_l^{\epsilon}}^{l-1} : \underline{M}_l^0 \to \underline{M}_{l-1}^0$ as the transpose of $\underline{\mathcal{I}}_{l-1}^l$ with respect to the bilinear form $\underline{a}_l^{\epsilon}$ such that:

$$\underline{a}_{l-1}^{\epsilon}(\underline{P}_{\mathcal{A}_{l}^{\ell}}^{l-1}\widehat{\underline{\upsilon}}_{l},\ \underline{\widehat{\upsilon}}_{l-1}) = \underline{a}_{l}^{\epsilon}(\underline{\widehat{\upsilon}}_{l},\ \underline{\mathcal{I}}_{l-1}^{l}\underline{\widehat{\upsilon}}_{l-1}), \quad \forall \underline{\widehat{u}}_{l} \in \underline{M}_{l}^{0},\ \underline{\widehat{\upsilon}}_{l-1} \in \underline{M}_{l-1}^{0}$$

We quote the abstract multigrid convergence result from [59, Theorem 3.7].

Theorem 4.3 (Theorem 3.7 of [59]). Let the multigrid procedure be as defined in Algorithm 2. Assume there hold the following properties:

- (A0) Scaling property. The spectrum of $id - \underline{R}_l \underline{A}_l^{\epsilon}$ is in the interval (0, 1).

- (A1) Approximation property. There exists a positive constant C independent of mesh size and the parameter ϵ such that:

$$\left\| \left(id - \underline{\mathcal{I}}_{l-1}^{l} \underline{P}_{\mathcal{A}_{l}^{\epsilon}}^{l-1} \right) \underline{\widehat{u}}_{l} \right\|_{\epsilon,l} \leq Ch_{l} \|\underline{\widehat{u}}_{l}\|_{\underline{A}_{l}^{\epsilon}}, \quad \forall \underline{\widehat{u}}_{l} \in \underline{M}_{l}^{0}.$$

- (A2) Smoothing property. There exists a positive constant C independent of mesh size h_l and the parameter ϵ such that:

$$\left\| (id - \underline{R}_l \underline{A}_l^{\epsilon})^{m(l)} \underline{\widehat{u}}_l \right\|_{\underline{A}_l^{\epsilon}} \le Cm(l)^{-1/4} h_l^{-1} \| \underline{\widehat{u}}_l \|_{\epsilon,l}, \quad \forall \underline{\widehat{u}}_l \in \underline{M}_l^0.$$

Then the following multigrid methods lead to optimal solvers:

• The W-cycle multigrid algorithm with sufficiently many smoothing steps leads to a convergent method. That is, there exists positive constants m_* and C independent of mesh size h_l and parameter ϵ , such that with q = 2 and $m(1) = \cdots = m(l) = m$ in Algorithm 2 we have:

$$\|\underline{\mathbb{E}}_{l,m}\widehat{\underline{v}}_{l}\|_{\underline{A}_{l}^{\epsilon}} \leq Cm^{-1/4} \|\underline{v}_{l}\|_{\underline{A}_{l}^{\epsilon}}, \quad \forall \widehat{\underline{v}}_{l} \in \underline{M}_{l}^{0}, \ l \geq 1, \ m \geq m_{*}.$$

where $\underline{\mathbb{E}}_{l,m}: \underline{M}_l^0 \to \underline{M}_l^0$ is the operator relating the initial error and the final error of the multigrid W-cycle algorithm, i.e.,

$$\underline{\mathbb{E}}_{l,m}(\underline{\widehat{u}}_l - \underline{\widehat{u}}_l^0) := \underline{\widehat{u}}_l - MG_{\underline{A}_l^{\epsilon}}(l, \underline{g}_l, \underline{\widehat{u}}_l^0, m, 2).$$

• The variable V-cycle algorithm leads to a robust preconditioner. That is, with q = 1 and $\beta_0 m(l) \le m(l-1) \le \beta_1 m(l)$ in Algorithm 2 ($1 < \beta_0 < \beta_1$), there exists positive constant C independent of mesh size h_l and parameter ϵ such that

$$\kappa(\underline{\mathbb{B}}_{l,m(l)}\underline{A}_{l}^{\epsilon}) \le 1 + Cm(l)^{-1/4},$$

where κ is the condition number, and $\mathbb{B}_{l,m(l)} : \underline{M}_{l}^{0} \to \underline{M}_{l}^{0}$ is the preconditioning operator relating the residual to the correction of the variable V-cycle algorithm with a zero initial guess, *i.e.*,

$$\underline{\mathbb{B}}_{l,m(l)}\underline{\widehat{v}}_{l} := MG_{\underline{A}_{l}^{\epsilon}}(l,\underline{\widehat{v}}_{l},0,m(l),1), \quad \forall \underline{\widehat{v}}_{l} \in \underline{M}_{l}^{0}.$$

Remark 4.4 (Verifications of the Assumptions in Theorem 4.3). Assumption (A0) is satisfied by taking the damping parameter ς sufficiently small, which only depends on the (bounded) number of overlapping blocks [2]. Note that if a block Gauss-Seidel smoother is used, there is no need to add damping.

We note that the approximation property (A1), the smoothing property (A2), and thus our proposed multigrid method for the HDG-P0 scheme for the generalized Stokes equations require full elliptic regularity assumed in (25). The verification of the approximation property (A1) essentially follows from [59, Section 4.4] (see also [58, Section 5]), which establishes a stable decomposition result for the coarse grid operator $id - \underline{\mathfrak{I}}_{l-1}^l \underline{P}_{\mathcal{A}_l^c}^{l-1}$, where the analysis was performed on an equivalent mixed formulation. Here a key step in the proof is to show the averaging operator $\underline{\mathfrak{I}}_{l-1}^l$ preserves the divergence on the coarse-grid:

$$\int_{K} \nabla \cdot \underline{\Pi}_{l-1}^{CR} \underline{\widehat{\nu}}_{l-1} d\mathbf{x} = \int_{\partial K} \underline{\widehat{\nu}}_{l-1} \cdot \underline{n}_{K} d\mathbf{s} = \int_{\partial K} \underline{I}_{l-1}^{l} \underline{\widehat{\nu}}_{l-1} \cdot \underline{n}_{K} d\mathbf{s}$$
$$= \sum_{j=1}^{s} \int_{\partial K^{j}} \underline{I}_{l-1}^{l} \underline{\widehat{\nu}}_{l-1} \cdot \underline{n}_{K^{j}} d\mathbf{s} = \sum_{j=1}^{s} \int_{K^{j}} \nabla \cdot \underline{\Pi}_{l}^{CR} \underline{I}_{l-1}^{l} \underline{\widehat{\nu}}_{l-1} d\mathbf{x},$$

for all $K \in \mathfrak{T}_{l-1}$, where the elements K^j are children of K such that $\overline{K} = \bigcup_{j=1}^s \overline{K}^j$. Hence, the coarse-grid divergence correction only need to be locally performed on the bubble spaces $M_{l,T}^0$ in (41).

The verification of the smoothing property (A2) follows from [58, Section 6], where a key step is to establish the following bound of the interpolation norm (Lemma 7 in [58])

(43)
$$\|\underline{\widehat{u}}_{l,1}\|_{[\underline{D}_{l}^{\epsilon},\underline{A}_{l}^{\epsilon}]} \lesssim \|\underline{\widehat{u}}_{l,1}\|_{\epsilon,l}$$

where $\underline{\widehat{u}}_{l,1} \in \underline{Z}_l^0 := \{ \underline{\widehat{v}}_l \in \underline{M}_l^0 : \nabla \cdot \underline{\Pi}_l^{CR} \underline{\widehat{v}}_l |_K = 0, \forall K \in \mathfrak{T}_l \}$ is a discretely divergence-free function, $\| \cdot \|_{\underline{D}_l^c}$ is the additive Schwarz norm expressed by

$$\|\underline{\widehat{u}}_l\|_{\underline{D}_l^{\epsilon}}^2 := \inf_{u = \sum_v u_{l,v}, u_{l,v} \in \underline{M}_{l,v}} \sum_{v \in \mathcal{V}_l} \|u_{l,v}\|_{\underline{A}_l^{\epsilon}}^2$$

and $\|\cdot\|_{[\underline{D}_{l}^{\epsilon},\underline{A}_{l}^{\epsilon}]}$ is the interpolation norm between $\|\cdot\|_{\underline{D}_{l}^{\epsilon}}$ and $\|\cdot\|_{\underline{A}_{l}^{\epsilon}}$. The proof of (43) relies on the explicit characterization of discretely divergence-free functions in \underline{Z}_{l}^{0} using the nonconforming Stokes complex [17, 40], which can be expressed as the discrete curl of the Morley finite element [51] when d = 2, and the discrete curl of the H (grad curl)-nonconforming finite element [40, 67] when d = 3. Using such explicit characterization, one can prove

$$\|\underline{\widehat{u}}_{l,1}\|_{[\underline{D}_{l}^{\epsilon},\underline{A}_{l}^{\epsilon}]} \lesssim \|\underline{\widehat{u}}_{l,1}\|_{\underline{D}_{l}^{\epsilon}} \lesssim \|\underline{\widehat{u}}_{l,1}\|_{\epsilon,l},$$

see similar derivation in [39, Lemma 9].

5. Numerical experiments

In this section, we present numerical experiments to verify the optimal convergence rates of the HDG-P0 schemes and the optimality of the multigrid algorithms. We tested the proposed multigrid algorithms both as the iteration solvers and as the preconditioners for the preconditioned conjugate gradient (PCG) method to solve the condensed systems (20) and (39a), with a relative tolerance of 10^{-8} used as the stopping criterion. The bisection algorithm is used for (local) mesh refinements. All results are obtained by using the NGSolve software [60]. Source code is available at https://github.com/WZKuang/MG4HDG-P0.git.

5.1. Reaction-diffusion equation.

5.1.1. Manufactured solution. We first verify the optimal convergence rates of the HDG-P0 scheme (4) for the reaction-diffusion equation with known solution. We set the domain as a unit square/cube $\Omega = [0,1]^d$ with homogeneous Dirichlet boundary conditions on all sides. We let the coefficients $\alpha = \beta = 1 + \frac{1}{2}sin(x)sin(y)$ when d = 2, and $\alpha = \beta = 1 + \frac{1}{2}sin(x)sin(y)sin(z)$ when d = 3. The exact solution is set as:

$$u = \begin{cases} (x - x^2)(y - y^2), & \text{when } d = 2, \\ (x - x^2)(y - y^2)(z - z^2), & \text{when } d = 3. \end{cases}$$

Table 1 reports the estimated order of convergence (EOC) of the L_2 norms $||u_h - u||_0$ and $||\underline{\sigma}_h - \underline{\sigma}||_0$ of the HDG-P0 scheme (4), and optimal convergence rates are obtained as expected.

Standard V-cycle multigrid in Algorithm 1 is tested both as the iteration solver and as the preconditioner for the PCG algorithm for the the condensed HDG-P0 scheme (17). The coarsest mesh is a triangulation of Ω with the maximum element diameter less than 1/4 in both twodimensional and three-dimensional cases, followed by uniform refinements. The iteration counts of the multigrid iteration and the PCG method are reported respectively in Table 2 and Table 3 with different smoothers and smoothing steps in the multigrid algorithms, where we denote P-JAC as the damped point Jacobi smoother with damping parameter set as 0.5, and P-GS as the point Gauss-Seidel smoother. For the multigrid iteration solver, we find that the standard V-cycle fails when the smoothing steps are not large enough. The needed smoothing steps to make the multigrid iteration courts and condition numbers are bounded independent of the mesh size in two dimensions for all cases. There is a very mild iteration count growth in three

Level		<i>d</i> =	= 2			<i>d</i> =	= 3	
Lever	$ u_h - u _0$	EOC	$\ \underline{\sigma}_h - \underline{\sigma}\ _0$	EOC	$ u_h - u _0$	EOC	$\ \underline{\sigma}_h - \underline{\sigma}\ _0$	EOC
1	1.17e - 1	\	$8.29e{-1}$	\	1.67e - 2	/	$1.72e{-1}$	\
2	2.96e - 2	1.98	$4.22e{-1}$	0.97	4.25e - 3	1.97	$9.22e{-2}$	0.90
3	7.44e - 3	1.99	$2.12e{-1}$	0.99	1.07e - 3	1.99	4.68e - 2	0.98
4	1.86e - 3	2.00	1.06e - 1	1.00	2.66e - 4	2.00	$2.35e{-2}$	1.00
5	4.66e - 4	2.00	5.31e - 2	1.00	6.64e - 5	2.00	$1.17e{-2}$	1.00

dimensions when we only performing one or two smoothing steps, where the situation is further improved when we take 4 smoothing steps.

TABLE 1. Estimated convergence rates of the HDG-P0 scheme in Example 5.1.1.

			d =	= 2			
	Parameters		P-JAC			P-GS	
	1 arameters	m = 1	m = 2	m = 4	m = 1	m = 2	m = 4
J	Facet DOFs			Iteratio	n Count		
2	2.20e2	43	23	13	20	10	7
3	8.48e2	97	25	14	22	12	8
4	3.33e3	N/A	29	16	25	15	9
5	1.32e4	N/A	33	17	29	17	10
6	5.25e4	N/A	37	18	34	19	11
7	2.09e5	N/A	42	18	43	21	11
8	8.37e5	N/A	50	19	56	23	12
			d =	= 3			
	Parameters		P-JAC			P-GS	
	1 arameters	m = 1	m = 4	m = 8	m = 1	m = 4	m = 8
J	Facet DOFs			Iteration	n Count		
2	3.45e3	160	21	13	39	9	6
3	1.05e4	N/A	30	17	63	11	7
4	3.02e4	N/A	62	21	N/A	13	8
5	8.42e4	N/A	80	23	N/A	15	9
6	2.26e5	N/A	N/A	36	N/A	22	10
7	6.01e5	N/A	N/A	48	N/A	30	11
8	1.54e6	N/A	N/A	62	N/A	33	11

TABLE 2. Iteration counts of V-cycle multigrid iteration solver with different smoothers and smoothing steps in Example 5.1.1.

5.1.2. Non-convex domain and jump diffusion coefficients on the coarsest mesh. In this example, we consider the reaction-diffusion equation with jump diffusion coefficients on the coarsest mesh in a non-convex domain. When d = 2, we denote Ω_1^{2D} as the domain formed by connecting points (0.5, 0.15), (0.65, 0.3), (0.5, 0.45), and (0.35, 0.3) in order. We then define $\Omega_2^{2D} := ([0, 1] \times [0, 0.6]) \setminus \Omega_1^{2D}$, and $\Omega_3^{2D} := [0.2, 0.8] \times [0.6, 0.8]$. The domain Ω consists of these three subdomains, i.e. $\Omega = \Omega_1^{2D} \cup \Omega_2^{2D} \cup \Omega_3^{2D}$ as illustrated in the left panel of Fig. 1. When d = 3, $\Omega_1^{3D} := \Omega_1^{2D} \times [0.225, 0.375]$, $\Omega_2^{3D} := \Omega_2^{2D} \times [0, 0.6]$, $\Omega_3^{3D} := \Omega_3^{2D} \times [0.2, 0.4]$, and $\Omega = \Omega_1^{3D} \cup \Omega_2^{3D} \cup \Omega_3^{3D}$. The diffusion coefficient α differs in different subdomains, which is set as 10 in $\Omega_1^{2D} / \Omega_1^{3D}$, 1 in $\Omega_2^{2D} / \Omega_2^{3D}$, and 1000 in $\Omega_3^{2D} / \Omega_3^{3D}$. The source term f = 1 in the center subdomain $\Omega_1^{2D} / \Omega_1^{3D}$, and f = 0 elsewhere. We

						d = 2								
-	Parameters			P-J	AC					P-0	GS			
-	r arameters	<i>m</i> =	= 1	<i>m</i> =	= 2	<i>m</i> =	= 4	<i>m</i> =	= 1	<i>m</i> =	= 2	<i>m</i> =	= 4	
J	Facet DOFs	# It	κ											
2	2.20e2	19	4.9	13	2.6	9	1.5	12	2.2	8	1.3	6	1.1	
3	8.48e2	22	7.1	14	3.4	10	1.8	13	2.8	9	1.5	6	1.1	
4	3.33e3	23	8.0	15	3.8	11	2.1	14	3.2	9	1.7	7	1.2	
5	1.32e4	25	11	16	4.7	11	2.3	14	3.5	10	1.8	7	1.2	
6	5.25e4	26	12	16	4.9	11	2.3	15	3.7	10	1.9	7	1.3	
7	2.09e5	26	12	16	5.1	11	2.4	15	4.0	10	2.0	7	1.3	
8	8.37e5	26	12	16	5.1	11	2.5	15	4.1	10	2.0	7	1.3	
						d = 3								
	Parameters			P-JA	AC					P-GS				
	rarameters	<i>m</i> =	= 1	<i>m</i> =	= 2	<i>m</i> =	= 4	<i>m</i> =	= 1	<i>m</i> =	= 2	<i>m</i> =	= 4	
$\int J$	Facet DOFs	# It	κ											
2	3.45e3	26	9.7	18	4.6	13	2.4	18	4.7	11	1.8	7	1.2	
3	1.05e4	37	19	25	8.2	17	4.2	23	7.3	14	2.8	9	1.6	
4	3.02e4	38	22	26	10	18	4.8	25	10	15	3.4	10	1.7	
5	8.42e4	44	25	29	12	20	5.5	29	14	16	4.0	10	1.9	
6	2.26e5	46	29	30	13	21	6.3	31	16	18	4.7	11	2.1	
7	6.01e5	49	35	32	18	22	8.6	35	22	19	6.2	12	2.7	
8	1.54e6	50	35	32	17	22	8.1	36	23	19	7.0	12	2.8	

TABLE 3. PCG iteration counts for V-cycle multigrid preconditioner with different smoothers and smoothing steps in Example 5.1.1.

assume a homogeneous Dirichlet boundary condition on the bottom and homogeneous Neumann boundary conditions on all other boundaries. We use the standard V-cycle multigrid algorithms with point Gauss-Seidel as smoother to precondition the conjugate gradient solver. The coarsest mesh is a triangulation of Ω respecting the subdomain boundaries, with the maximum element diameter not exceeding 1/4 in both two-dimensional and three-dimensional cases.

We first test the algorithms under uniform mesh refinements, and Table 4 reports the PCG iteration counts with different mesh levels J, reaction coefficient β , and smoothing steps m in both two-dimensional and three-dimensional cases. As observed from the results when d = 3, one-step and two-step Gauss-Seidel smoother are not enough to let Theorem 3.3 hold, and the iteration counts grow with increasing facet DOFs. Other results verify the robustness of our preconditioner with respect to mesh size and mesh levels when the smoothing step m is large enough in the low-regularity cases. The iteration counts remain almost unchanged as β varies. We note that when smoothing steps are the same, the iteration counts here with jump coefficients in the reaction-diffusion equation are obviously larger than in the previous case with mildly changing coefficients.

We next test with $\beta = 0$ on adaptively refined mesh using a recovery-based error estimator [18]. All other settings are the same. The right panel of Fig. 1 demonstrates the finest two-dimensional mesh. Fig. 2 reports the obtained PCG iteration counts, and similar results as those on uniformly-refined meshes are observed.

5.1.3. Jump diffusion coefficient on the finest mesh. We consider a reaction-diffusion equation with jump diffusion coefficient on the finest mesh level. For simplicity, we limit ourselves to the twodimensional case and set the domain as a unit square $\Omega = [0, 1]^2$ with homogeneous Dirichlet boundary conditions on all sides. The source term is set as f = 1. The coarsest mesh is a structured triangulation of the domain Ω with h = 1/4 and the hierarchical meshes are obtained by



FIGURE 1. The domain of reaction-diffusion equation with jump diffusion coefficients on the coarsest mesh in Example 5.1.2 (left), and the top-level adaptively refined mesh in two dimensions with $\beta = 0$ (right).

					d = 2							
	Parameters		$\beta = 1000$)		$\beta = 1$			$\beta = 0$			
-	rarameters	m = 1	m=2	m = 4	m = 1	m = 2	m = 4	m = 1	m=2	m = 4		
J	Facet DOFs				Iter	ation Co	unt					
2	2.03e2	19	11	8	21	13	10	21	14	10		
3	7.78e2	28	17	10	34	19	11	34	19	11		
4	3.04e3	42	24	11	44	27	13	44	27	13		
5	1.20e4	59	28	12	61	31	14	61	31	14		
6	4.79e4	67	28	12	72	31	14	72	31	14		
7	1.91e5	69	28	12	73	31	14	73	31	14		
8	7.63e5	69	28	11	72	31	14	73	31	14		
					d = 3							
	Parameters		$\beta = 1000$			$\beta = 1$			$\beta = 0$			
-	i araineters	m = 1	m=2	m = 4	m = 1	m = 2	m = 4	m = 1	m=2	m = 4		
J	Facet DOFs				Iter	ation Co	unt					
2	1.20e3	16	10	7	24	14	10	24	14	10		
3	3.73e3	22	12	8	29	16	11	29	16	11		
4	1.10e4	30	16	10	38	21	13	38	21	13		
5	3.04e4	45	24	14	55	29	16	54	28	16		
6	8.10 <i>e</i> 4	66	30	14	73	34	17	73	34	17		
7	2.14e5	89	39	18	98	44	20	98	44	20		
8	5.43e5	107	42	16	117	47	19	119	46	19		

TABLE 4. PCG iteration counts for V-cycle multigrid preconditioner with Gauss-Seidel smoother and uniform mesh refinement for the reaction-diffusion equation with jump coefficients in Example 5.1.2.

successive uniform refinement. We let the reaction coefficient $\beta = 1$, and the diffusion coefficient α changes alternatively on the finest mesh level \mathcal{T}_J between the minimum value α_0 ($\alpha_0 = 1$) and the maximum value α_1 , as demonstrated in the left panel of Fig. 3. We define the ratio $\rho := \alpha_1/\alpha_0$. We note that the α_l^{-1} in the HDG-P0 scheme (4) requires the projection of α^{-1} onto piecewise constant space W_l on each mesh level, therefore in this numerical experiment α_l^{-1} becomes global constant on coarser mesh levels for $l = 1, \ldots, J - 1$ and equals $2/(\rho + 1)$.

We use the standard V-cycle multigrid algorithms with two-step point Gauss-Seidel as smoother to precondition the conjugate gradient solver, and Table 5 reports the PCG iteration counts and the condition number with different ratio ρ and different mesh levels J. The robustness of our proposed multigrid method with respect to mesh size and mesh levels is observed. However, as the

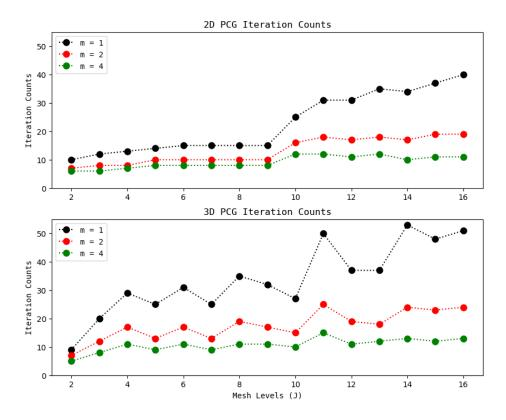


FIGURE 2. PCG iteration counts for V-cycle multigrid preconditioner with Gauss-Seidel smoother and adaptive mesh refinement for the reaction-diffusion equation with jump coefficients in Example 5.1.2.

ratio ρ increases, the iteration counts and the conditioner numbers grow and are not bounded. We refer to [43,68] for further studies on multigrid for CR discretization with jump coefficients, where conforming piecewise linear finite element was used as the auxiliary space to construct multigrid methods.

	N				
					$\overline{}$
					$\overline{}$
					$\overline{}$
					$\overline{}$
					$\overline{}$
					$\overline{}$

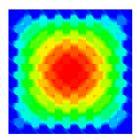


FIGURE 3. The diffusion coefficient on the finest mesh level in Example 5.1.3 (left), and the numerical solution with J = 3 and $\rho = 1e4$ (right).

5.2. Generalized Stokes equations.

5.2.1. Manufactured solution. We first verify the optimal convergence rates of the HDG-P0 scheme (24) for the generalized Stokes equations with known solutions. We set the coefficients $\mu = 1$,

Parameters						ρ				
1 arameters	2		1e	1	1	e2	1	1e4		e6
J	# It	κ	# It	κ	# It	κ	# It	κ	# It	κ
2	9	1.6	16	3.8	22	$3.1\mathrm{e1}$	32	2.6e3	37	2.4e5
3	10	1.7	17	4.1	28	$3.3\mathrm{e}1$	39	2.8e3	49	2.4e5
4	10	1.8	17	4.3	31	$3.5\mathrm{e1}$	47	3.1e3	58	2.4e5
5	11	1.8	17	4.3	31	$3.5\mathrm{e1}$	54	3.2e3	69	2.5e5
6	11	1.8	17	4.3	31	$3.5\mathrm{e1}$	56	3.2e3	71	2.5e5
7	11	1.8	17	4.3	31	3.5e1	56	3.4e3	72	2.5e5
8	11	1.8	17	4.3	31	$3.5\mathrm{e1}$	56	3.4e3	73	2.5e5

TABLE 5. PCG iteration counts and condition numbers for V-cycle multigrid preconditioner with Gauss-Seidel smoother for the reaction-diffusion equation with jump coefficients on the finest mesh level in Example 5.1.3.

 $\beta = 10$ and the exact solution

$$\begin{array}{l} u_x &= x^2(x-1)^2 2y(1-y)(2y-1) \\ u_y &= y^2(y-1)^2 2x(x-1)(2x-1) \\ p &= x(1-x)(1-y) - 1/12 \end{array} \right\} \text{ when } d=2, \\ \end{array}$$

and

$$\left. \begin{array}{l} u_x &= x^2(x-1)^2(2y-6y^2+4y^3)(2z-6z^2+4z^3) \\ u_y &= y^2(y-1)^2(2x-6x^2+4x^3)(2z-6z^2+4z^3) \\ u_z &= -2z^2(z-1)^2(2x-6x^2+4x^3)(2y-6y^2+4y^3) \\ p &= x(1-x)(1-y)(1-z)-1/24 \end{array} \right\} \text{ when } d=3,$$

with all other settings the same as in Example 5.1.1. Table 6 reports the values and the corresponding EOC of the discrete L_2 norms $||u_h - u||_0$, $||\nabla \cdot \underline{u}_h||_0$, and $||\underline{L}_h - \underline{L}||_0$. Optimal convergence rates of \underline{u}_h and \underline{L}_h are observed. Since the divergence-free constraint on velocity is imposed weakly in the HDG-P0 scheme, and the normal components of u_h are not necessarily continuous across mesh facets, the obtained u_h is not exactly divergence-free and the divergence error has first order convergence rate.

We have also tested the W-cycle multigrid method in Algorithm 2 as the iteration solver for the problem. The coarsest mesh is a triangulation of Ω with the maximum element diameter less than 1/4 when d = 2 and less than 1/2 when d = 3, followed by uniform refinement. Table 7 reports the obtained iteration counts with different smothers and smoothing steps in the multigrid algorithm, where we denote B-JAC as the damped vertex-block Jacobi smoother with the damping parameter set as 0.4, and B-GS as the vertex-block Gauss-Seidel smoother. As observed from the results, when the smoothing steps are not large enough, the operator $\mathbb{E}_{l,m}$ in Theorem 4.3 is no longer a reducer, and the needed smoothing steps in three dimensions for the W-cycle iteration to converge are larger than those in two dimensions. Other results verify the robustness of the W-cycle iteration solver with respect to the mesh size and mesh level.

5.2.2. Lid-driven cavity. In this example, we test the robustness of the proposed multigrid preconditioners for the the lid-driven cavity problem, where the computational domain is a unit square/cube $\Omega = [0,1]^d$. We assume an inhomogeneous Dirichlet boundary condition $\underline{u} = [4x(1-x), 0]^T$ when d = 2, or $\underline{u} = [16x(1-x)y(1-y), 0, 0]^T$ when d = 3 on the top side, and no-slip boundary conditions on the remaining domain boundaries. The source term $\underline{f} = \underline{0}$. We use the PCG method preconditioned by W-cycle and variable V-cycle multigrid (with smoothing steps $m(l) = 2^{J-l}m(J)$) in Algorithm 2 to solve the augmented Lagrangian Uzawa iteration for the condensed HDG-PO scheme (39a). We use vertex-patched block Gauss-Seidel as smoothers in multigrid algorithms to

Level			d = 2	2		
Lever	$\ \underline{u}_h - \underline{u}\ _0$	EOC	$\ \nabla \cdot \underline{u}_h\ _0$	EOC	$\ \underline{\underline{L}}_h - \underline{\underline{L}}\ _0$	EOC
1	5.87e - 3	\	1.76e - 2	/	3.37e - 2	/
2	1.67e - 3	1.81	9.56e - 3	0.88	1.94e - 2	0.79
3	4.42e - 4	1.92	4.94e - 3	0.95	1.02e - 2	0.93
4	1.13e - 4	1.97	2.49e - 3	0.99	5.19e - 3	0.98
5	$2.83e{-5}$	1.99	$1.25e{-3}$	1.00	2.61e - 3	0.99
Level			d = 3	3		
Level	$\ \underline{u}_h - \underline{u}\ _0$	EOC	$\ \nabla \cdot \underline{u}_h\ _0$	EOC	$\ \underline{\underline{L}}_h - \underline{\underline{L}}\ _0$	EOC
1	1.74e - 3	\	6.53e - 3	\	1.34e - 2	\
2	5.03e - 4	1.79	3.20e - 3	1.03	8.05e - 3	0.74
3	1.35e - 4	1.90	1.59e - 3	1.01	4.29e - 3	0.91
4	3.45e - 5	1.96	7.94e - 4	1.00	2.19e - 3	0.97
5	8.69e - 6	1.99	$3.97e{-4}$	1.00	1.10e - 3	0.99

TABLE 6. Estimated convergence rates of the HDG-P0 scheme solved by one-step augmented Lagrangian Uzawa iteration in Example 5.2.1.

			<i>d</i> =	= 2					
	Parameters		B-JAC			B-GS			
	rarameters	m = 1	m = 2	m = 4	m = 1	m = 2	m = 4		
J	Facet DOFs			Iteratio	n Count				
2	3.76e2	53	29	20	27	17	12		
3	1.57e3	22	20	17	17	13	11		
4	6.40e3	46	36	25	30	16	11		
5	2.59e4	N/A	62	31	26	14	11		
6	1.04e5	N/A	78	36	33	15	10		
7	4.17e5	N/A	72	31	30	11	8		
8	1.67e6	N/A	86	24	21	11	7		
			d =	= 3					
	Parameters		B-JAC		B-GS				
	1 arameters	m = 1	m = 4	m = 8	m = 1	m = 4	m = 8		
J	Facet DOFs			Iteratio	n Count				
2	1.41e3	N/A	23	9	10	5	4		
3	4.61e3	N/A	8	6	64	5	4		
4	1.44e4	N/A	18	9	N/A	7	6		
5	3.89e4	N/A	8	6	N/A	6	6		
6	1.06e5	N/A	13	7	N/A	7	6		
7	2.74e5	N/A	9	6	N/A	6	5		
8	7.00e5	N/A	14	6	N/A	6	5		

TABLE 7. Iteration counts of W-cycle multigrid iteration solver with different smoothers and smoothing steps in Example 5.2.1.

avoid damping parameters. The coarsest mesh is a triangulation of Ω with the maximum element diameter less than 1/4 when d = 2, or less than 1/2 when d = 3.

Table 8 reports the PCG iteration counts on uniformly refined meshes with different domain dimensions d, mesh levels J, the low order term coefficient β , and the smoothing step on the finest mesh m(J). As observed from the results, when d = 2 and $\beta = 1000$, the solver preconditioned

MG FOR HDG-P0

by the W-cycle algorithm with m(J) = 2 fails. This is due to the fact that the linear operator of the W-cycle multigrid with only two smoothing steps on each level becomes indefinite and cannot be used as a preconditioner, see [6, Section 4]. On the other hand, variable V-cycle multigrid is more robust and works with m(J) = 1. Other results verify the robustness of our multigrid preconditioner with respect to mesh size and mesh levels.

						d = 2									
	Multigrid		Va	ariable	e V cyc	cle			Counts V/A 8 10 8 10 V/A 12 10 9 11 V/A 11 11 9 11 V/A 9 11 9 11 V			W cycle			
	β	10	00	-	1	(0		0	-	1	()		
	m(J)	1	2	1	2	1	2			2	4	2	4		
J	Facet DOFs	et DOFs Iteration Counts													
2	3.76e2	13	10	12	10	12	10	N/A	8	10	8	10	8		
3	1.57e3	18	14	15	12	15	12	N/A	12	10	9	10	9		
4	6.40e3	20	16	17	13	17	13	N/A	11	11	9	11	9		
5	2.59e4	20	15	18	14	18	14	N/A	9	11	10	11	10		
6	1.04e5	20	15	19	15	19	15	N/A		11		11	9		
7	4.17e5	20	15	20	15	20	15	N/A		11	9	11	9		
8	1.67e6	21	15	21	15	21	15	N/A	9	11	9	11	9		
						d = 3									
	Multigrid		Va	ariable	e V cyc	cle				W cy	vcle				
	β	10	00	-	1	(0	100	0	-	1	0			
	m(J)	1	2	1	2	1	2	2	4	2	4	2	4		
J	Facet DOFs					Ι	teratic	on Count	s						
2	1.41e3	10	7	11	8	11	8	7	5	8	6	8	6		
3	4.61e3	11	9	11	9	11	9	8	7	8	7	8	7		
4	1.44e4	12	10	12	9	12	9	9	8	9	8	9	8		
5	3.89e4	13	11	12	10	12	10	8	8		7	8	7		
6	1.06e5	14	12	12	10	13	10				7	8	7		
7	2.74e5	14	12	12	10	12	10	8	7	8	7	8	7		
8	7.00e5	14	12	13	10	13	10	8	8	9	7	9	7		

TABLE 8. Iteration counts of the preconditioned conjugate gradient solver for the generalized Stokes equations in lid-driven cavity problems in Example 5.2.2.

5.2.3. Backward-facing step flow. Finally we test the robustness of the proposed multigrid preconditioners for the backward-facing step flow problem, with the non-convex L-shaped domain $\Omega = ([0.5, 5] \times [0, 0.5]) \cup ([0, 5] \times [0.5, 1]) \mapsto [0.5, 1])$ when d = 2, or $\Omega = (([0.5, 5] \times [0, 0.5]) \cup ([0, 5] \times [0.5, 1])) \times [0, 1]$ when d = 3. We assume an inhomogeneous Dirichlet boundary condition $\underline{u} = [16(1-y)(y-0.5), 0]^{\mathrm{T}}$ when d = 2, or $\underline{u} = [64(1-y)(y-0.5)z(1-z), 0, 0]^{\mathrm{T}}$ when d = 3 for the inlet flow on $\{x = 0\}$, with do-nothing boundary condition on $\{x = 5\}$ and no-slip boundary conditions on the remaining sides. The maximum element diameter is less than 1/2 in both two-dimensional and three-dimensional cases. Other settings are the same as in Example 5.2.2.

Table 9 reports the PCG iteration counts under uniform mesh refinements. Similar results are observed as in the previous example. In particular, variable V-cycle algorithm with m(J) = 1 leads to a robust preconditioner. Next we test with $\beta = 0$ on adaptively refined meshes using a recoverybased error estimator as in Example 5.1.2. Fig. 4 reports the obtained PCG iteration counts, and similar results as those on the uniformly-refined meshes are observed. We note that although the multigrid analysis in Theorem 4.3 requires full elliptic regularity, our proposed multigrid method works well in this low-regularity case.

GUOSHENG FU AND WENZHENG KUANG

	d = 2												
	Multigrid		Vai	iable	V cyc	cle			V	V cyc	le		
	β	10	00	1		0		100	0	1	L	()
	m(J)	1	2	1	2	1	2	4	6	4	6	4	6
J	Facet DOFs		Iteration					n Counts					
2	3.92e2	9	7	9	7	9	7	N/A	4	6	5	6	6
3	1.65e3	13	10	10	8	10	8	N/A	7	6	6	6	6
4	6.75e3	16	13	11	8	11	8	N/A	10	6	6	6	6
5	2.73e4	18	14	11	9	11	9	N/A	7	6	6	6	6
6	1.10e5	17	12	12	9	12	9	N/A	6	6	6	6	6
7	4.41e5	15	11	12	9	12	9	N/A	6	6	6	6	6
8	1.77e6	13	10	12	9	12	9	N/A	6	6	6	6	6
					<i>d</i> =	= 3							
	Multigrid		Vai	riable	V cyc	cle		W cycle					
	β	10	00	1		0		100	0]		()
	m(J)	1	2	1	2	1	2	4	6	4	6	4	6
J	Facet DOFs					Iter	ation	n Counts					
2	3.02e3	7	5	6	5	6	5	4	3	4	4	4	4
3	8.55e3	7	6	6	5	6	5	5	4	5	4	5	4
4	2.47e4	8	7	8	6	8	6	6	5	5	5	5	5
5	6.88e4	9	7	7	6	7	6	6	5	5	5	5	5
6	1.82e5	10	8	8	7	8	7	6	6	5	5	5	5
7	4.78e5	10	8	8	7	8	7	6	6	5	5	5	5
8	1.22e6	10	9	8	7	8	7	5	5	5	5	5	5

TABLE 9. Iteration counts of the preconditioned conjugate gradient solver for the generalized Stokes equations in backward-facing step flow problems with uniformly refined mesh in Example 5.2.3.

6. CONCLUSION

In this study, we present the lowest order HDG schemes with projected jumps and numerical integration (HDG-P0) for the reaction-diffusion equation and the generalized Stokes equations, prove their optimal a priori error analysis, and construct optimal multigrid algorithms for the condensed HDG-P0 schemes for the two sets of equations on conforming simplicial meshes. The key idea of constructing the optimal multigrid is the equivalence between the condensed HDG-P0 scheme and the (slightly modified) CR discretization, which enables us to follow the rich literature on multigrid algorithms for CR discretizations to design robust multigrid schemes for HDG-P0. Numerical experiments are presented with the proposed multigrid algorithms as both iterative solvers and preconditioners to solve the condensed HDG-P0 schemes, where optimal L_2 norm convergence rates are obtained, and the condition number of the preconditioned operators are bounded independent of mesh level and mesh size. We further note that the proposed *h*-multigrid algorithms for the condensed HDG-P0 schemes in this study can be used as a building block to construct robust preconditioners for higher-order HDG schemes using the auxiliary space preconditioning technique [66], which will be our forthcoming research.

APPENDIX: PROOF OF (10c)

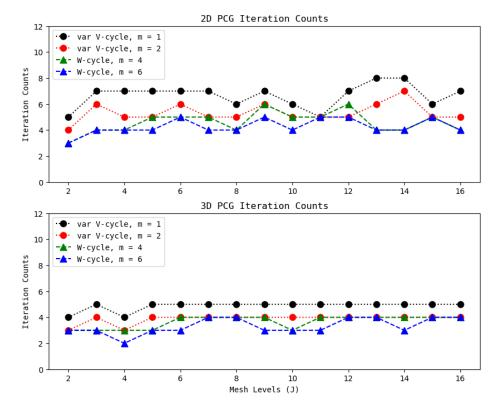


FIGURE 4. Iteration counts of the preconditioned conjugate gradient solver for the generalized Stokes equations in backward-facing step flow problems with adaptively refined mesh in Example 5.2.3.

Let $(\psi, \phi) \in \underline{H}^1(\Omega) \times (H^2(\Omega) \cap H^1_0(\Omega))$ be the solution to the following dual problem together with the regularity assumption as in (5):

(44)
$$\alpha^{-1}\underline{\psi} + \nabla\phi = 0, \quad \nabla \cdot \underline{\psi} + \beta\phi = e_u, \quad \text{in } \Omega.$$

We define Π_V and Π_W as L_2 -projection onto the finite element space V_h^0 and \underline{W}_h . To further simplify notation, we denote

$$\phi_h := \Pi_V \phi, \quad \psi_h := \Pi_W \psi$$

Moreover, by continuity of the L_2 -projection and the continuous dependency result on ϕ , there holds:

(45)
$$\|\phi_h\|_{1,h} \lesssim \|\phi\|_1 \lesssim \alpha_0^{-1} \|e_u\|_0,$$

where the norm $\|\phi_h\|_{1,h} := \sqrt{\sum_{K \in \mathfrak{T}_h} \|\phi_h\|_{0,K}^2 + \|\nabla \phi_h\|_{0,K}^2}$. Using the definition of the dual problem (44), we have, for any $\underline{\psi}_h \in \underline{W}_h$ and $\phi_h \in V_h$,

$$\begin{aligned} \|e_u\|_0^2 &= (e_u, \nabla \cdot \underline{\psi} + \beta \phi)_{\mathfrak{I}_h} \\ &= (e_u, \nabla \cdot (\underline{\psi} - \underline{\psi}_h))_{\mathfrak{I}_h} + (e_u, \beta(\phi - \phi_h))_{\mathfrak{I}_h} + (e_u, \nabla \cdot \underline{\psi}_h)_{\mathfrak{I}_h} + (\beta e_u, \phi_h)_{\mathfrak{I}_h}. \end{aligned}$$

Taking $\underline{r}_h = \underline{\psi}_h$ in (11a), we get

$$\begin{split} (e_u, \nabla \cdot \underline{\psi}_h)_{\mathfrak{T}_h} &= (\alpha^{-1}\underline{e}_{\sigma}, \, \underline{\psi}_h)_{\mathfrak{T}_h} + \langle e_{\widehat{u}}, \, \underline{\psi}_h \cdot \underline{n}_K \rangle_{\partial \mathfrak{T}_h} \\ &= (\alpha^{-1}\underline{e}_{\sigma}, \, \underline{\psi}_h - \underline{\psi})_{\mathfrak{T}_h} - (\underline{e}_{\sigma}, \, \nabla \phi)_{\mathfrak{T}_h} + \langle e_{\widehat{u}}, \, (\underline{\psi}_h - \underline{\psi}) \cdot \underline{n}_K \rangle_{\partial \mathfrak{T}_h}, \end{split}$$

where we used the first equation in (44), single-valuedness of $e_{\hat{u}}$ on the interior mesh skeleton \mathcal{E}_h^o and $e_{\hat{u}}|_{\partial\Omega} = 0$ in the second step. Taking $v_h = \phi_h$ in (11b), we have

$$\begin{split} (\beta e_u, \phi_h)_{\mathfrak{T}_h} &= \underbrace{(\beta e_u, \phi_h)_{\mathfrak{T}_h} - \sum_{K \in \mathfrak{T}_h} Q_K^1(\beta e_u \phi_h)}_{:=T_3(\phi_h)} \\ &+ \underbrace{(\underline{e}_{\sigma}, \nabla \phi_h)_{\mathfrak{T}_h} - \langle \underline{e}_{\sigma} \cdot \underline{n}_K + \tau_K \Pi_0(e_u - e_{\widehat{u}}), \phi_h \rangle_{\partial \mathfrak{T}_h} + T_1(\phi_h) - T_2(\phi_h)}_{= (\underline{e}_{\sigma}, \nabla \phi_h)_{\mathfrak{T}_h} - \langle \underline{e}_{\sigma} \cdot \underline{n}_K + \tau_K \Pi_0(e_u - e_{\widehat{u}}), \phi_h - \phi \rangle_{\partial \mathfrak{T}_h} + T_1(\phi_h) - T_2(\phi_h) + T_3(\phi_h), \end{split}$$

where in the second step we used the single-valuedness of $\underline{e}_{\sigma} \cdot \underline{n}_{K} + \tau_{K} \Pi_{0}(e_{u} - e_{\hat{u}})$ on the interior mesh skeleton \mathcal{E}_{h}^{o} and $\phi|_{\partial\Omega} = 0$. Combining the above three equalities and simplifying, we get

$$|e_{u}||_{0}^{2} = \underbrace{-(\alpha^{-1}\underline{e}_{\sigma} + \nabla e_{u}, \underline{\psi} - \underline{\psi}_{h})_{\mathfrak{I}_{h}}}_{:=I_{1}} + \underbrace{\langle e_{u} - \widehat{e}_{u}, (\underline{\psi} - \underline{\psi}_{h}) \cdot \underline{n}_{K} \rangle_{\partial \mathfrak{I}_{h}}}_{:=I_{2}} + \underbrace{\langle \mathcal{I}_{K}\Pi_{0}(e_{u} - \widehat{e}_{u}), (\phi - \phi_{h}) \rangle_{\partial \mathfrak{I}_{h}}}_{:=I_{4}} + T_{1}(\phi_{h}) - T_{2}(\phi_{h}) + T_{3}(\phi_{h}).$$

Using approximation properties of the L_2 -projections and (45), we can bound each of the above right hand side terms by the following:

$$\begin{split} I_{1} &\leq (\|\nabla e_{u}\|_{0} + \alpha_{0}^{-1/2} \|\alpha^{-1/2} \underline{e}_{\sigma}\|_{0}) \|\underline{\psi} - \underline{\psi}_{h}\|_{0} \lesssim \alpha_{0}^{-1/2} h^{2} \Xi \|\psi\|_{1}, \\ I_{2} &\lesssim \|h_{K}^{-1/2} (e_{u} - \hat{e}_{u})\|_{0,\partial\mathcal{T}_{h}} \|h_{K}^{1/2} (\underline{\psi} - \underline{\psi}_{h})\|_{0,\partial\mathcal{T}_{h}} \lesssim \alpha_{0}^{-1/2} h^{2} \Xi \|\psi\|_{1}, \\ I_{3} &\lesssim (\beta_{1}\|e_{u}\|_{0} + \|\nabla \cdot \underline{e}_{\sigma}\|_{0}) \|\phi - \phi_{h}\|_{0} \lesssim \left(\beta_{1}\|e_{u}\|_{0} + \alpha_{1}^{1/2} \Xi\right) h^{2} \|\phi\|_{2} \\ I_{4} &\lesssim \|\tau_{K}^{1/2} \Pi_{0} (e_{u} - \hat{e}_{u})\|_{0,\partial\mathcal{T}_{h}} \|\tau_{K}^{1/2} (\phi - \phi_{h})\|_{0,\partial\mathcal{T}_{h}} \lesssim \alpha_{1}^{1/2} \Xi h^{2} \|\phi\|_{2}, \\ T_{3}(\phi_{h}) \lesssim h \|\beta\|_{1,\infty} \|e_{u}\|_{1,h} \|\phi_{h}\|_{0} \lesssim \|\beta\|_{1,\infty} \alpha_{0}^{-3/2} h^{2} \Xi \|e_{u}\|_{0}, \\ T_{1}(\phi_{h}) - T_{2}(\phi_{h}) \lesssim h \|\beta\|_{1,\infty} \|u - u_{h}^{1}\|_{1,h} \|\phi_{h}\|_{0} + h^{1+d/2} \|f - \beta u\|_{1,\infty} \|\phi_{h}\|_{1} \\ &\lesssim \left(\|\beta\|_{1,\infty} \alpha_{0}^{-3/2} h^{2} \Theta + h^{1+d/2} \alpha_{0}^{-1} \|f - \beta u\|_{1,\infty}\right) \|e_{u}\|_{0}. \end{split}$$

Combining these inequalities with the regularity assumption (5), we finally get

$$\begin{split} \|e_u\|_0^2 &\lesssim h^2 \Xi(\alpha_0^{-1/2} \|\underline{\psi}\|_1 + \alpha_1^{1/2} \|\phi\|_2) \\ &+ \left(\beta_1 \|\phi\|_2 + \|\beta\|_{1,\infty} \alpha_0^{-3/2} (\Theta + \Xi) + h^{d/2 - 1} \alpha_0^{-1} \|f - \beta u\|_{1,\infty} \right) h^2 \|e_u\|_0 \\ &\lesssim \left(c_{reg} \Xi + \frac{c_{reg} \alpha_0^{-1/2} \beta_1}{\alpha_1^{1/2} + \beta_1^{1/2} h} \Xi + \|\beta\|_{1,\infty} \alpha_0^{-3/2} (\Theta + \Xi) + h^{d/2 - 1} \alpha_0^{-1} \|f - \beta u\|_{1,\infty} \right) h^2 \|e_u\|_0. \end{split}$$

The estimate (10c) now following from the above inequality and (9d) by the triangle inequality. This completes the proof of (10c). \Box

References

- D. N. ARNOLD AND F. BREZZI, Mixed and nonconforming finite element methods: implementation, postprocessing and error estimates, RAIRO Modél. Math. Anal. Numér., 19 (1985), pp. 7–32.
- [2] D. N. ARNOLD, R. S. FALK, AND R. WINTHER, Multigrid in H(div) and H(curl), Numer. Math., 85 (2000), pp. 197–217.
- [3] J. BETTERIDGE, T. H. GIBSON, I. G. GRAHAM, AND E. H. MÜLLER, Multigrid preconditioners for the hybridised discontinuous Galerkin discretisation of the shallow water equations, J. Comput. Phys., 426 (2021), pp. Paper No. 109948, 34.
- [4] D. BRAESS AND R. VERFÜRTH, Multigrid methods for nonconforming finite element methods, SIAM J. Numer. Anal., 27 (1990), pp. 979–986.

- [5] J. H. BRAMBLE AND J. E. PASCIAK, New convergence estimates for multigrid algorithms, Math. Comp., 49 (1987), pp. 311–329.
- [6] J. H. BRAMBLE, J. E. PASCIAK, AND J. XU, The analysis of multigrid algorithms with nonnested spaces or noninherited quadratic forms, Math. Comp., 56 (1991), pp. 1–34.
- [7] C. BRENNECKE, A. LINKE, C. MERDON, AND J. SCHÖBERL, Optimal and pressure-independent L² velocity error estimates for a modified Crouzeix-Raviart element with BDM reconstructions, in Finite volumes for complex applications VII. Methods and theoretical aspects, vol. 77 of Springer Proc. Math. Stat., Springer, Cham, 2014, pp. 159–167.
- [8] S. C. BRENNER, An optimal-order multigrid method for P1 nonconforming finite elements, Math. Comp., 52 (1989), pp. 1–15.
- [9] —, An optimal-order nonconforming multigrid method for the biharmonic equation, SIAM J. Numer. Anal., 26 (1989), pp. 1124–1138.
- [10] _____, A nonconforming multigrid method for the stationary Stokes equations, Math. Comp., 55 (1990), pp. 411–437.
- [11] —, A multigrid algorithm for the lowest-order Raviart-Thomas mixed triangular finite element method, SIAM J. Numer. Anal., 29 (1992), pp. 647–678.
- [12] —, A nonconforming mixed multigrid method for the pure displacement problem in planar linear elasticity, SIAM J. Numer. Anal., 30 (1993), pp. 116–135.
- [13] —, A nonconforming mixed multigrid method for the pure traction problem in planar linear elasticity, Math. Comp., 63 (1994), pp. 435–460, S1–S5.
- [14] —, Convergence of nonconforming multigrid methods without full elliptic regularity, Math. Comp., 68 (1999), pp. 25–53.
- [15] _____, Poincaré-Friedrichs inequalities for piecewise H¹ functions, SIAM J. Numer. Anal., 41 (2003), pp. 306–324.
- [16] —, Convergence of nonconforming V-cycle and F-cycle multigrid algorithms for second order elliptic boundary value problems, Math. Comp., 73 (2004), pp. 1041–1066.
- [17] —, Forty years of the Crouzeix-Raviart element, Numer. Methods Partial Differential Equations, 31 (2015), pp. 367–396.
- [18] Z. CAI AND S. ZHANG, Recovery-based error estimators for interface problems: mixed and nonconforming finite elements, SIAM J. Numer. Anal., 48 (2010), pp. 30–52.
- [19] H. CHEN, P. LU, AND X. XU, A robust multilevel method for hybridizable discontinuous Galerkin method for the Helmholtz equation, J. Comput. Phys., 264 (2014), pp. 133–151.
- [20] L. CHEN, J. WANG, Y. WANG, AND X. YE, An auxiliary space multigrid preconditioner for the weak Galerkin method, Comput. Math. Appl., 70 (2015), pp. 330–344.
- [21] Z. CHEN, Equivalence between and multigrid algorithms for nonconforming and mixed methods for second-order elliptic problems, East-West J. Numer. Math., 4 (1996), pp. 1–33.
- [22] Z. CHEN AND D. Y. KWAK, The analysis of multigrid algorithms for nonconforming and mixed methods for second order elliptic problems, in IMA Preprints Series, Institute for Mathematics and Its Applications, University of Minnesota, 1994.
- [23] P. G. CIARLET, The finite element method for elliptic problems, vol. 40 of Classics in Applied Mathematics, Society for Industrial and Applied Mathematics (SIAM), Philadelphia, PA, 2002. Reprint of the 1978 original [North-Holland, Amsterdam; MR0520174 (58 #25001)].
- [24] B. COCKBURN, Static condensation, hybridization, and the devising of the HDG methods, in Building bridges: connections and challenges in modern approaches to numerical partial differential equations, vol. 114 of Lect. Notes Comput. Sci. Eng., Springer, [Cham], 2016, pp. 129–177.
- [25] —, Discontinuous galerkin methods for computational fluid dynamics, in Encyclopedia of Computational Mechanics Second Edition, John Wiley & Sons, Ltd, 2017, pp. 1–63.
- [26] B. COCKBURN, O. DUBOIS, J. GOPALAKRISHNAN, AND S. TAN, Multigrid for an HDG method, IMA J. Numer. Anal., 34 (2014), pp. 1386–1425.
- [27] B. COCKBURN, J. GOPALAKRISHNAN, AND R. LAZAROV, Unified hybridization of discontinuous Galerkin, mixed, and continuous Galerkin methods for second order elliptic problems, SIAM J. Numer. Anal., 47 (2009), pp. 1319– 1365.
- [28] B. COCKBURN, N. C. NGUYEN, AND J. PERAIRE, HDG methods for hyperbolic problems, in Handbook of numerical methods for hyperbolic problems, vol. 17 of Handb. Numer. Anal., Elsevier/North-Holland, Amsterdam, 2016, pp. 173–197.
- [29] D. A. DI PIETRO, F. HÜLSEMANN, P. MATALON, P. MYCEK, U. RÜDE, AND D. RUIZ, An h-multigrid method for hybrid high-order discretizations, SIAM J. Sci. Comput., 43 (2021), pp. S839–S861.
- [30] —, Towards robust, fast solutions of elliptic equations on complex domains through hybrid high-order discretizations and non-nested multigrid methods, Internat. J. Numer. Methods Engrg., 122 (2021), pp. 6576–6595.

- [31] H.-Y. DUAN, S.-Q. GAO, R. C. E. TAN, AND S. ZHANG, A generalized BPX multigrid framework covering nonnested V-cycle methods, Math. Comp., 76 (2007), pp. 137–152.
- [32] M. S. FABIEN, M. G. KNEPLEY, R. T. MILLS, AND B. M. RIVIÈRE, Manycore parallel computing for a hybridizable discontinuous Galerkin nested multigrid method, SIAM J. Sci. Comput., 41 (2019), pp. C73–C96.
- [33] P. E. FARRELL, L. MITCHELL, L. R. SCOTT, AND F. WECHSUNG, Robust multigrid methods for nearly incompressible elasticity using macro elements, arXiv preprint arXiv:2002.02051, (2020).
- [34] P. E. FARRELL, L. MITCHELL, AND F. WECHSUNG, An augmented Lagrangian preconditioner for the 3D stationary incompressible Navier-Stokes equations at high Reynolds number, SIAM J. Sci. Comput., 41 (2019), pp. A3073–A3096.
- [35] P. FERNANDEZ, A. CHRISTOPHE, S. TERRANA, N. C. NGUYEN, AND J. PERAIRE, Hybridized discontinuous Galerkin methods for wave propagation, J. Sci. Comput., 77 (2018), pp. 1566–1604.
- [36] M. FORTIN AND R. GLOWINSKI, Augmented Lagrangian methods, vol. 15 of Studies in Mathematics and its Applications, North-Holland Publishing Co., Amsterdam, 1983. Applications to the numerical solution of boundary value problems, Translated from the French by B. Hunt and D. C. Spicer.
- [37] G. FU, C. LEHRENFELD, A. LINKE, AND T. STRECKENBACH, Locking-free and gradient-robust H(div)-conforming HDG methods for linear elasticity, J. Sci. Comput., 86 (2021), pp. Paper No. 39, 30.
- [38] W. HACKBUSCH, Multigrid methods and applications, vol. 4 of Springer Series in Computational Mathematics, Springer-Verlag, Berlin, 1985.
- [39] Q. HONG, J. KRAUS, J. XU, AND L. ZIKATANOV, A robust multigrid method for discontinuous Galerkin discretizations of Stokes and linear elasticity equations, Numer. Math., 132 (2016), pp. 23–49.
- [40] X. HUANG, Nonconforming finite element stokes complexes in three dimensions, arXiv preprint arXiv:2007.14068, (2020).
- [41] V. JOHN, A. LINKE, C. MERDON, M. NEILAN, AND L. G. REBHOLZ, On the divergence constraint in mixed finite element methods for incompressible flows, SIAM Rev., 59 (2017), pp. 492–544.
- [42] G. KANSCHAT AND Y. MAO, Multigrid methods for H^{div}-conforming discontinuous Galerkin methods for the Stokes equations, J. Numer. Math., 23 (2015), pp. 51–66.
- [43] T. V. KOLEV, J. XU, AND Y. ZHU, Multilevel preconditioners for reaction-diffusion problems with discontinuous coefficients, J. Sci. Comput., 67 (2016), pp. 324–350.
- [44] Y.-J. LEE, J. WU, AND J. CHEN, Robust multigrid method for the planar linear elasticity problems, Numer. Math., 113 (2009), pp. 473–496.
- [45] Y.-J. LEE, J. WU, J. XU, AND L. ZIKATANOV, Robust subspace correction methods for nearly singular systems, Math. Models Methods Appl. Sci., 17 (2007), pp. 1937–1963.
- [46] C. LEHRENFELD, Hybrid Discontinuous Galerkin methods for solving incompressible flow problems, PhD thesis, RWTH Aachen University, 2010.
- [47] A. LINKE, On the role of the Helmholtz decomposition in mixed methods for incompressible flows and a new variational crime, Comput. Methods Appl. Mech. Engrg., 268 (2014), pp. 782–800.
- [48] A. LINKE AND C. MERDON, Pressure-robustness and discrete Helmholtz projectors in mixed finite element methods for the incompressible Navier-Stokes equations, Comput. Methods Appl. Mech. Engrg., 311 (2016), pp. 304– 326.
- [49] P. LU, A. RUPP, AND G. KANSCHAT, Homogeneous multigrid for HDG, IMA J. Numer. Anal., (2021). drab055.
- [50] L. D. MARINI, An inexpensive method for the evaluation of the solution of the lowest order Raviart-Thomas mixed method, SIAM J. Numer. Anal., 22 (1985), pp. 493–496.
- [51] L. S. D. MORLEY, The triangular equilibrium element in the solution of plate bending problems, Aeronautical Quarterly, 19 (1968), p. 149–169.
- [52] N. C. NGUYEN AND J. PERAIRE, Hybridizable discontinuous Galerkin methods for partial differential equations in continuum mechanics, J. Comput. Phys., 231 (2012), pp. 5955–5988.
- [53] I. OIKAWA, A hybridized discontinuous Galerkin method with reduced stabilization, J. Sci. Comput., 65 (2015), pp. 327–340.
- [54] _____, Analysis of a reduced-order HDG method for the Stokes equations, J. Sci. Comput., 67 (2016), pp. 475–492.
- [55] W. QIU, J. SHEN, AND K. SHI, An HDG method for linear elasticity with strong symmetric stresses, Math. Comp., 87 (2018), pp. 69–93.
- [56] W. QIU AND K. SHI, An HDG method for convection diffusion equation, J. Sci. Comput., 66 (2016), pp. 346–357.
- [57] —, A superconvergent HDG method for the incompressible Navier-Stokes equations on general polyhedral meshes, IMA J. Numer. Anal., 36 (2016), pp. 1943–1967.
- [58] J. SCHÖBERL, Multigrid methods for a parameter dependent problem in primal variables, Numer. Math., 84 (1999), pp. 97–119.
- [59] —, Robust multigrid methods for parameter dependent problems, PhD thesis, Johannes Kepler University Linz, 1999.

- [60] —, C++11 Implementation of Finite Elements in NGSolve, 2014. ASC Report 30/2014, Institute for Analysis and Scientific Computing, Vienna University of Technology.
- [61] R. STEVENSON, Nonconforming finite elements and the cascadic multi-grid method, Numer. Math., 91 (2002), pp. 351–387.
- [62] S. TAN, Iterative solvers for hybridized finite element methods, PhD thesis, University of Florida, 2009.
- [63] S. TUREK, Multigrid techniques for a divergence-free finite element discretization, East-West J. Numer. Math., 2 (1994), pp. 229–255.
- [64] H. UZAWA, Iterative methods for concave programming, in Studies in linear and non-linear programming, Stanford University Press, Stanford, Calif., 1958, pp. 154–165.
- [65] T. WILDEY, S. MURALIKRISHNAN, AND T. BUI-THANH, Unified geometric multigrid algorithm for hybridized high-order finite element methods, SIAM J. Sci. Comput., 41 (2019), pp. S172–S195.
- [66] J. XU, The auxiliary space method and optimal multigrid preconditioning techniques for unstructured grids, vol. 56, 1996, pp. 215–235. International GAMM-Workshop on Multi-level Methods (Meisdorf, 1994).
- [67] B. ZHENG, Q. HU, AND J. XU, A nonconforming finite element method for fourth order curl equations in ℝ³, Math. Comp., 80 (2011), pp. 1871–1886.
- [68] Y. ZHU, Analysis of a multigrid preconditioner for Crouzeix-Raviart discretization of elliptic partial differential equation with jump coefficients, Numer. Linear Algebra Appl., 21 (2014), pp. 24–38.

DEPARTMENT OF APPLIED AND COMPUTATIONAL MATHEMATICS AND STATISTICS, UNIVERSITY OF NOTRE DAME, USA.

Email address: gfu@nd.edu

DEPARTMENT OF APPLIED AND COMPUTATIONAL MATHEMATICS AND STATISTICS, UNIVERSITY OF NOTRE DAME, USA.

Email address: wkuang1@nd.edu