ProspectNet: Weighted Conditional Attention for Future Interaction Modeling in Behavior Prediction

Yutian Pang^{1†}, Zehua Guo², Binnan Zhuang²

Abstract-Behavior prediction plays an important role in integrated autonomous driving software solutions. In behavior prediction research, interactive behavior prediction is a lessexplored area, compared to single-agent behavior prediction. Predicting the motion of interactive agents requires initiating novel mechanisms to capture the joint behaviors of the interactive pairs. In this work, we formulate the end-to-end joint prediction problem as a sequential learning process of marginal learning and joint learning of vehicle behaviors. We propose ProspectNet, a joint learning block that adopts the weighted attention score to model the mutual influence between interactive agent pairs. The joint learning block first weighs the multi-modal predicted candidate trajectories, then updates the ego-agent's embedding via cross attention. Furthermore, we broadcast the individual future predictions for each interactive agent into a pair-wise scoring module to select the top K prediction pairs. We show that ProspectNet outperforms the Cartesian product of two marginal predictions, and achieves comparable performance on the Waymo Interactive Motion Prediction benchmarks.

Index Terms—Interactive Motion Prediction, Autonomous Driving, Trajectory Prediction

I. INTRODUCTION

Along with perception and planning, behavior prediction forms an integrated end-to-end autonomous driving system (ADS). In ADS, behavior prediction infers the future locations of nearby dynamic objects identified by perception systems, and the maneuver of the ego vehicle is further scheduled by planning systems. The task of behavior prediction is challenging due to complex operation scenarios such as vehicleto-vehicle, vehicle-to-human, and vehicle-to-road interactions under the various right-of-ways and driver intentions.

In behavior prediction, researchers are focusing on several types of problems, as shown in Fig. 1. We name the model for predicting the trajectory of a single agent without considering interacting agents a single *marginal model*. In motion prediction literature, multimodality has become the standard practice to capture uncertainties into the future [1]–[4], where the marginal predictor outputs a set of trajectories (modes) to represent different driver behavior intentions. Each trajectory sequence is associated with a corresponding probability (mode probability) as the prediction confidence score. To overcome the issue of mode collapse, *post-hoc* processing methods such as non-maximum suppression [5] filtering are proposed to reject near-duplicated trajectories. In this work, we are

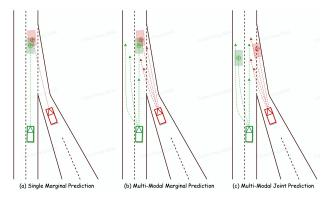


Fig. 1: A demonstration of different behavior prediction problems in a merging scenario. In single marginal prediction, the model predicts one future trajectory sequence for each agent without considering interactions. In multi-modal marginal prediction, the model gives multiple future predictions for each agent without considering the interactions. In multi-modal joint prediction, the model considers the collisions and selects the best potential routes. In multimodality settings, \oplus marks the mode with the highest probability.

particularly interested in the highly-interactive scenario of the prediction systems of Autonomous Vehicles (AVs), and this leads to the joint prediction of interactive vehicles, where multiple realizations of self-consistent future trajectories are generated. In our multi-modal joint prediction, the predictions of one agent are *conditionally inferred* [6] on other agents' predictions and vice versa. Therefore, our joint model learns to generate predictions in a sense that are aware of both past and future interactions.

Many recent publications adopt the graph-based feature extraction for interaction representation [5], [7], [8]. VectorNet [8] encodes high-precision map polylines as graph features and represents interactions via lower-order self-interactions and higher-order agent graph interactions. Target-driven trajectory prediction network [5] integrates VectorNet's interaction representation idea and further extends to multi-modal sense by presampling target points as anchors of predictions. HEAT adopts edge-enhanced graph attention to model the interaction [7]. M2I [1] proposes a sequential procedure for interactive motion prediction, which includes a classification of influencerreactor relations, and then a conditional predictor to generate predictions for the reactor.

In this work, we propose an end-to-end trajectory prediction framework for interactive motion prediction, build upon the

[†]Work done during an internship at Xsense.ai Inc.

¹School for Engineering of Matter, Transport & Energy, Arizona State University. 975 S. Myrtle Ave, Tempe, AZ 85281. Yutian.Pang@asu.edu ²Behavior Prediction Team, Xsense.ai Inc. 15070 Avenue of Science #100, San Diego, CA 92128. {zehuag1, binnanz}@xiaopeng.com

fine-tuned marginal motion prediction model. Similar to the marginal model, the proposed model takes embedded inputs from both dynamic and static-moving objects histories (cars, pedestrians, cyclists), roadmaps, etc. To bridge the gap between a marginal motion prediction and an interactive motion prediction, we propose a novel weighted attention mechanism for condition prediction of interactive agent trajectories and named it ProspectNet. One of our innovation is the introduction of a weight bias term to the compatibility function of simple attention mechanism. The weight bias term represents the conditional importance of predicted trajectory candidates from the interactive agent, so the joint encoding module can learn the probability distribution of the marginal prediction as a priori. A uniform probability importance score for each lane segment is also introduced for normalization. Another important building block of the end-to-end joint model is the pair-wise scoring module to post-hoc rank the paired trajectory candidates.

Our work explicitly models the interaction between interacting agents, by a specially designed attention mechanism, with a pair-wise trajectory candidates selection function for candidate selection. We examine the effectiveness of the proposed framework by comparing it with a fine-tuned marginal prediction model (Cartesian product between topK candidates of two agents). The usage of joint learning block is flexible and can be extended to stacked interactions and multi-agents. Different from existing literature, we do not have a heuristicbased pre-labeling procedure for influencer/reactor with different types of relations. Moreover, we only use the vectorized features in our implementation. To be more clear, we highlight our contributions here: (a) We propose a joint learning block where the weighted conditional attention mechanism is the core component. The joint learning block is introduced to the prediction embedding of the marginal model, as a sequential process. (b) We propose a pair-wise scoring module to select broadcasted topK candidate pairs from top N^2 pairs. (c) We show the marginal model largely improves the prediction capability in various scenarios through visualizations.

II. LITERATURE REVIEW

Trajectory prediction is a popular research topic in various engineering application domains including cars, pedestrians [9], ships [10], aircraft [11], etc. In this section, we will discuss the extensive motion prediction research for groundbased autonomous systems. We will start from common practices in motion prediction Section II-A, then extend to agent interaction modeling for conditional behavior prediction in Section II-B.

A. Motion Prediction in Behavior Prediction

Context Encoding acts as the initial step to extract features from raw input data, with deep neural networks (e.g., CNN [12], [13], RNNs [7], GNNs [8], [14]) for unsupervised feature extraction. The context encoding methods can be divided into two categories, rasterized methods and vectorized methods. Rasterized encoding treats the HD map and agent history tracks as images and adopts a CNN-based encoder to construct inputs to trajectory predictor/decoder. A typical practice is to represent timestamps as image kernels. Multipath and its variant [15], [16] use CNNs-based feature encoder for raster images. IntentNet [13] develops CNN-based feature encoder for both raster images and LiDAR points. DRF-Net [17] rasterizes map elements and augments agent encoding as inputs to the recursive discrete residual flow module. In contrast, sparse encoding (vectorized) methods treat each entity as a structured element set and adopt graph-based algorithm to extract features and learn element interactions. Vectorized methods develop rapidly with benefits from reduced training difficulty of fewer model parameters, and explicit scenario encoding for improved explainability in structured feature representations. VectorNet [8] is the pioneering research in this direction. It explicitly encodes the sparse element representations of agents/maps as graph features and adopts lower and higherorder interaction learning modules for modeling agent-to-agent and agent-to-map relations. TNT [5] and DenseTNT [18] further extend this concept by using sparse/dense anchor/goalbased trajectory predictors and considering multi-modality of driving intent. LaneGCN and LaneRCNN [14], [19] focus on modeling lane graph interactions and graph-to-graph interactions. Additionally, M2I [1] proposes to combine rasterized encoding and vectorized encoding for better feature representation and achieve state-of-the-art.

Target-Driven Trajectory Prediction TNT introduces presampled anchors from map segments and predicts trajectories based on anchors with probabilities. TNT demonstrates the efficiency of using the non-maximum suppression (NMS) [5] threshold to reject near-duplicate trajectories, such that diverse intents of the driver can be filtered from trajectory candidates. However, the sparse anchors in TNT fail to perfectly estimate the probability of roads. DenseTNT [18] improves the sparse goal-sampling procedure with dense goal probability estimation on the map. In DenseTNT, the dense goals are selected along the candidate road lanes that are classified based on the distance between goals and lanes. In the goal training stage, the goal probability is predicted through attention. The predicted trajectories will be based on the topK selected goal candidates. HOME [20] uses a similar goal-sampling idea but uses CNN to generate the probability heatmap. Generally, the goal-based idea has been explored in different settings toward various objectives [14], [21].

Multi-Modality is an approach to provoke uncertainty in behavior prediction. Multi-modal prediction aims to generate multiple plausible trajectories for the objective. Multimodal prediction is designed to handle uncertainty in motion prediction. The uncertainty comes from diverse behaviors of drivers, and dynamic traffic scenarios. In practice, multi-modal prediction is achieved by either randomized latent variables [22], or directly sampled from probability distributions (e.g., GMM [6], [23]) to get diverse predictions. These methods are sensitive to the model's pre-defined parameters/distributions. Alternatively, anchor/goal-based approaches make predictions based on the proposals and reduce computational difficulties by narrowing down the solution search space. We follow the second approach in this work.

B. Interaction Modeling in Conditional Behavior Prediction

Predicting trajectories considering interactions between two or more agents remains an open question in the topic of prediction. Existing methods can be divided into classical methods and deep learning based methods. Classical methods (e.g., Social Force models, Geometry-based methods) require hand-crafted features to capture multi-agent behaviors. They are less data-intensive with increased interpretability. Social Force models (guided by virtual repulsive and attractive forces) are built upon the assumption that pedestrians are missiondriven for destination navigation and collision avoidance [24]. However, Social Force models perform poorly on pedestrian prediction tasks [25]. Geometry-based models adopt optimization-based interactive prediction with the geometry of each agent [26], [27]. Classical methods require extensive feature engineering and are hard to generalize in different scenes [28]. Deep learning based methods show satisfactory performance compared with classical methods. Behavior CNN captures crowd behaviors using CNN [29]. Social pooling merges the latent space between nearby agents, which leads to a socially-aware prediction. GNNs, self-attention, and Transformer mechanisms are frequently introduced to leverage agent interactions [2], [22], [30]–[32]. Conditional predictions output future agent trajectories by conditioning on the nearby agent's planned or future trajectories.

In this work, we propose ProspectNet, a novel attention mechanism to explicitly represent conditional inference, in multi-modality fashion. ProspectNet adopts attention to model interactions between interactive agent pairs. The prediction of one agent is conditioned on all trajectory candidates of another agent, with adjusted attention score bias to avoid restricted search space and to represent candidate confidence. Different from the conditional trajectory predictor in M2I, our proposed model doesn't have a pre-labeled influencer and reactor, yet the joint learning block is newly proposed sequentially aligned after the marginal trajectory predictor.

III. METHODOLOGY

In this section, we discuss the problem setup and an overview of ProspectNet for the interactive motion prediction case. As shown in Fig. 2, our proposed framework contains a marginal learning block, a joint learning block, and a pairwise scoring module. We adopt a similar structure to TNT [5] as the baseline marginal learning block. For the simplicity of illustration, we focus on the case of two interactive agents, numbered 1 and 2. Firstly, each agent's map and trajectory encoding will be passed into the marginal learning block separately. The marginal learning block will output each agent's top N trajectory candidates, future trajectory embedding, and map embedding. Then, the joint learning block takes agent A's future trajectory embedding, agent B's prediction candidates, agent A's map embedding, and output updated agent A's future embedding. The embedding is further used to sample trajectory candidates from the predictor of marginal learning block. Lastly, the top N trajectory candidates for each agent are combined into N^2 pairs to be selected by the pair-wise scoring module. The final output dimension will be $\mathbb{R}^{2 \times K \times T \times 2}$, where K is the number of modes, T is prediction timestamps, and the last dimension is the coordinate dimension (2 in this work).

A. Problem Formulation

The objective of interactive motion prediction is to predict two agents (A&B) future T timestamps trajectories collaboratively. Researchers have proposed several methods to determine if the two agents are considered interactive. For instance, CBP [6] proposes to use mutual information to quantify the dependence between two time series. Several motion prediction datasets explicitly provide the interactive label for agents in a scene [33], [34]. In this work, we primarily focus on the interactive bahavior prediction problem for the Waymo Motion Prediction Dataset. For a given scenario, the future trajectory sequences for agent A are $\mathbf{S}_{\mathbf{A}}$ = $\{\mathbf{s}_{\mathbf{A}}^{i}$ \in $\mathbb{R}^{T \times 2}$: $i \in \{1, 2, ..., K\}$ for top K candidates, or $i \in$ $\{1, 2, ..., N\}$ for top N candidates before candidate selection. We use $\mathbf{x}_{\mathbf{A}} = \{\mathbf{m}_{\mathbf{A}}, \mathbf{c}_{\mathbf{A}}\}$ to represent context encoding, which consists of the map embedding $\mathbf{m}_{\mathbf{A}} \in \mathbb{R}^{H \times E}$ and agent embedding $\mathbf{c}_{\mathbf{A}} \in \mathbb{R}^{T \times E}$, where H is the number of features, and E is the embedding dimension. We use $\mathbf{p}_{\mathbf{A}} \in \mathbb{R}^{K \times 1}$ to denote the associate probability to each candidate of S_A .

Algorithm 1 Joint Learning Process

- Input: Agent embedding hA, hB; Context encoding each coordinate x_A , x_B ; Predicted trajectories S_A , S_B and associated probabilities p_A , p_A .
- **Objective:** Updated agent encoding $\hat{\mathbf{h}}_{\mathbf{A}}$, $\hat{\mathbf{h}}_{\mathbf{B}}$
- 1: for q in 0 to Q do
- Coordinate alignment: $\hat{\mathbf{s}}_{\mathbf{B}} \leftarrow \mathbf{s}_{\mathbf{B}}$ 2:
- 3: GRU embedding: $\tilde{\mathbf{s}_B} \leftarrow \mathsf{GRU}(\hat{\mathbf{s}_B})$
- $Q, K, V \leftarrow \mathbf{h}_{\mathbf{A}}, \tilde{\mathbf{s}_{\mathbf{B}}} \oplus \mathbf{x}_{\mathbf{A}}, \tilde{\mathbf{s}_{\mathbf{B}}} \oplus \mathbf{x}_{\mathbf{A}}$ 4:
- 5: Unified standard probability score for context encoding $\mathbf{x}_{\mathbf{A}}: \mathbf{p}_{\mathbf{X}\mathbf{A}} = (1/\mathbf{x}_{\mathbf{A}}.\mathbf{dim}[\mathbf{0}]).\mathbf{repeat}(\mathbf{x}_{\mathbf{A}}.\mathbf{dim}[-\mathbf{1}])$
- $K_b \leftarrow \mathbf{p_B.repeat}(\tilde{\mathbf{s_B.dim}}[-1]) \oplus \mathbf{p_{XA}}$ 6:
- $\mathbf{\hat{h}}_{\mathbf{A}} = \mathsf{WeightedAttention}(Q, K, V, K_b)$ 7: // Joint Learning for Agent A Above
- 8: Coordinate alignment: $\hat{s_A} \leftarrow s_A$
- 9: GRU embedding: $\mathbf{\tilde{s}_A} \leftarrow GRU(\mathbf{\hat{s}_A})$
- $Q, K, V \leftarrow \mathbf{h}_{\mathbf{B}}, \mathbf{s}_{\mathbf{A}} \oplus \mathbf{x}_{\mathbf{B}}, \mathbf{s}_{\mathbf{A}} \oplus \mathbf{x}_{\mathbf{B}}$ 10:
- Unified standard probability score for context encoding 11: $\mathbf{x}_{\mathbf{B}}: \mathbf{p}_{\mathbf{X}\mathbf{B}} = (1/\mathbf{x}_{\mathbf{B}}.\operatorname{dim}[\mathbf{0}]).\operatorname{repeat}(\mathbf{x}_{\mathbf{B}}.\operatorname{dim}[-1])$
- 12: $K_b \leftarrow \mathbf{p_A}.\mathbf{repeat}(\tilde{\mathbf{s_A}}.\mathbf{dim}[-1]) \oplus \mathbf{p_{XB}}$
- $\mathbf{h}_{\mathbf{B}} = \mathsf{WeightedAttention}(Q, K, V, K_b)$ 13: // Joint Learning for Agent B Above
- if Q > 1 then 14:
- $\mathbf{h_A},\,\mathbf{h_B} \leftarrow \mathbf{\hat{h}_A}, \mathbf{\hat{h}_B}$ 15:
- $(\mathbf{S}_{\mathbf{A}}, \mathbf{p}_{\mathbf{A}}), (\mathbf{S}_{\mathbf{B}}, \mathbf{p}_{\mathbf{B}}) \leftarrow \mathsf{Marginal}(\mathsf{h}_{\mathsf{A}}), \mathsf{Marginal}(\mathsf{h}_{\mathsf{B}})$ 16: end if
- 17:
- 18: end for
- 19: return $\hat{\mathbf{h}}_{\mathbf{A}}, \, \hat{\mathbf{h}}_{\mathbf{B}}$

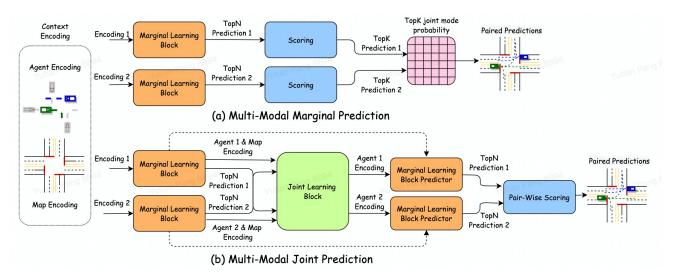


Fig. 2: **Overview of the ProspectNet**: In (a), the interactive pair predictions from the marginal prediction model. First, The marginal model parameter is fine-tuned. Then, the topK candidates from topN candidates of each agent will be scored. Finally, the topK pair candidate trajectories will be selected from the Cartesian product of K^2 paired candidates. In (b), the joint learning block updates each agent's marginal encoding with a weighted attention mechanism. The updated agent encoding is further used to sample N candidates of each agent. The pair-wise scoring block selects topK pair candidate trajectories.

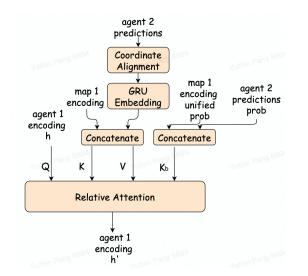


Fig. 3: Joint Learning Block (demonstration with agent A only): We propose relative attention to consider the attention score. The query (Q) matrix is the agent encoding. The key (K) and value (V) metrics are agents A map encoding and aligned agent B topN predictions. The weight for attention score is the unified agent A map encoding probability and agent B topN candidates probability.

B. Conditional Prediction

In this work, we use S_A and S_B to represent the set of multi-modal predictions for each agent, and s_A and s_B to represent an entry in the set. The problem of interactive motion prediction can be represented with conditional inference problem, as in Equation (1).

$$\mathbf{s}_{\mathbf{A}}^{\mathbf{i}} = p(\mathbf{s}_{\mathbf{A}}^{\mathbf{i}} | \mathbf{S}_{\mathbf{B}} = \sum_{i=0}^{N} \mathbf{s}_{\mathbf{B}}^{\mathbf{i}}, \mathbf{x}_{\mathbf{A}}), \quad \mathbf{s}_{\mathbf{A}}^{\mathbf{i}} \in \mathbf{S}_{\mathbf{A}}$$
(1)

Similarly, we apply the same notations to agent B and define the conditional inference of agent B as in Equation (2).

$$\mathbf{s}_{\mathbf{B}}^{\mathbf{i}} = p(\mathbf{s}_{\mathbf{B}}^{\mathbf{i}} | \mathbf{S}_{\mathbf{A}} = \sum_{i=0}^{N} \mathbf{s}_{\mathbf{A}}^{i}, \mathbf{x}_{\mathbf{B}}), \quad \mathbf{s}_{\mathbf{B}}^{i} \in \mathbf{S}_{\mathbf{B}}.$$
 (2)

It is worth noting the conditional prediction is conditioned on all N sampled trajectory candidates, with the pair-wise scoring module applied afterwards. Algorithm 1 listed the pseudo-code for the joint learning process. The joint learning module updates the agent embedding h_A , h_B with weight adjusted cross-attention mechanism, and we name it *weighted attention*. Q is the parameter determining the number of stacked *weighted attention* to enhance interactive learning.

WeightedAttention =
$$\frac{\text{softmax}(Q^T K + Q^T K_b)}{\sqrt{d_k}}V \qquad (3)$$

In practice, the trajectory predictor makes predictions by sampling from the learned latent spaces $\mathbf{h}_{\mathbf{A}}, \mathbf{h}_{\mathbf{B}} \in \mathbb{R}^{H \times E}$. The hidden spaces are *heatmaps* [18] to represent the possible lanes the agent is following through an attention mechanism. The goal samples are further inferred through a probability estimation module. Finally, The predictor regresses the trajectory sequences corresponding to each selected goal. For agent A, the conditional inference is achieved by updating $\mathbf{h}_{\mathbf{A}}$ with predicted trajectory candidates of agent B. That is, we are looking for $p(\hat{\mathbf{h}}_{\mathbf{A}})$ in Equation (4),

$$p(\mathbf{h}_{\mathbf{A}}) = p(\mathbf{h}_{\mathbf{A}} | \mathbf{\tilde{s}_{B}}, \mathbf{x}_{\mathbf{A}})$$
(4)

where $\tilde{\mathbf{s}_B}$ is the trajectories $\mathbf{s}_B \in \mathbf{S}_B$ shifted to agent A's coordinate. We inference $p(\hat{\mathbf{h}_A}), p(\hat{\mathbf{h}_B})$ through *weighted attention* as in Equation (3). In Equation (3), Q is the agent's embedding, K and V are aligned interactive agent's prediction embedding concatenated with feature encoding. K_b is the mode probability score for each agent prediction concatenated with the normalized feature encoding score. Details are listed in Algorithm 1.

C. Pair-Wise Scoring

The pair-wise scoring module is to select topK trajectory candidate pairs from sampled trajectories. Figure 4 shows the structure of the pair-wise scoring module. The broadcasted top N^2 trajectory pairs ($\mathbf{s}_A, \mathbf{s}_B$) are concatenated with agent encoding ($\hat{\mathbf{h}}_A, \hat{\mathbf{h}}_B$) as the input to the two-layer MLPs (ψ). In trajectory scoring, we estimate the difference between ground truth and predictions for the entire sequence. We use the maximum entropy model to score topK trajectory pairs, similar to VectorNet but with extended dimensions. For the maximum entropy model, the loss is defined as the cross-entropy loss (Θ_{CE}) between the predicted scores and the ground truth scores (Equation (5)).

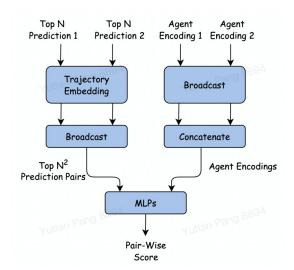


Fig. 4: Pair-Wise Scoring: A simple two-layer MLP is adopted to output the pair-wise score. The MLP takes two inputs, the broadcasted top N^2 trajectory pairs, and each agent's encoding.

$$\mathcal{L}_{score} := \Theta_{CE}(\hat{\psi}(\mathbf{s}_{\mathbf{A}}, \hat{\mathbf{h}}_{\mathbf{A}}, \mathbf{s}_{\mathbf{B}}, \hat{\mathbf{h}}_{\mathbf{B}}), \mathcal{D}(\mathbf{s}_{\mathbf{A}}, \mathbf{s}_{\mathbf{B}}))$$
(5)

Different to single motion prediction in VectorNet, we use averaged l_{∞} norm for trajectory pair in \mathcal{D} .

$$\mathcal{D}(\mathbf{s}_{\mathbf{A}}, \mathbf{s}_{\mathbf{B}}) = \frac{\exp(-(l_{\infty}(\mathbf{s}, \mathbf{s}^{\mathbf{GT}}))/2\alpha)}{\sum_{\mathbf{s}'} \exp((-l_{\infty}(\mathbf{s}', \mathbf{s}^{\mathbf{GT}}))/2\alpha)}$$
(6)

where $l_{\infty}(\mathbf{s}, \mathbf{s}^{\mathbf{GT}})$ is the averaged infinity norm of two interactive agents,

$$l_{\infty}(\mathbf{s}, \mathbf{s}^{\mathbf{GT}}) = \frac{1}{2} (l_{\infty}(\mathbf{s}_{\mathbf{A}}, \mathbf{s}_{\mathbf{A}}^{\mathbf{GT}}) + l_{\infty}(\mathbf{s}_{\mathbf{B}}, \mathbf{s}_{\mathbf{B}}^{\mathbf{GT}}))$$
(7)

To determine the final topK trajectory candidate pairs after obtaining the trajectory score, we use the duplicate trajectory rejection mechanism. We first sort the trajectory candidate pairs based on their score, then find the next available candidate pair satisfying the separation threshold. We decay the threshold by a factor and repeat this process if there are no K pairs satisfying the threshold.

IV. EXPERIMENTS

In this section, we introduce the procedure we performed to process the Waymo Motion Prediction Dataset for interactive prediction training as the feature engineering study of this research Section IV-B. Finally, we show our interactive prediction results Section IV-D.

A. Dataset

We use Waymo Motion Prediction Data [34] from the Waymo Open Motion Dataset (WOMD) to demonstrate the effectiveness of ProspectNet. WOMD is by far the largest public dataset intended for motion prediction research. It contains over 570 hours of driving data and spans over 1,750km of roadways. The essential problem in WOMD is to predict the future 8 seconds positions given agents' 1-second histories sampled at 10Hz. WOMD provides test datasets for both single and interactive predictions and online data challenges for comparisons with state-of-the-art. However, the training set is kept the same for different prediction problems, with up to 8 prediction labels in each scene. Thus, the procedures for WOMD raw data processing and the determination of interactive pairs are the two fundamental problems for interactive behavior prediction.

B. Feature Engineering

Feature engineering is fundamental for deep learning practices. Good quality of data guarantees the success of the data-driven model, while a larger amount of data helps with generalizability. In this work, we perform feature processing from two aspects, (a) The quality of target samples. (b) The selection of interacting agents in the training set of Waymo Motion Prediction Dataset.

Interaction Pairs In the WOMD training/validation set, the interactive pairs are not explicitly given. Thus we need to search at most C_8^2 agent pairs for interactions. We use a heuristic-based method to determine interaction pairs in the WOMD training set. For any two predictable agents A and B in a scene, their ground truth trajectories are s_A^{GT} and s_A^{GT} . We find the closest distance in the future locations of s_A^{GT} and s_A^{GT} . If the closest l_2 distance in future timestamps is below the threshold (e.g., 5 meters in our case), we save the pair feature as the training set for interactive modeling (Equation (8)).

$$d_{min} = \min_{t=10}^{T} \quad l_2(\mathbf{s}_{\mathbf{A}}^{\mathbf{GT}}, \mathbf{s}_{\mathbf{B}}^{\mathbf{GT}}) < 5$$
(8)

Target Samples are the sampled destination points in targetdriven predictors. Target driven method helps with enhancing multi-modality by performing regression conditioned on targets. Conversely, the training regressor suffers from mode averaging. In this work, targets are the sampled locations of (x, y) an agent probably will reach at the last timestamp of T. As discussed in Section III-B, the trajectory predictor predicts a distribution of targets as location choices in the final timestamp. Under the assumption that the vehicles will not deviate far away from targets, we uniformly sample points based on the map centerlines. If we denote the offsets to centerlines as δx and δy . Then the sampled targets are $\Gamma \in$ $\mathbb{R}^{N} = \{\tau^{\kappa}\} = \{(x^{\kappa}, y^{\kappa}) + (\delta x^{\kappa}, \delta y^{\kappa}) : \kappa \in \{1, 2, ..., N\}\}.$ In practice, we have several parameters controlling the sampling procedure: (a) The number of targets we want to sample. (b) The range of target samples (after coordinate alignment). (c) The range radius for searchable lanes. (d) The range radius for objects. For evaluation of target quality, we use the best mode displacement (BMD) on WOMD validation set, which is the minimum offsets of the sample targets. We can refer to Appendix. A. for detailed experiment records. As in Figure 5, we select a parameter set with lower BMD for both interactive agents.

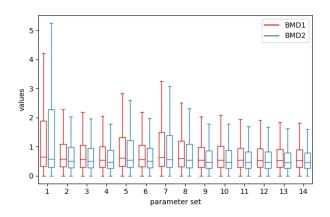


Fig. 5: Boxplot of BMDs for 14 parameter sets in targets generation. Y-axis in meters.

C. Evaluation Metrics

Similar to WOMD, we use the pair-wise evaluation metrics for multi-modal motion prediction. **minADE** and **minFDE** compute the minimum average/final displacement error of the best prediction mode. It is worth pointing out that the best mode in minADE is not necessary the best mode in minFDE, and vice versa. **OverlapRate** calculate the possible overlap between the predicting agent and other agents in the best mode by considering the Intersection over Union (IoU) for each agent with shapes. **MissRate** computes the possibility of neither mode making a correct prediction within a range of the ground truth, with speed adjustment to the range threshold. **Mean average precision (mAP)** is a general measure of the model performance by calculating the area under the precisionrecall curve, where MissRate is used to define true positives.

TABLE I: Marginal Model v.s. Joint Model on the validation set

	minADE	minFDE	MissRate	OverlapRate	mAP			
Marginal	4.499	12.596	0.816	0.378	0.045			
Joint	3.012	8.118	0.826	0.416	0.115			
^a The metrics are evaluated on the validation set.								

^bThe validation set only considers vehicles.

D. Results

As shown in Figure 2(b), the joint learning model learns the interactions by updating the agent's embedding **h** through *weighted attention*, and we name it ProspectNet. The updated agent embedding is further fed into the trajectory predictor to get paired predictions. To demonstrate the improved capability of our proposed method, we compare it with the marginal prediction baseline model in Figure 2(a). We adapt the marginal model for two agents by calculating the Cartesian Product of mode probabilities to get the *naive* joint mode probability, and we get the topK predicted trajectories for interactive pairs. We compare the performance of Figure 2(a) and Figure 2(b) and list the results in Table I. For this comparison, we first fine-tune the marginal model towards single motion prediction state-ofthe-art, then use the same model parameters to train the joint model for a fair comparison.


TABLE II: Comparison with other methods.

	minADE	minFDE	MissRate	OverlapRate	mAP				
Validation Set									
Scene Transformer	1.72	3.99	0.49	-	0.11				
M2I	-	5.49	0.55	-	0.18				
ProspectNet	3.01	8.12	0.83	-	0.12				
Test Set									
Scene Transformer	1.76	4.08	0.50	0.28	0.10				
M2I	2.50	5.65	0.57	0.39	0.16				
HeatRM4	2.93	7.20	0.80	0.46	0.07				
Waymo LSTM Baseline	4.52	12.40	0.87	0.56	0.01				


^aThe results here only consider vehicles.

^bThe test set results are obtained from motion challenge leaderboard.

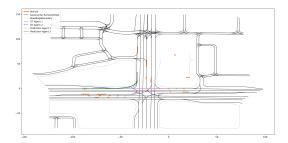
We present the statistical comparison of ProspectNet with other SOTA models on interactive motion prediction in Table II. We show that ProspectNet achieves comparable performance against other SOTA benchmarks. Additionally, ProspectNet appears to have superior prediction capability, even surpassing SceneTransformer, in terms of mAP. A large portion of the benefits come from the conditional inference process. Additionally, we visualize several scenes as corner cases to demonstrate the interaction-aware prediction in Figure 6. We show that the joint learning process can improve high interaction predictions, especially in yielding/following scenarios. In some scenarios, the joint model may give *overconservative* predictions to reduce potential conflict. These types of behaviors may not always match the ground truth




(a) Marginal Model Prediction for Scenario ID: 360b21f165487005




(c) Marginal Model Prediction for Scenario ID: 8dd03cf09f4ae271



(e) Marginal Model Prediction for Scenario ID: b1aece8720878be2



(b) Joint Model Prediction for Scenario ID: 360b21f165487005



(d) Joint Model Prediction for Scenario ID: 8dd03cf09f4ae271



(f) Joint Model Prediction for Scenario ID: b1aece8720878be2

Fig. 6: Visualization of corner cases. Left: marginal learning predictions. Right: joint learning predictions. Ground truths are in dashed lines. The multi-modal predictions of agents are marked in green and violet. Other nearby vehicles are in gold. The final timestamp of the best mode for both agents is marked with \star , with a bounding box representing vehicle shapes. In (a)&(b), the right turn agent's joint prediction is yielding to the straight traffic, matching the ground truth. (c)&(d) is the following scenario, the joint prediction of the following vehicle is keeping a safe distance to the leading vehicle, matching the ground truth. In (e)&(f), the joint model forces agent A to have a right turn intent to avoid high interactions.

but are reasonable, as in Figure 6(e)&(f). More corner cases are included in Appendix B.

V. DISCUSSIONS

The proposed end-to-end ProspectNet model can be extended to multi-agents interactive prediction. The joint learning block in Figure 2 can be generalized to conditional encoding of multiple agents by extending the attention layer dimension in Algorithm 1. In Algorithm 1, the key-value tensor pairs will be expand to include the predicted trajectories of all interacting agents. For three interacting agents (A, B, C), during updating the encoding of agent, $K, V \leftarrow \tilde{\mathbf{s}_B} \oplus \tilde{\mathbf{s}_C} \oplus \mathbf{x}_A$. Similarly, the biased key tensor pairs need to concatenate predicted trajectory probabilities to match the dimension in Equation (3). Also, the scoring function can be straightly adjusted to multi-agents candidates selection function. However, the proposed joint scoring function has exponential complexity increase in the broadcast phase of Figure 3. The experiments of multiple interacting agents are beyond the scope of this paper, and the WOMD behavior prediction dataset also limit the problem setup to interactive agent pairs. We leave them as the major studies to investigate in the future.

Different than M2I [1], we treat each agent in the interactive

pairs equally. We believe the interactive agents are equally interacted even if there are clearly defined right-of-ways. When building real-world safety critical applications, we should think about the problem from practical perspective. The agent who has the right-of-ways should always pay attention to nearby agents on the road, in case something unexpected happened (and it's very likely to encounter reckless driver on the road). In real-world, we shouldn't make the assumption that everyone follows the moral standards and behave as what's required, and it's very not likely to be happen. Regarding the model itself, we treat each agent equally interacted doesn't mean the learned policy treat each agent equally. Our proposed module try to perform cross attention on each agent's embedding space to force them be aware of each other. If the traffic rules are retained within the real-world data, the model is certainly able to capture them. For example, the multi-modal prediction results for the agent with right-of-ways could output predictions based on the regulations, or trying to avoid the other interacting agent for safety assurance (with a smaller mode probability). With manually defined influencer-reactor relationships, the prediction won't consider alternative routes but hold the current right-of-ways. This intuition also guides the development of the model architecture. For instance, the evaluation of interactive trajectory pair predictions has equal weight towards the calculation of pair-wised prediction infinity norms. The usage of 2-layer MLP and ψ follow the original target-driven prediction paper (TNT) where a detailed explanation is given.

A. Insights

Our method has limitations and can be further improved in many aspects. We give a few potential research directions here.

- We are expecting a performance improvement by finetuning the parameters of the interactive model. Currently, we are using the same model parameters for both the marginal model and joint model to show the effectiveness of the proposed joint learning block. However, to achieve a better performance, we can adjust the embedding dimensions, the number of stacked *weighted attention* modules, the learning schedulers, etc. By performing an extensive parametric study, the joint model performance can be improved.
- During the feature processing, we are using the heuristicbased method to select an interacting agent within the training dataset. The heuristic largely impacted the quality of the training set of the model, while the training set is the most critical factor towards a good model. We propose to try different feature selection metrics for the preparation of the training data, for instance, *mutual information* or *degree of influence* [6], [34].
- Interactive trajectory prediction is a less-explored area. The literature on interactive trajectory prediction assumes there are only two interacting agents on operation. Multiagent interactions or dynamic changing of interactive

agents scenarios would definitely be the future research directions to the community.

- There are potential improvements in the pair-wise scoring module. For instance, we can perform a parametric study on the selection of norms on different timestamps. We can alternate the l_{∞} norm to the Euclidean norm, or l_0 norm, and adjust the timestamps to calculate the difference.
- The trajectory selection function of non-maximum suppression can be further investigated. At this point, we can apply different speed penalized selection thresholds on the driving direction and its tangent direction to reflect the impact of the vehicle speed profile.
- We haven't looked into alternative trajectory predictors to study the generalizability of the proposed joint learning framework. Similar to this work, ProspectNet can be applied to the latent space for any marginal predictor.

VI. CONCLUSIONS

In summary, we propose an interactive motion prediction model, ProspectNet. For interaction-aware prediction, the realization of conditional inference is crucial. In ProspectNet, we perform conditional inference within the joint learning block, where we propose a novel weighted attention mechanism to update the agent's trajectory latent spaces from the marginal learning model. The updated agent representation for both agents is aware of all the topN predicted future positions of the interacting agent. Consequently, ProspectNet outputs interaction-aware of the sampled trajectories. We show that our proposed model achieves performance improvement by comparing it with a single motion prediction model through experiments on the Waymo Motion Prediction Dataset. The high mAP without extensive parameters tuning demonstrates that ProspectNet is good at capturing interactions through explicit interaction modeling, which gives insights for future studies. Additionally, we show that ProspectNet achieves comparable performance to the state-of-the-art. Furthermore, we visualize the predictions for several scenarios in the test set. These visualizations demonstrate the effectiveness of our proposed learning framework.

ACKNOWLEDGMENT

The authors thank the support from Xsense.ai Inc.

REFERENCES

- Q. Sun, X. Huang, J. Gu, B. C. Williams, and H. Zhao, "M2i: From factored marginal trajectory prediction to interactive prediction," *arXiv* preprint arXiv:2202.11884, 2022.
- [2] J. Ngiam, B. Caine, V. Vasudevan, Z. Zhang, H.-T. L. Chiang, J. Ling, R. Roelofs, A. Bewley, C. Liu, A. Venugopal *et al.*, "Scene transformer: A unified multi-task model for behavior prediction and planning," *arXiv e-prints*, pp. arXiv–2106, 2021.
- [3] Y. Liu, J. Zhang, L. Fang, Q. Jiang, and B. Zhou, "Multimodal motion prediction with stacked transformers," in *Proceedings of the IEEE/CVF Conference on Computer Vision and Pattern Recognition*, 2021, pp. 7577–7586.
- [4] S. Casas, C. Gulino, S. Suo, and R. Urtasun, "The importance of prior knowledge in precise multimodal prediction," in 2020 IEEE/RSJ International Conference on Intelligent Robots and Systems (IROS). IEEE, 2020, pp. 2295–2302.

- [5] H. Zhao, J. Gao, T. Lan, C. Sun, B. Sapp, B. Varadarajan, Y. Shen, Y. Shen, Y. Chai, C. Schmid *et al.*, "Tht: Target-driven trajectory prediction," *arXiv preprint arXiv:2008.08294*, 2020.
- [6] E. Tolstaya, R. Mahjourian, C. Downey, B. Vadarajan, B. Sapp, and D. Anguelov, "Identifying driver interactions via conditional behavior prediction," in 2021 IEEE International Conference on Robotics and Automation (ICRA). IEEE, 2021, pp. 3473–3479.
- [7] X. Mo, Z. Huang, and C. Lv, "Multi-modal interactive agent trajectory prediction using heterogeneous edge-enhanced graph attention network," in *Workshop on Autonomous Driving, CVPR*, vol. 6, 2021, p. 7.
- [8] J. Gao, C. Sun, H. Zhao, Y. Shen, D. Anguelov, C. Li, and C. Schmid, "Vectornet: Encoding hd maps and agent dynamics from vectorized representation," in *Proceedings of the IEEE/CVF Conference on Computer Vision and Pattern Recognition*, 2020, pp. 11525–11533.
- [9] C. Yu, X. Ma, J. Ren, H. Zhao, and S. Yi, "Spatio-temporal graph transformer networks for pedestrian trajectory prediction," in *European Conference on Computer Vision*. Springer, 2020, pp. 507–523.
- [10] L. P. Perera, P. Oliveira, and C. G. Soares, "Maritime traffic monitoring based on vessel detection, tracking, state estimation, and trajectory prediction," *IEEE Transactions on Intelligent Transportation Systems*, vol. 13, no. 3, pp. 1188–1200, 2012.
- [11] Y. Pang, X. Zhao, J. Hu, H. Yan, and Y. Liu, "Bayesian spatiotemporal graph transformer network (b-star) for multi-aircraft trajectory prediction," *Knowledge-Based Systems*, p. 108998, 2022.
- [12] H. Cui, V. Radosavljevic, F.-C. Chou, T.-H. Lin, T. Nguyen, T.-K. Huang, J. Schneider, and N. Djuric, "Multimodal trajectory predictions for autonomous driving using deep convolutional networks," in 2019 International Conference on Robotics and Automation (ICRA). IEEE, 2019, pp. 2090–2096.
- [13] S. Casas, W. Luo, and R. Urtasun, "Intentnet: Learning to predict intention from raw sensor data," in *Conference on Robot Learning*. PMLR, 2018, pp. 947–956.
- [14] W. Zeng, M. Liang, R. Liao, and R. Urtasun, "Lanercnn: Distributed representations for graph-centric motion forecasting," in 2021 IEEE/RSJ International Conference on Intelligent Robots and Systems (IROS). IEEE, 2021, pp. 532–539.
- [15] Y. Chai, B. Sapp, M. Bansal, and D. Anguelov, "Multipath: Multiple probabilistic anchor trajectory hypotheses for behavior prediction," *arXiv* preprint arXiv:1910.05449, 2019.
- [16] B. Varadarajan, A. Hefny, A. Srivastava, K. S. Refaat, N. Nayakanti, A. Cornman, K. Chen, B. Douillard, C. P. Lam, D. Anguelov *et al.*, "Multipath++: Efficient information fusion and trajectory aggregation for behavior prediction," *arXiv preprint arXiv:2111.14973*, 2021.
- [17] A. Jain, S. Casas, R. Liao, Y. Xiong, S. Feng, S. Segal, and R. Urtasun, "Discrete residual flow for probabilistic pedestrian behavior prediction," in *Conference on Robot Learning*. PMLR, 2020, pp. 407–419.
- [18] J. Gu, C. Sun, and H. Zhao, "Densetnt: End-to-end trajectory prediction from dense goal sets," in *Proceedings of the IEEE/CVF International Conference on Computer Vision*, 2021, pp. 15 303–15 312.
- [19] M. Liang, B. Yang, R. Hu, Y. Chen, R. Liao, S. Feng, and R. Urtasun, "Learning lane graph representations for motion forecasting," in *European Conference on Computer Vision*. Springer, 2020, pp. 541–556.
- [20] T. Gilles, S. Sabatini, D. Tsishkou, B. Stanciulescu, and F. Moutarde, "Home: Heatmap output for future motion estimation," in 2021 IEEE International Intelligent Transportation Systems Conference (ITSC). IEEE, 2021, pp. 500–507.
- [21] C. Choi, A. Patil, and S. Malla, "Drogon: A causal reasoning framework for future trajectory forecast," *arXiv preprint arXiv:1908.00024*, vol. 2, no. 3, p. 4, 2019.
- [22] C. Tang and R. R. Salakhutdinov, "Multiple futures prediction," Advances in Neural Information Processing Systems, vol. 32, 2019.
- [23] S. Khandelwal, W. Qi, J. Singh, A. Hartnett, and D. Ramanan, "What-if motion prediction for autonomous driving," *arXiv preprint* arXiv:2008.10587, 2020.
- [24] D. Helbing and P. Molnar, "Social force model for pedestrian dynamics," *Physical review E*, vol. 51, no. 5, p. 4282, 1995.
- [25] M. Kuderer, H. Kretzschmar, C. Sprunk, and W. Burgard, "Feature-based prediction of trajectories for socially compliant navigation." in *Robotics: science and systems*, 2012.
- [26] Y. Luo, P. Cai, A. Bera, D. Hsu, W. S. Lee, and D. Manocha, "Porca: Modeling and planning for autonomous driving among many pedestrians," *IEEE Robotics and Automation Letters*, vol. 3, no. 4, pp. 3418–3425, 2018.

- [27] J. Van Den Berg, S. J. Guy, M. Lin, and D. Manocha, "Reciprocal nbody collision avoidance," in *Robotics research*. Springer, 2011, pp. 3–19.
- [28] Y. Huang, H. Bi, Z. Li, T. Mao, and Z. Wang, "Stgat: Modeling spatialtemporal interactions for human trajectory prediction," in *Proceedings* of the IEEE/CVF International Conference on Computer Vision, 2019, pp. 6272–6281.
- [29] S. Yi, H. Li, and X. Wang, "Pedestrian behavior understanding and prediction with deep neural networks," in *European Conference on Computer Vision*. Springer, 2016, pp. 263–279.
- [30] N. Kamra, H. Zhu, D. K. Trivedi, M. Zhang, and Y. Liu, "Multi-agent trajectory prediction with fuzzy query attention," *Advances in Neural Information Processing Systems*, vol. 33, pp. 22530–22541, 2020.
- [31] L. L. Li, B. Yang, M. Liang, W. Zeng, M. Ren, S. Segal, and R. Urtasun, "End-to-end contextual perception and prediction with interaction transformer," in 2020 IEEE/RSJ International Conference on Intelligent Robots and Systems (IROS). IEEE, 2020, pp. 5784–5791.
- [32] V. Kosaraju, A. Sadeghian, R. Martín-Martín, I. Reid, H. Rezatofighi, and S. Savarese, "Social-bigat: Multimodal trajectory forecasting using bicycle-gan and graph attention networks," *Advances in Neural Information Processing Systems*, vol. 32, 2019.
- [33] W. Zhan, L. Sun, D. Wang, H. Shi, A. Clausse, M. Naumann, J. Kummerle, H. Konigshof, C. Stiller, A. de La Fortelle *et al.*, "Interaction dataset: An international, adversarial and cooperative motion dataset in interactive driving scenarios with semantic maps," *arXiv preprint arXiv:1910.03088*, 2019.
- [34] S. Ettinger, S. Cheng, B. Caine, C. Liu, H. Zhao, S. Pradhan, Y. Chai, B. Sapp, C. R. Qi, Y. Zhou *et al.*, "Large scale interactive motion forecasting for autonomous driving: The waymo open motion dataset," in *Proceedings of the IEEE/CVF International Conference on Computer Vision*, 2021, pp. 9710–9719.

APPENDIX

A. Target Generation Parameters

This is to list the parametric study mentioned during the feature preparation process, as discussed in Sec IV-B.

Parameter Set Number	Number of Target	Range of Target	Radius of Lane	Radius of Object	BMD1:Mean	BMD1:Median	BMD1:75%	BMD1:90%	BMD2:Mean	BMD2:Median	BMD2:75%	BMD2:90%
#1	8000	[-100.0, 50.0, -80.0, 80.0]	80	60	9.87	0.65	1.89	40.60	9.54	0.58	2.29	38.73
#2	8000	[-150.0, 100.0, -100.0, 100.0]	160	120	3.30	0.58	1.10	3.28	3.02	0.51	0.98	2.71
#3	8000	[-200.0, 100.0, -150.0, 150.0]	160	120	3.05	0.57	1.07	2.36	2.81	0.50	0.95	2.00
#4	10000	[-200.0, 100.0, -150.0, 150.0]	160	120	2.24	0.55	1.00	1.84	1.96	0.48	0.88	1.63
#5	6000	[-150.0, 100.0, -100.0, 100.0]	120	100	6.00	0.62	1.33	21.29	5.69	0.55	1.22	21.26
#6	8000	[-300.0, 200.0, -200.0, 200.0]	200	200	2.90	0.57	1.06	2.11	2.73	0.51	0.96	1.98
#7	6000	[-200.0, 100.0, -150.0, 150.0]	100	100	7.58	0.63	1.50	30.22	7.24	0.56	1.41	28.20
#8	6000	[-200.0, 100.0, -150.0, 150.0]	160	120	4.45	0.60	1.20	8.68	4.31	0.54	1.10	9.26
#9	10000	[-200.0, 100.0, -100.0, 100.0]	160	120	2.21	0.55	1.00	1.83	1.94	0.48	0.88	1.61
#10	12000	[-200.0, 100.0, -150.0, 150.0]	140	100	2.52	0.55	1.02	2.04	2.12	0.48	0.88	1.74
#11	12000	[-200.0, 100.0, -100.0, 100.0]	160	120	1.73	0.54	0.96	1.67	1.47	0.47	0.84	1.47
#12	12000	[-200.0, 100.0, -100.0, 100.0]	200	200	1.38	0.54	0.94	1.56	1.23	0.47	0.83	1.42
#13	16000	[-200.0, 100.0, -100.0, 100.0]	200	200	0.99	0.53	0.91	1.47	0.87	0.46	0.80	1.34
#14	20000	[-200.0, 100.0, -100.0, 100.0]	200	200	0.94	0.52	0.91	1.47	0.81	0.46	0.80	1.33

TABLE III: Experiment Records for Target Samples

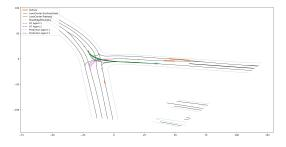
B. Interaction Scenarios Visualization

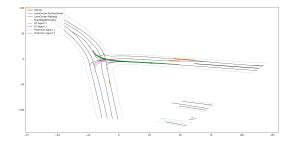
In this section, we visualize several scenarios in Waymo Interactive Motion Prediction Dataset. All lines are rotated back to agent A's coordinate system. The line legends can be found in the upper-left corner. For abbreviation, we use *the marginal model* to stand for the Cartesian product of two single motion prediction model outputs and use the *joint model* to represent the interactive motion prediction model.

- For marginal model visualization, each agent's top 6 trajectory candidates are drawn, with the corresponding vehicle shape visualized on the destination of the highest probability mode ($T_{pred} = 8s$).
- For joint model visualization, top 6 trajectory candidate pairs are drawn, with vehicle shape visualized on the destination of the highest probability pairs ($T_{pred} = 8s$).

Moreover, we separate these visualizations into different categories for classified illustrations.

Joint model matches the ground truth and shows higher prediction capability.

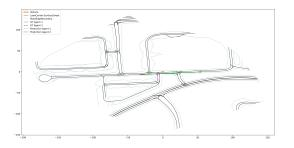


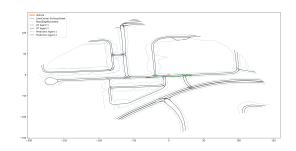


(a) Marginal Model Prediction for Scenario ID: b4dfa76ba3ab3b02

(b) Joint Model Prediction for Scenario ID: b4dfa76ba3ab3b02

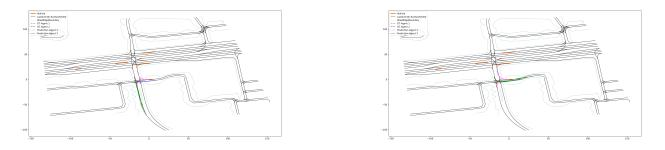
Fig. 7: During a highly interactive two-left-turn scenario, the joint prediction of agent A yields to agent B, matching the ground truth.



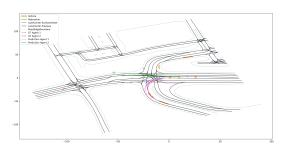


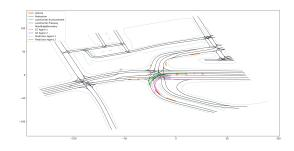
(a) Marginal Model Prediction for Scenario: cda124af5393dff4
 (b) Joint Model Prediction for Scenario ID: cda124af5393dff4
 Fig. 8: Agent A's joint prediction is yielding to the straight traffic by adjusting speed, matching the ground truth.

Joint modal deviates from ground truth due to high interaction.




(a) Marginal Model Prediction for Scenario: 6b011fa4a87377e3
 (b) Joint Model Prediction for Scenario ID: 6b011fa4a87377e3
 Fig. 9: The joint prediction model is aware of the two-left-turns scenario and matches the ground truth







(a) Marginal Model Prediction for Scenario: 4389c3b5fd11d3b7
 (b) Joint Model Prediction for Scenario ID: 4389c3b5fd11d3b7
 Fig. 10: The joint prediction model is aware of the two-left-turns scenario and matches the ground truth



(a) Marginal Model Prediction for Scenario: c23ca2936c737633
 (b) Joint Model Prediction for Scenario ID: c23ca2936c737633
 Fig. 11: The joint model predicts lane change in a two-right-turns scenario while the ground truth is not switching lanes.

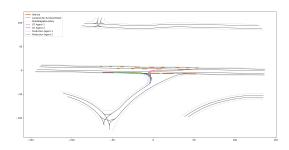





(a) Marginal Model Prediction for Scenario: 48aa99ecbb9bbbb3

(b) Joint Model Prediction for Scenario ID: 48aa99ecbb9bbbb3

Fig. 12: The joint prediction is aware of the complicated situation but failed to make a correct prediction. agent A's top mode hesitate before the trajectory intersection point.





(a) Marginal Model Prediction for Scenario: 42cc950c45c6c043
 (b) Joint Model Prediction for Scenario ID: 42cc950c45c6c043
 Fig. 13: The joint model forces the prediction to change intent to avoid conflicts but deviates from the ground truth.