## **Prompt Tuning with Soft Context Sharing for Vision-Language Models**

Kun Ding<sup>13</sup> Ying Wang<sup>13</sup> Pengzhang Liu<sup>4</sup> Qiang Yu<sup>3</sup> Haojian Zhang<sup>2</sup> Shiming Xiang<sup>13</sup> Chunhong Pan<sup>3</sup>

<sup>1</sup>State Key Laboratory of Multimodal Artificial Intelligence Systems, CASIA, Beijing, China

<sup>2</sup>Engineering Laboratory for Intelligent Industrial Vision, CASIA, Beijing, China

<sup>3</sup>Research Center of Aerospace Information, CASIA, Beijing, China

<sup>4</sup>JD.com, Beijing, China

{kun.ding,qiang.yu,zhanghaojian2014}@ia.ac.cn
{ywang,smxiang,chpan}@nlpr.ia.ac.cn liupengzhang@jd.com

#### Abstract

Vision-language models have recently shown great potential on many tasks in computer vision. Meanwhile, prior work demonstrates prompt tuning designed for visionlanguage models could acquire superior performance on few-shot image recognition compared to linear probe, a strong baseline. In practice, many few-shot tasks are inherently correlated, particularly within specialized domains. However, such information is overlooked previously. Inspired by the fact that modeling task relationship by multitask learning can usually boost performance, we propose a novel method SoftCPT (Soft Context Sharing for Prompt Tuning) to tune pre-trained vision-language models on multiple target few-shot tasks jointly. Specifically, we design a task-shared meta network to generate prompt context for each task using task name together with a learnable task context as input. The parameters of this meta network as well as the task context are tuned on the joint training set of all tasks. As such, the prompt context of all tasks will be shared in a soft manner. Extensive experiments across four multi-task few-shot datasets covering 44 tasks and 1593 categories demonstrate that SoftCPT significantly outperforms single-task prompt tuning methods, highlighting the effectiveness of multi-task learning for vision-language prompt tuning.

## 1. Introduction

Vision-language models (VLMs) [1, 2] especially the contrastive learning based ones [2, 3] pre-trained on large-scale image-text pairs collected from the web have recently obtained extensive attention. Increasing evidences indicate that improved performance can be achieved by transferring knowledge from VLMs to various computer vision tasks,

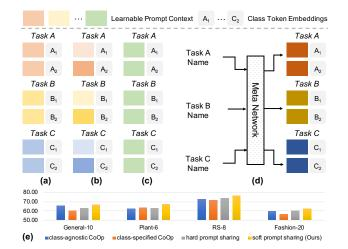


Figure 1. A conceptual comparison of different prompt tuning methods. (a) class-agnostic CoOp, (b) class-specified CoOp, (c) hard prompt sharing for CoOp, (d) our soft prompt sharing, (e) average performances on four datasets. In (a)-(d), we assume there are 2 classes per task and shared prompt contexts are in the same color.

such as zero/few shot recognition [2, 4-6], detection [7-9] and segmentation [10-12].

Provided with pre-trained VLMs, how to adapt their implicit knowledge to various downstream tasks becomes an essential problem. Recently, Zhou et al. [5] introduced CoOp, a method that incorporates prompt tuning, originally developed in NLP [13–15], into computer vision to tackle the challenge of few-shot image recognition. In CoOp, a learnable context comprising several vectors is concatenated with the token embeddings of class names. These resultant embeddings are then fed into a text encoder to generate classifier weights. Notably, both the parameters of image and text encoder are frozen during training. Meanwhile, for a certain few-shot task, all classes can share a unified prompt context in a class-agnostic way or each class can learn its own prompt context in a class-specified way. According to their findings, CoOp can achieve improved accuracy against a strong baseline of linear probe [16], thus paving a novel path in addressing the visual few-shot recognition problem.

The above "pre-train then prompt-tune" paradigm suggests that for some specialized areas we only need to keep one copy of pre-trained model and activate it to accommodate to various downstream tasks. In real-life applications, it is very natural to assume there are some relationships between these tasks. From prior research, jointly training a model on some related tasks in a multi-task manner is believed to be useful [17, 18]. Thus, we naturally pose a question: *can prompt tuning of VLMs further benefit from multi-task learning*? Although multi-task learning has already been explored in the context of prompt tuning for pure language models [19, 20], a systematic investigation in the vision-language domain is still absent.

To study the effectiveness of multi-task prompt tuning, our initial attempt involves adapting CoOp by sharing a class-agnostic prompt context across all target tasks and tuning this context on joint multi-task few-shot training set (see Fig. 1(c)). However, we observe that this approach of hard prompt sharing exhibited unstable performance (see Fig. 1(e)). It underperforms on the General-10 dataset, probably due to the loose relations between the tasks on this generalized dataset. To tackle this problem, we relax the hard constraint by sharing the prompt contexts in a soft manner, leading to a novel multi-task prompt tuning technique called SoftCPT (Soft Context Sharing for Prompt Tuning), as visualized by Fig. 1(d). Specifically, a shared meta network is devised to generate per-task soft (i.e. continuous) prompt context by using task names as inputs. Owing to the capability of extracting semantic features of CLIP's text encoder, similar task names would yield analogous soft prompt contexts, enabling more effective knowledge transfer across tasks.

We conduct extensive experiments on four multi-task few-shot datasets. The results show that **SoftCPT** outperforms CoOp by **0.73%**, **5.09%**, **3.63%** and **2.80%** on four datasets, which hint multi-task prompts are beneficial. Our contributions are summarized as follows:

- 1. A softly-shared multi-task prompt tuning method is proposed for VLMs, as far as we know, which is the first attempt to explore the effectiveness of multi-task learning in prompt tuning for VLMs.
- 2. A new few-shot fashion classification dataset is constructed to test the effectiveness of multi-task prompt tuning in real industrial scenario, which will be made publicly available to facilitate future researches.

3. Experiments on four datasets, ranging from generalized to specialized area, are conducted to study the effectiveness of SoftCPT. Our results reveal that multitask prompts if learned in a soft sharing manner are indeed useful for the scenarios with multiple related tasks.

The remainder of the paper is organized in the following manner: In Section 2, we review related work including pre-trained models, vision-language models, parameterefficient fine-tuning, prompt tuning for vision-language models, and multi-task learning. In Section 3, we detail the proposed SoftCPT. In Section 4, we describe the experiments and present the main findings. In Section 5, we provide the overall conclusions.

## 2. Related Work

#### 2.1. Vision-Language Models

Existing methods in modeling vision and language signals can be roughly categorized as one-stream [21–23] and two-stream methods [1–3]. The recent contrastive learning based two-stream methods like CLIP [2] have garnered significant attention. With CLIP, strong zero-shot and few-shot performance is achieved, which demonstrates the extracted visual features are of superior generalization ability.

#### 2.2. Parameter-Efficient Fine-Tuning

With the rapid development of pre-training techniques, lots of pre-trained models are available, which poses a new challenge - how to fine-tune the models in a parameterefficient way on new tasks. Traditional fine-tuning methods [24-27] add task-specific heads and tunes all parameters. Although it is simple and extensively adopted, it has several obvious deficiencies [19, 28, 29]. In view of this, two kinds of parameter-efficient fine-tuning methods are proposed, i.e. prompt-based [14, 15, 30] and adapterbased [31-34]. The former freezes all parameters and only designs or optimizes the inputs of models on different tasks, which can be further categorized into prompt design [35, 36], prompt search [30, 37] and prompt tuning [14, 15, 38]. Compared to prompt design and prompt search, prompt tuning learns continuous prompts which is more favorable [30, 37]. The latter freezes the model parameters and inserts or attaches some tuneable layers, whose parameters will be tuned on target task. Promptbased and adapter-based method can now achieve comparable or even better performance against classical finetuning method [5, 39-41]. Recently, more and more evidences suggested that different parameter-efficient finetuning methods are complementary [42, 43].

#### 2.3. Prompt Tuning for Vision-Language Models

CoOp proposed by Zhou et al. [5] is the first method that successfully introduces prompt tuning to VLMs. Following this line, several prompt tuning methods were proposed to further improve the effectiveness and versatility for fewshot recognition task. CoCoOp [44] was proposed to address the class shift problem by introducing a meta network, which has a distinct structure to ours and its input is conditional on image feature instead of text feature. It improves the accuracy on new classes but at the expense of the accuracy on base classes, which is quite important in practical use. Subsequently, ProGrad [38] and KgCoOp [45] were proposed to further improve the generalization ability from the viewpoints of gradient and knowledge, respectively. To further enhance the representation ability of CoOp, Chen et al. proposed PLOT [46], which is based on optimal transport. To adapt CoOp to multi-label classification, Sun et al. proposed the dual prompt tuning method DualCoOp [47]. Besides, Lu et al. proposed to learn the distribution of prompt context [41]. The proposed method ProDA learns a collection of diverse prompts and models them by multivariate Gaussian distribution. Different from all these works, our work aims at studying the effectiveness of multi-task learning in the setting of prompt tuning for VLMs.

#### 2.4. Multi-task Learning

Multi-task learning (MTL) is an important subfield in machine learning [17, 48, 49]. By exploiting task relatedness, it is able to improve the performance over singletask learning. There are two dominant methods for deep multi-task learning, hard and soft parameter sharing, which learn identical and similar features, respectively. Recently, MTL has been introduced to prompt tuning in NLP. Asai et al. [19] adopted MTL to learn the parameters of attention generator and slightly improved performances were observed on language tasks. Qin et al. [20] proposed to learn a universal intrinsic task subspace of prompts in a multi-task manner. Compared to traditional MTL that is usually performed on features or classifiers, MTL for prompt tuning must be conducted on inputs. Thus, the research of MTL for prompt tuning is necessary. Finally, although MTL is proved promising in NLP, its efficacy on prompt tuning for VLMs has not been studied yet. Our work fills this gap.

## 3. Method

This section first introduces the classical single-task based CoOp in Section 3.1 and then presents the proposed SoftCPT to extend it for multi-task scenario in Section 3.2.

## 3.1. Background

CoOp was proposed by Zhou et al. [5], which enables the few-shot adaption of pre-trained CLIP model for image recognition. CoOp inherits the two-stream structure from CLIP to bridge the gap between pre-training and finetuning. In other words, it has an image encoder denoted as  $e(\cdot)$  to extract the high-level features of image and a text encoder denoted as  $g(\cdot)$  to extract the text features. For zero/few-shot classification, the text features are regarded as classifier's weights.

For few-shot classification, assume that there are C classes, and the associated C class name texts are available. For each class name, CoOp prepends a learnable prompt context to each class name before feeding it to text encoder. Actually, this context consists of a sequence of vectors. These vectors together with the token embeddings of the class name form the prompt template. Formally, the prompt template is represented as follows:

$$\boldsymbol{s}_c = [\mathbf{S}]_1 [\mathbf{S}]_2 \cdots [\mathbf{S}]_L [\mathbf{CLASS}]_c, \tag{1}$$

where each  $[S]_l$   $(l \in \{1, \dots, L\})$  is a vector with the same dimension as word embeddings of CLIP's text encoder,  $[CLASS]_c$  is the token embeddings of the *c*-th  $(c \in \{1, \dots, C\})$  class name and *L* is the number of the context tokens. By feeding  $s_c$  to the text encoder, we can obtain its text features  $g(s_c)$ . Given an input image x, the extracted image features can be denoted as e(x). CoOp classifies this image according to the following prediction probabilities:

$$p(c|\boldsymbol{x}) = \frac{\exp(\langle e(\boldsymbol{x}), g(\boldsymbol{s}_c) \rangle / \tau)}{\sum_{i=1}^{C} \exp(\langle e(\boldsymbol{x}), g(\boldsymbol{s}_i) \rangle / \tau)}, c \in \{1, \cdots, C\},$$
(2)

where  $\langle \cdot, \cdot \rangle$  denotes cosine similarity and  $\tau$  is a temperature parameter [2].

During model training, CoOp solely focuses on learning the context by minimizing the cross-entropy loss on the training set while maintaining all other parameters constant. Depending on the setup, we can obtain two variants of CoOp: a class-agnostic version where all classes share a common context, and a class-specific version where each class possesses its unique context. Notably, CoOp was originally designed to operate in a single-task mode, assuming that a dataset corresponds to a single classification task. However, in scenarios where multiple classification tasks are presented, a straightforward approach to extend CoOp for multi-task learning is enforcing all classes across all tasks to utilize the same context. Nevertheless, as previously mentioned, this method falls short due to its inability to effectively model task relatedness, rendering it suboptimal.

#### 3.2. SoftCPT

This work introduces SoftCPT, an extension of CoOp that effectively adapts to the multi-task scenario while facilitating the modeling of task relatedness. Fig. 2 illustrates the overall structure of SoftCPT. Unlike CoOp, SoftCPT incorporates a meta network, shared across all tasks, to generate

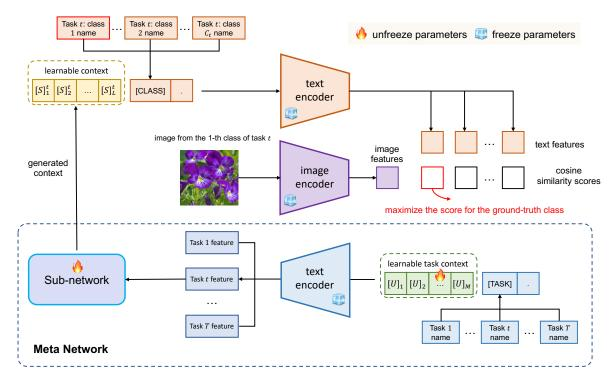


Figure 2. Illustration of the proposed multi-task prompt tuning method SoftCPT. Unlike CoOp, a meta network is introduced to produce learnable context  $([S]_1^t[S]_2^t \cdots [S]_L^t)$  for each task. The meta network consists of a frozen text encoder and a learnable sub-network. The text encoder extracts task features from task names, while the sub-network transforms the task features to learnable context of class names. For model training, SoftCPT uses samples from all tasks and the loss is first computed independently for each task. The summed loss of all tasks is then used for backpropagation (ref. Eq. 8). In the figure, [TASK] denotes token embeddings of task name, [CLASS] denotes token embeddings of a certain class name in a task.

task-specific contexts. This meta network enables the capture of inter-task relationships. In the following sections, we delve into the meta network's structure (Section 3.2.1), detail the prediction probability computation (Section 3.2.2), present the multi-task training method (Section 3.2.3), and conduct in-depth discussions (Section 3.2.4).

#### 3.2.1 Context Generation via Meta Network

The meta network serves as the cornerstone for context generation. It initiates by extracting task-specific features from the descriptive text of each task, subsequently transforming these features into the requisite context.

Task Feature Extraction. To extract task features, we assign a concise text description as the task name for each task, ensuring that the text effectively captures the task's essence. For instance, for the DTD dataset [50], the task name "texture classification" is more descriptive than "image classification". Leveraging the strong language modeling capabilities of CLIP's text encoder, we harness it to extract text features, which serve as task features. The rationality of this method is that pre-trained language models can extract rich semantic features. Consequently, similar

text descriptions yield comparable text features, translating to similar task features. Besides, similar to the motivation of CoOp, we prepend learnable task context<sup>1</sup> to each task name before feeding it to the text encoder, significantly boosting the plasticity of text encoder.

Specifically, assume there are T tasks, let  $[TASK]_t$  denote the token embeddings of the task name of the t-th task  $(t \in \{1, \dots, T\})$ . The learnable task context consists of M learnable vectors, i.e.,  $[U]_1[U]_2 \cdots [U]_M$ . The prompt template for task names can be expressed as

$$\boldsymbol{u}_t = [\mathbf{U}]_1 [\mathbf{U}]_2 \cdots [\mathbf{U}]_M [\mathrm{TASK}]_t. \tag{3}$$

It is worthy nothing that, the task context in this equation does not depend on t. In other words, the prompt template is task-agnostic. Similar to class-specific CoOp, the above task-agnostic prompt template can also be made task-specific. For this aim, define  $[U]_m^t$  as the m-th ( $m \in \{1, \dots, M\}$ ) learnable vector for task t, the task-specific

<sup>&</sup>lt;sup>1</sup>Note that, we use context or prompt context to denote the context combined with different class names, while task context is the context combined with different task names.

prompt template can be expressed as

$$\boldsymbol{u}_t = [\mathbf{U}]_1^t [\mathbf{U}]_2^t \cdots [\mathbf{U}]_M^t [\text{TASK}]_t.$$
(4)

By feeding  $u_t$  to  $g(\cdot)$ , the task features for the *t*-th task is  $g(u_t)$ . Note that,  $g(u_t)$  is the pooled features of the last layer of the text encoder.

From Task Feature to Context. Given the vector  $g(u_t)$ , we need to obtain the context for class names, which consists of L vectors. To achieve this goal, we design a lightweight sub-network comprising of a linear layer and a reshaping layer. Formally, the generated context of length L for the t-th task by the sub-network can be expressed as

$$[\mathbf{S}]_1^t [\mathbf{S}]_2^t \cdots [\mathbf{S}]_L^t = \operatorname{Reshape}(\boldsymbol{W}^T \cdot g(\boldsymbol{u}_t)), \qquad (5)$$

where  $[\mathbf{S}]_l^l$   $(l \in \{1, \dots, L\})$  denotes the *l*-th token embedding in the context for the *t*-th task,  $\mathbf{W} \in \mathbb{R}^{d_{txt} \times (d_{embed}L)}$  is the linear layer's transformation matrix and Reshape(.) converts the vector of length  $d_{embed}L$  to a matrix of shape  $d_{embed} \times L$ . Here,  $g(\mathbf{u}_t)$  is assumed to have a length of  $d_{txt}$  and the word embedding layer's dimension of CLIP's text encoder is assumed to be  $d_{embed}$ .

## 3.2.2 Prediction Probability Computation

Based on the generated context  $[S]_1^t [S]_2^t \cdots [S]_L^t$ , we compute the prediction probabilities. First, the prompt template of class names for the *t*-th task can be represented as

$$\boldsymbol{s}_{t,c} = [\mathbf{S}]_1^t [\mathbf{S}]_2^t \cdots [\mathbf{S}]_L^t [\mathbf{CLASS}]_c, \tag{6}$$

where c is in  $\{1, \dots, C_t\}$  with  $C_t$  the number of classes of task t. After that, by feeding  $s_{t,c}$  to the text encoder we can obtain the corresponding text features for the c-th class of task t, i.e.,  $g(s_{t,c})$ . Finally, the prediction probability of an input image x belonging to class c of task t is

$$p(c|\boldsymbol{x}) = \frac{\exp(\langle e(\boldsymbol{x}), g(\boldsymbol{s}_{t,c}) \rangle / \tau)}{\sum_{i=1}^{C_t} \exp(\langle e(\boldsymbol{x}), g(\boldsymbol{s}_{t,i}) \rangle / \tau)},$$
(7)

where the symbol  $\tau$  carries the same meaning as it does in Eq. 2.

#### 3.2.3 Multi-task Optimization

Unlike CoOp, SoftCPT is trained on the joint training set of all target tasks, each task has its own training set. Assume there are T tasks, each has its own data splits. We define the dataset of task t as  $\mathcal{D}_t = (\mathcal{D}_t^{\text{train}}, \mathcal{D}_t^{\text{val}}, \mathcal{D}_t^{\text{test}})$ , where  $\mathcal{D}_t^{\text{train}}$ ,  $\mathcal{D}_t^{\text{val}}$  and  $\mathcal{D}_t^{\text{test}}$  denote the train, validation and test split, respectively. Each of these splits is a set of tuple (x, y) with x an image and y the corresponding label. We further define the joint dataset  $\mathcal{D}$  as  $\mathcal{D} = (\mathcal{D}^{\text{train}}, \mathcal{D}^{\text{val}}, \mathcal{D}^{\text{test}})$ , where  $\mathcal{D}^{\text{train}}$ ,  $\mathcal{D}^{\text{val}}$  and  $\mathcal{D}^{\text{test}}$  denote the joint train, validation and

Table 1. Prompt context's and task's proximity in different methods. 'Soft w/o TE' denotes the text encoder in SoftCPT's meta network is removed. Refer to Section 4.4 for more details.

Method	prompt context's proximity	task's proximity
Hard	0	N/A
Soft	$\  oldsymbol{W}^T oldsymbol{g}_k - oldsymbol{W}^T oldsymbol{g}_t \ $	$\ \boldsymbol{g}_k - \boldsymbol{g}_t\ ,  \boldsymbol{g}_* = g(\boldsymbol{u}_*)$
Soft w/o TE	$\  oldsymbol{W}^T oldsymbol{g}_k - oldsymbol{W}^T oldsymbol{g}_t \ $	$\ oldsymbol{g}_k - oldsymbol{g}_t\ ,\ oldsymbol{g}_*$ is unconstrained

test set, respectively.  $\mathcal{D}^*$  is the union of the samples from all tasks with the same split, i.e.  $\mathcal{D}^* = \bigcup_{t=1}^T \mathcal{D}_t^*$ , where \*is "train", "val" or "test". For model training, we minimize the following total loss,

$$\mathcal{L} = -\sum_{t=1}^{T} \sum_{(\boldsymbol{x}, y) \in \mathcal{D}_{t}^{\text{train}}} \log(p(y|\boldsymbol{x})), \qquad (8)$$

where p(y|x) is given by Eq. 7. The parameters to be optimized include all tasks' context(s) (in Eq. 3 or Eq. 4) and the sub-network's parameters W, while all other parameters are fixed.

#### 3.2.4 Discussions

**Rationality of Using the Text Encoder Twice.** It's noteworthy that SoftCPT leverages the text encoder twice: once for extracting task features and another for generating classifier weights. The text encoder's role in the meta network is crucial as it provides a prior for capturing task relatedness. Without it, learning meaningful task relationships from scratch, especially for closely related tasks, becomes challenging. Ablation experiments in Section 4 further validate this point. Additionally, we opt for the CLIP's text encoder instead of other pre-trained models to maintain simplicity and avoid incorporating additional components. However, it's worth mentioning that other pre-trained language models, such as GPT [36] and LLaMA [51], are also compatible with our framework.

**Improving Generalization Ability.** SoftCPT exploits multi-task learning, which helps to improve the generalization ability of prompts. This point can be explained from the viewpoint of gradient descent. In the following, we consider the task-specified case with a linear sub-network and obtain the following proposition.

**Proposition 1.** For task-specified case with a linear subnetwork, the new context for class names after one step update of SGD can be represented as

$$\boldsymbol{S}_{t}^{\prime} \simeq \boldsymbol{S}_{t} - \eta \sum_{k=1}^{T} \boldsymbol{d}_{k} \langle \boldsymbol{g}_{k}, \boldsymbol{g}_{t} \rangle + \boldsymbol{C}_{t},$$
 (9)

where  $S'_t$ ,  $S_t$ ,  $\eta$ ,  $d_t$ ,  $g_t$  and  $C_t$  are the new context of task t, old context of task t, learning rate, gradient of loss of task

Task	С	Task Name	Metric	Prompt Template
General-10:				
Caltech101 [52]	101	object classification	per-class	"a photo of a {}."
DTD [50]	47	texture classification	acc	"{} texture."
EuroSAT [53]	10	land use and land cover classification	acc	"a centered satellite photo of {}."
FGVCAircraft [54]	102	aircraft classification	per-class	"a photo of a { }, a type of aircraft."
Food101 [55]	101	food classification	acc	"a photo of {}, a type of food."
Flowers102 [56]	102	flower classification	per-class	"a photo of a { }, a type of flower."
Oxford-Pets [57]	37	pets classification	per-class	"a photo of a {}, a type of pet."
StanfordCars [58]	196	car classification	acc	"a photo of a {}."
SUN397 [59]	397	scene classification	acc	"a photo of a {}."
UCF101 [60]	101	action classification	acc	"a photo of a person doing {}."
Plant-6:				
FruitVegetable [61]	36	fruits and vegetables image classification	acc	"a photo of a {}, a type of fruit or vegetable."
KaggleFlower [62]	5	flower classification	acc	"a photo of a {}, a type of flower."
KaggleMushroom [63]	9	mushroom classification	acc	"a photo of a {}, a type of mushroom."
KaggleVegetable [64]	15	vegetable classification	acc	"a photo of a {}, a type of vegetable."
PlantSeedling [65]	12	plant seedling classification	acc	"a photo of a { }, a type of seedling."
PlantVillage [66]	39	plant leaf disease classification	acc	"a photo of a plant leaf with {} disease."
RS-8:				
AID [67]	30	aerial image scene classification	acc	"an aerial photo of { }."
RESISC45 [68]	45	remote sensing image scene classification	acc	"a satellite photo of { }."
OPTIMAL [69]	31	Google Earth image scene classification	acc	"a satellite photo of {}."
RSICB128 [70]	45	global-scale remote sensing image scene classification	acc	"a satellite photo of { }."
RSSCN7 [71]	7	Google Earth image scene classification	acc	"a satellite photo of {}."
NaSC-TG2 [72]	10	satellite image scene classification	acc	"a satellite photo of {}."
UCMerced [73]	21	remote sensing image scene classification with high resolution overhead image	acc	"a satellite photo of {}."
WHURS19 [74]	19	Google Earth image scene classification	acc	"a satellite photo of { }."

Table 2. Detailed information of General-10, Plant-6 and RS-8. "per-class" is the mean per-class accuracy, "acc" is the top-1 accuracy and "C" is the number of classes for a task. "Prompt Template" is the template used in zero-shot CLIP.

t with respect to  $S_t$ , task features of task t and a constant matrix only related to task t, respectively.

*Proof.* Let us denote the task features for the *t*-th task as  $g_t$ , which is generated by transforming the task context of the *t*-th task  $[\mathbf{U}]_1^t [\mathbf{U}]_2^t \cdots [\mathbf{U}]_M^t \triangleq \mathbf{U}_t$  with a vector-valued function  $\phi(\cdot)$ , i.e.,  $g_t = \phi(\mathbf{U}_t)$ . Note that, task names are implicitly included in  $\phi$ . With a linear sub-network, the generated context for class names can be represented as  $\mathbf{W}^T g_t \triangleq \mathbf{S}_t$ , where  $\mathbf{W}$  is a transform matrix. Without loss of generality, we assume that  $g_t$  is  $L_2$ -normalized and ignore the reshaping operator as both normalization and reshaping can be absorbed into the other parts of loss computation<sup>2</sup>. The total loss function can be represented as

$$\mathcal{L} = \sum_{t=1}^{T} \sum_{(\boldsymbol{x}, y) \in \mathcal{D}_{t}^{\text{train}}} loss(\boldsymbol{x}, y; \{\boldsymbol{\omega}_{t, c}\}), \quad (10)$$

where  $\omega_{t,c} = g(s_{t,c})$  is the classifier weight vector of the *c*-th class of task *t*, and *loss*() denotes the loss function defined on one sample  $(\boldsymbol{x}, y)$  sampling from the train set  $\mathcal{D}_t^{\text{train}}$  of task *t*. *T* is the total number of tasks.

The gradient of  $\mathcal{L}$  with respect to W is

$$\frac{\partial \mathcal{L}}{\partial \boldsymbol{W}} = \sum_{t=1}^{T} \boldsymbol{g}_{t} \boldsymbol{d}_{t}^{T}, \ \boldsymbol{d}_{t} = \sum_{(\boldsymbol{x}, y) \in \mathcal{D}_{t}^{\text{train}}} \frac{\partial loss}{\partial \boldsymbol{S}_{t}}.$$
 (11)

The gradient of  $\mathcal{L}$  with respect to  $U_t$  is

$$\frac{\partial \mathcal{L}}{\partial \boldsymbol{U}_t} = \sum_{(\boldsymbol{x}, y) \in \mathcal{D}_t^{\text{train}}} \frac{\partial loss}{\partial \boldsymbol{U}_t} \triangleq \boldsymbol{m}_t, \quad (12)$$

Note that, given W, this gradient is only dependent on data from the t-th task.

The one step update equation of SGD in terms of W and  $U_t$  can be represented as

$$\boldsymbol{W}' = \boldsymbol{W} - \eta \sum_{t=1}^{T} \boldsymbol{g}_t \boldsymbol{d}_t^T, \qquad (13)$$

$$\boldsymbol{U}_t' = \boldsymbol{U}_t - \eta \boldsymbol{m}_t, \tag{14}$$

where  $\eta$  is learning rate. By substituting Eq. 14 into  $g'_t = \phi(U'_t)$ , the new task features of task t are represented as

$$\boldsymbol{g}_t' = \phi \left( \boldsymbol{U}_t - \eta \boldsymbol{m}_t \right) \approx \boldsymbol{g}_t - \eta \boldsymbol{A}_t \boldsymbol{m}_t.$$
(15)

The approximation in Eq. 15 is based on the first-order Taylor expansion and  $A_t$  denotes the first-order gradient matrix

<sup>&</sup>lt;sup>2</sup>Under this assumption, the relation between  $S_t$  and  $[S]_1^t[S]_2^t \cdots [S]_L^t$ is  $[S]_1^t[S]_2^t \cdots [S]_L^t = \text{Reshape}(S_t).$ 

Task	C #	Samples	Task Name	Class Names	Metric	Prompt Template
pants type	7	3467	pants type	straight-legged trousers, pencil pants, harem pants, flared trousers, wide leg pants, cargo pants, bib pants	acc	"a photo of { }, a type of pants."
pants length	5	1614	pants length	trousers, nine-point pants, seven-point pants, five- point pants, short pants	acc	"a photo of { }, a type of pants."
waist type	3	564	waist type	low waist pants, mid waist pants, high waist pants	acc	"a photo of {}, a type of pants."
collar type	5	1838	collar type	round collar, V-shape collar, square collar, stand collar, lapel collar	acc	"a photo of {}, a type of tops."
sleeve type	5	921	sleeve type	bat sleeves, puff sleeves, lantern sleeves, mandarin sleeves, flying sleeves	acc	"a photo of {}, a type of tops."
sleeve length	4	1963	sleeve length	sleeveless, short sleeve, mid sleeve, long sleeve	acc	"a photo of {}, a type of tops."
top pattern	5	981	top pattern	stripes, plaid, solid color, hand painted, broken flowers	acc	"a photo of {}, a type of tops."
shoe material	4	1886	shoe material	canvas shoes, leather shoes, rubber-soled shoes, plastic shoes	acc	"a photo of {}, a type of shoes."
shoe style	4	1872	shoe style	sneakers, boots, mules, platform shoes	acc	"a photo of {}, a type of shoes."
heel shape	6	1326	heel shape	square heel, horseshoe heel, slope heel, wine cup heel, muffin heel, tapered heels	acc	"a photo of {}, a type of shoes."
heel thickness	2	354	heel thick- ness	thin heel, thick heel	acc	"a photo of {}, a type of shoes."
heel height	3	712	heel height	low heel, medium heel, high heel	acc	"a photo of {}, a type of shoes."
upper height	3	703	upper height	low top shoes, medium top shoes, high top shoes	acc	"a photo of { }, a type of shoes."
toe cap style	3	963	toe cap style	round head, square head, pointed head	acc	"a photo of { }, a type of shoes."
hat style	6	1791	hat style	berets, casquette, clochehat, sailor cap, octagon hat, Chinese skullcap	acc	"a photo of {}, a type of hat."
socks length	3	491	socks length	stockings, mid socks, short socks	acc	"a photo of { }, a type of socks."
socks type	2	342	socks type	foot socks, pantyhose	acc	"a photo of { }, a type of socks."
skirt length	4	1493	skirt length	short skirt, knee length skirt, over knee skirt, long skirt	acc	"a photo of {}, a type of skirt."
number of but- ton rows	2	394	number of button rows	single-breasted, double-breasted	acc	"a photo of {}, a type of tops."
underwear style	2	434	underwear style	briefs, boxer shorts	acc	"a photo of {}, a type of underwear."

Table 3. Detailed information of Fashion-20. "acc" is the top-1 accuracy and "C" is the number of classes for a task. "Prompt Template" is the template used in zero-shot CLIP.

of  $g_t$  with respect to  $U_t$ . By substituting Eq. 13 and Eq. 15 into  $S'_t = W'^T g'_t$ , we obtain

$$\mathbf{S}_{t}^{\prime} \approx \left(\mathbf{W}^{T} - \eta \sum_{k=1}^{T} \mathbf{d}_{k} \mathbf{g}_{k}^{T}\right) (\mathbf{g}_{t} - \eta \mathbf{A}_{t} \mathbf{m}_{t})$$
$$= \mathbf{S}_{t} - \eta \sum_{k=1}^{T} \mathbf{d}_{k} \mathbf{g}_{k}^{T} \mathbf{g}_{t} - \eta \mathbf{W}^{T} \mathbf{A}_{t} \mathbf{m}_{t} + \eta^{2} \sum_{k=1}^{T} \mathbf{d}_{k} \mathbf{g}_{k}^{T} \mathbf{A}_{t} \mathbf{m}_{t}$$
$$\approx \mathbf{S}_{t} - \eta \mathbf{W}^{T} \mathbf{A}_{t} \mathbf{m}_{t} - \eta \sum_{k=1}^{T} \mathbf{d}_{k} \mathbf{g}_{k}^{T} \mathbf{g}_{t}.$$
(16)

The second approximation in Eq. 16 holds as  $\eta^2$  is much smaller than  $\eta$ . When the task context  $U_t$  is not learned or of length zero, Eq. 16 can be simplified into

$$\boldsymbol{S}_{t}^{\prime} = \boldsymbol{S}_{t} - \eta \sum_{k=1}^{T} \boldsymbol{d}_{k} \boldsymbol{g}_{k}^{T} \boldsymbol{g}_{t}.$$
 (17)

Moreover, the equation is accurate. The proof is completed.  $\hfill \Box$ 

From Eq. 9, the learned context for class names of a certain task is not only determined by its own data but also by data from the other tasks. Actually, tasks with more similar task features will contribute more to this task. By multi-task training, a task can borrow information from related tasks to regularize its context, which is expected to be helpful for better generalization.

Modeling Task Relationship. In Table 1, we compare the prompt context's and task's proximity to facilitate more in-depth understanding of the proposed method. For two different tasks k and t, the learned contexts of our method (denoted as 'Soft' in Table 1) are Reshape( $W^T g_k$ ) and Reshape( $\boldsymbol{W}^T \boldsymbol{g}_t$ ), respectively. We use the  $L_2$  distance to denote the distance between two contexts, i.e.,  $\|\operatorname{Reshape}(\boldsymbol{W}^T\boldsymbol{g}_k) - \operatorname{Reshape}(\boldsymbol{W}^T\boldsymbol{g}_t)\| = \|\boldsymbol{W}^T\boldsymbol{g}_t - \|\boldsymbol{W}^T\boldsymbol{g}_t\|$  $W^T g_t \parallel$ . Similarly, the distance between two contexts learned by our method without using text encoder (denoted as 'Soft w/o TE' in Table 1) is also  $\|\boldsymbol{W}^T\boldsymbol{g}_t - \boldsymbol{W}^T\boldsymbol{g}_t\|$ . As for hard prompt sharing (denoted as 'Hard' in Table 1), the prompt contexts for all tasks are identical. As such, the distance between any two contexts is 0. In the last column of the table, we use the  $L_2$  distance to measure the proximity between two task features  $\boldsymbol{g}_k$  and  $\boldsymbol{g}_t$   $(k \neq t)$ , i.e.,  $\|\boldsymbol{g}_k - \boldsymbol{g}_t\|$ . The difference between 'Soft' and 'Soft w/o TE' is that the former enforces the task feature to be in the output space of the text encoder  $(g_t = g(u_t))$  while the latter does not impose any constraint on task features. We have two observations about SoftCPT.

First, SoftCPT imposes effective soft constraint between contexts. According to [75], any MLPs with 1-Lipschitz activation functions are Lipschitz continuous. In other words, there exists a constant  $\kappa$  such that  $||\mathbf{W}^T \mathbf{g}_k - \mathbf{W}^T \mathbf{g}_t|| \leq \kappa ||\mathbf{g}_k - \mathbf{g}_t||$ . This implies that the more similar the two tasks are, the more similar the prompt context will be. This can be explained as a soft constraint between prompt context of different tasks. As for 'Soft w/o TE' (ref. Table 1), there is no constraint on task features, thus, the distance  $||\mathbf{g}_k - \mathbf{g}_t||$  can be arbitrarily large, which will make the above soft constraint less effective. For 'Soft', the task features are outputs of text encoders, thus, the distance between two task features is bounded, making the above soft constraint more effective.

Second, SoftCPT can model task relatedness. As pretrained language model can effectively extract semantic features of text, task names with higher similarity yield closer task features, reflected in smaller distances between their respective feature vectors, i.e.  $||g_k - g_t||$ . Consequently, the generated contexts tend to cluster closely together. Conversely, when tasks exhibit greater dissimilarity, the upper bound on the distance between their contexts increases, enabling the two learned contexts move away from each other. Overall, the modeling of SoftCPT can effectively capture and reflect the task relatedness.

## 4. Experiment

We conduct extensive experiments on four datasets. In Section 4.1, the datasets are detailed. In Section 4.2, we detail the various methods used for comparison. In Section 4.3, the implementation details of different methods are presented. After that, Section 4.4 conducts ablation study. Lastly, in Section 4.5, the comparison between our method and existing methods is presented.

## 4.1. Datasets

To more comprehensively verify the effectiveness of the proposed method, four multi-task few-shot datasets are constructed, ranging from generalized to specialized domain.

**General-10** is a generalized dataset built on ten publicly available classification datasets, including both coarsegrained and fine-grained tasks: Caltech101 [52], DTD [50], EuroSAT [53], FGVCAircraft [54], Food101 [55], Flowers102 [56], Oxford-Pets [57], SUN397 [59], Stanford-Cars [58], and UCF101 [60]. These datasets are also adopted in CoOp.

**Plant-6** is a specialized dataset built on six public plantrelated datasets: FruitVegetable [61], KaggleFlower [62], KaggleMushroom [63], PlantSeedling [65], KaggleVegetable [64], and PlantVillage [66].



Figure 3. Some example images from the Fashion-20 dataset. Note that only 8 out of the 20 tasks are being displayed.

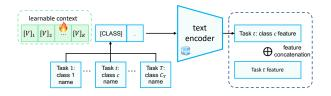


Figure 4. Illustration of adding class features to task features. The context  $[V]_1[V]_2 \cdots [V]_K$  of length K is learned. For the t-th task, there are  $C_t$  classes.

**RS-8** is a specialized dataset built on eight public satellite/aerial image classification datasets: AID [67], RESISC45 [68], OPTIMAL [69], RSICB128 [70], RSSCN7 [71], NaSC-TG2 [72], UCMerced [73], and WHURS19 [74].

**Fashion-20** is a specialized dataset for fashion classification (a key technique for product data governance on Ecommerce platform), which is collected by us and has about 24K images in 20 tasks. All the images are obtained by searching on web using pre-defined keywords. Before human labeling, data cleaning is performed, e.g., removing similar or too small images. Example images of Fashion-20 are shown in Fig. 3.

All datasets are split according to the method in CoOp. More details of the datasets are given in Table 2 and Table 3.

#### 4.2. Compared Methods

For clarity, we list the involved methods here: 1) LP-CLIP denotes the linear probe CLIP reported in CLIP [2], which is believed to be a strong baseline; 2) CoOp-CA denotes the class-agnostic CoOp applied to each task separately; 3) CoOp-CS denotes the class-specific CoOp applied to each task separately; 4) CoOp-MT denotes a shared prompt context for all tasks and all classes is learned in CoOp in a multi-task manner; 5) ZS-CLIP denotes zeroshot CLIP [2]; 6) CoCoOp [44]; 7) ProGrad [38] is an optimized method of CoOp with good generalization ability; 8) KgCoOp [45] is another improved method of CoOp; 9) PLOT [46] is a state-of-the-art prompt tuning method based on optimal transport; 10) ProtoNet [76] is a classical few-shot learning method.

As for our method, except the task-agnostic and task-

specific SoftCPT mentioned in Section 3.2.1, we can also concatenate class name's features to task features before sending it to the sub-network. Fig. 4 visualizes the process, in which the class features are extracted by CLIP's text encoder with a learnable context  $[V]_1[V]_2 \cdots [V]_K$  with Kthe context length. Note that, this context can be classagnostic or class-specific. Combined with the previous two cases, there are six possible cases for SoftCPT in total. Table 4 lists all the configurations of SoftCPT. Note that the values in brackets are the number of different contexts  $([V]_1 \cdots [V]_K)$  or different task contexts  $([U]_1 \cdots [U]_M)$  to be learned. When  $[V]_1[V]_2 \cdots [V]_K$  is class-agnostic, only a single context of length K is learned. While it is classspecific, C different contexts need to be learned given there are C classes in total.

#### **4.3. Implementation Details**

For all methods except ProtoNet, CLIP is used as the pretrained vision-language model and ResNet-50 is the default image encoder. For SoftCPT, the task names in Table 2 and Table 3 are used. For the initialization of task context, we use the simplest random method because task-specified initialization is unnecessary as reported in a recent work [77]. For model optimization, SGD with an initial learning rate of 0.002 and cosine decay scheduler are used. The batch size is 32 and 50 epochs are trained on all datasets.

The experimental setup of classical few-shot methods like ProtoNet is different to ours. To make a valid comparison, we use the off-shelf dataset miniImageNet (100 classes) as the large train set for ProtoNet, and use the train set in CoOp for the few-shot reference set for it. We train ProtoNet on miniImageNet with 400 epochs and 8-way kshot (k = 1, 2, 4, 8, 16) episode.

For model evaluation, the test set performances are reported for 1, 2, 4, 8, 16 shots. For few-shot classification, to reduce the variance, the scores over three trials with different seeds are averaged like CoOp. For General-10, the same evaluation metrics to CLIP are used. For all tasks of Plant-6, RS-8 and Fashion-20, top-1 accuracy is adopted. Besides linear probe and zero-shot recognition, test set metrics of the last checkpoint are reported, thus no validation is involved.

#### 4.4. Ablation Study

In this part, we investigate the effectiveness of the main components in our method.

Is Adding Class Feature to Task Feature Necessary? We conduct experiments of SoftCPT with different configurations listed in Table 4. While learning the context  $[V]_1 \cdots [V]_K$ , more gradients should be stored, thus more GPU memory is required. On General-10, more than 40G GPU memory is required for SoftCPT-CSTA, which is not affordable on most GPU cards. To reduce memory, 10%

Table 4. Six configurations of SoftCPT. *C* is the total number of classes in all tasks.  $[V]_1[V]_2 \cdots [V]_K$  is the context introduced in Fig. 4.  $[U]_1[U]_2 \cdots [U]_M$  denotes the task context in Eq. 3 or Eq. 4. CA: class-agnostic, CS: class-specified, TA: task-agnostic, TS: task-specified.

$[V]_1[V]_2\cdots [V]_K$	$[U]_1[U]_2\cdots [U]_M$	Name
class-agnostic $(1)$ class-specified $(C)$ class-agnostic $(1)$ class-specified $(C)$	task-agnostic (1) task-agnostic (1) task-specified $(T)$ task-specified $(T)$	SoftCPT-CATA SoftCPT-CSTA SoftCPT-CATS SoftCPT-CSTS
N/A N/A	task-agnostic (1) task-specified $(T)$	SoftCPT-NATA SoftCPT-NATS

Table 5. Average scores (%) on there datasets under six configurations listed in Table 4. The results imply that adding class features to task features does not bring significant benefits.

Config	General-10	Plant-6	Fashion-20
SoftCPT-CATA	$63.71\pm0.69$	$66.87 \pm 1.33$	$58.51 \pm 1.39$
SoftCPT-CSTA	$63.11 \pm 0.63$	$\textbf{67.60} \pm \textbf{0.91}$	$57.81 \pm 1.66$
SoftCPT-CATS	$64.40\pm0.57$	$67.04 \pm 0.80$	$59.38 \pm 1.18$
SoftCPT-CSTS	$62.70\pm0.72$	$67.08 \pm 1.77$	$57.55 \pm 1.16$
SoftCPT-NATA	$67.16\pm0.38$	$67.22 \pm 1.11$	$\textbf{62.14} \pm \textbf{0.81}$
SoftCPT-NATS	$\textbf{67.22} \pm \textbf{0.35}$	$67.47\pm0.71$	$61.95\pm0.62$

Table 6. Average results (%) of SoftCPT-NATA with different combinations of train and test sets.  $\mathcal{D}_{G}^{\text{train/test}}$  and  $\mathcal{D}_{P}^{\text{train/test}}$  denote a split of General-10 and Plant-6, respectively. " $\mathcal{D}_{G}^{\text{train}}$  or  $\mathcal{D}_{P}^{\text{train}}$ " denotes two models are trained on General-10 and Plant-6 independently.

${\cal D}^{ m train}$	$\mathcal{D}^{ ext{test}}$	Score
$\mathcal{D}_{G}^{train} \cup \mathcal{D}_{P}^{train}$	$\mathcal{D}_{G}^{ ext{test}} \ \mathcal{D}_{G}^{ ext{test}}$	<b>67.16 ± 0.38</b> 67.15 ± 0.34
$\mathcal{D}_{P}^{train} \\ \mathcal{D}_{G}^{train} \cup \mathcal{D}_{P}^{train}$	$\mathcal{D}_{ extsf{P}}^{ extsf{test}} \ \mathcal{D}_{ extsf{P}}^{ extsf{test}}$	$67.22 \pm 1.11$ <b>68.41</b> $\pm$ <b>0.95</b>
$\mathcal{D}_{G}^{ ext{train}}$ or $\mathcal{D}_{P}^{ ext{train}}$ $\mathcal{D}_{G}^{ ext{train}} \cup \mathcal{D}_{P}^{ ext{train}}$	$\mathcal{D}_{\mathrm{G}}^{\mathrm{test}} \cup \mathcal{D}_{\mathrm{P}}^{\mathrm{test}} \ \mathcal{D}_{\mathrm{G}}^{\mathrm{test}} \cup \mathcal{D}_{\mathrm{P}}^{\mathrm{test}}$	67.18±0.33 67.62±0.39

Table 7. Mean scores (%) with two kinds of sub-network structures on Plant-6: Linear and MLP. r denotes the reduction ratio of the first linear layer's dimension in MLP.

	Linear	MLP $r = 1$ $r = 2$ $r = 4$		
Score 67.	<b>22</b> ±1.11	$67.15 \pm 1.03$	$66.65 \pm 1.43$	$66.06 \pm 1.75$

of all class names are randomly sampled for loss computation. While on the other datasets, no sampling is used as there are not too many classes. The results are reported in Table 5. Clearly, without adding the class feature, Soft-CPT already achieves good performances on all datasets. Considering the high computational cost, SoftCPT-CATA,

Table 8. Comparison to prompt transferring. Rows 3-5 correspond to three different methods of transferring prompts between different tasks.

Method	General-10 (%)	<b>Plant-6</b> (%)
CoOp-CA	$66.39\pm0.52$	$62.59\pm2.33$
Oracle	$66.46 \pm 0.44$	$63.39 \pm 1.63$
EnsFeat EnsPred	$53.52 \pm 0.40$ $54.65 \pm 0.31$	$50.38 \pm 0.66$ $51.27 \pm 1.32$
SoftCPT-NATA SoftCPT-NATS	$\begin{array}{c} 67.12 \pm 0.39 \\ 67.04 \pm 0.23 \end{array}$	$\begin{array}{c} 67.68 \pm 1.18 \\ 67.13 \pm 1.15 \end{array}$
Souce I-MAIS	$07.04 \pm 0.23$	$07.13 \pm 1.13$

Table 9. Average scores (%) over shots in the base-to-new generalization setting. 'H' denotes the harmonic mean between the accuracies on base and new set.

Data	Method	Method Base		Н
General-10	ZS-CLIP	65.04	<b>69.62</b>	67.25
	CoOp-CA	71.40	60.15	65.29
	CoCoOp	70.32	65.20	<b>67.66</b>
	SoftCPT-NATA	<b>72.27</b>	62.29	66.91
Plant-6	ZS-CLIP	61.09	<b>60.64</b>	60.86
	CoOp-CA	71.80	58.25	64.32
	CoCoOp	70.03	58.81	63.93
	SoftCPT-NATA	<b>76.36</b>	59.40	<b>66.82</b>

# SoftCPT-CSTA, SoftCPT-CATS and SoftCPT-CSTS are not recommended.

Effect of Merging More Tasks. We merge General-10 and Plant-6 into a new dataset and conduct experiments to study if combining more tasks can bring extra benefits. The experimental results are listed in Table 6. By excluding the influence of using task names as extra inputs, multi-task learning does contribute to improve overall performance.

**Different Sub-networks.** The effect of using different sub-networks for SoftCPT-NATA is studied. Two structures are tried: linear and MLP. For MLP, the structure is "Linear-BN-ReLU-Linear". The first linear layer reduces the input dimension by a ratio of r. The results are listed in Table 7, which indicate that more complex sub-network does not work better than the simplest linear structure. One possible reason is that larger and deeper models are hard to fit in the few-shot setting.

**Prompt Transferring.** For CoOp, we check the transferability from the prompt context learned on one task to another. Transferring the prompt context is also a way to exploit the relation between tasks. We compare it to our method to see if it works better than multi-task prompts. Besides, if there exists the transferability, the test set score after transferring can be seen as a golden indicator for evaluating the similarity/transferability between tasks. The General-10 and Plant-6 datasets are adopted here due to their small task number. We train CoOp-CA on all T (10 or 6) tasks and obtain T prompt contexts. Three differ-

ent transfer methods are tried: 1) **Oracle** computes T test scores using all T prompt contexts as initialization for each task, and returns the highest score as final test score for this task; 2) **EnsFeat** conducts a mean ensembling of Tclassifier weights computed by using all prompt contexts as initialization and then uses the ensembled classifier for prediction; 3) **EnsPred** is similar to **EnsFeat** but the mean ensembling of prediction probabilities is used. We do not further fine-tune the prompts as this needs extra iterations compared to SoftCPT.

The results are listed in Table 8, from which the following conclusions can be drawn: 1) the prompts of CoOp are transferable; 2) transferring prompts is able to improve the performance slightly (by comparing CoOp-CA and Oracle); 3) the proposed multi-task prompt learning is superior to the simple prompt transferring mentioned above; 4) the pairwise transferring score (ref. Fig. 9(a)) could be viewed as a good indicator in evaluating transferability between tasks due to the intuitive consistency to true task relatedness.

**Generalization From Base to New Classes.** We here study the generalizability across classes following the same setting in CoCoOp [44]. From the results in Table 9, we can see that SoftCPT outperforms CoOp on both base and new classes, demonstrating the generalizability of multitask prompt tuning. Besides, SoftCPT outperforms Co-CoOp significantly on Plant-6. We conjecture that when the distribution of image features deviates from the pre-trained distribution a lot, CoCoOp is hard to generate prompts of desired generalizability.

**Different Visual Backbones.** Fig. 5(a) shows the results with different image encoders. SoftCPT acquires the best results with various backbones. Meanwhile, with ViT-B/16 [78] and ViT-B/32 as the backbone, task-specific contexts for task name are slightly better than task-agnostic ones.

Variance Reduction. We compare the Relative Standard Deviation (RSD) of different methods. Due to the normalization by mean value, RSD can eliminate the effect of varying hardness of different tasks. Here, RSD is defined as  $RSD = \frac{1}{5} \sum_{i \in \{1,2,4,8,16\}} STD_i/Score_i$ , where  $STD_i$ and  $Score_i$  are the mean over per-task standard deviations and mean over per-task mean scores for the *i*-shot setting. The results on different datasets are shown in Fig. 5(b). We can see that, compared to other methods, SoftCPT acquires lower RSDs, which imply that it has more stable performance. We conjecture that such a stability is coming from the joint constraint on parameters from multiple tasks.

**Prompt Length.** The curves with varying prompt length L and M for SoftCPT-NATA on Plant-6 are shown in Fig. 5(c). With increasing lengths, the score increases gradually at first and drops slightly after reaching the peak. For Plant-6, setting L as 16 and M as 8 can reach a good trade-off between speed and accuracy.

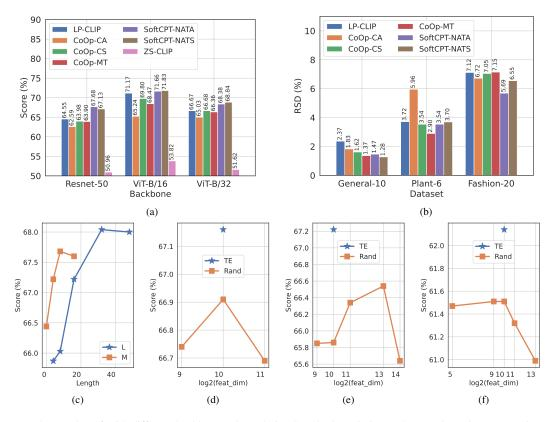


Figure 5. (a) Results on Plant-6 with different backbones, (b) Relative Standard Deviation (RSD) on three datasets, (c) impact of varying prompt length on Plant-6, (d)-(f) comparison between task features learned with text encoder ('TE') and without text encoder from scratch ('Rand') on General-10, Plant-6 and Fashion-20, respectively. 'feat\_dim' is the task feature's dimension.

Learning Task Features without Text Encoder. In the proposed meta network, the task features are extracted by the text encoder. By removing the text encoder from meta network and using a learnable vector for each task, the task features can be learned from scratch. The results with and without the text encoder on three datasets are shown in Fig. 5(d)-(f). We can observe that task features learned with text encoder are better, especially on datasets with tightly related tasks. This implies that the text encoder is important for learning the task relatedness for scarce training data. We conjecture the underlying reason is that the text encoder provides a strong prior of task relatedness.

#### 4.5. Main Results

The main results of different methods on four datasets are listed in Table 10. For SoftCPT, we report the results of **SoftCPT-NATA** and **SoftCPT-NATS** as they could acquire desirable performance with lower computational cost. As a comparison, we also report a variant of SoftCPT, i.e., **SoftCPT\***. It is the method that learns task features from scratch without using the text encoder in the meta network. We have the following observations from the results.

**CoOp-CA vs CoOp-CS.** It is evident that CoOp-CA surpasses CoOp-CS in terms of average accuracy on all

datasets. Given that CoOp-CA employs fewer parameters, it exhibits greater data efficiency. This is corroborated by its higher scores with fewer training samples. Nevertheless, as the amount of training data increases, the performance gap between the two methods narrows.

**SoftCPT-NATA vs CoOp-CA.** Compared to CoOp-CA, SoftCPT-NATA improves the average scores by **0.73%**, **5.09%**, **3.63%** and **2.80%** on General-10, Plant-6, RS-8 and Fashion-20, respectively. While comparing the scores with different shots, SoftCPT-NATA wins in almost all cases. This demonstrates the effectiveness of the proposed multi-task prompt tuning method. Note that, the improvement on General-10 is relatively small, which could be attributed to the loose relation between different tasks in this dataset. For example, the images in DTD [50] are texture related while the images in Food101 [55] are food related, thereby exhibiting significant differences.

**SoftCPT-NATA vs CoOp-MT.** It can be seen that the simple hard sharing of prompt contexts (CoOp-MT) is exceeded by the proposed soft sharing (SoftCPT) in most cases. The underlying reason is that hard sharing is too restrict to scale with the increasing complexity of more tasks. Meanwhile, it is prone to introduce the so-called negative transfer [17] for tasks that have weak relations to oth-

Method	#Params	Train Time/min	1-shot	2-shot	4-shot	8-shot	16-shot	Avg.
General-10 (10 t	asks, 1191 c	lasses)						
ZS-CLIP [2]	-	-	-	-	-	-	-	$58.29 \pm 0.0$
ProtoNet [76]	-	-	$10.14\pm0.44$	$14.27\pm0.28$	$19.06\pm0.15$	$24.48\pm0.17$	$28.04\pm0.19$	$19.20 \pm 0.2$
LP-CLIP [2]	-	-	$37.31 \pm 0.48$	$49.05\pm0.34$	$59.15\pm0.76$	$66.53\pm0.41$	$72.77\pm0.07$	$56.96 \pm 0.4$
CoOp-CA [5]	81,920	49.53	$59.51 \pm 0.81$	$61.83 \pm 0.72$	$66.22\pm0.58$	$70.39\pm0.34$	$73.98\pm0.17$	$66.39 \pm 0.5$
CoOp-CS [5]	9,756,672	50.53	$45.50\pm0.08$	$53.98 \pm 0.55$	$62.00\pm0.27$	$68.44 \pm 0.21$	$73.58\pm0.04$	$60.70 \pm 0.2$
CoOp-MT	8,192	66.72	$58.35\pm0.73$	$60.86 \pm 0.13$	$63.04\pm0.43$	$66.06 \pm 0.48$	$68.83 \pm 0.51$	$63.43 \pm 0.4$
CoCoOp [44]	1,009,280	250.57	$59.28\pm0.31$	$62.11\pm0.50$	$64.23\pm0.56$	$65.30 \pm 2.22$	$68.75\pm0.20$	$63.93 \pm 0.7$
ProGrad [38]	81,920	65.18	$60.99 \pm 0.31$	$62.95\pm0.94$	$66.67\pm0.78$	$70.77\pm0.40$	$73.69\pm0.13$	$67.01 \pm 0.5$
KgCoOp [45]	20,480	41.53	$\overline{\textbf{62.73}\pm\textbf{0.67}}$	$\textbf{63.80} \pm \textbf{0.13}$	$65.40\pm0.24$	$68.64 \pm 0.31$	$70.82\pm0.17$	$66.28 \pm 0.3$
PLOT [46]	163,840	60.36	$60.68\pm0.14$	$63.11\pm0.64$	$67.13\pm0.51$	$70.79\pm0.34$	$74.20\pm0.18$	$67.18 \pm 0.3$
SoftCPT*	8,396,800	56.72	$58.66 \pm 0.77$	$62.40\pm0.77$	$\textbf{67.79} \pm \textbf{0.58}$	$\textbf{71.46} \pm \textbf{0.21}$	$74.22\pm0.10$	$66.91 \pm 0.4$
SoftCPT-NATS	8,421,376	59.03	$59.23 \pm 0.45$	$62.70\pm0.21$	$67.67 \pm 0.29$	$71.10\pm0.06$	$\overline{\textbf{74.51}\pm\textbf{0.15}}$	$67.04 \pm 0.2$
SoftCPT-NATA	8,392,704	59.62	$59.47\pm0.76$	$\underline{63.18\pm0.39}$	$\overline{67.65\pm0.53}$	$\underline{71.15\pm0.07}$	$74.17\pm0.21$	$67.12 \pm 0.3$
Plant-6 (6 tasks,	116 classes)							
ZS-CLIP [2]	-	-	-	_	-	-	_	$50.96 \pm 0.0$
ProtoNet [76]	-	-	$21.33\pm0.58$	$28.62\pm0.60$	$37.42\pm0.62$	$44.72\pm0.28$	$49.67\pm0.17$	$36.35\pm0.4$
LP-CLIP [2]	-	-	$44.54 \pm 1.39$	$56.45\pm0.57$	$66.91\pm0.87$	$74.30\pm0.63$	$\textbf{80.55} \pm \textbf{0.21}$	$64.55\pm0.7$
CoOp-CA [5]	49,152	13.98	$50.39 \pm 4.45$	$56.40 \pm 1.52$	$62.09 \pm 2.24$	$68.81 \pm 2.13$	$75.27 \pm 1.29$	$62.59 \pm 2.3$
CoOp-CS [5]	950,272	12.53	$43.15 \pm 1.80$	$55.78\pm0.41$	$66.54 \pm 1.12$	$74.71 \pm 1.19$	$79.70\pm0.18$	$63.98 \pm 0.9$
CoOp-MT	8,192	7.85	$53.14 \pm 1.11$	$59.08 \pm 0.76$	$63.37 \pm 0.85$	$\overline{69.95 \pm 0.51}$	$73.94 \pm 0.61$	$63.90 \pm 0.7$
CoCoOp [44]	605,568	25.42	$54.08 \pm 2.04$	$57.55\pm0.63$	$60.42\pm0.71$	$65.12 \pm 1.40$	$69.45 \pm 1.99$	$61.33 \pm 1.3$
ProGrad [38]	49,152	9.08	$52.56 \pm 1.70$	$58.14 \pm 0.99$	$60.74 \pm 2.34$	$67.81 \pm 2.95$	$73.04 \pm 1.62$	
KgCoOp [45]	12,288	8.05	$\textbf{56.49} \pm \textbf{0.56}$	$59.13 \pm 0.84$	$60.25 \pm 1.00$	$66.42\pm0.70$	$69.45 \pm 0.50$	$62.35 \pm 0.7$
PLOT [46]	196,608	8.57	$55.82 \pm 1.42$	$59.85 \pm 0.88$	$64.11 \pm 1.44$	$72.82 \pm 0.44$	$78.09 \pm 0.36$	$66.14 \pm 0.9$
SoftCPT*	8,396,800	5.50	$\frac{53.99 \pm 1.38}{53.99 \pm 1.38}$	$58.82 \pm 4.27$	$66.65 \pm 0.46$	$72.19 \pm 0.87$	$77.67 \pm 0.24$	$65.86 \pm 1.4$
SoftCPT-NATS	8,421,376	7.50	$52.28 \pm 2.50$	$61.64 \pm 1.42$	$68.28 \pm 1.07$	$74.34 \pm 0.26$	$79.11 \pm 0.49$	$67.13 \pm 1.1$
SoftCPT-NATA	8,392,704	5.83	$54.94 \pm 2.33$	$\underline{61.58 \pm 1.57}$	$\overline{\textbf{68.72} \pm \textbf{1.53}}$	$\textbf{74.75} \pm \textbf{0.22}$	$78.42\pm0.27$	67.68±1.1
RS-8 (8 tasks, 20	8 classes)							
ZS-CLIP [2]	_	_	_	_	_	_	_	$47.91 \pm 0.0$
ProtoNet [76]	_	_	$32.75\pm0.49$	$42.26\pm0.32$	$49.68\pm0.22$	$57.32\pm0.68$	$62.24\pm0.23$	$48.85 \pm 0.3$
LP-CLIP [2]	_	_	$54.04 \pm 0.77$	$64.92 \pm 2.19$	$76.14 \pm 0.89$	$82.52 \pm 0.73$	$87.39 \pm 0.69$	$73.00 \pm 1.0$
CoOp-CA [5]	65,536	9.13	$59.39 \pm 1.68$	$66.55 \pm 0.63$	$74.18 \pm 0.51$	$80.82 \pm 0.25$	$85.22 \pm 0.26$	$73.23 \pm 0.6$
CoOp-CS [5]	1,703,936	9.48	$52.09 \pm 2.05$	$65.45 \pm 1.17$	$74.74 \pm 0.14$	$82.19 \pm 0.32$	$87.05 \pm 0.25$	$72.30 \pm 0.7$
CoOp-MT	8,192	7.27	$62.44 \pm 0.24$	$05.49 \pm 0.17$ $70.39 \pm 0.88$	$74.74 \pm 0.14$ $74.74 \pm 1.23$	$79.41 \pm 0.63$	$\frac{67.05 \pm 0.25}{83.62 \pm 0.39}$	$72.30 \pm 0.0$ $74.12 \pm 0.6$
CoCoOp [44]	807,424	20.35	$55.41 \pm 0.74$	$58.22 \pm 2.59$	$66.92 \pm 0.61$	$72.12 \pm 0.86$	$76.97 \pm 0.03$	
ProGrad [38]	65,536	10.77	$53.41 \pm 0.74$ $58.62 \pm 0.76$	$53.22 \pm 2.57$ $64.70 \pm 1.47$	$71.38 \pm 2.12$	$72.12 \pm 0.00$ $77.79 \pm 1.22$	$82.86 \pm 0.29$	$71.07 \pm 1.1$
	16,384	9.45	$58.02 \pm 0.70$ $59.95 \pm 0.59$	$60.66 \pm 0.36$	$71.38 \pm 2.12$ $66.92 \pm 0.15$	$73.67 \pm 0.49$	$82.80 \pm 0.29$ $78.93 \pm 0.07$	$68.03 \pm 0.3$
KgCoOp [45]	262,144			$68.16 \pm 0.38$	$00.92 \pm 0.13$ $76.27 \pm 0.12$	$83.07 \pm 0.49$		
PLOT [46] SoftCPT*	202,144 8,396,800	11.15 9.95	$\frac{62.56 \pm 0.43}{60.43 \pm 0.38}$	$69.33 \pm 0.80$	$76.27 \pm 0.12$ $76.45 \pm 0.67$	$83.07 \pm 0.27$ $82.13 \pm 0.34$	$87.02 \pm 0.25$	$75.42 \pm 0.2$
	8,390,800						$86.08 \pm 0.20$ $86.99 \pm 0.06$	$74.88 \pm 0.4$
SoftCPT-NATS SoftCPT-NATA	8,392,704	10.10 10.05	$62.26 \pm 1.28$ <b>64.44 ± 0.43</b>	$\frac{70.52 \pm 0.46}{72.13 \pm 1.02}$	$\frac{77.77 \pm 0.63}{78.16 \pm 0.28}$	$\frac{83.01 \pm 0.62}{82.97 \pm 0.88}$	$86.99 \pm 0.00$ $86.61 \pm 0.17$	$\frac{76.11 \pm 0.6}{76.86 \pm 0.5}$
Fashion-20 (20 ta								
ZS-CLIP [2]	– –	_	_	_	_	_	_	$45.49 \pm 0.0$
ProtoNet [76]	_	_	$35.58\pm0.20$	$36.71 \pm 1.54$	$40.41\pm0.39$	$45.70\pm0.23$	$49.57\pm0.33$	$41.60 \pm 0.5$
LP-CLIP [2]	_	_	$48.30 \pm 2.44$	$54.50 \pm 0.43$	$61.02\pm0.55$	$65.71 \pm 0.83$	$71.00\pm0.78$	$60.11 \pm 1.0$
CoOp-CA [5]	163,840	24.43	$50.50 \pm 0.63$	$55.57 \pm 0.40$	$60.00 \pm 0.56$	$64.55 \pm 1.66$	$69.12 \pm 2.32$	$59.95 \pm 1.1$
CoOp-CS [5]	638,976	23.17	$46.49 \pm 1.63$	$50.16 \pm 1.32$	$57.04 \pm 0.67$	$63.28 \pm 0.86$	$68.85 \pm 0.58$	$57.16 \pm 1.0$
CoOp-MT	8,192	3.52	$49.60 \pm 1.99$	$57.01 \pm 2.35$	$59.30 \pm 0.49$	$66.15 \pm 1.11$	$70.69 \pm 0.89$	$60.55 \pm 1.3$
CoCoOp [44]	2,018,560	11.17	$50.67 \pm 2.15$	$57.01 \pm 2.35$ $55.44 \pm 2.36$	$57.53 \pm 1.84$	$64.42 \pm 0.49$	$68.69 \pm 0.75$	$59.35 \pm 1.5$
ProGrad [38]	163,840	20.02	$50.07 \pm 2.15$ $52.38 \pm 0.86$	$56.17 \pm 0.53$	$57.55 \pm 1.64$ $62.11 \pm 0.41$	$65.30 \pm 1.52$	$68.01 \pm 1.56$	$60.79 \pm 0.9$
KgCoOp [45]	40,960	18.95	$52.38 \pm 0.80$ $54.65 \pm 0.74$	$50.17 \pm 0.05$ <b>59.26 ± 1.26</b>	$62.35 \pm 0.69$	$64.90 \pm 0.71$	$68.70 \pm 0.37$	$61.97 \pm 0.3$
PLOT [46]	655,360	18.13	$\frac{54.05 \pm 0.74}{52.46 \pm 0.81}$	$57.25 \pm 0.77$	$61.75 \pm 1.88$	$67.46 \pm 0.60$	$08.70 \pm 0.57$ $70.66 \pm 0.54$	$\frac{01.97 \pm 0.1}{61.92 \pm 0.9}$
SoftCPT*		6.23	$52.40 \pm 0.81$ $51.41 \pm 0.36$	$\frac{57.23 \pm 0.77}{56.08 \pm 1.54}$	$61.73 \pm 1.88$ $61.88 \pm 0.68$		$70.00 \pm 0.04$ $71.38 \pm 0.82$	
	8,396,800					$66.82 \pm 0.27$		$61.51 \pm 0.7$
SoftCPT-NATS	8,421,376	6.47	$49.49 \pm 1.65$	$55.60 \pm 1.78$	$60.29 \pm 1.21$	$67.47 \pm 0.59$	$71.57 \pm 0.16$	$60.88 \pm 1.0$
SoftCPT-NATA	8,392,704	8.00	$\textbf{55.90} \pm \textbf{0.98}$	$56.07 \pm 1.17$	$62.26 \pm 0.26$	$67.34 \pm 0.38$	$\textbf{72.18} \pm \textbf{0.19}$	$62.75 \pm 0.0$

Table 10. Comparison of state-of-the-art methods. For each dataset, parameter count and training time are computed on all its tasks. Four shots are used while measuring the training time.

ers. We can also observe that the performance gap between

SoftCPT-NATA and CoOp-MT increases with more training

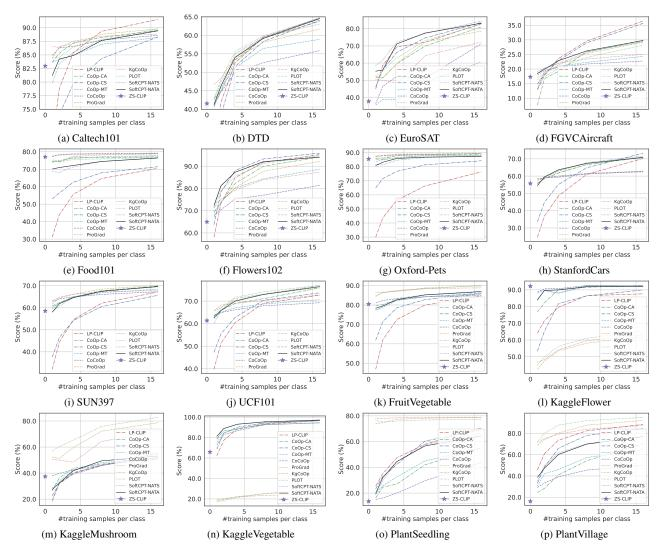


Figure 6. Per-task results on General-10 (a)-(j) and Plant-6 (k)-(p).

samples. This implies that the limited representation ability of CoOp-MT is a distinct problem when the training data is adequate.

**SoftCPT-NATA vs SoftCPT\***. We can also find that SoftCPT-NATA surpasses SoftCPT\* in most cases. This further proves the importance of introducing pre-trained language model for providing the prior information of task relatedness.

**Comparison to State-of-the-art Methods.** CoCoOp, ProGrad, KgCoOp, and PLOT are recent advancements that build upon the foundation of CoOp. When comparing SoftCPT-NATA to CoCoOp, our method demonstrates impressive average accuracy improvements of 3.19%, 6.35%, 10.93%, and 3.40% on the General-10, Plant-6, RS-8, and Fashion-20 datasets, respectively. Similarly, against Pro-Grad, SoftCPT-NATA achieves accuracy boosts of 0.11%, 5.22%, 5.79%, and 1.96% on the corresponding datasets. In the case of PLOT, while SoftCPT-NATA slightly lags behind on the General-10 dataset, this is understandable given the limited benefit from multi-task learning due to the weak relationship among the tasks. Nevertheless, on the three specialized datasets, SoftCPT-NATA surpasses PLOT in terms of mean accuracy, thereby validating the effective-ness of multi-task learning in these contexts. It's worth noting that PLOT incorporates multiple contexts through optimal transport, making it a strong baseline. Moreover, since SoftCPT and PLOT explore distinct optimization directions, there is potential for integrating these two techniques to further enhance performance.

**Linear Probe vs Prompt Tuning.** It is noteworthy that the simple linear probe (LP-CLIP) exhibits impressive performance on three specialized datasets, even surpassing

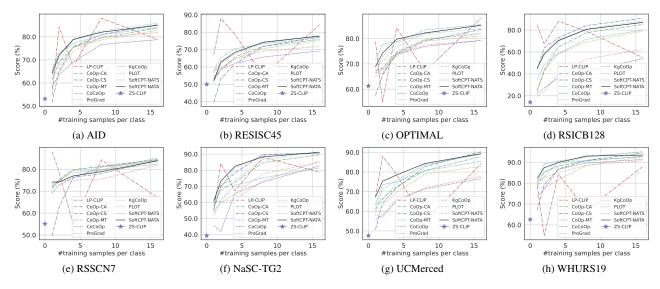


Figure 7. Per-task results on RS-8.

CoOp, thus highlighting its robustness in resisting domain shifts. Nevertheless, it's crucial to acknowledge that linear probe utilizes the validation set for hyper-parameter tuning, whereas prompt tuning methods refrain from using it. Furthermore, despite its strong performance, linear probe is significantly outweighed by more contemporary prompt tuning techniques, including PLOT and our proposed method. In summary, prompt tuning methods can yield comparable or even superior results to linear probe, demonstrating the significance and value of prompt tuning.

Parameter Count and Training Time. The parameter count and training time of different prompt tuning methods are listed in the second and third column in Table 10, respectively. The number of tunable parameters of SoftCPT-NATA is about 8M, which is larger than CoOp and other related methods. However, the relatively large parameter count of SoftCPT is not a disadvantage. The reasons are manifold. First, SoftCPT can maintain the training speed even though there are lots of parameters being optimized. Second, tunable parameter count has no negative impact on the inference speed and storage usage as the text features of class names can be pre-computed. Third, the number of parameters of SoftCPT-NATA does not increase with the number of categories or tasks. By contrast, the parameter count of CoOp-CA, ProGrad, KgCoOp and PLOT increases with the task number and the parameter count of CoOp-CS increases with the class number.

**Per-task Results.** The per-task results on four datasets are shown in Fig. 6, Fig. 7 and Fig. 8. It is evident that the performance of linear probe is quite unstable. On Caltech101, DTD, FGVCAircraft, KaggleVegetable and shoe style, it is one of the best performing methods. However, on Food101, Oxford-Pets, SUN397, UCF101, FruitVegetable,

WHURS19 and sleeve length, it manifests the worst performance.

For fine-grained tasks, such as Flowers102, PlantSeedling and PlantVillage, CoOp-CS is better than CoOp-CA, while for coarse-grained tasks, such as Caltech101 and SUN397, CoOp-CA is better. This observation is consistent to that in CoOp [5].

As for CoOp-MT, the growth rate of score with more training samples slows down compared to other methods, for example on DTD and EuroSAT, which implies the hard prompt sharing must be a bottleneck of activating the capability of pre-trained models.

SoftCPT-NATA and SoftCPT-NATS exhibit consistently excellent performances on most tasks besides some finegrained tasks, such as FGVCAircraft, KaggleMushroom and PlantVillage. To enhance performance on these finegrained tasks, a promising approach would be to incorporate class-specific information in a more strategic manner. Nevertheless, how to trade off the performances between coarse-grained tasks and fine-grained tasks is a challenging yet interesting question.

#### 4.6. Visualization

We visualize the task correlation map on Plant-6. Let us denote the aforementioned score matrix computed by transferring CoOp's prompts as S. The normalized score matrix is given by  $S' = S * \operatorname{diag}(d)$ , where  $\operatorname{diag}(\cdot)$  is an operator to construct diagonal matrix based on a vector, and the item of d is the inverse of the corresponding value on the diagonal position of S. The symmetric task similarity matrix  $S_{\text{oracle}}$  is the mean between S' and its transpose. Let  $S_{\text{st}}(S_{\text{mt}})$  denotes the single-task (multi-task) task similarity matrix, whose elements are defined as pairwise cosine sim-

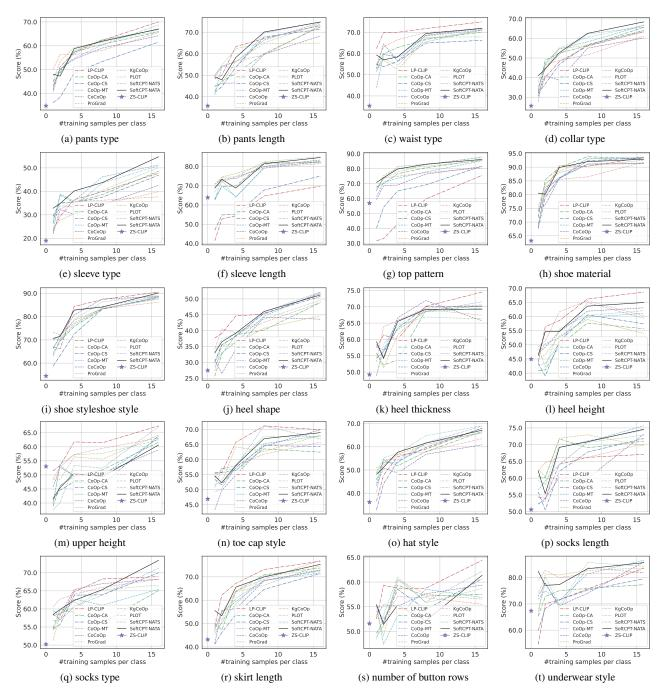


Figure 8. Per-task results on Fashion-20.

ilarity between two corresponding prompt features, which are computed by encoding the prompt contexts in CoOp-CA (SoftCPT-NATA) with CLIP's text encoder. The correlation maps are shown in Fig. 9. The correlation coefficient between upper triangle of  $S_{\text{oracle}}$  and  $S_{\text{st}}$  is -0.03, and that between  $S_{\text{oracle}}$  and  $S_{\text{mt}}$  is 0.32. This means that the proposed method can better reflect the task relatedness.

## 5. Conclusion

Vision-language models (VLMs) are recently adapted to few-shot image recognition tasks by optimizing prompt context. However, existing works of prompt tuning target on single-task learning, ignoring the relation between downstream tasks. Therefore, it is necessary to investigate if introducing multi-task learning to prompt tuning of VLMs

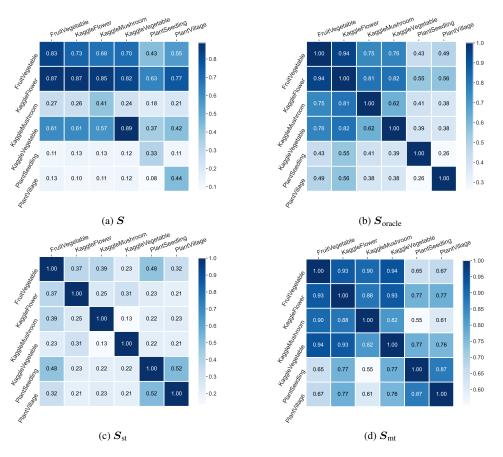


Figure 9. Visualization of task correlation maps on Plant-6. See main text for the description of each map.

is feasible and effective.

For this aim, we proposed the soft context shared prompt tuning, SoftCPT, which adopts a shared meta network across all tasks to generate the context of a task based on its task description text. The meta network involves extracting task features by pre-trained language model and transforming the task features to needed context by a linear subnetwork. The meta network was trained on the joint training set of multiple tasks. To validate the effectiveness of SoftCPT, a series of experiments were conducted. By analyzing the experimental results, we found that: 1) SoftCPT surpasses single-task based CoOp and the simple hard sharing of context, implying that multi-task learning if used in a proper manner does help to improve the overall performance of prompt tuning on all tasks; 2) SoftCPT achieves small improvements on generalized dataset but more significant improvements on specialized datasets, implying that to fully leverage the advantages of multi-task prompt tuning, it is better for the tasks to have strong relationship; 3) The proposed method using multi-task learning can achieve better results compared to state-of-the-art methods especially on specialized datasets. Based on these observations, we can conclude that multi-task learning should be helpful

for prompt tuning of VLMs.

Our findings have some significant meanings. Firstly, in real-world applications, it is very common that different tasks have some relation. By leveraging the proposed method, it is able to further enhance the recognition accuracy, demonstrating its practical value. Secondly, our findings will help the computer vision community to realize the importance of multi-task prompt learning, thereby further promoting the development of combining multi-task learning and prompt learning in the adaption of vision-language models.

The proposed method is not without flaws. First, although SoftCPT can still improve the overall accuracy on the generalized dataset General-10, the accuracy boost is less significant. This is mainly due to the weak relation between different tasks. Second, SoftCPT uses a linear subnetwork to convert task features to context. However, this linear layer has a relatively large number of parameters.

In the future, our primary focus will be on further enhancing multi-task prompt tuning, particularly for generalized datasets. Additionally, we aim to further compress the parameter count, which could potentially improve the data efficiency of prompt tuning.

## References

- [1] Chao Jia, Yinfei Yang, Ye Xia, Yi-Ting Chen, Zarana Parekh, Hieu Pham, Quoc V. Le, Yun-Hsuan Sung, Zhen Li, and Tom Duerig. Scaling up visual and vision-language representation learning with noisy text supervision. In *ICML*, pages 4904– 4916, 2021. 1, 2
- [2] Alec Radford, Jong Wook Kim, Chris Hallacy, Aditya Ramesh, Gabriel Goh, Sandhini Agarwal, Girish Sastry, Amanda Askell, Pamela Mishkin, Jack Clark, Gretchen Krueger, and Ilya Sutskever. Learning transferable visual models from natural language supervision. In *ICML*, pages 8748–8763, 2021. 1, 2, 3, 8, 12
- [3] Norman Mu, Alexander Kirillov, David A. Wagner, and Saining Xie. SLIP: self-supervision meets language-image pre-training. *CoRR*, abs/2112.12750, 2021. 1, 2
- [4] Xiang Li, Congcong Wen, Yuan Hu, and Nan Zhou. Rs-clip: Zero shot remote sensing scene classification via contrastive vision-language supervision. *International Journal of Applied Earth Observation and Geoinformation*, 124:103497, 2023. 1
- [5] Kaiyang Zhou, Jingkang Yang, Chen Change Loy, and Ziwei Liu. Learning to prompt for vision-language models. *IJCV*, 130(9):2337–2348, 2022. 1, 2, 3, 12, 14
- [6] Yinghui Xing, Qirui Wu, De Cheng, Shizhou Zhang, Guoqiang Liang, Peng Wang, and Yanning Zhang. Dual modality prompt tuning for vision-language pre-trained model. *IEEE Transactions on Multimedia*, pages 1–13, 2023. 1
- [7] Yu Du, Fangyun Wei, Zihe Zhang, Miaojing Shi, Yue Gao, and Guoqi Li. Learning to prompt for open-vocabulary object detection with vision-language model. In *CVPR*, pages 14084–14093, 2022. 1
- [8] Chengjian Feng, Yujie Zhong, Zequn Jie, Xiangxiang Chu, Haibing Ren, Xiaolin Wei, Weidi Xie, and Lin Ma. Prompt-Det: Towards open-vocabulary detection using uncurated images. In ECCV, 2022.
- [9] Xiuye Gu, Tsung-Yi Lin, Weicheng Kuo, and Yin Cui. Open-vocabulary object detection via vision and language knowledge distillation. In *ICLR*, 2022. 1
- [10] Timo Lüddecke and Alexander Ecker. Image segmentation using text and image prompts. In *CVPR*, pages 7086–7096, 2022. 1
- [11] Yongming Rao, Wenliang Zhao, Guangyi Chen, Yansong Tang, Zheng Zhu, Guan Huang, Jie Zhou, and Jiwen Lu. DenseCLIP: Language-guided dense prediction with context-aware prompting. In *CVPR*, pages 18082–18091, 2022.
- [12] Marc Fischer, Alexander Bartler, and Bin Yang. Prompt tuning for parameter-efficient medical image segmentation. *Medical Image Analysis*, 91:103024, 2024. 1

- [13] Brian Lester, Rami Al-Rfou, and Noah Constant. The power of scale for parameter-efficient prompt tuning. In *EMNLP*, pages 3045–3059, 2021. 1
- [14] Xiang Lisa Li and Percy Liang. Prefix-Tuning: Optimizing continuous prompts for generation. In ACL-IJCNLP, pages 4582–4597, 2021. 2
- [15] Xiao Liu, Yanan Zheng, Zhengxiao Du, Ming Ding, Yujie Qian, Zhilin Yang, and Jie Tang. GPT understands, too. *CoRR*, abs/2103.10385, 2021. 1, 2
- [16] Yonglong Tian, Yue Wang, Dilip Krishnan, Joshua B. Tenenbaum, and Phillip Isola. Rethinking few-shot image classification: A good embedding is all you need? In *ECCV*, pages 266–282, 2020. 2
- [17] Michael Crawshaw. Multi-task learning with deep neural networks: A survey. *CoRR*, abs/2009.09796, 2020. 2, 3, 11
- [18] Alex Kendall, Yarin Gal, and Roberto Cipolla. Multi-task learning using uncertainty to weigh losses for scene geometry and semantics. In *CVPR*, pages 7482–7491, 2018. 2
- [19] Akari Asai, Mohammadreza Salehi, Matthew E. Peters, and Hannaneh Hajishirzi. Attentional mixtures of soft prompt tuning for parameter-efficient multi-task knowledge sharing. *CoRR*, abs/2205.11961, 2022. 2, 3
- [20] Yujia Qin, Xiaozhi Wang, YuSheng Su, Yankai Lin, Ning Ding, Zhiyuan Liu, Juanzi Li, Lei Hou, Peng Li, Maosong Sun, and Jie Zhou. Exploring low-dimensional intrinsic task subspace via prompt tuning. *CoRR*, abs/2110.07867, 2021. 2, 3
- [21] Liunian Harold Li, Mark Yatskar, Da Yin, Cho-Jui Hsieh, and Kai-Wei Chang. VisualBERT: A simple and performant baseline for vision and language. *CoRR*, abs/1908.03557, 2019. 2
- [22] Gen Li, Nan Duan, Yuejian Fang, Ming Gong, and Daxin Jiang. Unicoder-VL: A universal encoder for vision and language by cross-modal pre-training. In AAAI, pages 11336– 11344, 2020.
- [23] Wonjae Kim, Bokyung Son, and Ildoo Kim. ViLT: Visionand-language transformer without convolution or region supervision. In *ICML*, pages 5583–5594, 2021. 2
- [24] Jacob Devlin, Ming-Wei Chang, Kenton Lee, and Kristina Toutanova. BERT: pre-training of deep bidirectional transformers for language understanding. In NAACL, pages 4171– 4186, 2019. 2
- [25] Jeremy Howard and Sebastian Ruder. Universal language model fine-tuning for text classification. In ACL, pages 328– 339, 2018.
- [26] Jesse Dodge, Gabriel Ilharco, Roy Schwartz, Ali Farhadi, Hannaneh Hajishirzi, and Noah A. Smith. Fine-tuning pretrained language models: Weight initializations, data orders, and early stopping. *CoRR*, abs/2002.06305, 2020.

- [27] Tianyi Zhang, Felix Wu, Arzoo Katiyar, Kilian Q. Weinberger, and Yoav Artzi. Revisiting few-sample BERT finetuning. In *ICLR*, 2021. 2
- [28] Haoming Jiang, Pengcheng He, Weizhu Chen, Xiaodong Liu, Jianfeng Gao, and Tuo Zhao. SMART: robust and efficient fine-tuning for pre-trained natural language models through principled regularized optimization. In ACL, pages 2177–2190, 2020. 2
- [29] Ananya Kumar, Aditi Raghunathan, Robbie Jones, Tengyu Ma, and Percy Liang. Fine-tuning can distort pretrained features and underperform out-of-distribution. *CoRR*, abs/2202.10054, 2022. 2
- [30] Taylor Shin, Yasaman Razeghi, Robert L. Logan IV, Eric Wallace, and Sameer Singh. AutoPrompt: Eliciting knowledge from language models with automatically generated prompts. In *EMNLP*, pages 4222–4235, 2020. 2
- [31] Neil Houlsby, Andrei Giurgiu, Stanislaw Jastrzebski, Bruna Morrone, Quentin de Laroussilhe, Andrea Gesmundo, Mona Attariyan, and Sylvain Gelly. Parameter-efficient transfer learning for NLP. In *ICML*, pages 2790–2799, 2019. 2
- [32] Andreas Rücklé, Gregor Geigle, Max Glockner, Tilman Beck, Jonas Pfeiffer, Nils Reimers, and Iryna Gurevych. AdapterDrop: On the efficiency of adapters in transformers. In *EMNLP*, pages 7930–7946, 2021.
- [33] Peng Gao, Shijie Geng, Renrui Zhang, Teli Ma, Rongyao Fang, Yongfeng Zhang, Hongsheng Li, and Yu Qiao. CLIP-Adapter: Better vision-language models with feature adapters. *CoRR*, abs/2110.04544, 2021.
- [34] Yi-Lin Sung and Jaemin Cho andMohit Bansal. VL-Adapter: Parameter-efficient transfer learning for vision-and-language tasks. In CVPR, pages 5227–5237, 2022. 2
- [35] Colin Raffel, Noam Shazeer, Adam Roberts, Katherine Lee, Sharan Narang, Michael Matena, Yanqi Zhou, Wei Li, and Peter J. Liu. Exploring the limits of transfer learning with a unified text-to-text transformer. *JMLR*, 21:140:1–140:67, 2020. 2
- [36] Tom B. Brown, Benjamin Mann, Nick Ryder, Melanie Subbiah, Jared Kaplan, Prafulla Dhariwal, Arvind Neelakantan, Pranav Shyam, Girish Sastry, Amanda Askell, Sandhini Agarwal, Ariel Herbert-Voss, Gretchen Krueger, Tom Henighan, Rewon Child, Aditya Ramesh, Daniel M. Ziegler, Jeffrey Wu, Clemens Winter, Christopher Hesse, Mark Chen, Eric Sigler, Mateusz Litwin, Scott Gray, Benjamin Chess, Jack Clark, Christopher Berner, Sam McCandlish, Alec Radford, Ilya Sutskever, and Dario Amodei. Language models are few-shot learners. In *NeurIPS*, 2020. 2, 5
- [37] Tianyu Gao, Adam Fisch, and Danqi Chen. Making pretrained language models better few-shot learners. In ACL-IJCNLP, pages 3816–3830, 2021. 2

- [38] Beier Zhu, Yulei Niu, Yucheng Han, Yue Wu, and Hanwang Zhang. Prompt-aligned gradient for prompt tuning. In *IEEE/CVF International Conference on Computer Vision*, *ICCV 2023, Paris, France, October 1-6, 2023*, pages 15613– 15623, 2023. 2, 3, 8, 12
- [39] Yuxian Gu, Xu Han, Zhiyuan Liu, and Minlie Huang. PPT: pre-trained prompt tuning for few-shot learning. In ACL, pages 8410–8423, 2022. 2
- [40] Shibo Jie and Zhi-Hong Deng. Convolutional bypasses are better vision transformer adapters. *CoRR*, abs/2207.07039, 2022.
- [41] Yuning Lu, Jianzhuang Liu, Yonggang Zhang, Yajing Liu, and Xinmei Tian. Prompt distribution learning. In *CVPR*, pages 5206–5215, 2022. 2, 3
- [42] Yuanhan Zhang, Kaiyang Zhou, and Ziwei Liu. Neural prompt search. *CoRR*, abs/2206.04673, 2022. 2
- [43] Yuhang Zang, Wei Li, Kaiyang Zhou, Chen Huang, and Chen Change Loy. Unified vision and language prompt learning. *CoRR*, abs/2210.07225, 2022. 2
- [44] Kaiyang Zhou, Jingkang Yang, Chen Change Loy, and Ziwei Liu. Conditional prompt learning for vision-language models. In *CVPR*, pages 16795–16804, 2022. 3, 8, 10, 12
- [45] Hantao Yao, Rui Zhang, and Changsheng Xu. Visuallanguage prompt tuning with knowledge-guided context optimization. In *IEEE/CVF Conference on Computer Vi*sion and Pattern Recognition, CVPR 2023, Vancouver, BC, Canada, June 17-24, 2023, pages 6757–6767, 2023. 3, 8, 12
- [46] Guangyi Chen, Weiran Yao, Xiangchen Song, Xinyue Li, Yongming Rao, and Kun Zhang. PLOT: prompt learning with optimal transport for vision-language models. In *The Eleventh International Conference on Learning Representations, ICLR 2023, Kigali, Rwanda, May 1-5, 2023, 2023.* 3, 8, 12
- [47] Ximeng Sun, Ping Hu, and Kate Saenko. DualCoOp: Fast adaptation to multi-label recognition with limited annotations. *CoRR*, abs/2206.09541, 2022. 3
- [48] Rich Caruana. Multi-task learning. Machine Learning, 28:41—-75, 1997. 3
- [49] Yuanyi Luo, Rui Wu, Jiafeng Liu, and Xianglong Tang. A text guided multi-task learning network for multimodal sentiment analysis. *Neurocomputing*, 560:126836, 2023. 3
- [50] Mircea Cimpoi, Subhransu Maji, Iasonas Kokkinos, Sammy Mohamed, and Andrea Vedaldi. Describing textures in the wild. In *CVPR*, pages 3606–3613, 2014. 4, 6, 8, 11
- [51] Hugo Touvron, Thibaut Lavril, Gautier Izacard, Xavier Martinet, Marie-Anne Lachaux, Timothée Lacroix, Baptiste Rozière, Naman Goyal, Eric Hambro, Faisal Azhar, Aurélien Rodriguez, Armand Joulin, Edouard Grave, and Guillaume Lample. Llama: Open and efficient foundation language models. *CoRR*, abs/2302.13971, 2023. 5

- [52] Fei-Fei Li, Robert Fergus, and Pietro Perona. Learning generative visual models from few training examples: An incremental bayesian approach tested on 101 object categories. *Comput. Vis. Image Underst.*, 106(1):59–70, 2007. 6, 8
- [53] Patrick Helber, Benjamin Bischke, Andreas Dengel, and Damian Borth. EuroSAT: A novel dataset and deep learning benchmark for land use and land cover classification. *IEEE J. Sel. Top. Appl. Earth Obs. Remote. Sens.*, 12(7):2217–2226, 2019. 6, 8
- [54] Subhransu Maji, Esa Rahtu, Juho Kannala, Matthew B. Blaschko, and Andrea Vedaldi. Fine-grained visual classification of aircraft. *CoRR*, abs/1306.5151, 2013. 6, 8
- [55] Lukas Bossard, Matthieu Guillaumin, and Luc Van Gool. Food-101 - mining discriminative components with random forests. In *ECCV*, pages 446–461, 2014. 6, 8, 11
- [56] Maria-Elena Nilsback and Andrew Zisserman. Automated flower classification over a large number of classes. In *ICVGIP*, pages 722–729, 2008. 6, 8
- [57] Omkar M. Parkhi, Andrea Vedaldi, Andrew Zisserman, and C. V. Jawahar. Cats and dogs. In *CVPR*, pages 3498–3505, 2012. 6, 8
- [58] Jonathan Krause, Michael Stark, Jia Deng, and Li Fei-Fei.
   3D object representations for fine-grained categorization. In *ICCVW*, pages 554–561, 2013. 6, 8
- [59] Jianxiong Xiao, James Hays, Krista A. Ehinger, Aude Oliva, and Antonio Torralba. SUN database: Large-scale scene recognition from abbey to zoo. In *CVPR*, pages 3485–3492, 2010. 6, 8
- [60] Khurram Soomro, Amir Roshan Zamir, and Mubarak Shah. UCF101: A dataset of 101 human actions classes from videos in the wild. *CoRR*, abs/1212.0402, 2012. 6, 8
- [61] Kaggle. Fruits and Vegetables Image Recognition Dataset. https://www.kaggle.com/datasets/ kritikseth/fruit-and-vegetable-imagerecognition. Accessed: 2022-06-01. 6, 8
- [62] Kaggle. Flowers Recognition. https://www. kaggle.com/datasets/alxmamaev/flowersrecognition. Accessed: 2022-06-01. 6, 8
- [63] Kaggle. Mushrooms classification Common genus's images. https://www.kaggle.com/datasets/ maysee/mushrooms-classification-commongenuss-images. Accessed: 2022-06-01. 6, 8
- [64] Kaggle. Vegetable Image Dataset. https: //www.kaggle.com/datasets/misrakahmed/ vegetable-image-dataset. Accessed: 2022-06-02. 6,8
- [65] Aarhus University. Plant Seedlings Dataset. https: //vision.eng.au.dk/plant-seedlingsdataset. Accessed: 2022-06-03. 6, 8

- [66] G. Geetharamani and J. Arun Pandian. Identification of plant leaf diseases using a nine-layer deep convolutional neural network. *Computers & Electrical Engineering*, 76:323–338, 2019. 6, 8
- [67] Gui-Song Xia, Jingwen Hu, Fan Hu, Baoguang Shi, Xiang Bai, Yanfei Zhong, Liangpei Zhang, and Xiaoqiang Lu. Aid: A benchmark data set for performance evaluation of aerial scene classification. *IEEE Transactions on Geoscience and Remote Sensing*, 55(7):3965–3981, 2017. 6, 8
- [68] Gong Cheng, Junwei Han, and Xiaoqiang Lu. Remote sensing image scene classification: Benchmark and state of the art. *Proc. IEEE*, 105(10):1865–1883, 2017. 6, 8
- [69] Qi Wang, Shaoteng Liu, Jocelyn Chanussot, and Xuelong Li. Scene classification with recurrent attention of vhr remote sensing images. *IEEE Transactions on Geoscience and Remote Sensing*, 57(2):1155–1167, 2018. 6, 8
- [70] Haifeng Li, Xin Dou, Chao Tao, Zhixiang Wu, Jie Chen, Jian Peng, Min Deng, and Ling Zhao. Rsi-cb: A large-scale remote sensing image classification benchmark using crowdsourced data. *Sensors*, 20(6):1594, 2020. 6, 8
- [71] Qin Zou, Lihao Ni, Tong Zhang, and Qian Wang. Deep learning based feature selection for remote sensing scene classification. *IEEE Geoscience and Remote Sensing Letters*, 12(11):2321–2325, 2015. 6, 8
- [72] Zhuang Zhou, Shengyang Li, Wei Wu, Weilong Guo, Xuan Li, Guisong Xia, and Zifei Zhao. Nasc-tg2: Natural scene classification with tiangong-2 remotely sensed imagery. *IEEE Journal of Selected Topics in Applied Earth Observations and Remote Sensing*, 14:3228–3242, 2021. 6, 8
- [73] Yi Yang and Shawn D. Newsam. Bag-of-visual-words and spatial extensions for land-use classification. In 18th ACM SIGSPATIAL International Symposium on Advances in Geographic Information Systems, ACM-GIS 2010, November 3-5, 2010, San Jose, CA, USA, Proceedings, pages 270–279, 2010. 6, 8
- [74] Dengxin Dai and Wen Yang. Satellite image classification via two-layer sparse coding with biased image representation. *IEEE Transactions on Geoscience and Remote Sensing*, 8(1):173–176, 2011. 6, 8
- [75] Aladin Virmaux and Kevin Scaman. Lipschitz regularity of deep neural networks: analysis and efficient estimation. In *NeurIPS*, pages 3839–3848, 2018. 8
- [76] Jake Snell, Kevin Swersky, and Richard S. Zemel. Prototypical networks for few-shot learning. In *NeurIPS*, pages 4077–4087, 2017. 8, 12
- [77] Daniel Khashabi, Xinxi Lyu, Sewon Min, Lianhui Qin, Kyle Richardson, Sean Welleck, Hannaneh Hajishirzi, Tushar Khot, Ashish Sabharwal, Sameer Singh, and Yejin Choi. Prompt waywardness: The curious case of discretized interpretation of continuous prompts. In NAACL, pages 3631– 3643, 2022. 9

[78] Alexey Dosovitskiy, Lucas Beyer, Alexander Kolesnikov, Dirk Weissenborn, Xiaohua Zhai, Thomas Unterthiner, Mostafa Dehghani, Matthias Minderer, Georg Heigold, Sylvain Gelly, Jakob Uszkoreit, and Neil Houlsby. An image is worth 16x16 words: Transformers for image recognition at scale. In *ICLR*, 2021. 10