Full-permutation dynamical decoupling in triple-quantum-dot spin qubits

Bo Sun,* Teresa Brecht, Bryan Fong, Moonmoon Akmal, Jacob Z. Blumoff, Tyler A. Cain,

Faustin W. Carter, Dylan H. Finestone, Micha N. Fireman, Wonill Ha, Anthony T. Hatke, Ryan M. Hickey,

Clayton A. C. Jackson, Ian Jenkins, Aaron M. Jones, Andrew Pan, Daniel R. Ward, Aaron J. Weinstein,

Samuel J. Whiteley, Parker Williams, Matthew G. Borselli, Matthew T. Rakher, and Thaddeus D. Ladd

HRL Laboratories, LLC, 3011 Malibu Canyon Rd., Malibu, CA 90265

(Dated: September 9, 2022)

Dynamical decoupling of spin qubits in silicon can enhance fidelity and be used to extract the frequency spectra of noise processes. We demonstrate a full-permutation dynamical decoupling technique that cyclically exchanges the spins in a triple-dot qubit. This sequence not only suppresses both low frequency charge-noise- and magnetic-noise-induced errors; it also refocuses leakage errors to first order, which is particularly interesting for encoded exchange-only qubits. For a specific construction, which we call NZ1y, the qubit is isolated from error sources to such a degree that we measure a remarkable exchange pulse error of 5×10^{-5} . This sequence maintains a quantum state for roughly 18,000 exchange pulses, extending the qubit coherence from $T_2^* = 2 \ \mu$ s to $T_2 = 720 \ \mu$ s. We experimentally validate an error model that includes 1/f charge noise and 1/f magnetic noise in two ways: by direct exchange-qubit simulation, and by integration of the assumed noise spectra with derived filter functions, both of which reproduce the measured error and leakage with respect to changing the repetition rate.

I. INTRODUCTION

Dynamical decoupling (DD) sequences suppress dephasing in quantum systems by periodically inverting interactions between the qubit and its environment [1, 2]. Applied to qubits based on electron spins in silicon, DD can extend qubit coherence times to more than a second in donor-bound spins [3] and more than 20 ms in quantum dots [4]. For nuclei in silicon, dynamically decoupled coherence times have been shown to be at least hours long for ensembles [5] and more than 30 s for a single nucleus [6]. While extended qubit memory is one motivation of DD experiments, the present work focuses on another key function: DD can expose features of noise processes relevant to gubit performance in guantum information processing systems. Specifically, periodic DD sequences act as frequency domain filters applied to the noise spectrum witnessed by spins. By using this filterfunction formalism, time domain DD data can be inverted to extract frequency domain noise spectra [7–14].

A standard DD process is the famous Hahn spinecho [15], in which the effective interaction between a spin and its local magnetic field is periodically reversed by application of spin-flipping π pulses. In this work, we demonstrate a somewhat different application in our system, beginning by preparing three spins into a Decoherence Free Subsystem (DFS), for which the total spin projection is a degree of freedom that is removed from initialization, control, and read-out [16–18]. The DFS is insensitive to global magnetic fields that couple to the total spin projection, but sensitive to local sources of noise: magnetic field gradients and charge noise. Our decoupling sequence then relies on the principle of periodically and symmetrically permuting the three spins, which causes local noise to average into a global term to which the encoded DFS is impervious [19, 20]. We refer to this process as full-permutation dynamical decoupling. Unlike electron shuttling techniques [21], this form of DD exchanges only the electron spin state, and is particularly well suited to exchange-only qubits as the DFS subspace also serves as a basis for encoded universal control using the voltage-controlled exchange interaction [17, 18, 22– 26]. In this paper, we demonstrate that full-permutation DD can supress error rates to 5×10^{-5} per control pulse, which is an improvement of two orders of magnitude compared to the error rate of the same qubit obtained from randomized benchmarking (1.3×10^{-3}) per exchange pulse). Furthermore, we show that this decoupling sequence can be used to verify our understanding of qubit noise sources by comparing experimental results with simulation across regimes of magnetic noise and charge noise dominance accessed by varying the repetition rate. We show that the sequence we employ is robust to low frequency noise as well as miscalibration, and it therefor allows us to validate a 1/f spectral character of each of these noise sources to greater precision than is possible using methods like randomized benchmarking, which elucidates design trade-offs for future device iterations.

We begin by describing our triple-dot qubit in Sec. II. We will then detail the structure and noise filtering capability of full-permutation DD in Sec. III, followed by the experimental results in Sec. IV. As we will discuss, this decoupling strategy is highly effective at eliminating dephasing due to local magnetic fields that vary slowly compared to the time scale of the qubit control pulses. This provides a key gauge of operational noise for the DFS system.

^{*} bsun@hrl.com

II. THE Si/SiGe EXCHANGE-ONLY TRIPLE-DOT QUBIT

In this paper, we explore the performance of a fullpermutation DD sequence applied to an exchange-only triple-dot qubit within an isotopically enhanced silicon quantum well [24, 25, 27, 28]. The quantum dots are formed by the electrostatic potential created by patterned metal gates on a $\mathrm{SiGe}/^{28}\mathrm{Si}/\mathrm{SiGe}$ heterostructure, in which the quantum well is 3 nm thick and the 29 Si content is reduced to 800 ppm. In contrast to recent devices fabricated using the single-layer etch-defined gate electrode (SLEDGE) technique [29], this device uses an Al overlapping gate design [25, 27, 30]. A false-color scanning electron micrograph (SEM) of a representative device is shown in Fig. 1b, where the plunger gate (P) voltages are adjusted to trap a single electron, and the exchange interaction between neighboring electrons is controlled by voltages applied to the exchange gates (X). Readout is achieved using charge sensors (M) and a signal chain described in Ref. 31. The device geometry and methods of calibration and control are the same as in Ref. 18.

In this device, we focus on gates P1, P2, and P3, each of which trap a single spin. The 8 basis states for these three spins may be written as $|S_{12}, S; m\rangle$, where S = 1/2, 3/2 is the total spin quantum number across all three dots corresponding to $\mathbf{S} = \mathbf{S}_1 + \mathbf{S}_2 + \mathbf{S}_3$, $m = -S, 1 - S, \dots, S$ is the total spin projection, and S_{12} is the combined spin of the electrons in dots 1 and 2, corresponding to $\mathbf{S}_{12} = \mathbf{S}_1 + \mathbf{S}_2$. This assignment of spin quantum numbers is shown in cartoon form in Fig. 1f and discussed in Ref. [32]. The encoded DFS qubit lives in the subsystem where S = 1/2. Encoded $|0\rangle = |0, 1/2; m\rangle$ is the singlet state of the first two spins, and encoded $|1\rangle = |1, 1/2; m\rangle$ is a superposition of the triplet states of the first two spins; both of these "states" are in fact doublets for $m = \pm 1/2$. A random selection of the two $|0\rangle$ states is initialized by preparing the first two spins in a singlet ground state, leaving the third spin unpolarized [24], i.e. $\rho_0 = \sum_{m=\pm 1/2} |0, 1/2; m \rangle \langle 0, 1/2; m | /2.$ The S_{12} quantum number is directly read out via singlettriplet readout employing Pauli spin blockade, which provides no information about S or m. The four states $|1, 3/2; m\rangle$ (which we refer to collectively as $|Q\rangle$, for quadruplet), are outside of the DFS and referred to as leaked states. Since all $|Q\rangle$ states have $S_{12} = 1$, they appear as encoded $|1\rangle$ during measurement.

This qubit is universally controllable via exchange interactions alone [17, 18, 22, 32], i.e. with the control Hamiltonian

$$H_{\rm control}(t) = J_{12}(t)\mathbf{S}_1 \cdot \mathbf{S}_2 + J_{23}(t)\mathbf{S}_2 \cdot \mathbf{S}_3, \qquad (1)$$

where \mathbf{S}_j is the single-spin operator for spin j and $J_{jk}(t)$ is the time-varying exchange energy between spins j and k. Each exchange interaction is activated by pulsing the voltage of an X gate above a tunnel barrier between dots;

enhanced tunneling reduces the energy of the singletstate between those two spins for the duration of the pulse. The symmetry of this exchange-only Hamiltonian means it has no impact on quantum numbers S or m; it only impacts the S_{12} quantum number. For the single qubit we study here, we may therefore provide a geometric analogy for exchange gates. In the Bloch sphere representation of the DFS, Fig. 1d and e, exchange between dots 1 and 2 drives rotations about the \hat{z} -axis, and exchange between dots 2 and 3 drives rotations about the \hat{n} -axis, which is 120° separated from \hat{z} in the x-z plane (according to Clebsch-Gordan coefficients.) Full control is therefore possible using calibrated exchange pulses on these axes. For full-permutational DD, the only calibrated exchange pulse needed is the π pulse, which enacts a full spin swap. A π -pulse about the \hat{z} -axis (whose unitary, a Pauli operator, is abbreviated Z) is in fact a swap of spins 1 and 2. A π -pulse about the \hat{n} -axis (whose unitary is abbreviated N) is a swap of spins 2 and 3.

Here, we classify noise in our system as coming from one of two forms. First is magnetic field noise, described by the Hamiltonian

$$H_B = -g\mu_B \sum_j \mathbf{B}_j(t) \cdot \mathbf{S}_j + \sum_{jk} A_{jk} \mathbf{I}_k \cdot \mathbf{S}_j.$$
 (2)

where g is the gyromagnetic ratio (≈ 2 in Si), μ_B the Bohr magneton, \mathbf{B}_{i} the magnetic field at dot j, \mathbf{I}_{k} the spin of the kth nuclear spin (29 Si or 73 Ge) in the Si/SiGe heterostructure, and A_{jk} is the contact hyperfine coupling energy, proportional to the probability of finding spin j at the location of nucleus k [9]. For simplicity, define an effective-field angular frequency $\mathbf{b}_i =$ $(-g\mu_B \mathbf{B}_j + \sum_k A_{jk} \mathbf{I}_k)/\hbar$. Our DFS encoding assures that neither a static value nor random fluctuations in $\sum_{i} \mathbf{b}_{i}(t)$ have any measurable effect on our qubit, since global fluctuating magnetic fields couple only to the \mathbf{S} degree of freedom, which impacts only m, but not our qubit degree of freedom S_{12} . However, gradients such as $\mathbf{b}_1 - \mathbf{b}_2$ do not conserve the S_{12}, S , and m quantum numbers, and thus cause decoherence by both impacting subsystem qubit states and causing leakage out of the DFS. Such gradients are particularly important due to the spatially-varying ²⁹Si and ⁷³Ge nuclear spin baths present in our devices.

A second form of relevant noise comes from imperfect exchange operations. When we attempt a π pulse of duration t_{pulse} on spins 2 and 3, the integrated angle is

$$\frac{1}{\hbar} \int_{t}^{t+t_{\text{pulse}}} (J_{23}(\tau) + \delta J_{23}(\tau)) d\tau = \pi + \delta \theta_n(t), \quad (3)$$

where the noise $\delta J_{23}(t)$ may result from various sources including miscalibration, local charge noise, and noise from control instruments. As a result, when we attempt to perfectly swap spins 2 and 3, we deviate from this ideal by $\exp(-i\delta\theta_n \mathbf{S}_2 \cdot \mathbf{S}_3)$, interpretable as over- or underrotation about the \hat{n} -axis. Likewise, noise on $J_{12}(t)$ causes an integrated angle deviation of $\delta \theta_z(t)$. Such deviations cause qubit error, but they conserve S_{12} and m and consequently do not cause leakage.

III. FULL-PERMUTATION DYNAMICAL DECOUPLING

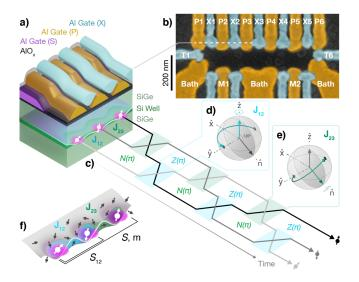


FIG. 1. Full-permutation DD (NZ sequence) in a tripledot exchange-only qubit. (a) 3D sketch of the Si/SiGe heterostructure and gate stack, including three electron spins occupying dots in the quantum well confined laterally by the gate stack above. (b) A false-color scanning electron micrograph with plunger gates (P), exchange gates (X), bath tunnel barrier gates (T) and electrometer gates (M) labeled. (c) Illustration of the decoupling sequence. (d) Bloch sphere showing π rotation on J_{23} (or N operation) resulting from a pulse on the X2 gate. (e) Bloch sphere showing π rotation on J_{12} (or Z operation) resulting from a pulse on the X1 gate. (f) Illustration showing randomly-oriented spinful nucei of the lattice (grey arrows), the slow fluctuations of which may be dynamically decoupled.

The theory of full-permutation DD was established in Ref. 19. elaborated by Ref. 20 to include the development of higher-order sequences than we apply here. Fullpermutation DD homogenizes the gradient magnetic field across the three spins by successively swapping pairs of spins in the triple-dot qubit. In the Bloch-sphere picture for the exchange-only qubit, the sequence applies alternating rotations around the \hat{n} -axis and \hat{z} -axis, and hence we use a shorthand to refer to full-permutation DD as an "NZ" sequence. The NZ sequence is illustrated by the braid in Fig. 1c, which shows that over the duration of 3 repetitions of NZ, each spin spends an equal amount of time localized within each quantum dot before returning to its initial position. Thus, the six pulse sequence NZNZNZ forms the base decoupling block. As this is a first-order sequence relative to the constructions in Ref. 20, we refer to it as NZ1.

Analogously to the analysis of the famous Carr-Purcell-Meiboom-Gill (CPMG) sequence developed half a century ago in the context of nuclear magnetic resonance [33, 34], the operation of the NZ1 sequence on qubit states in the presence of low-frequency noise and static inhomogeneities may be understood via average Hamiltonian theory. For this, we consider our total noise Hamiltonian discussed in Sec. II,

$$H_{\text{noise}}(t) = \sum_{j} \mathbf{b}_{j}(t) \cdot \mathbf{S}_{j} + \delta J_{12}(t) \mathbf{S}_{1} \cdot \mathbf{S}_{2} + \delta J_{23}(t) \mathbf{S}_{2} \cdot \mathbf{S}_{3}, \quad (4)$$

modulated by the "toggling frame" or interaction picture:

$$\tilde{H}_{\text{noise}}(t) = U_{\text{NZ1}}^{\dagger}(t)H_{\text{noise}}(t)U_{\text{NZ1}}(t).$$
(5)

Here $U_{NZ1}(t)$ is the periodic unitary corresponding to applying exchange swaps, alternating between N and Zsquare pulses of duration t_{pulse} interspersed by periods of duration t_{idle} , where exchange is negligible. This unitary is straightforward to calculate for any exchange pulse shape $J_{ik}(t)$, as long as the pulses for $J_{12}(t)$ and $J_{23}(t)$ never overlap in time. If the time-dependence of Eq. (4)is either very slow relative to the period of $U_{NZ1}(t)$ or has the same periodicity (as in the $\delta J_{ik}(t)$ terms), then Floquet's theorem assures that $\tilde{H}_{\text{noise}}(t)$ generates a unitary of the form $U_p(t) \exp(-iFt)$, where $U_p(t)$ has the same periodicity as $U_{NZ1}(t)$ (so $U_p(nT) = 1$ for integer n and period T), and F is the Floquet Hamiltonian. If measured at each full period of six pulses, this Floquet Hamiltonian captures the slow dynamics of the spins due to H_{noise} . It may be calculated perturbatively using the Magnus expansion over a full period of $U_{NZ1}(t)$ as $F = \sum_{n} \bar{H}^{(n)}$, with each term *n*th order in H_{noise} . For the present analysis of NZ1, we will consider only the lowest order term:

$$\bar{H}^{(0)} = \frac{1}{T} \int_0^T d\tau \tilde{H}_{\text{noise}}(\tau).$$
(6)

The result of this calculation (using period $T = 6t_{\text{pulse}} + 6t_{\text{idle}}$) is

$$\bar{H}^{(0)} = \frac{\delta\theta_n + \delta\theta_z}{16t_{\text{pulse}} + 16t_{\text{idle}}} (-1)^{S-1/2} + \frac{\mathbf{b}_1 + \mathbf{b}_2 + \mathbf{b}_3}{3} \cdot \mathbf{S}$$
$$+ \frac{t_{\text{pulse}}}{12t_{\text{pulse}} + 12t_{\text{idle}}} \left\{ [(\mathbf{b}_2 - \mathbf{b}_3)C_{23} + (\mathbf{b}_2 - \mathbf{b}_1)C_{12}] \cdot [\mathbf{S}_1 \times \mathbf{S}_2 + \mathbf{S}_2 \times \mathbf{S}_3 + \mathbf{S}_3 \times \mathbf{S}_1] \right\}, \quad (7)$$

where

$$C_{jk} = \frac{1}{2t_{\text{pulse}}} \int_0^{t_{\text{pulse}}} \sin\left(\frac{1}{\hbar} \int_0^t J_{jk}(t') dt'\right) dt.$$
(8)

From this expression, the exchange noise terms (i.e. containing $\delta \theta_{\alpha}$) provide only a phase shift to leakage spaces, and the average magnetic field $\sum_k \mathbf{b}_k/3$ couples only to \mathbf{S} , which impacts only m. Notably, neither of these effects are detectable or impactful on the encoded qubit. The remaining terms depend on magnetic gradients $\mathbf{b}_j - \mathbf{b}_k$ and finite pulsewidths. To see the impact of these terms, we find that

$$\mathbf{S}_1 \times \mathbf{S}_2 + \mathbf{S}_2 \times \mathbf{S}_3 + \mathbf{S}_3 \times \mathbf{S}_1 = 4(\mathbf{S}_1 \times \mathbf{S}_2 \cdot \mathbf{S}_3)\mathbf{S} = \sqrt{3}\sigma^y \mathbf{S},$$

where σ^y is the Pauli-*y* operator on the S_{12} degree of freedom of the encoded qubit [32]. Again **S** impacts only *m*, and so this remaining term is proportional strictly to σ^y in the encoded subspace and, remarkably, does not cause leakage. Hence, ignoring gauge and overall phase, effectively

$$\bar{H}^{(0)} \propto \sigma^y. \tag{9}$$

When initializing $|0\rangle$, the σ^y dependence results in oscillations proportional to $t_{\rm pulse}$ and to field gradients, which, due to nuclear dynamics, undergo slow fluctuations, resulting in an apparent decay. These oscillations could be refocused using higher-order sequences such as the NZ2 sequence NZNZNZZNZNZN [20]. Here we employ an alternative method, similar to the reduction of static pulsing errors in CPMG [34]: we choose to prepare our qubit along the \hat{y} -axis of the Bloch sphere such that $\bar{H}^{(0)}$ causes no evolution except on the ignored *m* degree of freedom. We do this by including composite single-DFS-qubit rotations so that the evolution becomes, ignoring gauge and overall phase, effectively

$$U(nT) \approx \mathbb{HS}^{\dagger} e^{-i\bar{H}^{(0)}nT} \mathbb{SH} \propto e^{-i\sigma^{z}nT}, \qquad (10)$$

where S = diag(1, i) in the qubit basis and \mathbb{H} is the Hadamard gate (see Ref. 18 for calibration and construction of these single-qubit gates). This operator is effectively identity on the prepared and measured singlet $|0, S_{12}; m\rangle$ state, regardless of any first-order static field gradient or exchange angle offset. Since this NZ sequence is first order and applied in the y-basis, we refer to this construction as NZ1y.

The analysis thus far has considered the lowest order average Hamiltonian only, and has found that both static magnetic and exchange noise terms vanish entirely to first order. We may find the impact of static noise at higher orders by analyzing higher orders of the Magnus expansion. In doing so, we find that static exchange error angles $\delta\theta_n$ and $\delta\theta_z$ contribute in the next order when initializing along \hat{z} (NZ1z), showing a coherent error of size $(3/32)(\delta\theta_n^2 + \delta\theta_z^2 - 4\delta\theta_z\theta_n)^2$. When initializing along \hat{y} (NZ1y), these errors are canceled even at second order, and to third order:

Miscalibration Error \approx

$$\frac{1}{32}(\delta\theta_n^2 + \delta\theta_z^2 - 4\delta\theta_z\theta_n)^2(\delta\theta_n^2 + \delta\theta_z^2 - \delta\theta_z\theta_n).$$
(11)

The resilience of NZ1y to static miscalibration error makes it especially effective at exposing noise at higher frequencies.

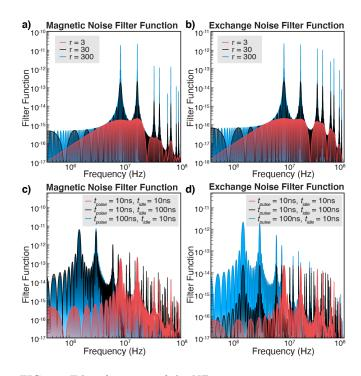


FIG. 2. Filter functions of the NZ1y sequence construction. (a) and (b) show the magnetic and exchange noise filter functions for a $(NZ)^r$ sequence with $t_{pulse} = 10$ ns and $t_{idle} = 10$ ns, and different sequence lengths r = 3, 30, 300. (c) and (d) show the magnetic and exchange noise filter functions for r = 30 at several different durations t_{pulse} and t_{idle} .

The analysis of evolution of NZ1y in the presence of high-frequency magnetic and exchange noise is not well handled by average Hamiltonian theory; instead we employ a filter function formalism derived in Appendix A. This finds, for ensemble average $\langle \cdot \rangle$,

$$1 - \langle |\langle 0|U(nT)|0\rangle|^2 \rangle \approx \int_0^\infty d\nu \ S_B(\nu) \mathcal{F}_{\mathcal{M}}(\nu, nT) + \int_0^\infty d\nu \ S_E(\nu) \mathcal{F}_E(\nu, nT),$$
(12)

where $S_B(\nu)$ is the single-sided noise power spectral density (PSD) for magnetic noise $\mathbf{b}_j(t)$ assumed independent and identical on each dot, and $S_E(\nu)$ is the PSD for exchange noise $\delta J_{jk}(t)/\hbar$, assumed independent and identical for each pair of dots within an exchange axis. As usual for filter function formalism, the magnetic and exchange filter functions, $\mathcal{F}_{\mathcal{M}}(\nu, t_n)$ and $\mathcal{F}_E(\nu, t_n)$, respectively, are oscillatory, with a central peak dictated by the frequency of pulsing and with a passband that narrows with the number of pulses. Note that $\mathbf{b}_j(t)$ can be composed of non-collinear time-dependent noise, and that δJ_{jk} can vary from pulse-to-pulse. In this way, our derivation encapsulates quasi-static noise and white Johnson noise as well as 1/f noise.

Example filter functions are shown in Fig. 2. We plot the magnetic (Fig. 2a) and exchange (Fig. 2b) noise filter functions for varying number of pulses. In both cases, increasing the sequence length does not change the spectral locations of the filter function peaks, but instead changes the sharpness and amplitude of the filter function passbands. When applying decoupling pulses to a qubit, this analysis predicts an exponential decay in the probability of recovering the initial state upon repeated applications of the decoupling block. In contrast, changing the total duration of the NZ1 decoupling block ($6t_{idle}+6t_{pulse}$) shifts the spectral location of the magnetic and exchange filter function peaks, as seen in Fig. 2c-d. The rate of decay of the return probability with the number of decoupling pulses defines the NZ1y error, whose experimental measurement we discuss in the next section.

IV. EXPERIMENTAL RESULTS

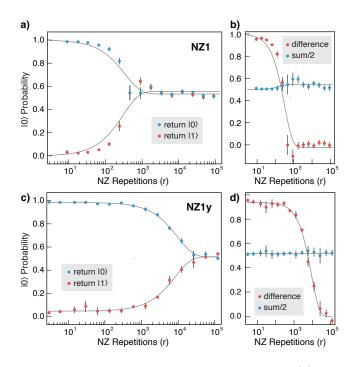


FIG. 3. Full-permutation DD of an encoded qubit. (a) NZ1 experiment results, plotting $|0\rangle$ return probability after the decoupling sequence of varying length is applied. The ideal result is either 1 ($|0\rangle$ state, blue points) in half of the runs, or $0 (|1\rangle$ state, red points) in the other half due to an optionally applied X rotation. (b) Difference and sum curves. (c) NZ1y experiment results, in which the same decoupling sequence is applied to a state that is rotated by SH after preparation and \mathbb{HS}^{\dagger} before measurement, again with both $|0\rangle$ and $|1\rangle$ expected final states. (d) Difference and sum of the NZ1y data traces indicate error within and leakage out of the encoded subspace respectively. A single-exponential fit to the difference curve yields a qubit error rate of 1.8×10^{-3} per pulse for the NZ1 sequence and 5×10^{-5} for the NZ1y sequence, with an indiscernible leakage rate for both sequences. Grey lines are fits to a single exponential constrained to probability < 1.

We apply the two forms of first-order NZ sequences dis-

cussed above to our qubit, with results shown in Fig. 3. The experiments begin with initialization of spins to the $|0\rangle$ state and culminate with a measurement of $|0\rangle$ return probability upon ensemble average. In half of the experimental runs, a final X rotation is applied so that the ideal expected state is $|1\rangle$. The sequence employs calibrated voltage pulses of duration $t_{\text{pulse}} = 10$ ns with time between pulses $t_{\text{idle}} = 10$ ns. Details of initialization, measurement, and calibration methods are identical to those described in Ref. 18. For the qubit in this work, a prepared state decays in $T_2^* = 2 \mu s$ when device voltages are held in idle and no decoupling sequence is applied.

The first experiment aims to measure the NZ1 error by observing the decay in fidelity when the qubit is subject to repeated applications of the decoupling block. Fig. 3a shows the $|0\rangle$ and $|1\rangle$ return probabilities after $(NZ)^r$ pulses for $r = 0 \pmod{3}$. The condition that r = 0(mod 3) forces the total pulse sequence to be an integer multiple of the base NZ1 decoupling block and, by definition, multiplies the error of a single NZ1 block by r. In order to extract both the error rate in the encoded space and the leakage to the $|Q\rangle$ state, we apply the same methodology as in "blind" randomized benchmarking [18], analyzing the sum and difference of the data traces for experiments with expected final states of $|0\rangle$ and $|1\rangle$. This is shown in Fig. 3b, where we find that the NZ1 sequence results in decay to 1/e in r = 281, which equates to an infidelity of 1.8×10^{-3} per exchange pulse, and decay time of $T_2 = 11 \ \mu s$. We attribute the extracted error per pulse to magnetic noise of collinear magnetic gradients that is accumulated during the finite-duration pulses. Since these magnetic errors are effectively rotation errors about the \hat{y} -axis, as shown in Sec. III, they can be suppressed by initializing and measuring along \hat{y} , as we will now show.

Next, we apply the NZ1y sequence to the same qubit using the construction $\mathbb{SH}(NZ)^r \mathbb{HS}^{\dagger}$ and sweeping r with $r = 0 \pmod{3}$ (Fig. 3c-d). We find that the NZ1y sequence maintains qubit coherence for 18,000 exchange pulses, equating to an infidelity of 5×10^{-5} per exchange pulse. The decay time $T_2 = 360 \ \mu s$ is about 32 times longer than the that of the NZ1 sequence with the same pulse and idle durations. Additionally, as demonstrated by the sum curve, the NZ1y sequence does not exhibit any leakage into the $|Q\rangle$ state even at over 20,000 exchange pulses, far after the encoded qubit has decohered. In comparison, blind randomized benchmarking (RB) performed on this gubit exhibited an error rate 64 times higher $(3.5 \times 10^{-3} \text{ per Clifford gate})$, with magnetic noise contributing to half of the total error and a leakage error of 1.7×10^{-3} [18].

These results highlight how noise sources couple to RB and the NZ1y sequence at very different rates, allowing the latter to be a distinct, sensitive and targeted probe of error contributions. In particular, we will now study the effects of increasing the magnetic error contribution by increasing the idle duration in the NZ1y sequence. Although the pass-band locations of both the magnetic

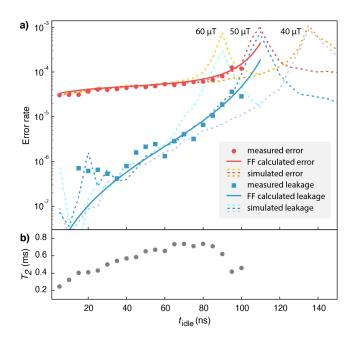


FIG. 4. NZ1y sequence with variable idle time. (a) Measured, simulated, and calculated error and leakage per pulse as a function of swept t_{idle} . Simulation results (dotted lines) are shown at three different values of B_0^z to show the effect of Larmor resonance. An analytical calculation (solid line) integrating the filter function with the assumed noise spectra is performed at $B_0^z = 45 \ \mu T$ to best match the experimental data. (b) Extracted T_2 decay time for each measured sequence reveals a maximum $T_2 = 720 \ \mu s$ at $t_{idle} = 80 \ ns$.

and exchange noise filter functions depend on the total NZ1 block duration, the magnitude of the exchange noise filter function is insensitive to t_{idle} . This stems from the large on/off ratios achieved with the exchange interaction, with the result that the qubit suffers exchange noise from charge fluctuations only during t_{pulse} . Examining Fig. 2c-d, we see that both the magnetic and exchange noise filter functions have peaks in frequency space that are determined by the total $t_{pulse} + t_{idle}$, and that an increase in either t_{pulse} or t_{idle} is accompanied by an increase in magnitude of the magnetic noise filter function, whereas the exchange noise filter function amplitude is very sensitive to t_{pulse} only. Thus, sweeping t_{idle} can dramatically change the magnetic noise contribution while having a smaller effect on the exchange noise contribution.

To this end, we perform a suite of NZ1y experiments, varying t_{idle} from 5 ns to 100 ns while keeping the pulse duration constant at $t_{pulse} = 10$ ns. In doing so, we effectively sweep the primary NZ1y passband from 11 MHz to 1.5 MHz, referring to the filter functions shown in Fig. 2c-d. For each t_{idle} we perform the experiment as in Fig. 3d, extracting both the encoded error and leakage error rates. The resulting rates are plotted in Fig. 4a, and show that the error rate increases by about a factor of five over the range of the sweep. At short t_{idle} the leakage error is less than 1/30 of the total error. At $t_{\rm idle} = 100$ ns, leakage error is significantly higher and magnetic noise contributes to 30% of the total error rate. In Fig. 4b we show the total decay time across the range, calculated as $T_2 = (t_{\rm pulse} + t_{\rm idle})/\epsilon$. The arc in this plot elucidates a cross-over between an exchange-noise dominated regime at short idle times and a magnetic-noise dominated regime at long idle times, where the filter function extends to include lower frequencies. We find a maximum $T_2 = 720 \ \mu$ s at $t_{\rm idle} = 80$ ns.

To complement our experimental results, we also performed time-domain Monte-Carlo simulations of these NZ1y experiments across the range of varying t_{idle} . The simulation includes a constant global magnetic field, B_0^z , and two noise sources: Magnetic noise [9, 24, 35] is composed of randomly oriented classical effective vector fields (nuclear polarization \mathbf{b}_i of Sec. III, Eq. (2)) drawn from a 1/f power spectral density out to 10 kHz, beyond which it rolls-off to $1/f^2$. Charge noise is simulated by relative exchange fluctuations $\delta J_{jk}(t)/J_{jk}$ drawn from a 1/f distribution with high-frequency roll-off at > 1 GHz. For both noise sources, low-frequency cut-offs to noise are selected to be lower than the inverse of the full experiment averaging time. The noise source amplitudes are calibrated via simulation of free-evolution [24] and triple-dot Rabi [25] experiments to reproduce the measured qubit parameters of $T_2^* = 2 \ \mu s$ and 25 Rabi oscillations at 1/e. Finally, we assume a global magnetic field B_0^z near the approximate value of Earth's field in Malibu, CA. The experimental data shows that both error and leakage increase near the Larmor resonance condition, and our simulation and filter function calculation captures this effect (the average Hamiltonian analysis of Sec. III does not). The simulation results for several field values are shown as dashed lines in Fig. 4 and have good correspondence with the experimental data for the case of $B_0^z = 50 \ \mu T$. An increase in measured error seen near $t_{idle} = 95$ ns is ascribed to pulsing near resonance with the electron Larmor frequency, $g\mu_B B_0^z/h$. In addition to the simulation, an analytical calculation (solid line) integrating the filter function with the assumed noise spectra was also performed, with best match to the experimental data found at $B_0^z = 45 \ \mu T$. The slight discrepancy in bestfit field is likely due to the approximate character of the filter-function analysis, especially near a resonance-like condition. We note that the extended coherence of this sequence allows validation of our noisy exchange simulator (and its assumed noise spectra) to greater fidelity than was accessible by RB [18].

We have experimentally demonstrated the fullpermutation dynamical decoupling sequence in a tripledot, exchange-only qubit. The NZ1y sequence features an exceptionally low error rate of 5×10^{-5} per pulse when applied to our qubit, which is attributed to effective echoing of magnetic noise and suppression of low-frequency fluctuations in both exchange and local magnetic fields. Additionally, due to strong insensitivity to pulse miscalibration, the sequence allows for the 1/f noise tail and any high frequency noise processes to be examined independent of calibration accuracy. Our simulations accurately account for the measured error and leakage rates in this experiment. We have studied how extending $t_{\rm idle}$ increases both error within and leakage out of the DFS by increasing susceptibility to magnetic fluctuations, as is clear from the calculable filter function, and we find agreement with time-domain simulation. The NZ1y sequence has proven exceptionally helpful in validating our error model for this qubit, and expect its continued utility as exchange-only qubits improve thanks to advancements such as the SLEDGE architecture [29, 36]. Permutation decoupling may be similarly valuable for validating error models in other platforms as well, especially with increased control fidelities for swapping qubits.

ACKNOWLEDGMENTS

We thank John Carpenter for assistance with all figures. We acknowledge Cody Jones and Tyler Keating for significant technical contributions.

Appendix A: Sequence Filter Functions

In this appendix, we compute filter functions for the NZ sequences discussed in the main text. Filter functions are computed in first-order Magnus-expansion perturbation theory, which is sufficient to compute state preservation and orthogonal state transition probabilities to second order in the noise.

We mathematically separate noise by first defining the noiseless Hamiltonian $H_0(t)$ to include $H_{\text{control}}(t)$, as in Eq. (1), under the assumption of perfectly calibrated, non-overlapping square pulses for $J_{12}(t)$ and $J_{23}(t)$, as well a uniform, constant, applied magnetic field, \mathbf{B}_0 , explicitly

$$H_0(t) = H_{\text{control}}(t) - g\mu_B \mathbf{B}_0 \cdot \mathbf{S}, \qquad (A1)$$

with total spin $\mathbf{S} = \sum_{j} \mathbf{S}_{j}$ as before. We further introduce the shorthand angular Larmor frequency $\nu_{0} = |g\mu_{B}\mathbf{B}_{0}|/h$. As all terms of Eq. (A1) commute, it is straightforward to integrate

$$U_0(t) = \exp\left(-i\int_0^t d\tau H_0(\tau)\right),\tag{A2}$$

which we use to classify terms in the time-integral of the interaction picture noise Hamiltonian $H_{\text{noise}}(t)$ from Eq. (4) as

$$\Xi(t) = \int_0^t d\tau \ U_0^{\dagger}(\tau) H_{\text{noise}}(\tau) U_0(\tau) = \sum_j \mathbf{S}_j \cdot \mathbf{u}_j(t) -\sum_{\alpha} \mathbf{S}_{\alpha_1} \times \mathbf{S}_{\alpha_2} \cdot \mathbf{v}_{\alpha_3}(t) + \mathbf{S}_{\alpha_1} \cdot \mathbf{S}_{\alpha_2} w_{\alpha_3}(t).$$
(A3)

Here we employ the vector of subscripts α to enumerate over the ordered sets of dot indices $\{[1,2,3], [2,3,1], [3,1,2]\}$. We have thus sorted terms into error phase angle integrals given by

$$\mathbf{u}_{j}(t) \equiv \int_{0}^{t} d\tau \sum_{k} f_{jk}(\tau) \mathbf{R}(\tau) \cdot \mathbf{b}_{k}(\tau), \qquad (A4)$$

$$\mathbf{v}_{j}(t) \equiv \int_{0}^{t} d\tau \sum_{k\ell} g_{jk}(\tau) \epsilon_{\ell k m} \mathbf{R}(\tau) \cdot \mathbf{b}_{m}(\tau), \quad (A5)$$

$$w_j(t) \equiv \int_0^t d\tau \; \sum_{\alpha} \delta J_{\alpha_1 \alpha_2}(\tau) h_{j\alpha_3}(\tau). \tag{A6}$$

The error phase angle expressions have straightforward physical explanations: the magnetic error phases $\mathbf{u}_j(t)$, for example, include external-magnetic-field-generated Larmor precession through the spatial rotation matrix

$$\mathbf{R}(t) \equiv \begin{pmatrix} \cos(2\pi\nu_0 t) & \sin(2\pi\nu_0 t) & 0\\ -\sin(2\pi\nu_0 t) & \cos(2\pi\nu_0 t) & 0\\ 0 & 0 & 1 \end{pmatrix}, \qquad (A7)$$

and π -pulse induced permutations through the "switching" matrices $f_{jk}(t)$, which in the zero exchange pulse width limit are natural permutation representation matrices of the symmetric group S_3 corresponding to a particular sequence of N and Z pulses. For finite-width exchange pulses, the $f_{\alpha\beta}(t)$ also include transitional matrices giving the time dependence of the mapping of Pauli spin matrices from one dot to another as exchange is applied. The finite exchange pulse width additionally gives rise to a weight-two Pauli term reflected as $\mathbf{v}_j(t)$, with $g_{ek}(s)$ another set of switching matrices that can be determined from $f_{jk}(s)$ through a masking procedure, and $\epsilon_{jk\ell}$ is the Levi-Cevita tensor. Exchange error phases $w_j(t)$ similarly have switching matrices $h_{jk}(t)$ that are determined from $f_{jk}(t)$.

Utilizing our previously introduced basis notation $|S_{12}, S; m\rangle$, we enumerate the eight-dependent basis as follows. The encoded states (duplicated twice due to gauge freedom,) are the first four states:

$$\begin{split} |1\rangle &\equiv \cos\frac{\theta}{2} \left| 0, 1/2; +1/2 \right\rangle + \sin\frac{\theta}{2} e^{i\phi} \left| 1, 1/2; +1/2 \right\rangle, \\ |2\rangle &\equiv \cos\frac{\theta}{2} \left| 0, 1/2; -1/2 \right\rangle + \sin\frac{\theta}{2} e^{i\phi} \left| 1, 1/2; -1/2 \right\rangle, \\ |3\rangle &\equiv \sin\frac{\theta}{2} \left| 0, 1/2; +1/2 \right\rangle - \cos\frac{\theta}{2} e^{i\phi} \left| 1, 1/2; +1/2 \right\rangle, \\ |4\rangle &\equiv \sin\frac{\theta}{2} \left| 0, 1/2; -1/2 \right\rangle - \cos\frac{\theta}{2} e^{i\phi} \left| 1, 1/2; -1/2 \right\rangle, \end{split}$$

where θ and ϕ specify the Bloch-sphere-polar angles of the encoded state, which we will alter according to the experiment we choose to analyze. The remaining four states are the leakage quadruplet,

$$\begin{split} |5\rangle &\equiv |1, 3/2; +3/2\rangle \,, \\ |6\rangle &\equiv |1, 3/2; +1/2\rangle \,, \\ |7\rangle &\equiv |1, 3/2; -1/2\rangle \,, \\ |8\rangle &\equiv |1, 3/2; -3/2\rangle \,, \end{split}$$

Assuming that the initial encoded state is totally mixed in gauge, all probabilities of interest can be written as

$$P(t) = \frac{1}{2} \left\langle \sum_{f} \sum_{i=1}^{2} \left| \langle f | U_0(t) \tilde{U}_{\text{noise}}(t) | i \rangle \right|^2 \right\rangle, \quad (A8)$$

where $U_{\text{noise}}(t)$ is the interaction propagator for $H_{\text{noise}}(t)$ under $H_0(t)$, and the outer brackets $\langle \cdot \rangle$ refer to ensemble averaging over noise terms. We define the "state preservation probability" $P_I(t)$ for which the final states to be summed over are $|f\rangle \in \{|1\rangle, |2\rangle\}$; we also define the "encoded error probability" for which $|f\rangle \in$ $\{|3\rangle, |4\rangle\}$. The "leakage error probability" would have $|f\rangle \in \{|5\rangle, |6\rangle, |7\rangle, |8\rangle\}$. Assuming that the sequence of N and Z pulses results in the identity, $U_0(t)$ acts trivially to the left on $\langle f|$ states, so that all probabilities depend only on the interaction propagator. Therefore, to lowest order in the Magnus expansion, all probabilities take the form

$$P(t) \approx \left\langle \sum_{i,f} \left| \left\langle f \right| \left[1 - i\Xi(t) - \frac{1}{2}\Xi^2(t) \right] \left| i \right\rangle \right|^2 \right\rangle$$
 (A9)

which is correct to second order in the noise. Substituting Eq. (A3) into Eq. (A9), with the assumptions that the noise is zero mean and that magnetic and exchange errors are uncorrelated, we arrive at quadratic terms of the form

$$\mathcal{Q} = \sum_{jk} Q_{\mathcal{M},jk}^{(11)}(\theta,\phi) \langle \mathbf{u}_j \cdot \mathbf{u}_k \rangle + Q_{\mathcal{M},jk}^{(12)}(\theta,\phi) \langle \mathbf{u}_j \cdot \mathbf{v}_k \rangle$$
$$Q_{\mathcal{M},jk}^{(21)}(\theta,\phi) \langle \mathbf{v}_j \cdot \mathbf{u}_k \rangle + Q_{\mathcal{M},jk}^{(22)}(\theta,\phi) \langle \mathbf{v}_j \cdot \mathbf{v}_k \rangle$$
$$+ Q_{\mathcal{E},jk}(\theta,\phi) \langle w_j w_k \rangle, \quad (A10)$$

where the error phase angles are given in Eqs. (A4–A6), and the angle brackets are noise averages. The Q matrices are dependent on the encoded initial state parameters θ and ϕ , and differ for each of the three probabilities of interest. For state preservation probability, $P_S = 1 - Q$; for both encoded and leakage error probabilities, $P_{E,L} = Q$, with suitable substitutions for the different Q matrices. The quadratic magnetic-error-phaseangle noise average, under the assumption that random noise fields at different dots and along different axes are uncorrelated and identically distributed with correlation function $\langle b(\tau_1)b(\tau_2) \rangle$, is

$$\langle \mathbf{u}_j \cdot \mathbf{u}_k \rangle = \int_0^t d\tau_1 \int_0^t d\tau_2 \sum_{\ell m} f_{j\ell}(\tau_1) f_{km}(\tau_2) \left\langle \mathbf{b}_\ell(\tau_1) \cdot \mathbf{R}^T(\tau_1) \cdot \mathbf{R}(\tau_2) \cdot \mathbf{b}_m(\tau_2) \right\rangle$$
(A11)

$$= \int_0^\tau d\tau_1 \int_0^\tau d\tau_2 \operatorname{Tr}[\mathbf{R}^T(\tau_1)\mathbf{R}(\tau_2)] \langle b(\tau_1)b(\tau_2) \rangle \sum_{\ell} f_{j\ell}(\tau_1)f_{k\ell}(\tau_2)$$
(A12)

$$= \int_{0}^{t} d\tau_{1} \int_{0}^{t} d\tau_{2} \left[1 + 2\cos(2\pi\nu_{0}(\tau_{1} - \tau_{2})) \right] \int_{0}^{\infty} d\nu S_{B}(\nu) \cos[2\pi\nu(\tau_{1} - \tau_{2})] \sum_{\ell} f_{j\ell}(\tau_{1}) f_{k\ell}(\tau_{2}).$$
(A13)

The final equality uses the Wiener-Khinchin theorem, with $S_B(\nu)$ the one-sided magnetic noise power spectral density for any component $\mathbf{b}_i(t)$ in any dot. Now define the Fourier-like transform of the switching matrices

$$\tilde{f}_{jk}(\nu,t) \equiv \int_0^t d\tau \ e^{-2\pi i\nu\tau} f_{jk}(\tau).$$
(A14)

Performing the sum over the Larmor rotation matrices and using the symmetry property of the $Q_{\mathcal{M},jk}^{(11)}$ matrix allows us to write

$$Q_{\mathcal{M},jk}^{(11)} \left\langle \boldsymbol{\theta}_{j} \cdot \boldsymbol{\theta}_{k} \right\rangle = Q_{\mathcal{M},jk}^{(11)} \int_{0}^{\infty} d\nu \ S_{B}(\nu) \sum_{\ell} \left[\tilde{f}_{j\ell} \left(\nu, t \right) \tilde{f}_{k\ell}^{*} \left(\nu, t \right) + \tilde{f}_{j\ell} \left(\nu + \nu_{0}, t \right) \tilde{f}_{k\ell}^{*} \left(\nu + \nu_{0}, t \right) + + \tilde{f}_{j\ell} \left(\nu - \nu_{0}, t \right) \tilde{f}_{k\ell}^{*} \left(\nu - \nu_{0}, t \right) \right].$$
(A15)

All terms to the right of $S_B(\nu)$ are the (weight-one Pauli) magnetic error phase contribution to the magnetic noise filter function. As with other filter function analyses [9], the filter function is the squared magnitude of the Fourier transform of a switching function, with geometric factors arising from the initial state. The finite external magnetic field introduces sideband contributions to the filter function; in the limit of large field these contributions go to zero. The remaining quadratic-error phase-average terms in Eq. (A10) all have the same structure as Eq. (A15) with different quadratic combinations of \tilde{f} , \tilde{g} , and \tilde{h} , and include the effects of weight-two Pauli finite-pulse-width magnetic errors as well as exchange errors. Combining the algebra and definitions above, we now summarize the total approximate state preservation probability, given by

$$P_S \approx 1 - \int_0^\infty d\nu \ S_B(\nu) \mathcal{F}_{\mathcal{M}}^{\mathcal{I}}(\theta, \phi, \nu, M, t_{\text{pulse}}, t_{\text{idle}}) - \int_0^\infty d\nu \ S_E(\nu) \mathcal{F}_E^{\mathcal{I}}(\theta, \phi, \nu, M, t_{\text{pulse}}, t_{\text{idle}}), \tag{A16}$$

where $\mathcal{F}_{\mathcal{M}}^{\mathcal{I}}$ is the magnetic noise filter function for state preservation infidelity, dependent on the initial state parameters θ and ϕ , as well as the frequency ν , the number of repetitions M of the six-pulse NZNZNZ sequence, and the pulse width t_{pulse} and idle time between pulses t_{idle} ; $S_E(\nu)$ is the exchange noise power spectral density and $\mathcal{F}_E^{\mathcal{I}}$ is the exchange noise filter function for state preservation infidelity. Writing the pulse width and idle time in terms of the fractional pulse width $f = t_{\text{pulse}}/\tau$ and pulse repetition time $\tau = t_{\text{pulse}} + t_{\text{idle}}$, we have the NZ1y magnetic noise filter function for state preservation infidelity,

$$\begin{aligned} \mathcal{F}_{\mathcal{M}}^{\mathcal{I}}(\pi/2,\pi/2,\nu,M,f\tau,(1-f)\tau) &= \frac{1}{6\pi^{2}\nu^{2}\left(1-4f^{2}\nu^{2}\tau^{2}\right)^{2}} \frac{\sin^{2} 6M\pi\nu\tau}{\sin^{2} 6\pi\nu\tau} \times \\ & \left\{ 7+32f^{4}\nu^{4}\tau^{4}+16\left(4f^{2}\nu^{2}\tau^{2}-1\right)\sin^{3}(\pi\nu\tau)\cos^{2}(\pi\nu\tau)(2\cos(4\pi\nu\tau)+1)\sin(2\pi f\nu\tau)\times\right. \\ & \left. \left(-\sqrt{3}f\nu\tau\sin(\pi\nu\tau)+\cos(\pi\nu\tau)+2\cos(3\pi\nu\tau)\right) + f\nu\tau \left[f\nu\tau\left(2f\nu\tau\left(-16f\nu\tau\cos(12\pi\nu\tau)-4\sqrt{3}\sin^{3}(2\pi\nu\tau)(2\cos(4\pi\nu\tau)+1)\right)+\cos(2\pi\nu\tau)-8\cos(4\pi\nu\tau)\right) + 6\cos(4\pi\nu\tau) + 6\cos(4\pi\nu\tau) + 12\cos(12\pi\nu\tau)\right) + 2\sqrt{3}\sin^{3}(2\pi\nu\tau)(-16\cos(2\pi\nu\tau)+6\cos(4\pi\nu\tau)+7)\right] \\ & \left. + 2\sin^{2}(2\pi\nu\tau)\cos(2\pi f\nu\tau) \left[f\nu\tau\left(2f\nu\tau\left(-2\sqrt{3}f\nu\tau\sin(6\pi\nu\tau)+8\cos(2\pi\nu\tau)+12\cos(4\pi\nu\tau)+12\cos(4\pi\nu\tau)+7\cos(6\pi\nu\tau)\right) + 2\cos(6\pi\nu\tau)\right) + 2\cos(4\pi\nu\tau) + 12\cos(4\pi\nu\tau) + 12\cos(6\pi\nu\tau)\right] \right] \end{aligned}$$

$$+4\cos(8\pi\nu\tau) + 14) + \sqrt{3}(4\sin(2\pi\nu\tau) - 8\sin(4\pi\nu\tau) + 3\sin(6\pi\nu\tau))) - 10\cos(2\pi\nu\tau) - 2\cos(6\pi\nu\tau) - 2\cos(8\pi\nu\tau) + 5 \bigg] - 4\cos(2\pi\nu\tau) - 4\cos(4\pi\nu\tau) + 3\cos(6\pi\nu\tau) - 2\cos(8\pi\nu\tau) + \cos(10\pi\nu\tau) - \cos(12\pi\nu\tau) \bigg\}$$

+ sideband terms, (A17)

where the sideband terms are determined from the displayed expression by the substitutions $\nu \rightarrow \nu \pm \nu_0$. The NZ1y exchange-noise filter function for state preservation infidelity is

$$\mathcal{F}_{E}^{\mathcal{I}}(\pi/2, \pi/2, \nu, M, t_{\text{pulse}}, t_{\text{idle}}) = \frac{2(2 + \cos 4\pi\nu\tau)\sin^2 \pi\nu t_{\text{pulse}}\sin^2 2\pi\nu\tau}{\pi^2\nu^2} \frac{\sin^2 6M\pi\nu\tau}{\sin^2 6\pi\nu\tau},$$
(A18)

which has no sideband contributions and $\tau = t_{idle} + t_{pulse}$. The main (not sideband) NZ1y magnetic noise filter function at DC ($\nu = 0$) is zero, consistent with the average Hamiltonian theory result in the main text. In general the arbitrary initial state magnetic noise filter function at $\nu = 0$ is given by (ignoring sideband terms)

$$\mathcal{F}_{\mathcal{M}}^{\mathcal{I}}(\theta,\phi,0,M,t_{\text{pulse}},t_{\text{idle}}) = \frac{18M^2 t_{\text{pulse}}^2 \left(\cos^2\phi + \cos^2\theta \sin^2\phi\right)}{\pi^2},\tag{A19}$$

which is only zero at $\pm \hat{y}$ (i.e. $\theta = \pi/2 = \pm \phi$) initializations. Initializations in other directions quadratically (coherently) accumulate finite pulse width DC magnetic noise errors under NZ pulsing.

In the limit of zero pulse width, the magnetic noise filter function for NZ1y is

$$\mathcal{F}_{\mathcal{M}}^{\mathcal{I}}(\pi/2,\pi/2,\nu,M,0,t_{\text{idle}}) = \frac{64(2+\cos 4\pi\nu t_{\text{idle}})\cos^2 \pi\nu t_{\text{idle}}\sin^4 \pi\nu t_{\text{idle}}}{3\pi^2\nu^2} \frac{\sin^2 6M\pi\nu t_{\text{idle}}}{\sin^2 6\pi\nu t_{\text{idle}}} + \text{sideband terms.}$$
(A20)

The corresponding zero-pulse-width exchange noise filter function is, of course, zero.

The approximate encoded error probability for NZ1y, i.e. the probability of flipping between encoded qubit states (without leakage) is given by

$$P_E = \int_0^\infty d\nu \ S_B(\nu) \mathcal{F}_{\mathcal{M}}^{\mathcal{E}}(\theta, \phi, \nu, M, t_{\text{pulse}}, t_{\text{idle}}) + \int_0^\infty d\nu \ S_E(\nu) \mathcal{F}_E^{\mathcal{I}}(\theta, \phi, \nu, M, t_{\text{pulse}}, t_{\text{idle}}),$$
(A21)

with the encoded error magnetic noise filter function given by

$$\mathcal{F}_{\mathcal{M}}^{\mathcal{E}}(\pi/2,\pi/2,\nu,M,f\tau,(1-f)\tau) = \frac{1}{12\pi^{2}\nu^{2}\left(1-4f^{2}\nu^{2}\tau^{2}\right)^{2}} \frac{\sin^{2} 6M\pi\nu\tau}{\sin^{2} 6\pi\nu\tau} \times \left[7+32f^{4}\nu^{4}\tau^{4}-32f^{4}\nu^{4}\tau^{4}\cos(12\pi\nu\tau)-12f^{2}\nu^{2}\tau^{2}+6f^{2}\nu^{2}\tau^{2}(\cos(2\pi\nu\tau)-\cos(10\pi\nu\tau)+2\cos(12\pi\nu\tau))\right] \\ +2\sin^{2}(2\pi\nu\tau)\left\{\left(4f^{2}\nu^{2}\tau^{2}-1\right)\left(2\sin(4\pi\nu\tau)-\sin(6\pi\nu\tau)+2\sin(8\pi\nu\tau)\right)\sin(2\pi f\nu\tau)\right. \\ \left.+\left(4f^{2}\nu^{2}\tau^{2}(6\cos(2\pi\nu\tau)+4\cos(4\pi\nu\tau)+3\cos(6\pi\nu\tau)+2\cos(8\pi\nu\tau)+3)\right. \\ \left.-10\cos(2\pi\nu\tau)-2\cos(6\pi\nu\tau)-2\cos(8\pi\nu\tau)+5\right)\cos(2\pi f\nu\tau)\right\} \\ \left.-4\cos(2\pi\nu\tau)-4\cos(4\pi\nu\tau)+3\cos(6\pi\nu\tau)-2\cos(8\pi\nu\tau)+\cos(10\pi\nu\tau)-\cos(12\pi\nu\tau)\right] \\ \left.+\operatorname{sideband\ terms.} (A22)\right]$$

Notice that the encoded error exchange noise filter function is the same as the exchange noise filter function for state preservation infidelity since exchange errors do not cause leakage. The remaining leakage error magnetic noise filter function is the difference of the state preservation infidelity and encoded error filter functions.

Appendix B: Non-rectangular pulses

We now discuss the effect of non-rectangular exchange pulses on the NZ filter function response. For simplicity we consider here the case of exchange noise, $\mathcal{F}_{\mathcal{E}}^{\mathcal{I}}$. Non-rectangular pulse shapes correspond to varying noise sensitivity over the duration of the exchange pulse, which can qualitatively modify the filter function envelope. The exchange pulse shape enters into the filter function expression of Eq. (A18) via the switching terms $h_{jk}(t)$ defined in Eq. (A6), which encode the time-dependent mapping of Pauli spin matrices over the NZ sequence. Assuming all pulses have the same shape, the integral over these switching terms is separable into two components corresponding to the pulse shape and to the pulses' relative time shifts over the NZ sequence. Specific to NZ1y, we find that

$$\mathcal{F}_{\mathcal{E}}^{\mathcal{I}} = 2 \left| h_{\text{pulse}} \left(\nu, t_{\text{pulse}} \right) \right|^2 \left(2 + \cos 4\pi\nu\tau \right) \sin^2 2\pi\nu\tau \frac{\sin^2 6M\pi\nu\tau}{\sin^2 6\pi\nu\tau}.$$
 (B1)

For rectangular pulse with duration t_{pulse} ,

$$h_{\text{rect}}\left(\nu, t_{\text{pulse}}\right) = \frac{i}{2\pi\nu} \left(e^{-i2\pi\nu t_{\text{pulse}}} - 1\right) \tag{B2}$$

and we recover the results of Eq. (A18). For a trapezoidal voltage pulse with ramp time t_R , full-width-halfmaximum t_{pulse} , on-off ratio α between minimum and maximum sensitivity values and an exponential scaling between exchange energy and voltage,

$$h_{\text{trapz}}(\nu, t_{\text{pulse}}) = \frac{1}{\alpha} \frac{i}{2\pi(\nu + i\,\nu_R)} \left(e^{-i2\pi(\nu + i\,\nu_R)t_R} - 1 \right) + \frac{i}{2\pi\nu} \left(e^{-i2\pi\nu t_{\text{pulse}}} - e^{-i2\pi\nu t_R} \right) + \frac{ie^{-i2\pi\nu t_{\text{pulse}}}}{2\pi(\nu - i\,\nu_R)} \left(e^{-i2\pi(\nu - i\,\nu_R)t_R} - 1 \right), \quad (B3)$$

where $2\pi\nu_R = (1 - 1/\alpha)/t_R$. Compared to rectangular pulses, this filter envelope has a higher frequency cut-off but with a faster decay rate.

 L. Viola and S. Lloyd, Dynamical suppression of decoherence in two-state quantum systems, Phys. Rev. A 58, 2733 (1998).

- [2] N. Ezzell, B. Pokharel, L. Tewala, G. Quiroz, and D. A. Lidar, Dynamical decoupling for superconducting qubits: a performance survey, arXiv:2207.03670.
- [3] A. M. Tyryshkin, S. Tojo, J. J. L. Morton, H. Riemann, N. V. Abrosimov, P. Becker, H.-J. Pohl, T. Schenkel, M. L. W. Thewalt, K. M. Itoh, and S. A. Lyon, Electron spin coherence exceeding seconds in high-purity silicon, Nature Materials 11, 143 (2012).
- [4] M. Veldhorst, J. C. C. Hwang, C. H. Yang, A. W. Leenstra, B. de Ronde, J. P. Dehollain, J. T. Muhonen, F. E. Hudson, K. M. Itoh, A. Morello, and A. S. Dzurak, An addressable quantum dot qubit with fault-tolerant control-fidelity, Nature Nanotechnology 9, 981 (2014).
- [5] K. Saeedi, S. Simmons, J. Z. Salvail, P. Dluhy, H. Riemann, N. V. Abrosimov, P. Becker, H.-J. Pohl, J. J. L. Morton, and M. L. W. Thewalt, Room-Temperature Quantum Bit Storage Exceeding 39 Minutes Using Ionized Donors in Silicon-28, Science **342**, 830 (2013).
- [6] J. T. Muhonen, J. P. Dehollain, A. Laucht, F. E. Hudson, R. Kalra, T. Sekiguchi, K. M. Itoh, D. N. Jamieson, J. C. McCallum, A. S. Dzurak, and A. Morello, Storing quantum information for 30 seconds in a nanoelectronic device, Nature Nanotechnology 9, 986 (2014).
- [7] J. Bylander, S. Gustavsson, F. Yan, F. Yoshihara, K. Harrabi, G. Fitch, D. G. Cory, Y. Nakamura, J.-S. Tsai, and W. D. Oliver, Noise spectroscopy through dynamical decoupling with a superconducting flux qubit, Nature Physics 7, 565 (2011).
- [8] G. A. Álvarez and D. Suter, Measuring the Spectrum of Colored Noise by Dynamical Decoupling, Physical Review Letters 107, 230501 (2011).
- [9] J. Kerckhoff, B. Sun, B. Fong, C. Jones, A. Kiselev, D. Barnes, R. Noah, E. Acuna, M. Akmal, S. Ha, J. Wright, B. Thomas, C. Jackson, L. Edge, K. Eng, R. Ross, and T. Ladd, Magnetic gradient fluctuations from quadrupolar ⁷³Ge in Si/SiGe exchange-only qubits, PRX Quantum 2, 010347 (2021).
- [10] E. Kawakami, T. Jullien, P. Scarlino, D. R. Ward, D. E. Savage, M. G. Lagally, V. V. Dobrovitski, M. Friesen, S. N. Coppersmith, M. A. Eriksson, and L. M. K. Vandersypen, Gate fidelity and coherence of an electron spin in an Si/SiGe quantum dot with micromagnet, Proceedings of the National Academy of Sciences **113**, 11738 (2016).
- [11] J. Yoneda, K. Takeda, T. Otsuka, T. Nakajima, M. R. Delbecq, G. Allison, T. Honda, T. Kodera, S. Oda, Y. Hoshi, N. Usami, K. M. Itoh, and S. Tarucha, A quantum-dot spin qubit with coherence limited by charge noise and fidelity higher than 99.9%, Nature Nanotechnology 13, 102 (2018).
- [12] T. Struck, A. Hollmann, F. Schauer, O. Fedorets, A. Schmidbauer, K. Sawano, H. Riemann, N. V. Abrosimov, L. Cywiński, D. Bougeard, and L. R. Schreiber, Low-frequency spin qubit energy splitting noise in highly purified ²⁸Si/SiGe, npj Quantum Information 6, 1 (2020).
- [13] T. Nakajima, A. Noiri, K. Kawasaki, J. Yoneda, P. Stano, S. Amaha, T. Otsuka, K. Takeda, M. R. Delbecq, G. Allison, A. Ludwig, A. D. Wieck, D. Loss, and S. Tarucha, Coherence of a Driven Electron Spin Qubit Actively Decoupled from Quasistatic Noise, Physical Review X 10, 011060 (2020).
- [14] E. J. Connors, J. J. Nelson, and J. M. Nichol, Charge-noise spectroscopy of Si/SiGe quantum dots via dynamically-decoupled exchange oscillations, Nature

Communications 13, 940 (2022).

- [15] E. L. Hahn, Spin echoes, Phys. Rev. 80, 580 (1950).
- [16] E. Knill, R. Laflamme, and L. Viola, Theory of quantum error correction for general noise, Phys. Rev. Lett. 84, 2525 (2000).
- [17] D. P. DiVincenzo, D. Bacon, J. Kempe, G. Burkard, and K. B. Whaley, Universal quantum computation with the exchange interaction, Nature 408, 339 (2000).
- [18] R. W. Andrews, C. Jones, M. D. Reed, A. M. Jones, S. D. Ha, M. P. Jura, J. Kerckhoff, M. Levendorf, S. Meenehan, S. T. Merkel, A. Smith, B. Sun, A. J. Weinstein, M. T. Rakher, T. D. Ladd, and M. G. Borselli, Quantifying error and leakage in an encoded Si/SiGe triple-dot qubit, Nature Nanotechnology 14, 747 (2019).
- [19] L.-A. Wu and D. A. Lidar, Creating decoherence-free subspaces using strong and fast pulses, Phys. Rev. Lett. 88, 207902 (2002).
- [20] J. R. West and B. H. Fong, Exchange-only dynamical decoupling in the three-qubit decoherence free subsystem, New Journal of Physics 14, 083002 (2012).
- [21] P.-A. Mortemousque, B. Jadot, E. Chanrion, V. Thiney, C. Bäuerle, A. Ludwig, A. D. Wieck, M. Urdampilleta, and T. Meunier, Enhanced spin coherence while displacing electron in a two-dimensional array of quantum dots, PRX Quantum 2, 030331 (2021).
- [22] B. H. Fong and S. M. Wandzura, Universal quantum computation and leakage reduction in the 3-qubit decoherence free subsystem, Quantum Information & Computation 11, 1003 (2011).
- [23] B. M. Maune, M. G. Borselli, B. Huang, T. D. Ladd, P. W. Deelman, K. S. Holabird, A. A. Kise-lev, I. Alvarado-Rodriguez, R. S. Ross, A. E. Schmitz, M. Sokolich, C. A. Watson, M. F. Gyure, and A. T. Hunter, Coherent singlet-triplet oscillations in a silicon-based double quantum dot, Nature **481**, 344 (2012).
- [24] K. Eng, T. D. Ladd, A. Smith, M. G. Borselli, A. A. Kiselev, B. H. Fong, K. S. Holabird, T. M. Hazard, B. Huang, P. W. Deelman, I. Milosavljevic, A. E. Schmitz, R. S. Ross, M. F. Gyure, and A. T. Hunter, Isotopically enhanced triple-quantum-dot qubit, Science Advances 1, e1500214 (2015).
- [25] M. D. Reed, B. M. Maune, R. W. Andrews, M. G. Borselli, K. Eng, M. P. Jura, A. A. Kiselev, T. D. Ladd, S. T. Merkel, I. Milosavljevic, E. J. Pritchett, M. T. Rakher, R. S. Ross, A. E. Schmitz, A. Smith, J. A. Wright, M. F. Gyure, and A. T. Hunter, Reduced Sensitivity to Charge Noise in Semiconductor Spin Qubits via Symmetric Operation, Physical Review Letters 116, 110402 (2016).
- [26] C. Jones, M. A. Fogarty, A. Morello, M. F. Gyure, A. S. Dzurak, and T. D. Ladd, Logical Qubit in a Linear Array of Semiconductor Quantum Dots, Physical Review X 8, 021058 (2018).
- [27] M. G. Borselli, K. Eng, R. S. Ross, T. M. Hazard, K. S. Holabird, B. Huang, A. A. Kiselev, P. W. Deelman, L. D. Warren, I Milosavljevic, A. E. Schmitz, M. Sokolich, M. F. Gyure, and A. T. Hunter, Undoped accumulationmode Si/SiGe quantum dots, Nanotechnology 26, 375202 (2015).
- [28] A. Jones, E. Pritchett, E. Chen, T. Keating, R. Andrews, J. Blumoff, L. De Lorenzo, K. Eng, S. Ha, A. Kiselev, S. Meenehan, S. Merkel, J. Wright, L. Edge, R. Ross, M. Rakher, M. Borselli, and A. Hunter, Spin-blockade spectroscopy of Si/Si-Ge quantum dots, Physical Review

Applied 12, 014026 (2019).

- [29] W. Ha, S. D. Ha, M. D. Choi, Y. Tang, A. E. Schmitz, M. P. Levendorf, K. Lee, J. M. Chappell, T. S. Adams, D. R. Hulbert, E. Acuna, R. S. Noah, J. W. Matten, M. P. Jura, J. A. Wright, M. T. Rakher, and M. G. Borselli, A flexible design platform for Si/Si-Ge exchange-only qubits with low disorder, Nano Letters **22**, 1443 (2022).
- [30] D. M. Zajac, T. M. Hazard, X. Mi, K. Wang, and J. R. Petta, A reconfigurable gate architecture for Si/SiGe quantum dots, Applied Physics Letters **106**, 223507 (2015).
- [31] J. Z. Blumoff, A. S. Pan, T. E. Keating, R. W. Andrews, D. W. Barnes, T. L. Brecht, E. T. Croke, L. E. Euliss, J. A. Fast, C. A. Jackson, A. M. Jones, J. Kerckhoff, R. K. Lanza, K. Raach, B. J. Thomas, R. Velunta, A. J. Weinstein, T. D. Ladd, K. Eng, M. G. Borselli, A. T. Hunter, and M. T. Rakher, Fast and high-fidelity state preparation and measurement in triple-quantum-dot spin qubits, PRX Quantum **3**, 010352 (2022).
- [32] G. Burkard, T. D. Ladd, J. M. Nichol, A. Pan,

and J. R. Petta, Semiconductor spin qubits (2021), arXiv:2112.08863.

- [33] H. Y. Carr and E. M. Purcell, Effects of Diffusion on Free Precession in Nuclear Magnetic Resonance Experiments, Physical Review 94, 630 (1954).
- [34] S. Meiboom and D. Gill, Modified Spin-Echo Method for Measuring Nuclear Relaxation Times, Review of Scientific Instruments 29, 688 (1958).
- [35] M. T. Madzik, T. D. Ladd, F. E. Hudson, K. M. Itoh, A. M. Jakob, B. C. Johnson, J. C. McCallum, D. N. Jamieson, A. S. Dzurak, A. Laucht, and A. Morello, Controllable freezing of the nuclear spin bath in a single-atom spin qubit, Science Advances 6, eaba3442 (2020).
- [36] A. J. Weinstein, M. D. Reed, A. M. Jones, R. W. Andrews, D. Barns, J. Z. Blumoff, L. E. Euliss, B. H. Fong, S. D. Ha, D. R. Hulbert, C. J. Jackson, M. Jura, T. E. Keating, J. Kerckhoff, A. A. Kiselev, J. Matten, G. Sabbir, A. Smith, J. Wright, M. T. Rakher, T. D. Ladd, and M. G. Borselli, Universal logic with encoded spin qubits in silicon, arXiv:2202.03605.