Diverse Title Generation for Stack Overflow Posts with Multiple Sampling Enhanced Transformer

Fengji Zhang^a, Jin Liu^a*, Yao Wan^b, Xiao Yu^c*, Xiao Liu^d and Jacky Keung^e

^aSchool of Computer Science, Wuhan University, Wuhan, China

^bSchool of Computer Science and Technology, Huazhong University of Science and Technology, Wuhan, China

^cSchool of Computer Science and Artificial Intelligence, Wuhan University of Technology, Wuhan, China

^dSchool of Information Technology, Deakin University, Geelong, Australia

^eDepartment of Computer Science, City University of Hong Kong, Hong Kong, China

ARTICLE INFO

Keywords: Stack Overflow Title Generation CodeT5 Nucleus Sampling Maximal Marginal Ranking

ABSTRACT

Stack Overflow is one of the most popular programming communities where developers can seek help for their encountered problems. Nevertheless, if inexperienced developers fail to describe their problems clearly, it is hard for them to attract sufficient attention and get the anticipated answers. To address such a problem, we propose M_3NSCT5 , a novel approach to automatically generate multiple post titles from the given code snippets. Developers may take advantage of the generated titles to find closely related posts and complete their problem descriptions. M_3NSCT5 employs the CodeT5 backbone, which is a pre-trained Transformer model having an excellent language understanding and generation ability. To alleviate the ambiguity issue that the same code snippets could be aligned with different titles under varying contexts, we propose the maximal marginal multiple nucleus sampling strategy to generate multiple high-quality and diverse title candidates at a time for the developers to choose from. We build a large-scale dataset with 890,000 question posts covering eight programming languages to validate the effectiveness of M_3NSCT5 . The automatic evaluation results on the BLEU and ROUGE metrics demonstrate the superiority of M_3NSCT5 over six state-of-the-art baseline models. Moreover, a human evaluation with trustworthy results also demonstrates the great potential of our approach for real-world application.

1. Introduction

Stack Overflow (SO) is one of the most popular Question&Answering websites for developers to seek answers to programming problems. However, it remains a challenge [4, 32, 37] to help developers write high-quality question posts that attract enough attention from potential experts. Especially, non-native English speakers or inexperienced developers may struggle to clearly describe their encountered problems, let alone summarize the problems into informative titles. One way for developers to write better question posts is to first search for related posts with the problematic code snippets and then complete their problem descriptions and post titles. Nonetheless, previous studies [12, 52, 29, 13] demonstrated the unsatisfying performance of the commonly used retrieval methods like TF-IDF and BM25 [36] on searching related posts with given code snippets. First, such retrieval methods calculate the lexical overlap and ignore the essential semantic similarity. Second, different from natural language queries, code snippets usually have very long contexts and plentiful user-defined tokens, making it hard to extract lexical features.

Recently, Gao et al. [12] proposed an end-to-end generation model to automatically produce post titles with the given code snippets. First, they train an LSTM (Long Short Term

jinliu@whu.edu.cn (J. Liu^a); wanyao@hust.edu.cn (Y. Wan^b); xiaoyu@whut.edu.cn (X. Yu^c); xiao.liu@deakin.edu.au (X. Liu^d); jacky.keung@cityu.edu.hk (J. Keung^e)

ORCID(s):

Memory) [18] model on a large-scale dataset collected from Stack Overflow, which contains pairs of code snippets and post titles. Then, a developer could provide the model with code snippets to get a generated post title that summarizes the problem. The generated titles are coherent and informative, which will help developers understand their problems and find related posts more easily. However, as suggested by Liu et al. [29], the same code snippets could be aligned with different titles under varying contexts, which we denote as the *ambiguity* issue. For example, in Figure 1, the two SO posts ask different questions and have different titles. However, they have the same code snippets that implement the Python function get client ip. Liu et al. [29] then proposed to tackle the issue by leveraging the surrounding text descriptions in the post body to eliminate the semantic ambiguity of code snippets. Nonetheless, it remains an open challenge to generate the expected post titles when developers cannot provide precise descriptions of their problems.

To mitigate this challenge, we reformulate the title generation task as generating multiple candidate titles simultaneously under the condition that only code snippets are provided. Since code snippets can be ambiguous without the surrounding contexts, we could offer the developers an acceptable amount of candidate titles to choose from. But this will pose a new challenge of improving the diversity of generated titles while keeping the quality so that the titles can nicely summarize the code snippets as well as cover different intentions under varying contexts. To this end, we propose M_3NSCT5 , a novel approach to generate high-quality and diverse post titles from the given code snippets. M_3NSCT5 is

^{*}Corresponding author

Schangfengji@whu.edu.cn (F. Zhang^a);



Figure 1: Illustration of the *ambiguity* issue — posts with the same code snippets have different titles under varying contexts.

a hybrid method combining the Maximal Marginal Multiple Nucleus Sampling strategy and the CodeT5 model.

Specifically, M_3 NSCT5 is based on CodeT5 [48], a Transformer [44] encoder-decoder model pre-trained on a large-scale code-related corpus, which could better capture the long-range dependencies than LSTM [22] and generate titles with higher quality. To improve the diversity of generated titles, we apply the nucleus sampling [19] method instead of the commonly used beam search during decoding and propose the maximal marginal ranking strategy to ensure the quality and diversity of the predicted titles. In this way, we can tackle the *ambiguity* issue by offering multiple title candidates for developers to choose from.

To verify the effectiveness of our approach, we conduct the empirical study by raising the following Research Questions (RQs):

RQ-1: Does our approach outperform state-of-theart baselines under automatic evaluation? We build a large-scale dataset D_{so} with around 890,000 high-quality SO posts covering eight programming languages. We employ BLEU [33] and ROUGE [27] as the automatic evaluation metrics and choose six baseline models (i.e., BM25 [36], Code2Que [12], BART [23], CCBERT [52], SOTtitle [29], and PLBART [2]) for comparison. Experimental results show that M₃NSCT5 outperforms all the baselines by a large margin, having an around 9% improvement over the second best performing PLBART baseline on average of different experimental settings.

RQ-2: How effective is our maximal marginal multiple nucleus sampling? We compare the performance of our sampling strategy with beam search and vanilla random nucleus sampling. Results show that our method could improve both the quality and diversity of generated titles, especially when the number of output titles is limited to a small value (≤ 5), making it suitable for real-world application.

RQ-3: What is the performance of our approach under human evaluation? To compensate for the non-intuitive automatic evaluation metrics, we recruit six experienced programmers to perform an additional human evaluation. Participants are required to score the titles generated by M₃NSCT5, PLBART, and BM25 involving three programming languages on the *Read ability*, *Correlation*, and *Diversity* criteria. Results show that our approach also has better performance under human-centered evaluation.

The contributions of this paper are as follows:

- We propose M₃NSCT5, a novel approach combining the pre-trained CodeT5 model and the maximal marginal multiple nucleus sampling strategy, which could improve the quality and diversity of generated SO titles.
- We collect a large-scale dataset containing 890,000 high-quality posts covering eight programming languages and demonstrate the effectiveness of our approach under automatic and human evaluation at different experimental settings.
- We have released the source code and processed dataset¹ to facilitate future research.

We organize the rest of this paper as follows: Section 2 introduces the details of our proposed approach. Section 3 describes the basic setup of our experiment, including the construction of the experimental dataset, hyper-parameter settings, baseline models, and evaluation metrics. Section 4 presents the experimental results. Section 5 introduces the related works. Section 6 discusses threats to the validity of our work. Finally, we conclude this paper and introduce the future work in Section 7.

2. The Proposed Approach

Generating post titles from code snippets can be seen as a PL-to-NL (Programming Language to Natural Language) generation task. Figure 2 illustrates the overall framework of our M_3NSCT5 , a novel end-to-end approach that could improve the quality and diversity of the post titles generated from the code snippets. Specifically, we employ CodeT5 as the backbone, which takes in the code snippets and generates post titles. We further incorporate the nucleus sampling and maximal marginal ranking strategy to produce a set of high-quality and diverse title candidates. The details of our approach are described in this section.

2.1. CodeT5 Backbone Model

CodeT5 [48] is a state-of-the-art Transformer model pretrained on a large-scale code-related corpus involving multiple programming languages. It inherits the unified encoderdecoder architecture from T5 [35], which has been shown beneficial for generation tasks. We follow the pre-train then

https://github.com/zfj1998/M3NSCT5

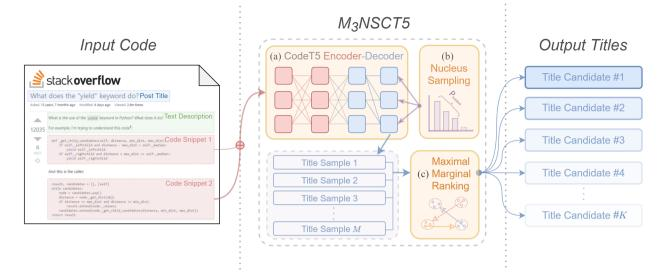


Figure 2: The overall framework of our approach for Stack Overflow post title generation. Given the input code snippets, M_3NSCT5 can produce multiple title candidates. There are three critical components inside M_3NSCT5 , namely the CodeT5 backbone, the nucleus sampling method, and the maximal marginal ranking strategy.

fine-tune paradigm and further update the trainable parameters θ of CodeT5 on our task-specific dataset D_{so} .

Fine-Tuning: Our objective is to maximize the probability $P_{\theta}(Y|X)$ given the input code sequence *X* and the target title *Y* from the training dataset. *X* and *Y* are first split into tokens by the default byte-pair encoding tokenizer of CodeT5, then turned into vectors through the embedding layer. Especially, if the input contains multiple code snippets, we concatenate them to a long sequence with the additional [NEXT] identifier. Suppose $X = (x_1...x_{|X|})$ and $Y = (y_1...y_{|Y|})$, where $x_i, y_j \in R^{d_{model}}$. d_{model} is the model hidden size, and |X| and |Y| denote the sequence length with respect to *X* and *Y*. We feed *X* to the encoder, which mainly performs bidirectional self-attention to get

$$C = \text{ENCODER}(X), \tag{1}$$

where $C = (c_1...c_{|X|})$ and vector $c_i \in R^{d_{model}}$ is the hidden representation of the *i*th input token. We then feed the autoregressive decoder with *C* and *Y* to get

$$G = \text{DECODER}(C, Y), \tag{2}$$

where $G = (g_1...g_{|Y|})$ and vector $g_j \in R^{d_{model}}$ represents the hidden state of the *j*th predicted token. Next, we employ an additional neural layer to map *G* from the decoder hidden space to the probability distribution over the prediction vocabulary

$$\mathbf{P} = LinearSoftmax(G),\tag{3}$$

where $\mathbf{P} = (P_1...P_{|Y|}), P_j \in \mathbb{R}^{d_{vocab}}, d_{vocab}$ is the vocabulary size, and *LinearSoftmax* is a linear neural network with the *softmax* activation function. Eventually, we can get the loss function for fine-tuning by calculating the average negative

log-likelihood

$$Loss = \frac{1}{|Y|} \sum_{j=1}^{|Y|} -\log P_j(y_j),$$
(4)

where $P_j(y_j)$ is the predicted probability of the *j*th token in the target title.

Inference: We employ the already fine-tuned model and the auto-regressive decoding method to get the predicted title \hat{Y} token-by-token. To be specific, we first feed the decoder with the start identifier $\langle s \rangle$ to generate a probability distribution P_1 over the vocabulary, which is used for sampling the first predicted token \hat{y}_1 . After that, we will again take $(\langle s \rangle, \hat{y}_1)$ as the input sequence for the decoder to predict the second token \hat{y}_2 by repeating the previous steps. Our model predicts each token in \hat{Y} recursively until encountering the ending identifier $\langle / s \rangle$.

When generating multiple titles, we follow the parallel manner to save the computation cost. Generally, we first take M start identifiers $(\langle s \rangle_1 ... \langle s \rangle_M)^{T}$ as the input for decoding. In return, we get the sampled first tokens $(\hat{y}_{1,1}...\hat{y}_{M,1})^{T}$ for M candidates. Through the auto-regressive decoding method, our model will repeatedly sample tokens at each step until all the candidates meet the ending identifier $\langle s \rangle$. Finally, we will get the sampled titles

$$\hat{Y}_{M,N} = \begin{pmatrix} \hat{y}_{1,1} & \hat{y}_{1,2} & \cdots & \hat{y}_{1,N} \\ \hat{y}_{2,1} & \hat{y}_{2,2} & \cdots & \hat{y}_{2,N} \\ \vdots & \vdots & \ddots & \vdots \\ \hat{y}_{M,1} & \hat{y}_{M,2} & \cdots & \hat{y}_{M,N} \end{pmatrix},$$
(5)

where $\hat{y}_{m,n}$ is the *n*th sampled token of the *m*th candidate title, *N* is the length of the longest candidate, and all the shorter candidates will be padded to length *N* with a special [PAD] identifier.

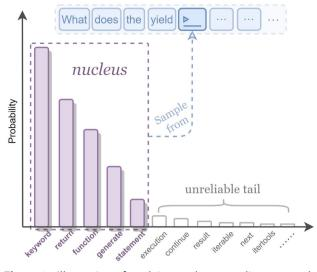


Figure 3: Illustration of applying nucleus sampling to get the next token in the predicted title.

2.2. Nucleus Sampling

An essential step of the decoding step is to sample the predicted token \hat{y} from its probability distribution P over the vocabulary. The most common sampling method is beam search, whose objective is to maximize the probability $P(\hat{Y})$ over the predicted tokens, where $P(\hat{Y}) = \prod_{r=1}^{|\hat{Y}|} P_r(\hat{y}_r)$. Nonetheless, the content produced by beam search is found to lack divergence compared with the content written by humans [19]. It is because the maximization-based objective always suppresses the occurrence of uncommon phrases.

In this study, we need to ensure the diversity of generated titles so that they can cover different intentions under varying contexts. To this end, we employ the nucleus sampling [19] method, whose key intuition is to sample the predicted token from a nucleus distribution instead of choosing the token with the highest probability. As shown in Figure 3, given the already sampled tokens ['What', 'does', 'the', 'yield'], we are now going to choose the next token from the vocabulary distribution. Some tokens in the vocabulary are unlikely to be chosen, such as ['execution', 'continue', ..., 'itertools'], which make up the unreliable tail of the distribution. The tokens in the nucleus, a minimal subset of the vocabulary that takes up the vast majority of probability mass, are ['keyword', 'return', ..., 'statement'], which are most likely to follow the previous token 'yield'. Using nucleus sampling, any token in the nucleus has the chance to be chosen, which could bring randomness to the sampling process and significantly improve the diversity of generated titles.

Formally, suppose we are generating the *r*th token \hat{y}_r using nucleus sampling, with the probability distribution P_r over the vocabulary *V*. We first find the minimal *nucleus* set $V^{(p)} \subset V$ such that

$$\sum_{v \in V^{(p)}} P_r(v) \ge \beta,\tag{6}$$

where $v \in V$ and β (also denoted as top-*p*) is a hyper-parameter

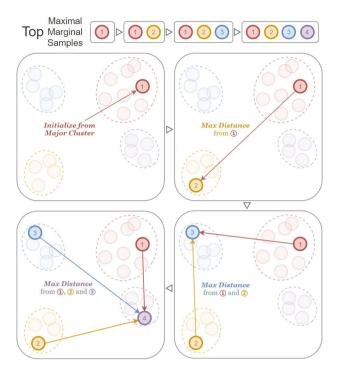


Figure 4: Illustration of the maximal marginal ranking strategy. Nodes marked in four colors denote the title samples grouped into four clusters based on their distance in the space. This figure shows a four-step example of choosing four titles from all the samples: start from an initial title; the following steps are to choose the title that has the maximal distance to the already chosen ones.

of nucleus sampling ranging from 0.0 to 1.0. Let $p' = \sum_{v \in V^{(p)}} P_r(v)$. The original distribution P_r can be re-scaled to

$$P_r'(v) = \begin{cases} P_r(v)/P' & \text{if } v \in V^{(p)} \\ 0 & otherwise \end{cases},$$
(7)

and \hat{y}_r will be sampled from the new distribution P'_r .

2.3. Maximal Marginal Ranking

Nucleus sampling has been successfully applied to the domain of code generation [24, 5, 11, 17, 51]. For example, state-of-the-art code generation models AlphaCode [24] and OpenAI Codex [5] both incorporate nucleus sampling to generate hundreds and thousands of candidate code solutions for each programming problem, which will significantly improve the problem-solving rates. This can be attributed to the randomness brought by the nucleus sampling, which could enlarge the exploration space of pre-trained models and increase the chance of generating high-quality content. However, due to the random nature of nucleus sampling, there is a high variance in generation quality. A common practice to tackle this issue is to sample multiple times and then choose the best samples [7, 20, 40]. For example, AlphaCode [24] employs sophisticated filtering and clustering methods over the generated code solutions to narrow the number of candidates so that the target programming problem can be solved within minimum tries.

In this study, we propose a simple yet effective maximal marginal ranking strategy to ensure the diversity and quality of the final predicted titles. We illustrate the rough idea of our ranking strategy in Figure 4, where the nodes in the two-dimensional space represent the title samples produced by nucleus sampling. Furthermore, the nodes (titles) that are similar should have a closer distance. Our goal is to find the top-ranked titles with good diversity and quality from all the samples. First, we need to choose a node to start the ranking process. In the example, we choose the node 1) from the majority cluster of the red color as the initial candidate. Second, we choose the vellow node 2 as another candidate, which has the maximal distance from 1 among all the nodes. Then, we choose the blue node 3 as the next candidate, which has the maximal distance from both 1 and 2. Similarly, we choose the purple node ④ as the fourth candidate, which has the maximal distance from all the previously chosen nodes. In this way, we can include nodes from different clusters to ensure the diversity of chosen titles. The following introduces the details of our ranking strategy:

Choosing the initial sample: It is crucial to choose a highquality initial title to start the ranking process because the maximal marginal ranking objective only guarantees the diversity of chosen titles and is blind to their quality. However, discriminating the quality of generated titles is a nontrivial task due to the lack of explicit rules that define 'good quality'. To tackle this problem, we adapt the idea of selfconsistency [46] to facilitate selecting the initial title from generated samples. The *self-consistency* was proposed to improve the performance of reasoning tasks. Generally, after sampling a set of diverse candidates from the model, the final answer should be the one that is most consistent among the other generated answers. In this study, we propose to measure the quality of generated titles through the bigram consistency. Precisely, we first extract all the token bigrams from the generated titles and then calculate the frequency of each *bi*gram. Finally, we rank the titles based on the average frequency of their bigrams, and the top-1 title will be considered the most promising initial sample.

Choosing the next samples: Suppose we will offer *K* titles for the developer, our model needs to sample *M* candidates for ranking, where M >> K (e.g., *M* is 200 when *K* is 5). Given the already chosen titles $\hat{\mathbf{Y}}_S \subset \hat{\mathbf{Y}}_M$ ($\hat{\mathbf{Y}}_S = (\hat{Y}_1...\hat{Y}_S), S < K$), we need to choose the next title \hat{Y}_{S+1} from the rest of candidates $\hat{\mathbf{Y}}_M \setminus \hat{\mathbf{Y}}_S$. To improve the diversity of chosen titles, we propose to find the one that has the maximal distance from those in $\hat{\mathbf{Y}}_S$,

$$\hat{Y}_{S+1} = \operatorname*{argmax}_{\hat{Y}_m \in \hat{\mathbf{Y}}_M \setminus \hat{\mathbf{Y}}_S} \Big(\sum_{\hat{Y}_s \in \hat{\mathbf{Y}}_S} -relevance(\hat{Y}_m, \hat{Y}_s) \Big), \quad (8)$$

where $relevance(\hat{Y}_m, \hat{Y}_s)$ is computed by the cosine similarity of the bag-of-*bi*gram vectors built from the titles. We repeat this process until the size of \hat{Y}_s reaches *K*.

3. Experimental Setup

This section introduces the construction of our dataset, the implementation of our model, the baselines for performance comparison, the automatic evaluation metrics, and the criteria for human evaluation.

3.1. Data Preparation

Though previous studies [12, 52, 29] have proposed opensourced datasets for the SO title generation task, there are several drawbacks we still have to overcome. Specifically, Gao et al. [12] only considered the posts with an interrogative title, which account for less than a third of real-world data samples, thus resulting in a biased dataset. While both Zhang et al. [52] and Liu et al. [29] had their published bimodal posts stripped and tokenized through natural language processing tools, which damaged the lexical and structural information (such as the white spaces and line breaks) of the code snippets. As a result, we re-construct a large-scale dataset D_{so} to perform our experiments.

 D_{so} is built on the *SOTorrent* dataset proposed by Baltes et al. [3], which is originally used for analyzing the evolution of SO posts. The latest checkpoint of *SOTorrent* contains all the posts from July 2008 to December 2020. Baltes et al. [3] extracted the code snippets marked by various notations from post bodies and reserved all the white spaces, line breaks, user-defined identifiers, etc. They also removed the noisy fragments wrongly marked as code in the text blocks.

Moreover, the previously proposed datasets [12, 52, 29] only focus on a few dominant Programming Languages (PLs) with abundant data samples, such as *Python*, *C#*, *Java*, *JS*(*JavaScript*), and *PHP*. In this study, we consider the posts involving eight PLs, including the above popular ones and the minorities (*C*, *Ruby*, and *Go*). Besides, to ensure the quality of training data, we only choose the posts that satisfy the four conditions:

- 1. The post is not closed;
- 2. The post has an accepted answer;
- 3. The post gets more than one vote;
- 4. The post includes code snippets.

Та	b	le	1

The number of Train/Validation/Test samples in D_{so} with respect to different PLs.

PL	Train	Validation	Test
Python	190,934	5,000	5,000
C#	175,070	5,000	5,000
Java	162,161	5,000	5,000
JS	151,540	5,000	5,000
PHP	86,729	5,000	5,000
С	29,746	3,700	3,700
Ruby	23,774	3,000	3,000
Go	6,820	850	850
Total	826,774	32,550	32,550

As for data partitioning, we separate the filtered posts in chronological order, where the latest posts are randomly grouped into validation and test sets, and the rest are for training. This is reasonable because our model should take the past data for training and is applied to new questions in the real-world scenario. We set the number of validation and test samples to 5,000 with respect to different PLs. For the languages with insufficient data, we set their proportions of validation and test sets to 10%. In the end, we get the largescale and high-quality dataset D_{so} for the SO title generation task. The statistics of D_{so} is summarized in Table 1.

3.2. Implementation Details

We implement M_3NSCT5 with the transformers² library and the pre-trained model checkpoint³ of CodeT5, which consists of 12 encoder layers and 12 decoder layers with a hidden size of 768. We optimize all the trainable parameters through AdamW [30], with an initial learning rate of 5×10^{-5} scheduled by the linear warm-up. We employ the default byte-pair encoding tokenizer of CodeT5, whose vocabulary size is 32,100. We have two Tesla V100 (16GB memory) GPUs for training, where each one could hold a data batch size of 8. We further increase the overall batch size to 32 by gradient accumulation. The model is set to train for ten epochs, and we employ the early stopping strategy to avoid overfitting. Finally, we set top-*p* in the nucleus sampling to 0.8, temperature to 1, and the number of sampled candidates to 200 during decoding.

3.3. Baselines

To demonstrate the effectiveness of our approach, we choose several state-of-the-art baseline methods for comparison. We give a brief introduction to these approaches and their experimental settings.

- (1) BM25 [36] is a widely used ranking function in information retrieval systems. It could estimate the relevance of documents for a given search query. The basic idea of BM25 is to rank the referencing documents based on the overlapping query terms, thus ignoring their correlation within the document. Our study adopts this method to retrieve the most relevant posts in the training dataset given the testing code snippets. We could select one or more best matches for each query as the predicted title candidates. We take advantage of the ready-to-use Elasticsearch engine⁴ to implement this retrieval baseline, whose default similarity ranking algorithm is BM25.
- (2) Code2Que was proposed by Gao et al. [12] to generate SO titles from given code snippets. It is an end-toend model with the LSTM [18] encoder-decoder architecture. Its encoder is a multi-layer bidirectional LSTM network that sequentially handles the input code tokens, while its decoder is the single-layer LSTM that recursively returns the predicted tokens. Moreover, Code2Que

incorporates the copy [38] mechanism to allow the decoder to focus on more relevant parts of the input and facilitate capturing some rare but important tokens, and the coverage [43] mechanism to discourage generating meaningless repetitions. We employ the OpenNMT⁵ library to reproduce this baseline method.

- (3) BART [23] is a pre-trained Transformer model that achieves state-of-the-art results on a range of NL tasks, especially abstractive summarization, question answering, and machine translation. Unlike the previous successful pre-trained language models BERT [21] (only with the Transformer encoder) and GPT [34] (only with the Transformer decoder), BART employs a standard encoderdecoder architecture and proposes specially designed denoising objectives for pre-training. As a result, BART could improve the performance over previous work when fine-tuned for both text understanding and generation tasks. We reproduce this baseline using its pre-trained model checkpoint⁶.
- (4) **CCBERT** was proposed by Zhang et al. [52], which is also used for SO title generation but takes bi-modal content (code snippets and text descriptions in the post body) as the model input. CCBERT is a Transformer model equipped with CodeBERT [10] and an additional copy attention layer. Specifically, CodeBERT is a Transformer encoder pre-trained on a vast scale NL-PL bimodal corpus, thus having an excellent ability to parse the overall context of SO posts. The copy attention layer is an adapted version of the copy mechanism [38] for the Transformer architecture, which helps the model focus on input tokens during decoding. Zhang et al. [52] showed the superiority of CCBERT over Code2Que and BART using their collected dataset. We take advantage of their published source code and the pre-trained model checkpoint⁷ of CodeBERT to reproduce this baseline.
- (5) SOTitle was proposed by Liu et al. [29], which is another novel approach used for SO title generation. The backbone of SOTitle is the pre-trained T5 [35] model, which follows the Transformer encoder-decoder architecture and employs a transfer learning technique that unifies all text-based language problems into a text-totext paradigm. T5 was pre-trained on a large-scale corpus crawled from the web and achieved state-of-the-art performance on various NL tasks. Liu et al. [29] fine-tuned T5 on their collected SO dataset and reported it could outperform Code2Que and BART. We use their published source code and the pre-trained model check-point⁸ of T5 to reproduce this baseline.
- (6) PLBART [2] is a specialized version of the BART model, whose name is the abbreviation for "Program and Language BART". It also employs the Transformer encoderdecoder architecture and applies denoising objectives for

⁶https://huggingface.co/facebook/bart-base
⁷https://huggingface.co/microsoft/
codebert-base

²https://huggingface.co/docs/transformers/ index

³https://huggingface.co/Salesforce/codet5-base
⁴https://www.elastic.co/elasticsearch/

⁵https://opennmt.net

⁸https://huggingface.co/t5-base

pre-training. PLBART was proposed to produce multilingual representations applicable to NL-PL understanding and generation tasks. It was pre-trained on a largescale bi-modal corpus collected from GitHub and Stack Overflow, then fine-tuned to downstream applications. Results showed that PLBART could outperform stateof-the-art models in a wide range of tasks, especially code summarization and translation. We reproduce this baseline using its pre-trained model checkpoint⁹.

3.4. Evaluation Methods

We believe a high-quality post title should have good readability and a strong correlation with the post body. Manual evaluation is the ideal way to measure these criteria. Nevertheless, considering the tremendous scale of our dataset, it is necessary to perform an automatic evaluation. An additional human evaluation is performed on a small subset of test samples to demonstrate the intuitive quality of titles generated by our model.

3.4.1. Automatic Evaluation

Following the previous studies [12, 52, 29], we automatically evaluate the quality of title generation by measuring the similarity between the generated titles and the original titles paired with the input code snippets. We employ two kinds of text similarity measuring methods, namely BLEU [33] and ROUGE [26].

BLEU originates from machine translation tasks, which mainly calculates the lexical overlap between sentences through n-gram precision. It also incorporates the *brevity penalty* to penalize the behavior of generating short sentences for higher precision scores. In our experiments, we use the BLEU-4 score calculated with 1/2/3/4-gram. Besides, we apply a smoothing method introduced by Lin et al. [27] to prevent negative scores caused by excessive short sentences. We denote the smoothed method as BLEUS-4 and take advantage of the NLTK¹⁰ library for implementation.

ROUGE is a set of metrics commonly used in text summarization, mainly focusing on the n-gram recall. In our experiments, we employ three ROUGE-family metrics, including the ROUGE-1/2 scores that are calculated with 1/2gram co-occurrence and the ROUGE-L score that concerns the longest common subsequence. Moreover, we take advantage of an open source library¹¹ for implementation.

3.4.2. Human Evaluation

In practice, a high-quality post title can be written in different styles. It is hard to tell the actual quality of a generated title based on its similarity with a single reference. Therefore, we perform an additional evaluation on three humancentered criteria. As described in Table 2, each criterion can be quantified by a score number. Specifically, *Readability* measures the grammaticality and fluency of a title, while *Correlation* considers the consistency between a title and its

10http://www.nltk.org/_modules/nltk/translate/ bleu_score.html corresponding post body. *Diversity* is the number of titles that have distinct meanings.

We recruit six students for human evaluation, asking them to review the titles generated by M₂NSCT5, PLBART, and BM25. Specifically, all the participants are experienced programmers familiar with Stack Overflow. We assign each participant 100 random post samples where each post is paired with nine titles generated by the three approaches (i.e., the output number K=3). The participants are evenly divided into three groups according to their preferred programming languages (including the popular Python and Java languages, as well as the low-resource Go language). During the evaluation, participants do not know the titles are generated by which approach, and they should tell the Diversity, Readability, and Correlation scores of each sample according to the scoring standard in Table 2. Then, we take the average score of each two participants in the same group and report the results by different PLs. Finally, we employ Cohen's Kappa [8] to measure the agreement between the two participants in each group.

Table 2

The criteria used for human evaluation.

Criteria	Scoring Standard
Readability	$\begin{array}{l} 1 \Rightarrow \text{Very hard to read and understand} \\ 2 \Rightarrow \text{Just readable and understandable} \\ 3 \Rightarrow \text{Very easy to read and understand} \end{array}$
Correlation	$\begin{array}{l} 1 \Rightarrow \text{Totally digress from the key points} \\ 2 \Rightarrow \text{Relevant to the key points} \\ 3 \Rightarrow \text{Exactly match the key points} \end{array}$
Diversity	$\textbf{[1,K]} \Rightarrow$ The number of non-redundant titles

3.4.3. Evaluation on Multiple Outputs

Finally, we introduce the evaluation method when the model outputs multiple titles for a single input. Suppose the output number is K. We first calculate the scores of all the titles on a specific *Metric* and then take the highest score as the result, which is denoted as *Metric*@K. In this way, we can get the BLEUK, ROUGE@K, Readability@K, Correlation@K, and Diversity@K that are used for our experiments.

3.5. Research Questions

We demonstrate the effectiveness of our model by conducting experiments to answer the following Research Questions (RQs):

RQ-1 Does our approach outperform state-of-the-art baselines under automatic evaluation?

Motivation: In section 3.3, we have introduced several state-of-the-art models proposed for the SO title generation task (i.e., Code2Que, CCBERT, and SOTitle) as well as the promising approaches for this task (i.e., BM25, BART, and PLBART). This research question explores whether our model could improve

⁹https://huggingface.co/uclanlp/plbart-base

¹¹https://pypi.org/project/rouge

The automatic evaluation results of M_3NSCT5 and six baselines on the test dataset with respect to different PLs. The values in the table are the average scores, and K is the number of output titles. B4, R1, R2, and RL are the abbreviations of BLEUS-4, ROUGE-1, ROUGE-2, and ROUGE-L.

		(a) Pytł	non		
Setting	Model	B4@ <i>K</i>	R1@ <i>K</i>	R2@ <i>K</i>	RL@ <i>K</i>
	BM25	6.95	11.42	1.53	10.70
	Code2Que	12.06	23.07	6.61	22.17
	BART	12.76	24.98	7.56	23.13
K=1	CCBERT	12.98	25.66	8.12	24.15
	SOTitle	12.90	25.45	7.85	23.63
	PLBART	13.05	26.55	8.50	24.69
	M ₃ NSCT5	13.34	28.65	9.68	26.44
		(c) Jav	va		
Setting	Model	B4@ <i>K</i>	R1@ <i>K</i>	R2@ <i>K</i>	RL@ <i>K</i>
	BM25	6.43	10.68	1.49	10.14
	Code2Que	10.51	19.49	5.24	19.25
	BART	11.53	22.32	6.48	21.11
K=1	CCBERT	11.46	22.13	6.89	21.23
	SOTitle	11.63	22.55	6.58	21.36
	PLBART	11.72	24.14	7.56	22.94
	M ₃ NSCT5	12.37	26.07	8.60	24.46
		(e) PH	IP		
Setting	Model	B4@ <i>K</i>	R1@ <i>K</i>	R2@ <i>K</i>	RL@ <i>K</i>
	BM25	7.72	12.15	1.53	11.27
	Code2Que	11.14	19.97	5.14	19.28
	BART	12.24	22.94	5.75	21.29
K=1	CCBERT	12.46	23.04	6.26	21.50
	SOTitle	12.40	22.87	5.76	21.14
	PLBART	12.48	24.06	6.53	22.45
	M ₃ NSCT5	12.91	25.86	7.45	23.82
		(g) Ru	by		
Setting	Model	B4@ <i>K</i>	R1@ <i>K</i>	R2@ <i>K</i>	RL@ <i>K</i>
	BM25	6.87	10.98	1.44	10.31
	Code2Que	11.24	20.34	5.72	19.73
	BART	12.74	23.60	7.04	22.08
K=1	CCBERT	12.80	24.36	8.00	23.12
	SOTitle	12.60	23.59	7.13	22.11
	PLBART	12.92	24.41	7.59	22.92
	M ₃ NSCT5	13.08	26.77	9.31	25.13

the quality of generated titles compared with the existing methods.

RQ-2 How effective is our maximal marginal multiple nucleus sampling?

Motivation: Apart from applying CodeT5 as our backbone, the novelty of M_3NSCT5 mainly lies in our elaborate sampling strategy. We use the nucleus sampling instead of beam search and propose the maximal marginal ranking for further performance improvement. This research question aims to investigate the effectiveness of our sampling strategy.

Setting Model B40K R10K R20K RL0K BM25 6.36 9.93 1.85 9.53 Code2Que 9.91 17.45 5.05 17.55 BART 11.48 20.95 6.81 19.99 K=1 CCEERT 11.05 20.30 6.79 19.62 SOTitle 11.52 20.91 6.67 19.98 PLBART 11.61 22.58 7.73 21.68 M3NSCT5 12.16 25.06 9.10 23.75 Setting Model B40K R10K R20K RL0K Gode2Que 11.29 20.83 5.78 20.44 BART 12.21 23.45 6.68 22.15 K=1 CCBERT 12.36 23.84 7.21 22.63 SOTitle 12.34 23.73 6.89 22.48 PLBART 12.50 24.88 7.58 23.65 M3NSCT5 12.74 26.96			(b) C	#		
$K=1 \begin{array}{ c c c c c c c c c c c c c c c c c c c$	Setting	Model	B4@ <i>K</i>	R1@ <i>K</i>	R2@ <i>K</i>	RL@ <i>K</i>
$\begin{array}{c cccccc} & & & & & & & & & & & & & & & & $		BM25	6.36	9.93	1.85	9.53
K=1 CCBERT 11.05 20.30 6.79 19.62 SOTitle 11.52 20.91 6.67 19.98 PLBART 11.61 22.58 7.73 21.68 M ₃ NSCT5 12.16 25.06 9.10 23.75 (d) JavaScript Setting Model B4@K R1@K R2@K RL@K BM25 6.60 10.57 1.43 10.03 Code2Que 11.29 20.83 5.78 20.44 BART 12.21 23.45 6.68 22.15 SOTitle 12.34 23.73 6.89 22.48 FLBART 12.50 24.88 7.58 23.65 M3.NSCT5 12.74 26.96 8.53 25.25 (f) C Setting Model B4@K R1@K R2@K RL@K BM25 6.32 10.07 1.42 9.62 Code2Que 9.24 16.52 4.22 16.40 B4@K R1@K		Code2Que	9.91	17.45	5.05	17.55
SOTitle PLBART 11.52 11.61 22.98 22.58 7.73 7.73 21.68 21.68 M ₃ NSCT5 12.16 25.06 9.10 23.75 Setting Model B4@K R1@K R2@K RL@K BM25 6.60 10.57 1.43 10.03 Code2Que 11.29 20.83 5.78 20.44 BART 12.21 23.45 6.68 22.15 K=1 CCBERT 12.36 23.84 7.21 22.63 SOTitle 12.34 23.73 6.89 22.48 PLBART 12.50 24.88 7.58 23.65 M ₃ NSCT5 12.74 26.96 8.53 25.25 E (f) C E E E E E Setting Model B4@K R1@K R2@K RL@K BM25 6.32 10.07 1.42 9.62 Code2Que 9.24 16.52 4.22 16.40 BART 10.68 <td></td> <td>BART</td> <td>11.48</td> <td>20.95</td> <td>6.81</td> <td>19.99</td>		BART	11.48	20.95	6.81	19.99
PLBART M ₃ NSCT5 11.61 12.16 22.58 25.06 7.73 9.10 21.68 23.75 (d) JavaScript (d) JavaScript Setting Model B4@K R1@K R2@K RL@K BM25 6.60 10.57 1.43 10.03 Code2Que 11.29 20.83 5.78 20.44 BART 12.21 23.45 6.68 22.15 SOTitle 12.34 23.73 6.89 22.48 SOTitle 12.34 23.73 6.89 22.48 PLBART 12.50 24.88 7.58 23.65 M3NSCT5 12.74 26.96 8.53 25.25 SOTitle 12.74 26.96 8.53 25.25 Code2Que 9.24 16.52 4.22 16.40 BART 10.68 19.83 5.62 18.97 K=1 CGBERT 10.75 20.15 5.84 19.36 SOTitle 10.91 20.30 5.69 19.42 PLBART 10.98 21.67 6.48	K=1	CCBERT	11.05	20.30	6.79	19.62
M3NSCT5 12.16 25.06 9.10 23.75 (d) JavaScript Setting Model B4@K R1@K R2@K RL@K BM25 6.60 10.57 1.43 10.03 Code2Que 11.29 20.83 5.78 20.44 BART 12.21 23.45 6.68 22.15 SC SC SC 26.33 5.78 20.44 BART 12.21 23.45 6.68 22.15 SC		SOTitle	11.52	20.91	6.67	19.98
(d) JavaScript Setting Model B4@K R1@K R2@K RL@K BM25 6.60 10.57 1.43 10.03 Code2Que 11.29 20.83 5.78 20.44 BART 12.21 23.45 6.68 22.15 K=1 CCBERT 12.36 23.84 7.21 22.63 SOTitle 12.34 23.73 6.89 22.48 PLBART 12.50 24.88 7.58 23.65 M3NSCT5 12.74 26.96 8.53 25.25 (f) C Setting Model B4@K R1@K R2@K RL@K BM25 6.32 10.07 1.42 9.62 Code2Que 9.24 16.52 4.22 16.40 BART 10.68 19.83 5.62 18.97 K=1 CCBERT 10.75 20.15 5.84 19.36 SOTitle 10.91 20.30 5.69		PLBART	11.61	22.58	7.73	21.68
Setting Model B4@K R1@K R2@K RL@K BM25 6.60 10.57 1.43 10.03 Code2Que 11.29 20.83 5.78 20.44 BART 12.21 23.45 6.68 22.15 K=1 CCBERT 12.36 23.84 7.21 22.63 SOTitle 12.34 23.73 6.89 22.48 PLBART 12.50 24.88 7.58 23.65 M ₃ NSCT5 12.74 26.96 8.53 25.25 Cfl C (f) C Setting Model B4@K R1@K R2@K RL@K BM25 6.32 10.07 1.42 9.62 Code2Que 9.24 16.52 4.22 16.40 BART 10.68 19.83 5.62 18.97 K=1 CCBERT 10.75 20.15 5.84 19.36 SOTitle 10.91 20.30 5.69		M ₃ NSCT5	12.16	25.06	9.10	23.75
BM25 6.60 10.57 1.43 10.03 Code2Que 11.29 20.83 5.78 20.44 BART 12.21 23.45 6.68 22.15 K=1 CCBERT 12.36 23.84 7.21 22.63 SOTitle 12.34 23.73 6.89 22.48 PLBART 12.50 24.88 7.58 23.65 M ₃ NSCT5 12.74 26.96 8.53 25.25 (f) C Setting Model B4@K R1@K R2@K RL@K BM25 6.32 10.07 1.42 9.62 Code2Que 9.24 16.52 4.22 16.40 BART 10.68 19.83 5.62 18.97 K=1 CCBERT 10.75 20.15 5.84 19.36 SOTitle 10.91 20.30 5.69 19.42 PLBART 10.98 21.67 6.48 20.73 M ₃ NSCT5 11.49 24.18 7.68 22.85			(d) JavaS	cript		
Code2Que 11.29 20.83 5.78 20.44 BART 12.21 23.45 6.68 22.15 K=1 CCBERT 12.36 23.84 7.21 22.63 SOTitle 12.34 23.73 6.89 22.48 PLBART 12.50 24.88 7.58 23.65 M_3NSCT5 12.74 26.96 8.53 25.25 (f) C (f) C Setting Model B4@K R1@K R2@K RL@K BM25 6.32 10.07 1.42 9.62 Code2Que 9.24 16.52 4.22 16.40 BART 10.68 19.83 5.62 18.97 K=1 CCBERT 10.75 20.15 5.84 19.36 SOTitle 10.91 20.30 5.69 19.42 PLBART 10.98 21.67 6.48 20.73 M_3NSCT5 11.49 24.18 7.68 22.85	Setting	Model	B4@ <i>K</i>	R1@ <i>K</i>	R2@ <i>K</i>	RL@ <i>K</i>
BART 12.21 23.45 6.68 22.15 K=1 CCBERT 12.36 23.84 7.21 22.63 SOTitle 12.34 23.73 6.89 22.48 PLBART 12.50 24.88 7.58 23.65 M ₃ NSCT5 12.74 26.96 8.53 25.25 (f) C Setting Model B4@K R1@K R2@K RL@K BM25 6.32 10.07 1.42 9.62 Code2Que 9.24 16.52 4.22 16.40 BART 10.68 19.83 5.62 18.97 K=1 CCBERT 10.75 20.15 5.84 19.36 SOTitle 10.91 20.30 5.69 19.42 PLBART 10.98 21.67 6.48 20.73 M ₃ NSCT5 11.49 24.18 7.68 22.85 (h) Go Setting Model B4@K R1@K		BM25		10.57	-	
$\begin{array}{c ccccc} K=1 & {\rm CCBERT} & 12.36 & 23.84 & 7.21 & 22.63 \\ {\rm SOTitle} & 12.34 & 23.73 & 6.89 & 22.48 \\ {\rm PLBART} & 12.50 & 24.88 & 7.58 & 23.65 \\ {\rm M_3NSCT5} & 12.74 & 26.96 & 8.53 & 25.25 \\ \hline \\ \hline & & & & & & & & & & & & & & & &$		Code2Que		20.83	5.78	20.44
SOTitle 12.34 23.73 6.89 22.48 PLBART 12.50 24.88 7.58 23.65 M ₃ NSCT5 12.74 26.96 8.53 25.25 (f) C Setting Model B4@K R1@K R2@K RL@K BM25 6.32 10.07 1.42 9.62 Code2Que 9.24 16.52 4.22 16.40 BART 10.68 19.83 5.62 18.97 K=1 CCBERT 10.75 20.15 5.84 19.36 SOTitle 10.91 20.30 5.69 19.42 PLBART 10.98 21.67 6.48 20.73 M ₃ NSCT5 11.49 24.18 7.68 22.85 (h) Go (h) Go (h) Go Setting Model B4@K R1@K R2@K RL@K BART 12.45 22.63 6.44 21.52 K=1 Model B4@K R1@K R2@		BART				
PLBART M ₃ NSCT5 12.50 12.74 24.88 26.96 7.58 8.53 23.65 25.25 (f) C Setting Model B4@K R1@K R2@K RL@K BM25 6.32 10.07 1.42 9.62 Code2Que 9.24 16.52 4.22 16.40 BART 10.68 19.83 5.62 18.97 K=1 CCBERT 10.75 20.15 5.84 19.36 SOTitle 10.91 20.30 5.69 19.42 PLBART 10.98 21.67 6.48 20.73 M ₃ NSCT5 11.49 24.18 7.68 22.85 (h) Go Setting Model B4@K R1@K R2@K RL@K BM25 6.74 10.56 1.40 9.87 20.00 BART 12.45 22.63 6.44 21.52 K=1 Code2Que 10.66 18.84 4.76 19.00 BART 12.45 22.61	K=1	CCBERT			7.21	
M3NSCT5 12.74 26.96 8.53 25.25 (f) C Setting Model B4@K R1@K R2@K RL@K BM25 6.32 10.07 1.42 9.62 Code2Que 9.24 16.52 4.22 16.40 BART 10.68 19.83 5.62 18.97 K=1 CCBERT 10.75 20.15 5.84 19.36 SOTitle 10.91 20.30 5.69 19.42 PLBART 10.98 21.67 6.48 20.73 M3NSCT5 11.49 24.18 7.68 22.85 (h) Go Setting Model B4@K R1@K R2@K RL@K BM25 6.74 10.56 1.40 9.87 Code2Que 10.66 18.84 4.76 19.00 BART 12.45 22.63 6.44 21.52 SOTitle 12.66 22.70 6.44 21.36 FLBART						
$(f) C$ $(f) C$ $Setting Model B4@K R1@K R2@K RL@K$ $BM25 6.32 10.07 1.42 9.62$ $Code2Que 9.24 16.52 4.22 16.40$ $BART 10.68 19.83 5.62 18.97$ $K=1 CCBERT 10.75 20.15 5.84 19.36$ $SOTitle 10.91 20.30 5.69 19.42$ $PLBART 10.98 21.67 6.48 20.73$ $M_3NSCT5 11.49 24.18 7.68 22.85$ $(h) Go$ $(h) Go$ $Setting Model B4@K R1@K R2@K RL@K$ $BM25 6.74 10.56 1.40 9.87$ $Code2Que 10.66 18.84 4.76 19.00$ $BART 12.45 22.63 6.44 21.52$ $K=1 CCBERT 12.54 22.61 7.22 21.76$ $SOTitle 12.66 22.70 6.44 21.36$ $PLBART 12.82 23.78 7.44 22.84$		PLBART				
$ \begin{array}{c cccc} \hline Setting & Model & B4@K & R1@K & R2@K & RL@K \\ \hline BM25 & 6.32 & 10.07 & 1.42 & 9.62 \\ \hline Code2Que & 9.24 & 16.52 & 4.22 & 16.40 \\ \hline BART & 10.68 & 19.83 & 5.62 & 18.97 \\ \hline CCBERT & 10.75 & 20.15 & 5.84 & 19.36 \\ \hline SOTitle & 10.91 & 20.30 & 5.69 & 19.42 \\ \hline PLBART & 10.98 & 21.67 & 6.48 & 20.73 \\ \hline M_3NSCT5 & 11.49 & 24.18 & 7.68 & 22.85 \\ \hline $		M ₃ NSCT5	12.74	26.96	8.53	25.25
$K=1 \begin{array}{c cccc} & & & & & & & & & & & & & & & & & $			(f) C			
$K{=}1 \begin{array}{cccc} Code2Que & 9.24 & 16.52 & 4.22 & 16.40 \\ BART & 10.68 & 19.83 & 5.62 & 18.97 \\ CCBERT & 10.75 & 20.15 & 5.84 & 19.36 \\ SOTitle & 10.91 & 20.30 & 5.69 & 19.42 \\ PLBART & 10.98 & 21.67 & 6.48 & 20.73 \\ M_3NSCT5 & 11.49 & 24.18 & 7.68 & 22.85 \end{array}$	Setting	Model	B4@ <i>K</i>	R1@ <i>K</i>	R2@ <i>K</i>	RL@ <i>K</i>
$K=1 \begin{array}{c ccccccccccccccccccccccccccccccccccc$		BM25	6.32	10.07	1.42	9.62
$\begin{array}{c ccccccccccccccccccccccccccccccccccc$		Code2Que	9.24	16.52	4.22	16.40
SOTitle 10.91 20.30 5.69 19.42 PLBART 10.98 21.67 6.48 20.73 M_3NSCT5 11.49 24.18 7.68 22.85 (h) Go Setting Model B4@K R1@K R2@K RL@K BM25 6.74 10.56 1.40 9.87 Code2Que 10.66 18.84 4.76 19.00 BART 12.45 22.63 6.44 21.52 K=1 CCBERT 12.54 22.61 7.22 21.76 SOTitle 12.66 22.70 6.44 21.36 PLBART 12.82 23.78 7.44 22.84		BART	10.68	19.83	5.62	18.97
PLBART M ₃ NSCT5 10.98 11.49 21.67 24.18 6.48 7.68 20.73 22.85 (h) Go (h) Go </td <td>K=1</td> <td>CCBERT</td> <td>10.75</td> <td>20.15</td> <td>5.84</td> <td>19.36</td>	K=1	CCBERT	10.75	20.15	5.84	19.36
M3NSCT5 11.49 24.18 7.68 22.85 (h) Go Setting Model B4@K R1@K R2@K RL@K BM25 6.74 10.56 1.40 9.87 Code2Que 10.66 18.84 4.76 19.00 BART 12.45 22.63 6.44 21.52 K=1 CCBERT 12.54 22.61 7.22 21.76 SOTitle 12.66 22.70 6.44 21.36 PLBART 12.82 23.78 7.44 22.84		SOTitle	10.91	20.30	5.69	19.42
(h) Go Setting Model B4@K R1@K R2@K RL@K BM25 6.74 10.56 1.40 9.87 Code2Que 10.66 18.84 4.76 19.00 BART 12.45 22.63 6.44 21.52 K=1 CCBERT 12.54 22.61 7.22 21.76 SOTitle 12.66 22.70 6.44 21.36 PLBART 12.82 23.78 7.44 22.84		PLBART	10.98	21.67	6.48	20.73
Setting Model B4@K R1@K R2@K RL@K BM25 6.74 10.56 1.40 9.87 Code2Que 10.66 18.84 4.76 19.00 BART 12.45 22.63 6.44 21.52 K=1 CCBERT 12.54 22.61 7.22 21.76 SOTitle 12.66 22.70 6.44 21.36 PLBART 12.82 23.78 7.44 22.84		M ₃ NSCT5	11.49	24.18	7.68	22.85
BM25 6.74 10.56 1.40 9.87 Code2Que 10.66 18.84 4.76 19.00 BART 12.45 22.63 6.44 21.52 K=1 CCBERT 12.54 22.61 7.22 21.76 SOTitle 12.66 22.70 6.44 21.36 PLBART 12.82 23.78 7.44 22.84			(h) G	0		
Code2Que 10.66 18.84 4.76 19.00 BART 12.45 22.63 6.44 21.52 K=1 CCBERT 12.54 22.61 7.22 21.76 SOTitle 12.66 22.70 6.44 21.36 PLBART 12.82 23.78 7.44 22.84	Setting	Model	B4@ <i>K</i>	R1@ <i>K</i>	R2@ <i>K</i>	RL@ <i>K</i>
BART 12.45 22.63 6.44 21.52 K=1 CCBERT 12.54 22.61 7.22 21.76 SOTitle 12.66 22.70 6.44 21.36 PLBART 12.82 23.78 7.44 22.84		BM25	6.74	10.56	1.40	9.87
K=1 CCBERT 12.54 22.61 7.22 21.76 SOTitle 12.66 22.70 6.44 21.36 PLBART 12.82 23.78 7.44 22.84		Code2Que	10.66	18.84	4.76	19.00
SOTitle12.6622.706.4421.36PLBART12.8223.787.4422.84		BART	12.45	22.63	6.44	21.52
PLBART 12.82 23.78 7.44 22.84	K=1	CCBERT	12.54	22.61	7.22	21.76
		SOTitle	12.66	22.70	6.44	21.36
M ₃ NSCT5 13.21 25.57 8.85 24.50		PLBART	12.82	23.78	7.44	22.84
		M ₃ NSCT5	13.21	25.57	8.85	24.50

RQ-3 What is the performance of our approach under human evaluation?

Motivation: Automatic metrics mainly evaluate the similarity between the generated titles and the given references. Nevertheless, such similarity does not necessarily correlate to human perceptible quality. This research question aims to demonstrate the intuitive quality of generated titles through human evaluation.

The automatic evaluation results of M_3 NSCT5, PLBART, and BM25 on the test dataset when K > 1, where K is the number of output titles. The values in the table are the average scores of the best title among the K title candidates. B4, R1, R2, and RL are the abbreviations of BLEUS-4, ROUGE-1, ROUGE-2, and ROUGE-L.

		(a) Pytl	non	.,			
Setting	Model	B4@ <i>K</i>	R1@ <i>K</i>	R2@ <i>K</i>	RL@ <i>K</i>		
	BM25	11.18	19.26	3.56	17.95		
K=3	PLBART	15.11	30.81	10.76	28.67		
	M ₃ NSCT5	15.94	33.42	11.93	30.96		
	BM25	12.72	22.55	4.87	21.00		
K=5	PLBART	16.17	33.09	12.06	30.86		
	M ₃ NSCT5	17.08	35.58	13.28	33.05		
		(c) Jav	va				
Setting	Model	B4@ <i>K</i>	R1@ <i>K</i>	R2@ <i>K</i>	RL@ <i>K</i>		
	BM25	10.67	18.12	3.24	17.14		
K=3	PLBART	14.47	28.25	9.42	26.73		
	M ₃ NSCT5	14.99	30.71	10.49	28.89		
	BM25	12.41	21.60	4.56	20.46		
K=5	PLBART	15.47	30.45	10.61	28.86		
	M ₃ NSCT5	16.21	32.94	11.80	30.99		
		(e) PH	IP				
Setting	Model	B4@ <i>K</i>	R1@ <i>K</i>	R2@ <i>K</i>	RL@ <i>K</i>		
	BM25	12.08	19.93	3.46	18.38		
K=3	PLBART	14.67	28.99	8.61	26.96		
	M_3NSCT5	15.66	31.75	9.81	29.32		
	BM25	13.75	23.39	4.93	21.60		
K=5	PLBART	15.76	31.16	9.75	29.04		
	M ₃ NSCT5	16.97	34.53	11.46	31.84		
	(g) Ruby						
Setting	Model	B4@ <i>K</i>	R1@ <i>K</i>	R2@ <i>K</i>	RL@ <i>K</i>		
	BM25	11.04	18.28	3.40	17.18		
K=3	PLBART	15.24	29.63	10.34	27.86		
	M ₃ NSCT5	16.17	32.16	11.49	30.25		
	BM25	12.84	21.82	4.81	20.51		
K=5	PLBART	16.98	31.90	11.84	30.06		
	M ₃ NSCT5	17.63	34.77	13.14	32.70		

$\begin{array}{c c c c c c c c c c c c c c c c c c c $			(b) C	#		
$\begin{array}{c ccccccccccccccccccccccccccccccccccc$	Setting	Model	B4@ <i>K</i>	R1@ <i>K</i>	R2@ <i>K</i>	RL@ <i>K</i>
$\begin{array}{c c c c c c c c c c c c c c c c c c c $		BM25	10.81	17.37	4.07	16.66
BM25 12.52 20.85 5.50 19.92 K=5 PLBART 15.57 29.29 11.26 28.00 M_3NSCT5 16.06 31.75 12.14 30.09 (d) JavaScript Setting Model B4@K R1@K R2@K RL@K BM25 10.87 18.02 3.33 17.02 K=3 PLBART 14.69 29.44 9.68 27.74 M_3NSCT5 15.15 31.46 10.46 29.53 BM25 12.49 21.19 4.50 20.01 K=5 PLBART 15.80 31.68 11.01 29.84 M_3NSCT5 16.25 33.64 11.72 31.65 E PLBART 13.62 26.33 8.49 25.09 M_3NSCT5 14.09 28.79 9.48 27.21 E BM25 12.49 20.96 4.49 19.83 K=5 PLBART 14.78 28.61 9.73 27.25 M_3NSCT5<	K=3	PLBART	14.44	27.02	9.89	25.84
$\begin{array}{c c c c c c c c c c c c c c c c c c c $		M_3NSCT5	14.87	29.54	10.87	27.97
M3NSCT5 16.06 31.75 12.14 30.09 (d) JavaScript Setting Model B4@K R1@K R2@K RL@K K=3 PLBART 14.69 29.44 9.68 27.74 M3NSCT5 15.15 31.46 10.46 29.53 K=3 PLBART 14.69 29.44 9.68 27.74 M3NSCT5 15.15 31.46 10.46 29.53 K=5 PLBART 15.80 31.68 11.01 29.84 M3NSCT5 16.25 33.64 11.72 31.65 K=5 Model B4@K R1@K R2@K RL@K Setting Model B4@K R1@K R2@K RL@K K=3 PLBART 13.62 26.33 8.49 25.09 M3NSCT5 14.09 28.79 9.48 27.21 M3NSCT5 15.40 31.22 10.73 27.25 M3NSCT5 15.40 31.22 10.7		BM25	12.52	20.85	5.50	19.92
(d) JavaScript Setting Model B4@K R1@K R2@K RL@K K=3 PLBART 14.69 29.44 9.68 27.74 M ₃ NSCT5 15.15 31.46 10.46 29.53 K=3 PLBART 14.69 29.44 9.68 27.74 M ₃ NSCT5 15.15 31.46 10.46 29.53 K=5 PLBART 15.80 31.68 11.01 29.84 M ₃ NSCT5 16.25 33.64 11.72 31.65 K=5 PLBART 15.80 31.68 11.01 29.84 M ₃ NSCT5 16.25 33.64 11.72 31.65 K=5 Model B4@K R1@K R2@K RL@K K=3 PLBART 13.62 26.33 8.49 25.09 M ₃ NSCT5 14.09 28.79 9.48 27.21 M ₃ NSCT5 15.40 31.22 10.73 29.46 K=5 PLBART 14.78	K=5	PLBART			11.26	
Setting Model B4@K R1@K R2@K RL@K K=3 BM25 10.87 18.02 3.33 17.02 K=3 PLBART 14.69 29.44 9.68 27.74 M ₃ NSCT5 15.15 31.46 10.46 29.53 K=5 PLBART 15.80 31.68 11.01 29.84 M ₃ NSCT5 16.25 33.64 11.72 31.65 (f) C Setting Model B4@K R1@K R2@K RL@K Setting Model B4@K R1@K R2@K RL@K Setting Model B4@K R1@K R2@K RL@K M ₃ NSCT5 16.25 33.64 11.72 31.65 K=3 PLBART 13.62 26.33 8.49 25.09 M ₃ NSCT5 14.09 28.79 9.48 27.21 K=5 PLBART 14.78 28.61 9.73 27.25 M ₃ NSCT5 <td></td> <td>M₃NSCT5</td> <td>16.06</td> <td>31.75</td> <td>12.14</td> <td>30.09</td>		M ₃ NSCT5	16.06	31.75	12.14	30.09
K=3 BM25 PLBART 10.87 14.69 18.02 29.44 3.33 9.68 17.02 27.74 M ₃ NSCT5 15.15 31.46 10.46 29.53 BM25 12.49 21.19 4.50 20.01 K=5 PLBART 15.80 31.68 11.01 29.84 M ₃ NSCT5 16.25 33.64 11.72 31.65 (f) C Setting Model B4@K R1@K R2@K RL@K K=3 PLBART 13.62 26.33 8.49 25.09 M ₃ NSCT5 14.09 28.79 9.48 27.21 K=5 PLBART 14.78 28.61 9.73 27.25 M ₃ NSCT5 15.40 31.22 10.73 29.46 (h) Go Setting Model B4@K R1@K R2@K RL@K K=5 PLBART 15.60 18.30 3.42 17.30 K=3 PLBART 15.26 28.58<			(d) JavaS	cript		
$\begin{array}{c ccccccccccccccccccccccccccccccccccc$	Setting	Model	B4@ <i>K</i>	R1@ <i>K</i>	R2@ <i>K</i>	RL@ <i>K</i>
M ₃ NSCT5 15.15 31.46 10.46 29.53 K=5 BM25 12.49 21.19 4.50 20.01 K=5 PLBART 15.80 31.68 11.01 29.84 M ₃ NSCT5 16.25 33.64 11.72 31.65 (f) C Setting Model B4@K R1@K R2@K RL@K BM25 10.72 17.61 3.28 16.76 K=3 PLBART 13.62 26.33 8.49 25.09 M ₃ NSCT5 14.09 28.79 9.48 27.21 K=3 PLBART 14.78 28.61 9.73 27.25 M ₃ NSCT5 15.40 31.22 10.73 29.46 (h) Go (h) Go Setting Model B4@K R1@K R2@K RL@K Setting Model B4@K R1@K R2@K RL@K RL@K K=3 PLBART 15.26 28.58 9.19 27.13 M ₃ NSCT5 16.22 30.80 10.97 29.39 <		BM25	10.87	18.02	3.33	17.02
BM25 12.49 21.19 4.50 20.01 K=5 PLBART 15.80 31.68 11.01 29.84 M ₃ NSCT5 16.25 33.64 11.72 31.65 (f) C Setting Model B4@K R1@K R2@K RL@K BM25 10.72 17.61 3.28 16.76 K=3 PLBART 13.62 26.33 8.49 25.09 M ₃ NSCT5 14.09 28.79 9.48 27.21 K=3 PLBART 14.78 28.61 9.73 27.25 M ₃ NSCT5 15.40 31.22 10.73 29.46 (h) Go (h) Go Setting Model B4@K R1@K R2@K RL@K K=3 PLBART 15.26 28.58 9.19 27.13 M ₃ NSCT5 16.22 30.80 10.97 29.39 K=3 PLBART 15.26 28.58 9.19 27.13 M ₃ NSCT5 16.22 30.80 10.97	K=3	PLBART	14.69	29.44	9.68	27.74
$\begin{array}{c ccccccccccccccccccccccccccccccccccc$		M_3NSCT5	15.15	31.46	10.46	29.53
M ₃ NSCT5 16.25 33.64 11.72 31.65 (f) C		BM25	12.49	21.19	4.50	20.01
(f) CSettingModelB4@KR1@KR2@KRL@KBM2510.7217.613.2816.76 $K=3$ PLBART13.6226.338.4925.09M_3NSCT514.0928.799.4827.21 $K=5$ PLBART14.7828.619.7327.25M_3NSCT515.4031.2210.7329.46(h) GoSettingModelB4@KR1@KR2@KRL@K $K=3$ PLBART15.2628.589.1927.13 $K=3$ PLBART15.2628.589.1927.13 M_3NSCT5 16.2230.8010.9729.39 $K=5$ PLBART16.4830.6410.2329.12	K=5	PLBART	15.80	31.68	11.01	29.84
Setting Model B4@K R1@K R2@K RL@K BM25 10.72 17.61 3.28 16.76 K=3 PLBART 13.62 26.33 8.49 25.09 M ₃ NSCT5 14.09 28.79 9.48 27.21 K=5 PLBART 14.78 28.61 9.73 27.25 M ₃ NSCT5 15.40 31.22 10.73 29.46 (h) Go Setting Model B4@K R1@K R2@K RL@K Setting Model B4@K R1@K R2@K RL@K (h) Go Setting Model B4@K R1@K R2@K RL@K K=3 PLBART 15.26 28.58 9.19 27.13 M ₃ NSCT5 16.22 30.80 10.97 29.39 K=5 PLBART 16.48 30.64 10.23 29.12		M ₃ NSCT5	16.25	33.64	11.72	31.65
BM25 10.72 17.61 3.28 16.76 $K=3$ PLBART 13.62 26.33 8.49 25.09 M_3NSCT5 14.09 28.79 9.48 27.21 $K=5$ PLBART 14.78 28.61 9.73 27.25 M_3NSCT5 15.40 31.22 10.73 29.46 (h) Go (h) Go Setting Model B4@K R1@K R2@K RL@K BM25 11.56 18.30 3.42 17.30 $K=3$ PLBART 15.26 28.58 9.19 27.13 M_3NSCT5 16.22 30.80 10.97 29.39 BM25 13.11 21.58 4.71 20.33 K=5 PLBART 16.48 30.64 10.23 29.12			(f) C	2		
$\begin{array}{c ccccccccccccccccccccccccccccccccccc$	Setting	Model	B4@ <i>K</i>	R1@ <i>K</i>	R2@ <i>K</i>	RL@ <i>K</i>
M ₃ NSCT5 14.09 28.79 9.48 27.21 K=5 BM25 12.49 20.96 4.49 19.83 K=5 PLBART 14.78 28.61 9.73 27.25 M ₃ NSCT5 15.40 31.22 10.73 29.46 (h) Go Setting Model B4@K R1@K R2@K RL@K Setting Model B4@K R1@K R2@K RL@K K=3 PLBART 15.26 28.58 9.19 27.13 M ₃ NSCT5 16.22 30.80 10.97 29.39 K=5 PLBART 16.48 30.64 10.23 29.12		BM25	10.72	17.61	3.28	16.76
BM25 12.49 20.96 4.49 19.83 K=5 PLBART 14.78 28.61 9.73 27.25 M ₃ NSCT5 15.40 31.22 10.73 29.46 (h) Go Setting Model B4@K R1@K R2@K RL@K K=3 PLBART 15.26 28.58 9.19 27.13 M ₃ NSCT5 16.22 30.80 10.97 29.39 BM25 13.11 21.58 4.71 20.33 K=5 PLBART 16.48 30.64 10.23 29.12	K=3		13.62	26.33	8.49	25.09
K=5 PLBART M ₃ NSCT5 14.78 15.40 28.61 31.22 9.73 10.73 27.25 29.46 (h) Go (h) Go <td></td> <td>M₃NSCT5</td> <td>14.09</td> <td>28.79</td> <td>9.48</td> <td>27.21</td>		M ₃ NSCT5	14.09	28.79	9.48	27.21
M3NSCT5 15.40 31.22 10.73 29.46 (h) Go Setting Model B4@K R1@K R2@K RL@K K=3 PLBART 15.26 28.58 9.19 27.13 M3NSCT5 16.22 30.80 10.97 29.39 K=5 PLBART 16.48 30.64 10.23 29.12		BM25	12.49	20.96	4.49	19.83
(h) Go Setting Model B4@K R1@K R2@K RL@K K=3 PLBART 15.26 28.58 9.19 27.13 M ₃ NSCT5 16.22 30.80 10.97 29.39 K=5 PLBART 16.48 30.64 10.23 29.12	K=5	PLBART	14.78	28.61	9.73	27.25
Setting Model B4@K R1@K R2@K RL@K BM25 11.56 18.30 3.42 17.30 K=3 PLBART 15.26 28.58 9.19 27.13 M ₃ NSCT5 16.22 30.80 10.97 29.39 BM25 13.11 21.58 4.71 20.33 K=5 PLBART 16.48 30.64 10.23 29.12		M ₃ NSCT5	15.40	31.22	10.73	29.46
BM25 11.56 18.30 3.42 17.30 K=3 PLBART 15.26 28.58 9.19 27.13 M ₃ NSCT5 16.22 30.80 10.97 29.39 BM25 13.11 21.58 4.71 20.33 K=5 PLBART 16.48 30.64 10.23 29.12			(h) G	0		
K=3 PLBART 15.26 28.58 9.19 27.13 M ₃ NSCT5 16.22 30.80 10.97 29.39 BM25 13.11 21.58 4.71 20.33 K=5 PLBART 16.48 30.64 10.23 29.12	Setting	Model	B4@ <i>K</i>	R1@ <i>K</i>	R2@ <i>K</i>	RL@ <i>K</i>
M ₃ NSCT5 16.22 30.80 10.97 29.39 BM25 13.11 21.58 4.71 20.33 K=5 PLBART 16.48 30.64 10.23 29.12		BM25	11.56	18.30	3.42	17.30
BM25 13.11 21.58 4.71 20.33 K=5 PLBART 16.48 30.64 10.23 29.12	K=3	PLBART	15.26	28.58	9.19	27.13
K=5 PLBART 16.48 30.64 10.23 29.12		M ₃ NSCT5	16.22	30.80	10.97	29.39
		BM25	13.11	21.58	4.71	20.33
M ₃ NSCT5 17.69 33.60 12.23 31.74	K=5					-
		M ₃ NSCT5	17.69	33.60	12.23	31.74

4. Results and Analysis

4.1. RQ-1: Does our approach outperform state-of-the-art baselines under automatic evaluation?

Methods: We compare M_3 NSCT5 with six state-of-the-art baselines on the four automatic evaluation metrics (i.e., BLEUS-4, ROUGE-1, ROUGE-2, and ROUGE-L). Since we propose to overcome the *ambiguity* issue by sampling multiple times, we also experiment with the number of outputs K=3 and K=5. All the models (except for BM25) are trained on the whole training set of our D_{so} dataset that covers eight PLs and tested on individual subsets of different PLs. The

experimental results of RQ-1 are shown in Table 3 and Table 4.

Results: Based on the results, we can conclude that M_3NSCT5 achieves the best performance under automatic evaluation, outperforming all the baseline models. Specifically, we have the following findings:

(1) According to Table 3, when all the models output only one candidate (i.e., K=1), M₃NSCT5 could achieve the best performance. Among all the baselines, the retrieval method BM25 has the worst performance. The LSTM-based Code2Que outperforms BM25 by a large margin but is no match for large pre-trained Transformer models, which aligns with the results of the previous study [29].

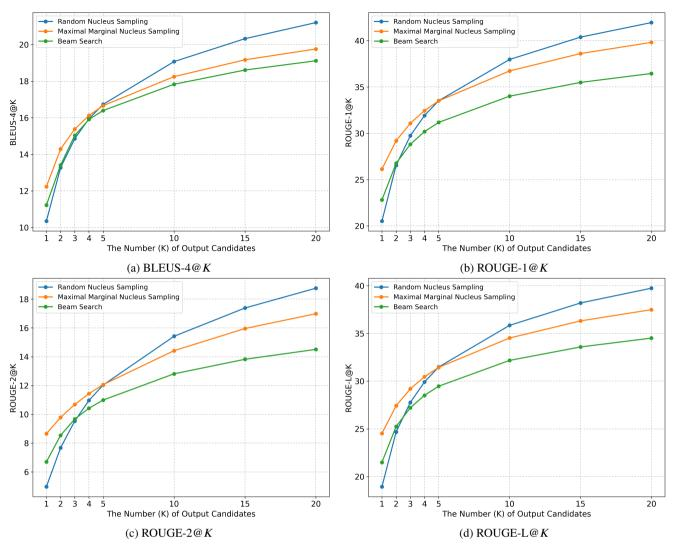


Figure 5: Automatic evaluation results of equipping the fine-tuned CodeT5 model with three sampling strategies.

We also find that BART, CCBERT, and SOTitle share similar results on different PL subsets, where all of them are worse than PLBART. We attribute the good performance of PLBART to its generation-oriented denoising objectives and code-related corpus for pre-training. Furthermore, M_3NSCT5 outperforms PLBART by 3.3%, 8.8%, 16.5%, and 7.9% in terms of BLEUS-4, ROUGE-1, ROUGE-2, and ROUGE-L on average of different PL subsets.

(2) According to Table 4, when all the models output multiple candidates (K=3 and K=5), M₃NSCT5 could also significantly improve the performance as well as outperform other baselines. We choose BM25 for comparison because returning multiple candidates for a query is common in the field of information retrieval. We also compare with PLBART, which shares a similar model architecture with CodeT5 and has the most competitive results when K=1.

As shown in Table 4, increasing the output number K (i.e., offering more title candidates for the developers to choose from) boosts the performance of all models by a

large margin. In particular, when *K* changes from 1 to 3, M_3 NSCT5 performs 21.5%, 18.9%, 23.7%, and 19.1% better in terms of BLEUS-4, ROUGE-1, ROUGE-2, and ROUGE-L on average of different PL subsets. As for the baselines, BM25 remains the worst performance. Though PLBART achieves acceptable results, M_3 NSCT5 still outperforms it by 4.7%, 8.6%, 12%, and 8.1% in terms of BLEUS-4, ROUGE-1, ROUGE-2, and ROUGE-L on average when *K*=3, and by 4.9%, 8.6%, 11.7%, and 7.9% in terms of BLEUS-4, ROUGE-1, ROUGE-2, and ROUGE-L on average when *K*=5.

(3) According to the sub-tables of different PLs in Table 3 and Table 4, M₃NSCT5 achieves excellent performance on every PL subset. Surprisingly, the results on less popular PLs like *C*, *Ruby*, and *Go* are totally comparable to the dominant ones. This finding also applies to other baselines, where models never pre-trained on code-related corpus like Code2Que, BART and SOTitle can perform well on all subsets. Though PLBART has only been pre-trained on *Python* and *Java* corpus, it can achieve quite competitive results to our model on

Human evaluation results of M₃NSCT5, PLBART, and BM25 on three programming languages when K = 3. S-1, S-2, and S-3 represent the percentage of samples rated to score 1, 2, and 3. S-Avg represents the average score of title candidates. The numbers in the table are the mean values of two participants in the same group.

			M_3N	ISCT5			PLE	BART			BI	M25	
Language	Criteria(@3)	S-1	S-2	S-3	S-Avg	S-1	S-2	S-3	S-Avg	S-1	S-2	S-3	S-Avg
	Readability	-	23%	77%	2.77	-	24%	76%	2.76	-	13%	87%	2.87
Python	Diversity	3%	33%	64%	2.61	17%	49%	34%	2.17	5%	35%	60%	2.55
	Correlation	11%	52%	37%	2.26	19%	49%	32%	2.13	68%	32%	-	1.32
	Readability	-	39%	61%	2.61	-	38%	62%	2.62	-	16%	84%	2.84
Go	Diversity	4%	39%	57%	2.53	21%	51%	28%	2.07	3%	37%	60%	2.57
	Correlation	12%	55%	33%	2.21	19%	54%	27%	2.08	71%	29%	-	1.29
	Readability	-	31%	69%	2.69	-	32%	68%	2.68	-	14%	86%	2.86
Java	Diversity	3%	36%	61%	2.58	18%	49%	33%	2.15	4%	36%	60%	2.56
	Correlation	10%	56%	34%	2.24	19%	51%	30%	2.11	69%	31%	-	1.31

other PLs. All the evidence indicates that models can benefit from fine-tuning on the joint dataset of different PLs, and it is applicable to introduce new PLs with less sufficient data to the SO title generation task.

Answer to RQ-1: Our proposed M_3NSCT5 can outperform state-of-the-art baselines on automatic evaluation by generating titles of higher quality under different experimental settings.

4.2. RQ-2: How effective is our maximal marginal multiple nucleus sampling?

Methods: Remaining the already fine-tuned CodeT5 unchanged, we compare the performance of the three sampling strategies when K varies from 1 to 20. First, we use the vanilla Beam Search (BS) method, which ranks the generated candidates by the combinatorial probability of their tokens. We set the beam size to 20 and select the top K candidates as output. Second, we repeat Random Nucleus Sampling (RNS) K times, then take the sampled candidates as output. The third is our proposed strategy, which mainly performs Maximal Marginal Nucleus Sampling (MMNS). The experimental results of RQ-2 are shown in Figure 5, where the sub-figures individually demonstrate the performance of the three sampling strategies on each automatic evaluation metric, averaged on eight PL subsets.

Results: From the results, we can easily find the superiority of our sampling strategy, especially when $K \leq 5$. Specifically, we have the following findings:

(1) The performance of RNS has a large fluctuation range and is highly sensitive to the value of K. While BS has a more moderate performance improvement than RNS when K increases. Considering the user scenario of the SO title generation task, it is applicable when K takes small values, e.g., recommending at most 5 title candidates for the developer. When $K \leq 2$, BS outperforms RNS, indicating the titles generated with higher probability are of better quality. When $3 \le K \le 5$, BS performs worse than RNS, showing that ranking titles purely on probability could damage the trait of diversity.

(2) Our MMNS strategy takes advantage of nucleus sampling and maximal marginal ranking to increase the diversity of output titles. It also incorporates self-consistency voting to obtain the most promising title with higher quality. As a result, when *K*=1, MMNS outperforms BS (and RNS) by 9%, 14.6%, 29.2%, and 14.1% (by 18.2%, 27.4%, 74%, and 29.5%) in terms of BLEUS-4, ROUGE-1, ROUGE-2, and ROUGE-L. When *K*=3, MMNS outperforms RNS (and BS) by 3.5%, 4.5%, 12.1%, and 5.1% (by 2.3%, 7.9%, 10.5%, and 7.3%) in terms of BLEUS-4, ROUGE-1, ROUGE-1, ROUGE-2, and ROUGE-L. When *K*=5, MMNS is still comparable to RNS.

Answer to RQ-2: Our sampling strategy can improve the quality and diversity of generated titles, especially when $K \le 5$, making it more suitable and effective for the SO title generation task.

4.3. RQ-3: What is the performance of our approach under human evaluation?

Methods: As introduced in Section 3.4.2, we recruit six students for human evaluation. Participants are divided into three groups and are required to score the titles generated by M_3NSCT5 , PLBART, and BM25 on three PLs. Finally, we take the average score of each two participants in the same group and report the results by different PLs. We also employ Cohen's Kappa [8] to measure the agreement between the two participants in each group with respect to the languages, criteria, and models. The main evaluation results of RQ-3 are shown in Table 5 and the Cohen's Kappa statistics are summarized in Table 6 and Table 7. In addition, we put some examples in Table 8 to demonstrate the quality and di-

versity of the titles generated by the three approaches.

Results: From the results, we can find that M_3NSCT5 has the best performance in terms of *Diversity* and *Correlation* compared with the other two approaches. And the performance of M_3NSCT5 is stable among different programming languages, even for the low-resource *Go* subset. Moreover, the participants have a substantial or nearly perfect agreement according to Cohen's Kappa statistics, which validates the trustworthiness of our human evaluation. Specifically, we have the following findings:

- (1) In terms of the *Readability* criterion, BM25 achieves the best performance because it just returns the humanwritten titles retrieved from the training set. Besides, both M_3NSCT5 and PLBART can achieve a competitive score ≥ 2.6 on three PLs, indicating the capability of pre-trained models on natural language generation. The examples in Table 8 also demonstrate the good readability of generated titles.
- (2) In terms of the *Diversity* criterion, both M₃NSCT5 and BM25 have good results, having an average number of distinct titles ≥ 2.5 when K = 3. BM25 performs well because there are almost no duplicate posts in the training set. The excellent performance of M₃NSCT5 should attribute to our elaborate sampling strategy that maximizes the difference between the output titles. In contrast, the poor performance of PLBART on *Diversity* should blame on the beam search sampling method. From the examples in Table 8, we can find that the titles generated by PLBART have higher lexical and semantic overlap than our approach.
- (3) As for the *Correlation* criterion, M₃NSCT5 outperforms PLBART and BM25, having around 90% samples relevant to or exactly matching the key points of original posts. It shows the feasibility of inferring user intents from code snippets. We may attribute the excellent performance of M₃NSCT5 to the initial choice of high-quality titles based on self-consistency when performing the maximal marginal ranking. We can see from Table 8 that BM25 is totally off the point and even recommends PHP posts for the Go code snippets because of their high lexical overlap, indicating the limitations of the retrieval method. The titles generated by PLBART are relevant to the posts but still missing the points. At the same time, M₃NSCT5 shows a good ability to understand the code snippets and generate diverse title candidates, with the best candidate closely related to the post.

Answer to RQ-3: Our approach shows a strong ability to generate post titles with high quality and diversity on different programming languages under human evaluation.

Table 6

The interpretation of Cohen's Kappa agreement.

Cohen's Kappa	Interpretation
	Interpretation
0%	No agreement
$1\%\sim 20\%$	Slight agreement
$21\% \sim 40\%$	Fair agreement
$41\% \sim 60\%$	Moderate agreement
$61\% \sim 80\%$	Substantial agreement
$81\% \sim 99\%$	Near perfect agreement
100%	Perfect agreement

Га	Ы	е	7

The agreement values of human evaluation results.

Language	Criteria(@3)	M_3NSCT5	PLBART	BM25
	Readability	83.1%	78.3%	73.7%
Python	Diversity	79.4%	83.9%	84.5%
	Correlation	79.6%	84.0%	81.8%
	Readability	79.2%	74.9%	85.2%
Go	Diversity	81.0%	77.6%	80.3%
	Correlation	82.7%	76.9%	76.0%
	Readability	76.9%	81.8%	83.4%
Java	Diversity	80.1%	77.7%	84.4%
	Correlation	85.8%	80.6%	86.0%

5. Related Work

A Stack Overflow post usually consists of three parts: body, title, and tags. Previous studies on the tag recommendation task demonstrated that one could utilize the recommended tags for post retrieval, similar to our motivation. But the discrete tags are more suitable for post classification than serving as search queries. In comparison, a coherent and informative post title can better help developers understand the problem and search for related posts. Generating post titles from code snippets can be seen as a specialized PLto-NL translation task. Another closely related task is code summarization, an emerging research direction in software engineering and natural language processing. This section introduces the previous studies of post title generation, tag recommendation, and the recent advances in code summarization.

Title Generation: Gao et al. [12] first proposed the SO title generation task to help improve the quality of poorly written question posts. They trained an LSTM network that equips with the copy [38] and coverage [43] mechanisms to generate titles from mined code snippets. Later, Zhang et al. [52] and Liu et al. [29] found that taking advantage of both code snippets and text descriptions in the post body could significantly improve the quality of generated titles. Though utilizing the natural language descriptions could reduce the ambiguity of the context, it is less helpful when developers cannot provide good question descriptions. Therefore, in this study, we focus on the application scenario in which only code snippets are available. We propose M_3NSCT5 to

Example input code snippets and the titles generated by M_3NSCT5 , PLBART, and BM25. URL links of the original posts and those retrieved by BM25 are listed.

Code Snippets	Titles			
Example — Python Language: letter_list = ['a','d','o','m','s'] >>> df ID WORD 1 'yellow' 2 'orange' 3 'green' 4 'blue' >>> expected output ID WORD 3 'green' 4 'blue'	Origin: filter dataframe for words which do not contain any of the letters in a list M_3NSCT5: - how to filter rows in pandas dataframe based on a list of letters - pandas - replace rows with values of list from another list - pandas : groupby by letters of string PLBART: - use pandas to group words from a list - how to group elements of a list in pandas - how to group by a second list in pandas BM25: - pandas merge creates unwanted duplicate entries - using nested loops in order to group data in a csv - sort a list with known values before unknown values			
<pre>Example — Java Language: try(Scanner scan = new Scanner(System.in)) { String s = scan.nextLine(); System.out.println(s); scan = null; }</pre>	Origin: try with resource why cannot modify resource M ₃ NSCT5: - how to close a scanner in a try-with-resources block - why is the scanner null after the first line - java scanner.nextline() not working as expected PLBART: - will it be a nullpointerexception in try-with-resource - java scanner() throws nullpointerexception - how do I prevent a nullpointerexception from being thrown BM25: - copying characters in a string - java how to parse for words in a string for a specific word - how to terminate scanner when input is complete			
<pre>Example — Go Language: {{range \$m := .messages}} <div>Message subject: {{\$m.Subject}}</div> {{\$lastMsg := \$m}} {{end}} <div> The last message's subject: {{\$lasMsg.Subject}} </div> undefined variable "\$lastMsg" unexpected ":=" in operand</pre>	Origin: how to use template variable outside a loop M ₃ NSCT5: - how to access a variable in a range in go template - golang nested loop variable not found - why does {{\$variable}} not work in this case PLBART: - go range variables in html template - go templates, use variable in range - accessing a slice value inside a range in go BM25: - rails: form in partial for new nested resource - how to use visual studio - generated async wcf calls - how do i secure this php script			

further improve the quality and diversity of generated titles compared with previous approaches.

Tag Recommendation: Post tags are vital for Stack Overflow, which are helpful in organizing relevant posts. Nevertheless, poorly chosen tags may cause severe redundancy over time. To tackle this challenge, early studies [49, 45, 47, 54, 28] proposed to automatically recommend tags with the given post body, title, and user profile through feature extraction and similarity-based methods. Recently, Zhou et al. [53] and Xu et al. [50] introduced end-to-end deep learning models for this task, which could achieve better performance. Moreover, Devine et al. [9] and He et al. [16] proposed to

take advantage of pre-trained models for further improvement. However, it remains unexplored to recommend post tags with only code snippets. We believe tag recommendation and title generation models can be combined for post retrieval, which is a direction of our future work.

Code Summarization: The Code summarization task is to generate readable descriptions of the given program, aiming to save the effort of developers on program comprehension. With the emergence of large-scale NL-PL bi-modal datasets, it becomes feasible to train deep Transformer models to generate high-quality code summaries. Ahmad et al. [1] first employed the Transformer encoder-decoder model to han-

dle the long-range dependencies between code tokens and outperformed previous LSTM-based models by a large margin. Then, a number of follow-up studies [41, 42, 39, 15, 55, 25, 6, 56] proposed to incorporate the structural information by parsing the source code into abstract syntax trees or control flow graphs to improve the performance. Since code snippets extracted from SO posts are always problematic, we cannot apply static parsing techniques to get the syntax trees or control flow graphs. Therefore, as mentioned in Section 3.1, we try to reserve the structural information by keeping the white spaces and line breaks in code snippets. Furthermore, some other studies [31, 10, 2, 48, 14, 11] proposed to utilize the large-scale unlabelled data and self-supervised learning to pre-train models through self-supervised objectives and achieved state-of-the-art results on code summarization benchmarks. Motivated by the good performance of pre-training, we employ the pre-trained CodeT5 model as our backbone.

6. Threats to Validity

This section reveals the potential threats that may affect the reproduction of our experiments and the validation of our results.

The threats to internal validity mainly relate to the implementation of baseline models. For CCBERT and SOTitle that already have released source code and model checkpoints, we keep their default hyper-parameters unchanged in our experiments. For BM25, Code2Que, BART, and PLBART, which have no off-the-shelf implementations, we take advantage of the widely used libraries (i.e., Elasticsearch, Open-NMT, and transformers) for reproduction and tune their hyperparameters to the best on our dataset. In this way, we make sure the comparison between our model and the baselines is fair. And we release our implementations of the baselines to facilitate future studies.

The threats to external validity mainly relate to the construction of our dataset. We have tried our best to ensure the quality of our dataset. First, we utilize the already processed dataset SOTorrent to avoid potential bugs when extracting code snippets from the post body. Second, we only include the filtered high-quality posts in the dataset to reduce the noise of training and test data. Third, our dataset covers eight programming languages, including the minorities (*Ruby* and *GO*), which would better test the generalization ability of models. Moreover, we split the train and test sets in chronological order to fit real-world scenarios. We also release our dataset for validation and reproduction.

The threats to construct validity mainly relate to the evaluation methods. Though BLEU and ROUGE are the most popular evaluation metrics for generation tasks, measuring the quality of the generated content remains an open challenge. In the SO title generation task, there is no golden title for a given post, which makes it unfair to judge the quality of generated titles by comparing them with the only reference title. Therefore, we perform an additional human evaluation to show the intuitive quality of generated titles. To perform a comprehensive study, we invite six participants to evaluate the posts covering three programming languages.

7. Conclusion and Future Work

In this paper, we proposed M₂NSCT5, a novel approach to automatically generate Stack Overflow post titles from the given code snippets, which can help non-native English speakers or inexperienced developers improve their poorly written question posts. Combining the pre-trained CodeT5 model and the maximal marginal multiple nucleus sampling strategy, M₃NSCT5 can generate high-quality and diverse title candidates for the developers to choose from. To validate the effectiveness of our approach, we have built a large-scale dataset with 890,000 posts covering eight programming languages and choose six state-of-the-art baselines for comparison. We performed extensive experiments to demonstrate the superiority of our approach, including an automatic evaluation on the BLEU and ROUGE metrics and a human evaluation using the Readability, Correlation, and Diversity criteria. Results showed that M₃NSCT5 outperforms all the baseline methods by a significant margin and has great potential for real-world application.

For future work, we plan to further incorporate more powerful pre-trained language models and tag recommendation methods to improve the title generation task performance. Moreover, we plan to deploy our model as web services so that real-world developers from Stack Overflow could benefit from our work and produce valuable user feedback for future improvement.

References

- Ahmad, W., Chakraborty, S., Ray, B., Chang, K.W., 2020. A transformer-based approach for source code summarization, in: Proceedings of the 58th Annual Meeting of the Association for Computational Linguistics, pp. 4998–5007.
- [2] Ahmad, W., Chakraborty, S., Ray, B., Chang, K.W., 2021. Unified pre-training for program understanding and generation, in: Proceedings of the 2021 Conference of the North American Chapter of the Association for Computational Linguistics: Human Language Technologies, pp. 2655–2668.
- [3] Baltes, S., Dumani, L., Treude, C., Diehl, S., 2018. Sotorrent: Reconstructing and analyzing the evolution of stack overflow posts, in: Proceedings of the 15th international conference on mining software repositories, pp. 319–330.
- [4] Chatterjee, P., Kong, M., Pollock, L., 2020. Finding help with programming errors: An exploratory study of novice software engineers' focus in stack overflow posts. Journal of Systems and Software 159, 110454.
- [5] Chen, M., Tworek, J., Jun, H., Yuan, Q., Pinto, H.P.d.O., Kaplan, J., Edwards, H., Burda, Y., Joseph, N., Brockman, G., et al., 2021. Evaluating large language models trained on code. arXiv preprint arXiv:2107.03374.
- [6] Cheng, W., Hu, P., Wei, S., Mo, R., 2022. Keyword-guided abstractive code summarization via incorporating structural and contextual information. Information and Software Technology 150, 106987.
- [7] Cobbe, K., Kosaraju, V., Bavarian, M., Hilton, J., Nakano, R., Hesse, C., Schulman, J., 2021. Training verifiers to solve math word problems. arXiv preprint arXiv:2110.14168.
- [8] Cohen, J., 1960. A coefficient of agreement for nominal scales. Educational and psychological measurement 20, 37–46.
- [9] Devine, P., Blincoe, K., 2022. Unsupervised extreme multi label classification of stack overflow posts. 2022 IEEE/ACM 1st Interna-

tional Workshop on Natural Language-Based Software Engineering (NLBSE), 1–8.

- [10] Feng, Z., Guo, D., Tang, D., Duan, N., Feng, X., Gong, M., Shou, L., Qin, B., Liu, T., Jiang, D., et al., 2020. Codebert: A pre-trained model for programming and natural languages, in: Findings of the Association for Computational Linguistics: EMNLP 2020, pp. 1536– 1547.
- [11] Fried, D., Aghajanyan, A., Lin, J., Wang, S., Wallace, E., Shi, F., Zhong, R., Yih, W.t., Zettlemoyer, L., Lewis, M., 2022. Incoder: A generative model for code infilling and synthesis. arXiv preprint arXiv:2204.05999.
- [12] Gao, Z., Xia, X., Grundy, J., Lo, D., Li, Y.F., 2020. Generating question titles for stack overflow from mined code snippets. ACM Transactions on Software Engineering and Methodology (TOSEM) 29, 1–37.
- [13] Gao, Z., Xia, X., Lo, D., Grundy, J.C., Zhang, X., Xing, Z., 2022. I know what you are searching for: Code snippet recommendation from stack overflow posts. ACM Transactions on Software Engineering and Methodology doi:10.1145/3550150.
- [14] Guo, D., Lu, S., Duan, N., Wang, Y., Zhou, M., Yin, J., 2022a. Unixcoder: Unified cross-modal pre-training for code representation. arXiv preprint arXiv:2203.03850.
- [15] Guo, J., Liu, J., Wan, Y., Li, L., Zhou, P., 2022b. Modeling hierarchical syntax structure with triplet position for source code summarization, in: Proceedings of the 60th Annual Meeting of the Association for Computational Linguistics (Volume 1: Long Papers), pp. 486– 500.
- [16] He, J., Xu, B., Yang, Z., Han, D., Yang, C., Lo, D., 2022. Ptm4tag: Sharpening tag recommendation of stack overflow posts with pretrained models. 2022 IEEE/ACM 30th International Conference on Program Comprehension (ICPC), 1–11.
- [17] Hendrycks, D., Basart, S., Kadavath, S., Mazeika, M., Arora, A., Guo, E., Burns, C., Puranik, S., He, H., Song, D., et al., 2021. Measuring coding challenge competence with apps. arXiv preprint arXiv:2105.09938.
- [18] Hochreiter, S., Schmidhuber, J., 1997. Long short-term memory. Neural computation 9, 1735–1780.
- [19] Holtzman, A., Buys, J., Du, L., Forbes, M., Choi, Y., 2019. The curious case of neural text degeneration. arXiv preprint arXiv:1904.09751
- [20] Inala, J.P., Wang, C., Yang, M., Codas, A., Encarnación, M., Lahiri, S.K., Musuvathi, M., Gao, J., 2022. Fault-aware neural code rankers. arXiv preprint arXiv:2206.03865.
- [21] Kenton, J.D.M.W.C., Toutanova, L.K., 2019. Bert: Pre-training of deep bidirectional transformers for language understanding, in: Proceedings of NAACL-HLT, pp. 4171–4186.
- [22] Khandelwal, U., He, H., Qi, P., Jurafsky, D., 2018. Sharp nearby, fuzzy far away: How neural language models use context, in: Proceedings of the 56th Annual Meeting of the Association for Computational Linguistics (Volume 1: Long Papers), pp. 284–294.
- [23] Lewis, M., Liu, Y., Goyal, N., Ghazvininejad, M., Mohamed, A., Levy, O., Stoyanov, V., Zettlemoyer, L., 2020. Bart: Denoising sequence-to-sequence pre-training for natural language generation, translation, and comprehension, in: Proceedings of the 58th Annual Meeting of the Association for Computational Linguistics, pp. 7871– 7880.
- [24] Li, Y., Choi, D., Chung, J., Kushman, N., Schrittwieser, J., Leblond, R., Eccles, T., Keeling, J., Gimeno, F., Lago, A.D., et al., 2022. Competition-level code generation with alphacode. arXiv preprint arXiv:2203.07814.
- [25] Li, Z., Wu, Y., Peng, B., Chen, X., Sun, Z., Liu, Y., Yu, D., 2021. Secnn: A semantic cnn parser for code comment generation. Journal of Systems and Software 181, 111036.
- [26] Lin, C.Y., 2004. ROUGE: A package for automatic evaluation of summaries, in: Text Summarization Branches Out, Association for Computational Linguistics. pp. 74–81.
- [27] Lin, C.Y., Och, F.J., 2004. Orange: a method for evaluating automatic evaluation metrics for machine translation, in: Proceedings of the 20th International Conference on Computational Linguistics, pp. 501–507.

- [28] Liu, J., Zhou, P., Yang, Z., Liu, X., Grundy, J.C., 2018. Fasttagrec: fast tag recommendation for software information sites. Automated Software Engineering 25, 675–701.
- [29] Liu, K., Yang, G., Chen, X., Yu, C., 2022. Sotile: A transformerbased post title generation approach for stack overflow. arXiv preprint arXiv:2202.09789.
- [30] Loshchilov, I., Hutter, F., 2017. Decoupled weight decay regularization. arXiv preprint arXiv:1711.05101.
- [31] Lu, S., Guo, D., Ren, S., Huang, J., Svyatkovskiy, A., Blanco, A., Clement, C., Drain, D., Jiang, D., Tang, D., et al., 2021. Codexglue: A machine learning benchmark dataset for code understanding and generation. arXiv preprint arXiv:2102.04664.
- [32] Mondal, S., Saifullah, C.K., Bhattacharjee, A., Rahman, M.M., Roy, C.K., 2021. Early detection and guidelines to improve unanswered questions on stack overflow, in: 14th Innovations in Software Engineering Conference (formerly known as India Software Engineering Conference), pp. 1–11.
- [33] Papineni, K., Roukos, S., Ward, T., Zhu, W.J., 2002. Bleu: a method for automatic evaluation of machine translation, in: Proceedings of the 40th annual meeting of the Association for Computational Linguistics, pp. 311–318.
- [34] Radford, A., Narasimhan, K., Salimans, T., Sutskever, I., . Improving language understanding by generative pre-training .
- [35] Raffel, C., Shazeer, N., Roberts, A., Lee, K., Narang, S., Matena, M., Zhou, Y., Li, W., Liu, P.J., 2020. Exploring the limits of transfer learning with a unified text-to-text transformer. Journal of Machine Learning Research 21, 1–67.
- [36] Robertson, S., Zaragoza, H., 2009. The probabilistic relevance framework: Bm25 and beyond. Information Retrieval 3, 333–389.
- [37] Rubei, R., Sipio, C.D., Nguyen, P.T., Rocco, J.D., Ruscio, D.D., 2020. Postfinder: Mining stack overflow posts to support software developers. Information and Software Technology 127, 106367.
- [38] See, A., Liu, P.J., Manning, C.D., 2017. Get to the point: Summarization with pointer-generator networks, in: Proceedings of the 55th Annual Meeting of the Association for Computational Linguistics (Volume 1: Long Papers), pp. 1073–1083.
- [39] Shi, E., Wang, Y., Du, L., Zhang, H., Han, S., Zhang, D., Sun, H., 2021. Cast: Enhancing code summarization with hierarchical splitting and reconstruction of abstract syntax trees. arXiv preprint arXiv:2108.12987.
- [40] Shi, F., Fried, D., Ghazvininejad, M., Zettlemoyer, L., Wang, S.I., 2022. Natural language to code translation with execution. arXiv preprint arXiv:2204.11454.
- [41] Tang, Z., Li, C., Ge, J., Shen, X., Zhu, Z., Luo, B., 2021. Asttransformer: Encoding abstract syntax trees efficiently for code summarization, in: 2021 36th IEEE/ACM International Conference on Automated Software Engineering (ASE), IEEE Computer Society. pp. 1193–1195.
- [42] Tang, Z., Shen, X., Li, C., Ge, J., Huang, L., Zhu, Z., Luo, B., 2022. Ast-trans: Code summarization with efficient tree-structured attention. 2022 IEEE/ACM 44th International Conference on Software Engineering (ICSE), 150–162.
- [43] Tu, Z., Lu, Z., Liu, Y., Liu, X., Li, H., 2016. Modeling coverage for neural machine translation. arXiv preprint arXiv:1601.04811.
- [44] Vaswani, A., Shazeer, N., Parmar, N., Uszkoreit, J., Jones, L., Gomez, A.N., Kaiser, Ł., Polosukhin, I., 2017. Attention is all you need. Advances in neural information processing systems 30.
- [45] Wang, S., Lo, D., Vasilescu, B., Serebrenik, A., 2014. Entagrec++: An enhanced tag recommendation system for software information sites. Empirical Software Engineering 23, 800–832.
- [46] Wang, X., Wei, J., Schuurmans, D., Le, Q., Chi, E., Zhou, D., 2022. Self-consistency improves chain of thought reasoning in language models. arXiv preprint arXiv:2203.11171.
- [47] Wang, X., Xia, X., Lo, D., 2015. Tagcombine: Recommending tags to contents in software information sites. Journal of Computer Science and Technology 30, 1017–1035.
- [48] Wang, Y., Wang, W., Joty, S., Hoi, S.C., 2021. Codet5: Identifieraware unified pre-trained encoder-decoder models for code under-

standing and generation. arXiv preprint arXiv:2109.00859.

- [49] Xia, X., Lo, D., Wang, X., Zhou, B., 2013. Tag recommendation in software information sites. 2013 10th Working Conference on Mining Software Repositories (MSR), 287–296.
- [50] Xu, B., Hoang, T., Sharma, A., Yang, C., Xia, X., Lo, D., 2021. Post2vec: Learning distributed representations of stack overflow posts. IEEE Transactions on Software Engineering, 1–1.
- [51] Xu, F.F., Alon, U., Neubig, G., Hellendoorn, V.J., 2022. A systematic evaluation of large language models of code, in: Proceedings of the 6th ACM SIGPLAN International Symposium on Machine Programming, pp. 1–10.
- [52] Zhang, F., Keung, J., Yu, X., Xie, Z., Yang, Z., Ma, C., Zhang, Z., 2022. Improving stack overflow question title generation with copying enhanced codebert model and bi-modal information. Information and Software Technology, 106922.
- [53] Zhou, P., Liu, J., Liu, X., Yang, Z., Grundy, J., 2019. Is deep learning better than traditional approaches in tag recommendation for software information sites? Information and software technology 109, 1–13.
- [54] Zhou, P., Liu, J., Yang, Z., Zhou, G., 2017. Scalable tag recommendation for software information sites. 2017 IEEE 24th International Conference on Software Analysis, Evolution and Reengineering (SANER), 272–282.
- [55] Zhou, Y., Shen, J., Zhang, X., Yang, W., Han, T., Chen, T., 2022a. Automatic source code summarization with graph attention networks. Journal of Systems and Software 188, 111257.
- [56] Zhou, Z., Yu, H., Fan, G., Huang, Z., Yang, X., 2022b. Summarizing source code with hierarchical code representation. Information and Software Technology 143, 106761.