arXiv:2208.11194v1 [cs.CL] 23 Aug 2022

Bitext Mining for Low-Resource Languages via Contrastive Learning

Weiting Tan and Philipp Koehn Center for Language and Speech Processing Computer Science Department Johns Hopkins University {wtan12, phi}@jhu.edu

Abstract

Mining high-quality bitexts for low-resource languages is challenging. This paper shows that sentence representation of language models fine-tuned with multiple negatives ranking loss, a contrastive objective, helps retrieve clean bitexts. Experiments show that parallel data mined from our approach substantially outperform the previous state-of-the-art method on low resource languages Khmer and Pashto.

1 Introduction

Modern neural machine translation (NMT) system's success largely depends on the amount of high quality parallel training data. ParaCrawl¹, One of the popular projects to mine bitexts, crawls webpages and retrieve sentence pairs for various languages. In this paper, we improve the quality of bitexts mined from ParaCrawl for two of the low resource languages (data size smaller than 10 million), Khmer (km) and Pashto (ps). ParaCrawl mines corpus with a pipeline of four major steps:

- 1. Website Crawling: crawl websites and collect contents of web pages.
- Document Alignment: from collected web pages, find contents that align with each other in different languages. Since web page has blocks of contents, this step aligns content on document level
- Sentence Alignment: from aligned documents, retrieve aligned sentences by finding matched sentences pairs of two languages.
- 4. Sentence Filtering: from aligned sentences, filter out noisy sentence pairs and use the rest as clean parallel data for downstream tasks such as training NMT systems.

About Us
0.045
0.053
0.053
0.049
About Us
0.063
0.047
0.050
0.046

ppppartments
0.045
0.054
0.050
0.070
Departments
0.046
0.058
0.051
0.051
0.051
0.051
0.051
0.051
0.051
0.051
0.051
0.051
0.051
0.051
0.051
0.051
0.051
0.051
0.051
0.051
0.051
0.051
0.051
0.051
0.051
0.051
0.051
0.051
0.051
0.051
0.051
0.051
0.051
0.051
0.051
0.051
0.051
0.051
0.051
0.051
0.051
0.051
0.051
0.051
0.051
0.051
0.051
0.051
0.051
0.051
0.051
0.051
0.051
0.051
0.051
0.051
0.051
0.051
0.051
0.051
0.051
0.051
0.051
0.051
0.051
0.051
0.051
0.051
0.051
0.051
0.051</

Figure 1: Heatmap of cosine similarity for EN-PS sentences computed by LASER (left) and our fine-tuned Embedding (right). X-axis is Pashto sentence (left to right: About Us, Departments, Services, Regulation). Matching pairs have higher similarity score by our embedding. LASER embedding also mistakenly give "Archive" high score with "Regulation".

While each step of the pipeline can be improved, we focus on sentence alignment and sentence filtering steps, both of which could benefit from an improved sentence scoring function. In this paper, we apply contrastive learning (Chen et al., 2020; Henderson et al., 2017) to fine-tune a sentence transformer model and use it to align and filter sentences for Pashto and Khmer. Our contrastively fine-tuned sentence transformer achieves better results than previous state-of-the-art sentence representation LASER (Artetxe and Schwenk, 2019b) as well as other top-performance filtering systems (Acarcicek et al., 2020; Lu et al., 2020) submitted to WMT 2020 Corpus Filtering Task (Koehn et al., 2020). We release a toolkit² for replicating our experiments and it can be applied to other language pairs with document-aligned data.

2 Related Work

2.1 Sentence Alignment

Earlier sentence aligners use heuristics such as sentence length and word frequency to find matching sentence pairs in two documents. One such tool, Hunalign (Varga et al., 2007), is still used today to align sentences from document pairs in the ParaCrawl project. More recent aligners such as

¹https://paracrawl.eu/

²Code available at: https://github.com/ steventan0110/align-filter

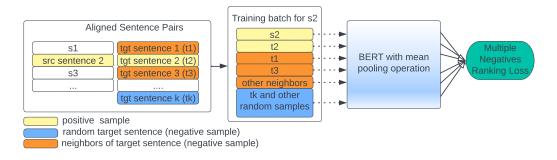


Figure 2: Fine-tune Sentence Transformer (BERT) with Multiple Negatives Ranking Loss

Bleualign (Sennrich and Volk, 2010) use translation system to get both documents into the same language and find matching sentence pairs. Another recent aligner, Vecalign³ (Thompson and Koehn, 2019) uses time series warping (Salvador and Chan, 2007) to improve the algorithm run-time for alignment and can be used with any cross-lingual sentence embedding such as LASER to compute a similarity score.

2.2 Sentence Pair Filtering

Different filtering methods have been proposed in the past few years, for instance in the context of the shared tasks organized by WMT (Buck and Koehn, 2016; Koehn et al., 2018, 2019, 2020) and BUCC (Zweigenbaum et al., 2017, 2018). The cosine similarity score computed by LASER is widely used to filter sentences because (1) pre-trained LASER embedding models are publicly available and (2) computing cosine similarity based on embeddings is fast. Another high performance method is dual conditional cross-entropy (Junczys-Dowmunt, 2018), which uses translation system to find maximal symmetric agreement among sentence pairs. With recent advance on pre-trained language models such as BERT (Devlin et al., 2018), Roberta (Liu et al., 2019) and XLM-Roberta (Conneau et al., 2019), proxy learning (sentence filtering as a binary classification task) (Açarçiçek et al., 2020) also performs very well.

3 Methodology

3.1 Fine-tune Sentence Transformer

Açarçiçek et al. (2020) proposed proxy learning for the sentence filtering task. They used a pretrained language model with a binary classification head to detect high quality sentence pairs. Inspired by proxy learning, sentence transformers (Reimers and Gurevych, 2019), and contrastive learning (Chen et al., 2020), we fine-tuned sentence transformers following figure 2 to learn a sentence embedding for source and target languages. To fine-tune sentence transformers (we use sentence-BERT, or SBERT), we construct positive and negative pairs to train models with Multiple Negative Ranking Loss (MNR; Henderson et al., 2017). Given N aligned sentence pairs $\{(s_1, t_1), \cdots, (s_N, t_N)\}$, each aligned pair is a positive sample. To construct negative samples, for any given source sentence s_i , we use window size W to take neighbors of t_i to form negative samples $\{(s_i, t_{i-w}), (s_i, t_{i-w+1}), \cdots, (s_i, t_{i+w})\}$. We also randomly sample R sentences from target side to form negative samples with s_i . Following MNR Loss, the training objective is computed as

$$\mathcal{J}(s,t,\theta) = -\frac{1}{K} \sum_{i=1}^{K} \left[d(s_i,t_i) - \log \sum_{j=1}^{2W+R} e^{d(s_i,t_j)} \right]$$
(1)

Where K is the batch size, (s_i, t_i) is the aligned source-target sentence pair (positive sample) and (s_i, t_j) is the negative sample. The distance or similarity score is measured by cosine similarity:

$$d(s_i, t_i) = \cos(r_{s_i}, r_{t_i}) \tag{2}$$

where r_{s_i} is the high dimensional sentence representation of s_i encoded by the pre-trained language model θ . By minimizing $\mathcal{J}(s, t, \theta)$, the model learns to maximize the difference between similarity scores of positive and negative pairs. Therefore, models fine-tuned with MNR not only recognize similar sentences but can also discard noisy sentences. The advantage of our fine-tuned models against other contrastively trained systems like Açarçiçek et al. (2020) is that our representation

³https://github.com/thompsonb/vecalign

can be quickly computed for millions of sentences and then used for alignment or filtering tasks.

3.2 Sentence Alignment

The sentence alignment task of is to find matching sentence pairs in each $\{D^{\mathrm{src}}, D^{\mathrm{tgt}}\}$ aligned document pair = $\{\{s_1, s_2 \cdots, s_m, \}, \{t_1, t_2 \cdots, s_n, \}\}$. We hope to retrieve k sentence pairs $\{(s_{i_1}, t_{j_1}), \cdots, (s_{i_k}, t_{i_k})\},\$ where each index $i_k(j_k)$ correspond to a set of indexes in $D^{\rm src}(D^{\rm tgt})$. For example, $i_1 = (1,2,3), j_1 = (1)$ stands for aligning $\{s_1, s_2, s_3\}$ from source to $\{t_1\}$ from target. We use Vecalign as the alignment algorithm because it is designed to work with any high dimensional sentence embedding and it uses approximate dynamic programming algorithm that run in O(NM) time (N and M are the number of sentences in source)and target document). Therefore we use Vecalign to quickly align sentences in document-aligned corpus by feeding in LASER or our fine-tuned SBERT embedding. For details of Vecalign, we direct readers to the original paper ⁴.

3.3 Sentence Filtering

We replicated the filtering system from HUAWEI (Açarçiçek et al., 2020) which rank 1^{st} on corpus filtering task for Pashto and 2^{nd} for Khmer in WMT 2020. HUAWEI's system directly fine-tune language models with a binary classification head⁵ so we can filter the corpus by ranking scores predicted by the model. We also experimented with sentence representation (LASER and our fine-tuned SBERT) to filter corpus. Since we need to compute a similarity score based on two high dimensional vectors, we resort to margin score (Artetxe and Schwenk, 2019a), a similarity function that is shown to alleviate the "hubness" problem (Radovanović et al., 2010; Lazaridou et al., 2015). For each given sentence pair (x, y) and the encoded representation (r_x, r_y) , the score is computed as

$$d(r_x, r_y) = \operatorname{margin}(\cos(r_x, r_y),$$
$$\sum_{z \in \operatorname{NN}_k(x)} \frac{\cos(r_x, r_z)}{2k} + \sum_{z \in \operatorname{NN}_k(y)} \frac{\cos(r_y, r_z)}{2k})$$
(3)

where $NN_k(x)$ is the k-nearest neighbor of x in the corpus⁶. In practice, we use ratio as the margin function, namely margin $(a, b) = \frac{a}{b}$.

4 Experiments and Results

4.1 Mined Datasets Description

We use the evaluation setup of the WMT 2020 shared task on parallel corpus filtering⁷ (Koehn et al., 2020). Alignment and filtering methods are evaluated by training MT systems on the resulting parallel corpora and assessing their quality with BLEU (Papineni et al., 2002). We start with the sentence-aligned corpus and the document-aligned corpus provided by WMT. We denote the sentence-aligned corpus as HUNALIGN since it is aligned by Hunalign⁸ tool. We use Vecalign with LASER embeddings and our fine-tuned SBERT embeddings on the released document-aligned corpus, producing two more versions of sentence-aligned corpora: LASER-ALIGN and SBERT-ALIGN.

For each of the three versions of parallel corpus (LASER-ALIGN, SBERT-ALIGN, and HUNALIGN), we de-noise it with three filtering methods: LASER-FILTER, SBERT-FILTER, HUAWEI-FILTER. Both LASER-FILTER and SBERT-FILTER rank sentences with margin score function, with the only difference being the sentence representation. HUAWEI-FILTER is our replication of the filtering system from HUAWEI as described in section 3.3.

4.2 Results and Analysis

To evaluate performance of different methods, we rely on the BLEU score (Papineni et al., 2002) of the neural machine translation model trained following the *flores* baseline setting⁹. Complete experimental results (Table 1 and 2) and detailed description of preprocessing and fine-tuning steps are included in appendix. In this section, Figures 3 and 4 are used to help visualize results. Figure 3 shows the best BLEU score achieved by each sentencealigned corpus. For each corpus, we experimented with three filtering techniques and only the highest score of the three is plotted. For both languages (ps

⁴https://aclanthology.org/D19-1136.pdf ⁵We follow their practice to fine-tune XLM-Roberta model

 $^{^6\}text{We}$ use Faiss (Johnson et al., 2019) to compute the score and use its default value k=4

⁷https://www.statmt.org/wmt20/ parallel-corpus-filtering.html

[%]http://mokk.bme.hu/en/resources/ hunalign/

⁹https://github.com/facebookresearch/ flores

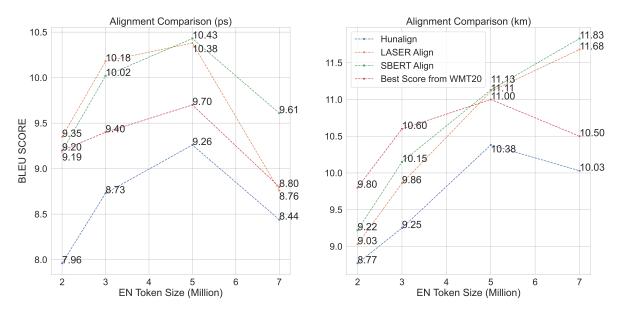


Figure 3: Alignment method comparison among sentence-aligned corpus HUNALIGN, LASER-ALIGN, and SBERT-ALIGN. For each corpus, three filtering methods (LASER, SBERT, HUAWEI) are experimented and we plot the highest score out of three. The highest score of WMT2020 Corpus Filtering task is also shown here in red line for comparison (We direct readers to original papers submitted to WMT2020 for detailed description of their filtering methods).

and km), the best score is from SBERT-ALIGN (10.43 for Pashto and 11.83 for Khmer), which is about 1 BLEU point boost compared to the wining system in WMT20. The substantial difference between semantic-representation-based methods (LASER/SBERT-align) and heuristic-based method (Hunalign) can be easily found in the plot. Between LASER-ALIGN and SBERT-ALIGN, the advantage of the latter seems small but here we only plot the highest score out of three filtering methods. In fact, most time HUAWEI-FILTER works the best (and it is the most computationalintensive filtering method of the three). Therefore, we plot figure 4 to better compare LASER and finetuned SBERT. We uses LASER or SBERT for both sentence alignment and filtering steps. SBERTbased alignment and filtering works much better than the LASER-based method (about +2 BLEU), demonstrating SBERT's effectiveness as alignment & filtering technique.

Combining results above, we show that SBERT is a better representation of low resource languages, a better quality-scoring mechanism for sentence alignment and filtering. We believe there is still room for further improvement, since SBERT is only fine-tuned on target language and English but WMT-released document-aligned corpus are noisy, with boilerplate and sentences in the wrong language. A natural next step is to fine-tune SBERT with our proposed technique on much

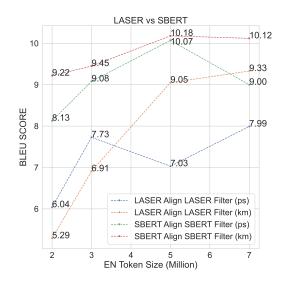


Figure 4: LASER and fine-tuned SBERT Comparison. For both languages, using SBERT (red and green lines) to align and filter sentences results in >1 BLEU score than LASER (orange and blue lines).

larger amount of data, covering more languages.

5 Conclusion

We empirically show that SBERT, fine-tuned with Multiple Negative Ranking Loss, is a good sentence representation of low resource languages. Using our fine-tuned SBERT as a sentence-aligner (with Vecalign) or filter (with margin-based score) produces better training data for downstream neural machine translation models.

References

- Haluk Açarçiçek, Talha Çolakoğlu, Pınar Ece Aktan Hatipoğlu, Chong Hsuan Huang, and Wei Peng. 2020. Filtering noisy parallel corpus using transformers with proxy task learning. In *Proceedings* of the Fifth Conference on Machine Translation, pages 940–946, Online. Association for Computational Linguistics.
- Mikel Artetxe and Holger Schwenk. 2019a. Marginbased parallel corpus mining with multilingual sentence embeddings. In *Proceedings of the 57th Annual Meeting of the Association for Computational Linguistics*. Association for Computational Linguistics.
- Mikel Artetxe and Holger Schwenk. 2019b. Massively multilingual sentence embeddings for zeroshot cross-lingual transfer and beyond. *Transactions of the Association for Computational Linguistics*, 7:597–610.
- Christian Buck and Philipp Koehn. 2016. Findings of the WMT 2016 bilingual document alignment shared task. In *Proceedings of the First Conference on Machine Translation: Volume 2, Shared Task Papers*, pages 554–563, Berlin, Germany. Association for Computational Linguistics.
- Ting Chen, Simon Kornblith, Mohammad Norouzi, and Geoffrey Hinton. 2020. A simple framework for contrastive learning of visual representations.
- Alexis Conneau, Kartikay Khandelwal, Naman Goyal, Vishrav Chaudhary, Guillaume Wenzek, Francisco Guzmán, Edouard Grave, Myle Ott, Luke Zettlemoyer, and Veselin Stoyanov. 2019. Unsupervised cross-lingual representation learning at scale.
- Jacob Devlin, Ming-Wei Chang, Kenton Lee, and Kristina Toutanova. 2018. Bert: Pre-training of deep bidirectional transformers for language understanding.
- Matthew Henderson, Rami Al-Rfou, Brian Strope, Yunhsuan Sung, Laszlo Lukacs, Ruiqi Guo, Sanjiv Kumar, Balint Miklos, and Ray Kurzweil. 2017. Efficient natural language response suggestion for smart reply.
- Jeff Johnson, Matthijs Douze, and Hervé Jégou. 2019. Billion-scale similarity search with GPUs. *IEEE Transactions on Big Data*, 7(3):535–547.
- Marcin Junczys-Dowmunt. 2018. Dual conditional cross-entropy filtering of noisy parallel corpora.
- Philipp Koehn, Vishrav Chaudhary, Ahmed El-Kishky, Naman Goyal, Peng-Jen Chen, and Francisco Guzmán. 2020. Findings of the WMT 2020 shared task on parallel corpus filtering and alignment. In *Proceedings of the Fifth Conference on Machine Translation*, pages 726–742, Online. Association for Computational Linguistics.

- Philipp Koehn, Francisco Guzmán, Vishrav Chaudhary, and Juan Pino. 2019. Findings of the WMT 2019 shared task on parallel corpus filtering for low-resource conditions. In *Proceedings of the Fourth Conference on Machine Translation (Volume 3: Shared Task Papers, Day 2)*, pages 54–72, Florence, Italy. Association for Computational Linguistics.
- Philipp Koehn, Huda Khayrallah, Kenneth Heafield, and Mikel L. Forcada. 2018. Findings of the WMT 2018 shared task on parallel corpus filtering. In Proceedings of the Third Conference on Machine Translation: Shared Task Papers, pages 726–739, Belgium, Brussels. Association for Computational Linguistics.
- Angeliki Lazaridou, Georgiana Dinu, and Marco Baroni. 2015. Hubness and pollution: Delving into cross-space mapping for zero-shot learning. In Proceedings of the 53rd Annual Meeting of the Association for Computational Linguistics and the 7th International Joint Conference on Natural Language Processing (Volume 1: Long Papers), pages 270–280, Beijing, China. Association for Computational Linguistics.
- Yinhan Liu, Myle Ott, Naman Goyal, Jingfei Du, Mandar Joshi, Danqi Chen, Omer Levy, Mike Lewis, Luke Zettlemoyer, and Veselin Stoyanov. 2019. Roberta: A robustly optimized bert pretraining approach.
- Jun Lu, Xin Ge, Yangbin Shi, and Yuqi Zhang. 2020. Alibaba submission to the WMT20 parallel corpus filtering task. In Proceedings of the Fifth Conference on Machine Translation, pages 979–984, Online. Association for Computational Linguistics.
- Kishore Papineni, Salim Roukos, Todd Ward, and Wei-Jing Zhu. 2002. Bleu: a method for automatic evaluation of machine translation. In *Proceedings of the 40th Annual Meeting of the Association for Computational Linguistics*, pages 311–318, Philadelphia, Pennsylvania, USA. Association for Computational Linguistics.
- Miloš Radovanović, Alexandros Nanopoulos, and Mirjana Ivanović. 2010. Hubs in space: Popular nearest neighbors in high-dimensional data. *Journal of Machine Learning Research*, 11(86):2487–2531.
- Nils Reimers and Iryna Gurevych. 2019. Sentence-BERT: Sentence embeddings using Siamese BERTnetworks. In Proceedings of the 2019 Conference on Empirical Methods in Natural Language Processing and the 9th International Joint Conference on Natural Language Processing (EMNLP-IJCNLP), pages 3982–3992, Hong Kong, China. Association for Computational Linguistics.
- Stan Salvador and Philip Chan. 2007. Toward accurate dynamic time warping in linear time and space. *Intell. Data Anal.*, 11(5):561–580.

- Rico Sennrich and Martin Volk. 2010. MT-based sentence alignment for OCR-generated parallel texts. In *Proceedings of the 9th Conference of the Association for Machine Translation in the Americas: Research Papers*, Denver, Colorado, USA. Association for Machine Translation in the Americas.
- Brian Thompson and Philipp Koehn. 2019. Vecalign: Improved sentence alignment in linear time and space. In Proceedings of the 2019 Conference on Empirical Methods in Natural Language Processing and the 9th International Joint Conference on Natural Language Processing (EMNLP-IJCNLP), pages 1342–1348, Hong Kong, China. Association for Computational Linguistics.
- Dániel Varga, Péter Halácsy, András Kornai, Nagy Viktor, Nagy Laszlo, Németh László, and Tron Viktor. 2007. Parallel corpora for medium density languages.
- Pierre Zweigenbaum, Serge Sharoff, and Reinhard Rapp. 2017. Overview of the second BUCC shared task: Spotting parallel sentences in comparable corpora. In *Proceedings of the 10th Workshop on Building and Using Comparable Corpora*, pages 60–67, Vancouver, Canada. Association for Computational Linguistics.
- Pierre Zweigenbaum, Serge Sharoff, and Reinhard Rapp. 2018. Overview of the Third BUCC Shared Task: Spotting Parallel Sentences in Comparable Corpora. In Workshop on Building and Using Comparable Corpora, Miyazaki, Japan.

6 Appendix

6.1 Evaluation Dataset Size

Our experiments' results are shown in Table 1 and 2, where three types of alignment method and three types are filtering methods are experimented (in total 9 combinations). For each of the 9 possible alignment-filtering method, 4 versions are created based on how much data is sub-sampled. We use the threshold 2, 3, 5, 7 million (#tokens on English side) following the practice from WMT 2020 Corpus Filtering Task. Note that for Khmer, we see that the BLEU scores are still going up for some alignment-filtering methods (for example, for SBERT-ALIGN HUAWEI-FILTER, BLEU goes up from 11.13 to 11.83). Therefore we also experimented with sub-sampling 9-million datasets and verified that BLEU score did not increase anymore.

6.2 Preprocessing

For sentence alignment step, we did not employ any pre-processing techniques because most documents contain noisy sentences and removing those sentences would make it harder to align sentences. After retrieving sentence-aligned datasets (LASER-ALIGN, SBERT-ALIGN, HUNALIGN), we pre-process the datasets before sentence filtering step. First, we de-duplicate the datasets, which filters out about 90% data (since most aligned sentences are duplicate pairs). Second, we remove the sentence pair that has over 90% overlap between source and target side sentences. Lastly, We also use fasttext language id¹⁰ to check every aligned sentence pair and remove it if its English side is not predicted as en. Note that this is a very lenient filter given the noisy sentence-aligned dataset we retrieved. In fact, language id filtering plays an important role for LASER-FILTER for km-en task. The BLEU score under LASER-FILTER is significantly worse than the other two filtering methods, especially when sub-sample size is small (2 or 3 million tokens). This is because LASER would select many sentence pairs that is not Khmer as top-scoring pairs. When filtering out sentences based on language id for both English and Khmer, LASER-FILTER can achieve better performances (though still worse than our SBERT-FILTER and HUAWEI-FILTER results), similar to the scores reported in WMT 2020 Corpus Filtering Task.

6.3 Fine-tune Sentence-BERT

To build SBERT-ALIGN corpus, we fine-tune the SBERT model as described in section 3.1 and figure 2. To fine-tune SBERT, we need a parallel corpus to sample positive and negative pairs from. We experimented with both HUNALIGN and LASER-ALIGN corpus. It is unsurprising that LASER-ALIGN works better because it has more correctly aligned sentences. Thus, we fine-tuned SBERT based on the LASER-ALIGN corpus and then use it to align sentences from document-aligned data, producing the sentence-aligned corpus SBERT-ALIGN.

¹⁰https://fasttext.cc/docs/en/ language-identification.html

Alignment Type	LASER Filter				SBERT Filter				HUAWEI Filter			
	2M	3M	5M	7M	2M	3M	5M	7M	2M	3M	5M	7M
HUNALIGN	6.19	7.53	7.71	7.86	7.96	8.73	9.05	8.44	7.48	8.70	9.26	8.33
LASER-ALIGN	6.04	7.73	7.03	7.99	8.41	9.17	9.82	8.76	9.35	10.18	10.38	8.70
SBERT-ALIGN	6.13	7.72	8.66	8.44	8.13	9.08	10.07	9.00	9.19	10.02	10.43	9.61

Table 1: BLEU Score of Neural Machine Translation model trained on **ps-en** datasets that are mined with different sentencealignment and sentence-filtering methods. Each row corresponds to one sentence-aligner and each column corresponds to one sentence-filter. Under each filter methods, four sub-columns indicate the number of millions of English tokens sub-sampled from the corpus following the practice from WMT20 Shared Task on Corpus Filtering (Açarçiçek et al., 2020). The bold numbers are the highest scores for each alignment type, which are used to plot figure 3

Alignment Type	LASER Filter				SBERT Filter				HUAWEI Filter			
	2M	3 M	5M	7M	2M	3M	5M	7M	2M	3M	5M	7M
HUNALIGN	5.60	6.70	7.59	8.37	7.94	8.27	8.33	8.02	8.77	9.25	10.38	10.03
LASER-ALIGN	5.29	6.91	9.05	9.33	9.03	9.44	10.13	10.79	8.96	9.86	11.11	11.68
SBERT-ALIGN	4.96	7.02	8.65	9.14	9.22	9.45	10.18	10.12	8.85	10.15	11.13	11.83

Table 2: BLEU Score of Neural Machine Translation model trained on **km-en** datasets that are mined with different sentencealignment and sentence-filtering methods. The bold numbers are the highest scores for each alignment type, which are used to plot figure 3