LogLG: Weakly Supervised Log Anomaly Detection via Log-Event Graph Construction

Hongcheng Guo¹, Yuhui Guo³, Renjie Chen¹, Jian Yang¹, Jiaheng Liu^{*1}, Zhoujun Li^{*1}, Tieqiao Zheng², Weichao Hou², Liangfan Zheng², and Bo Zhang²

¹ Beihang University, Beijing, China

{hongchengguo,crj22,jiaya,liujiaheng,bjq,lizj}@buaa.edu.cn ² Cloudwise Research, Beijing, China

Cloudwise Research, Deijing, China

 $\{\texttt{steven.zheng,william.hou,leven.zheng,bowen.zhang} \$ Cloudwise.com 3 Renmin University of China, Beijing, China

yhguo@ruc.edu.cn

Abstract. Fully supervised log anomaly detection methods suffer the heavy burden of annotating massive unlabeled log data. Recently, many semi-supervised methods have been proposed to reduce annotation costs with the help of parsed templates. However, these methods consider each keyword independently, which disregards the correlation between keywords and the contextual relationships among log sequences. In this paper, we propose a novel weakly supervised log anomaly detection framework, named LOGLG, to explore the semantic connections among keywords from sequences. Specifically, we design an end-to-end iterative process, where the keywords of unlabeled logs are first extracted to construct a log-event graph. Then, we build a subgraph annotator to generate pseudo labels for unlabeled log sequences. To ameliorate the annotation quality, we adopt a self-supervised task to pre-train a subgraph annotator. After that, a detection model is trained with the generated pseudo labels. Conditioned on the classification results, we re-extract the keywords from the log sequences and update the log-event graph for the next iteration. Experiments on five benchmarks validate the effectiveness of LOGLG for detecting anomalies on unlabeled log data and demonstrate that LOGLG, as the state-of-the-art weakly supervised method, achieves significant performance improvements compared to existing semi-supervised methods.

Keywords: Data Security · Log Analysis · Graph Neural Network.

1 Introduction

Due to the recent advancement of the IT industry, software systems have become larger and more complex, which brings huge challenges for maintaining systems [1]. To handle these issues, log analysis [2] is adopted as the main technique to identify faults and capture potential risks. With the development of deep learning,

^{*} means the corresponding author.

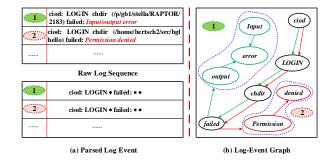


Fig. 1. (a) Number 1 represents log event from normal data while number 2 represents log event from abnormal data. After parsing, they get the same result. (b) Our method exploits the semantic correlation among keywords from different log events by graph. Each event has their corresponding subgraphs, thus we can identify anomaly easily without a parser.

fully supervised log anomaly detection approaches [20] have achieved promising successes, which need a large amount of labeled training data consisting of normal and anomalous log sequences. However, labeling massive unlabeled log data is time-consuming and expensive. Thus, semi-supervised learning has attracted increasing interest, resulting in various semi-supervised log anomaly detection methods [9] are proposed. Such methods generally first employ the log parser to generate templates for labeled normal logs and then detect the anomaly by comparing these templates. So they rely heavily on the log parsing stage[7], which means if the log parser does not convert raw logs to the right templates, the detection performance will drop a lot [9]. Besides, in real industrial scenes, labeled normal data is not easily available due to the evolution of the system. In Figure 1, two log events have the same template (**ciod: LOGIN * failed:** **) while one of the two is the anomaly data. This is because valuable tokens (**Permission denied** and **Input/output error**) are lost after parsing.

In this paper, to address above shortcomings, motivated by WCKG [19], we propose a similar weakly supervised framework for **LOG** anomaly detection via **L**og-event **G**raph construction, called LOGLG. which is an end-to-end iterative method without utilizing both log parsing and labeled normal log data. How can we perform log anomaly detection without massive labeled normal log data? Naturally, we turn our attention to the keywords in the logs at a finer granularity. With the help of Graph Neural Networks [16], we treat each token as a node in the graph, and by modeling the semantic relationship between nodes, we can obtain the semantics of the whole system. Thus we get rid of the dependence on large-scale normal log sequences. For log parsing, We discard this step, instead, we first sub-word the raw logs and let the model learn to establish connections between important keywords on its own without fixed templates, thus LOGLG is the first end-to-end weakly supervised framework.

Specifically, In each iteration of our model, LOGLG first constructs a logevent graph G with all extracted keywords from log sequences as nodes and each keyword node updates itself via its neighbors. With G, each unlabeled log event L corresponds to one subgraph G_L of G, so we propose a subgraph annotator to assign a pseudo label to each log event L. Besides, a self-supervised method is designed to generate more accurate pseudo-labels. Then, we train a classifier to classify all the unlabeled logs with generated pseudo labels. Based on the classification results, we adopt a simple TF-IDF algorithm to extract more discriminative keywords, where more accurate pseudo labels can be inferred in the next iteration. Extensive experiments on five benchmarks demonstrate that LOGLG effectively detects log anomaly for massive unlabeled log data through a weakly supervised way, and outperforms state-of-the-art methods.

The main contributions of this work are as follows.

- We propose a novel weakly supervised log anomaly detection framework, called LogLG, which explores the semantic correlation among log data via log-event graph without utilizing a parser and massive normal log sequences.
- An end-to-end iterative process is built to ensure the accuracy of both keywords and pseudo labels, where we design a subgraph annotator to generate pseudo labels for corresponding log events without any labeled log data, thus reducing dependency on log parsing.
- We conduct extensive experiments on five benchmark datasets, and the results demonstrate that our LOGLG gains the state-of-the-art performance compared with existing methods.

2 Related Work

2.1 Log Anomaly Detection

Machine learning based log anomaly detection methods generally contain the following two steps [11]: (i) Preprocessing log messages, (ii) Anomaly detection. These approaches all require a log parser as a preprocessing operation to extract log templates from log messages. Then, a machine learning model is constructed to detect anomalies. In recent years, deep learning methods have been proposed to improve detection performance [14,4,18,5]. Due to the imperfection of log parsing, above methods may lose semantic meaning of log messages, thus leading to inaccurate detection results. Besides, these methods rely heavily on labeled normal data, which is hard to achieve in real world.

2.2 Pre-trained Model

BERT [3] is a model based on transformer network [12], which achieved outstanding performance in various natural language processing tasks [13,6,17]. One of the major characteristics of BERT is that using two unsupervised learning methods containing masked language modeling (MLM) and next sentence prediction (NSP) to perform the pre-training. The system log can be deemed as sequence data because it is a dataset with an order. In this paper, we use the BERT as the log classifier, and our method directly uses unlabeled raw log data to detect

anomalies, which follows an iterative process: generating pseudo labels of log sequences using a subgraph annotator, building a log classifier, and updating the keywords based on the classification results. Among them, the most critical step is generating pseudo-labels for unlabeled raw logs. Then, we employ the raw log with pseudo-labels to train the BERT-based log classifier.

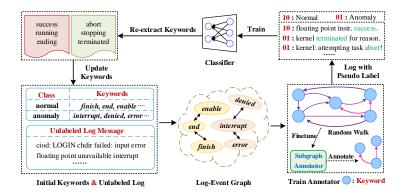


Fig. 2. Overview of LoGLG. Our method follows an iterative paradigm. We first build a log-event graph G, where unlabeled log sequences correspond to log-event subgraphs of G. Then we design a self-supervised task to train the subgraph annotator for pseudo labels, where the random walk is used to generate subgraph as the input of the annotator (i.e., the subgraph formed by pink edges). Then, a log classifier is trained with pseudo labels. Based on the classification, the keywords of log sequences are re-extracted and updated for the next iteration.

3 Proposed Method

3.1 Overview of LogLG

In Figure 2, our method is an iterative process, it aims to build a weakly supervised log anomaly detection framework by assigning pseudo labels to unlabeled logs X. The input log data of the model contains two parts: (i) A set of initial keywords $L = \{L_0, L_1\}$ extracted by TF-IDF for unlabeled logs, which are randomly initialed into two categories: normal and anomaly, where $L_i = \{w_1^i, w_2^i, \dots, w_{k_i}^i\}$ denotes the k_i keywords of the category i, where $i \in \{0, 1\}$. (ii) n unlabeled raw logs $X = \{X_1, X_2, \dots, X_n\}$ from normal and anomaly data. In each iteration, we first build a log-event graph G based on the keywords from log sequences. To ensure the high-quality of subgraph annotator A, we design a self-supervised task to train and fine-tune the annotator A with noisy labels. After that, pseudo-labels are generated by A. With the synthetic labels, we train a log classifier. After getting the classification results, keywords L are re-extracted and updated for the next iteration, where the training stage ends when there is no change in the keywords at all.

3.2 Log-event Graph Construction

We first exploit the extracted initial keywords of raw log sequences to construct a log-event graph, denoted as G = (V, E), where the keywords as the vertices Vand the co-occurrences between keywords as edges E. In each iteration, keywords are re-extract by TF-IDF method based on the results of the classifier. The score S of word w_m is:

$$S(w_m, C_t) = TF(w_m, C_t) \bullet IDF(w_m)^M \tag{1}$$

where M is a hyper-parameter, C_t is two classes, $t \in \{0, 1\}$. Based on the S, the top Z words are selected as the keywords in two classes for the next iteration. we represent each node x_v with the combination of category and index by leveraging the one-hot embedding, thus each node $x_v \in R^{2+|V|}$. Then, the semantic correlation knowledge among raw log sequences can be propagated and aggregated by GNN over the log-event graph G.

3.3 Pseudo Label Generation

After unlabeled log sequences are represented as the subgraphs, the detection of log anomalies is defined as a graph-level classification problem. The keywords of subgraphs belong to a set of vertices in the log-event graph G and the edges among keywords are contained in the log-event graph G. Then, we employ Graph Isomorphism Network (GIN) [16] as the subgraph annotator, which is described as:

$$R_{v}^{(k)} = Liner^{(k)} \left(\sum_{u \in N(v)} R_{u}^{(k-1)} + (1 + \varepsilon^{k}) \cdot R_{v}^{(k-1)}\right)$$
(2)

where $R_v^{(k)}$ denotes the representation of node v after the k^{th} update. $Liner^{(k)}$ is a multi-layer perceptron in the k^{th} layer. ε is a learnable parameter. N(v) denotes all the neighbors of node v. Then, the generated subgraph R_G is represented as follows:

$$R_G = concat[\sum_{v \in G} (R_v^{(k)})|k = 0 \cdots K]$$
(3)

where $\sum_{v \in G} (\cdot)$ denotes the aggregation of all node features from the same layer. GIN concatenates the features from all layers as the subgraph representations.

Pre-training on Subgraph Annotator The pre-training of the annotator is performed on the log-event subgraph. Our self-supervised pre-training process is shown in Algorithm 1, the subgraph derived from the random walk is similar to the subgraph generated by an unlabeled log sequence, where the subgraph annotator A is trained to predict the class of the start point of a random walk.

First, we randomly sample a keyword w_t from one class C_t . This step is the beginning of a random walk. The process of the random walk follows the

Algorithm 1 Pre-training of Annotator on Log-event Graph

Require:

log-event graph G, unlabeled log sequences X, Gaussian parameters μ_m , σ_m^2 , edge probability p_{ij}

Ensure:

pre-trained subgraph annotator A;

1: repeat

- 2: Randomly sample a class $C_t, t \in \{0, 1\}$;
- 3: In class C_t , randomly sample a word ω_t ;
- 4: Sample L from distribution $N(\mu_m, \sigma_m^2)$;
- 5: Perform a random walk on G, where ω_t is the beginning, L is set to be the length, p_{ab} is the probability, then a subgraph G_t is generated;
- 6: Input of A is G_t , C_t is the target, loss calculation;
- 7: Calculate the gradient and update parameters of A;

Gaussian distribution $N(\mu_m, \sigma_m^2)$, where the number of random walk steps is same as that of the number of keywords contained in an unlabeled log sequence X_i . The parameters of the Gaussian distribution $N(\mu_m, \sigma_m^2)$ are estimated with X_i :

$$\mu_m = \frac{1}{n} \sum_{i}^{n} t f(X_i) \tag{4}$$

$$\sigma_m^2 = \frac{1}{n-1} \sum_{i}^{n} [tf(X_i) - \mu_m]^2 \tag{5}$$

where $tf(X_i)$ denotes the number of keywords in a log sequence X_i . L is the length of random walk from distribution $N(\mu_m, \sigma_m^2)$. Suppose we have two nodes w_a and w_b . The probability of the random walk from node w_a to w_b is defined as follows:

$$p_{ab} = \frac{F_{ab}}{\sum_{\omega_t \in N_{\omega_i}} F_{at}} \tag{6}$$

where F_{at} is the co-occurrence frequency of ω_a followed by ω_t . $N(\omega_a)$ is the neighbors set of ω_a .

Then, we set the node ω_t as the starting node to perform *L*-step random walk. In each step, p_{ab} determines the probability of walking from ω_a to neighbor ω_b . Thus when the random walk finishs, a subgraph G_t is achieved by us, which is the induced subgraph in the log-event graph G.

In self-supervised pre-training process, we feed the induced subgraph G_t into A, where the annotator A learns to predict the class of start point ω_t . The training objective is defined as the negative log likelihood of C_t :

Throughout the self-supervised pre-training process, we feed the induced subgraph G_t into the annotator A, where the annotator A learns to predict the

^{8:} **until** convergence

class of the starting point ω_t . Obviously, there are only two categories on this side, and the training objective is defined as the negative log likelihood of C_t .

$$L_{self-sup} = -\sum_{r \in rand} C_t log(A(G_t))$$
⁽⁷⁾

Improvement Strategy on Annotator After pre-training the subgraph annotator A, we design an enhanced strategy to fine-tune it by the voting to generate the labels as follows:

$$\hat{y}_a = \arg\max_k \{\sum_b tf(\omega_b, X_a) | \forall (\omega_b \in L_k)\}$$
(8)

where $tf(\omega_b, X_a)$ denotes the term-frequency (TF) of keyword ω_b in log X_a . The loss function is defined as:

$$L_{TF} = -\sum_{a=1}^{n} (kf(X_i) > 0)\hat{y}_a log(A(G_a))$$
(9)

where G_a is the subgraph of log sequence U_a .

3.4 Training Objective on Log Detection

After training the subgraph annotator A, we use it to generate pseudo labels and annotate all unlabeled logs X, which are used to train a log classifier. Our framework can be extended to any log classifier. Generally, the pre-trained BERT [3] is applied to the fields using sequence data, and the log can be deemed as sequence data. Therefore, we use the BERT as the log classifier. Following the previous works [19], we train the classifier on raw logs with pseudo-labels, the training objective of the classifier is defined as:

$$L_{cls} = -\sum_{i=1}^{N} y_i \times \log y_i^{'} \tag{10}$$

where y_i is the one-hot distribution of the real category. Only the probability of the real category is 1, the others are 0. y'_i is the distribution after *softmax*.

The predicted labels for all unlabeled logs by the log classifier are used to re-extract keywords of log sequences. To decide whether the model has converged, the change of keywords is defined as:

$$\gamma = \frac{|L^{E_k} - L^{E_k} \cap L^{E_{k-1}}|}{|L^{E_k}|} \tag{11}$$

where L^{E_k} is the keywords set of the k^{th} iteration, ϵ is a hyper-parameter. When $\gamma < \epsilon$, the iteration finishes.

4 Experiment

4.1 Datasets and Evaluation Metrics

We validate the effectiveness of LOGLG on five public datasets from LogHub [8] . Table 1 shows the details of datasets. For each dataset, considering that logs evolve over time, we select the first 80% (according to the timestamps of logs) log sequences for training and the rest 20% for testing. This setting is the same as the previous work. Since each dataset comes from different systems, thus they require the corresponding preprocessing. We extract the log sequences consistently with the previous works [15,18]. For **HDFS**, we generate log sequences according to the *block_id*. For other datasets, we utilize the **Sliding Window** (size of 20) without overlap to generate log sequences in chronological order. To prevent the model from incorrectly presenting consecutive strings of numbers as keywords, we use a special token [**Num**] to replace consecutive strings of numbers longer than 4 in each log, while strings of numbers less than or equal to 4 in length are retained. In our experiments, we follow the previous work and adopt evaluation metrics: Precision ($\frac{TP}{TP+FP}$), Recall ($\frac{TP}{TP+FN}$) and F_1 Score ($\frac{2*Precision*Recall}{Precision+Recall}$).

Table 1. A summary of the datasets used in this work. Log Messeages are the raw log strings. Log sequences are extracted by ID or sliding window method.

Dataset	Category	$\# {\rm Messages}$	#Anomaly	#Templates
HDFS	Distributed	11M	17k	52
Hadoop	Distributed	25k	368k	74
OpenStack	Distributed	189k	18k	43
BGL	Supercomputer	5M	20k	450
Thunderbird	Supercomputer	10M	123k	1108

4.2 Implementation Details

The training and evaluation are performed on NVIDIA RTX 2080Ti. Subgraph annotator is a three-layer GIN [16]. The training epoch for the annotator is 30. We set the batch size of self-supervision to 20. For the classifier, we set the batch size to 5 for log sequences. Both the subgraph annotator and the classifier use Adam as optimizer. Their learning rates are 1e-4 and 2e-6, respectively. The classifier uses BERT-base-uncased for initialization. For keyword extraction, we select top 100 keywords respectively for abnormal and normal data. The hyper-parameter M is set to 4.

4.3 Comparison with state-of-the-art Methods

Performance Comparison In Table 2, LOGLG achieves the competitive performance compared with baselines in terms of F_1 score. Labeled positive data

https://github.com/logpai/loghub

Model	Туре	Log Parser	HDFS <i>F</i> ₁ Score	$\begin{array}{c} \mathbf{BGL} \\ F_1 \ \mathbf{Score} \end{array}$	Thunderbird F_1 Score	Hadoop F_1 Score	OpenStack F_1 Score
DeepLog [4]	semi-supervised semi-supervised	↓ ×	0.875 0.221	0.227 0.088	0.823 0.172	0.742 0.102	0.857 0.207
LogAnomaly [14]	semi-supervised semi-supervised	√ ×	0.878 0.268	0.303 0.101	0.843 0.231	0.759 0.119	0.851 0.198
A2log [15]	semi-supervised	✓	-	0.320	0.940	-	-
LAnoBERT [10]	semi-supervised	X	0.954	0.874	-	-	-
PLELog [18]	semi-supervised semi-supervised	√ ×	0.957 0.264	0.976 0.223	0.949 0.213	0.841 0.247	$0.866 \\ 0.195$
LogLG	weakly supervised	×	0.955	0.963	0.968	0.875	0.912

 Table 2. Performance of our model compared with baselines. LOGLG obtains state-ofthe-art results among five datasets.

provides more distribution cues for semi-supervised methods to detect anomalies. We find that some baselines perform worse on BGL like DeepLog and LogAnomaly. This is because of the diversity of log events of BGL. Faced with such erratic log data, LogLG still performs well. Although there are new log events in the test set, most of the keywords in these events have appeared in the training set. LogLG seeks keyword associations at a finer granularity, which enhances the performance for detecting anomalies.

Compared with PLElog, LOGLG achieves significant improvements on these benchmark datasets without using the log parser. LOGLG requires no labeled data during the training stage while PLElog relies on massive labeled normal data, which is costly and impractical in industry scenes. Besides, PLElog requires a parser to pre-process the raw log data while LOGLG is an end-to-end framework without a parser. Besides, other baselines perform badly without a parser too, confirming that for template-based methods, the parser stage is heavily needed. For example, Deeplog drops from 0.875/0.823 to 0.221/0.172 on HDFS/Thunderbird.

4.4 Ablation Study

In this section, we mainly validate the effects of key components and parameters in our framework. Experiments are conducted on the Thunderbird.

Effectiveness of Subgraph Annotator To demonstrate the effect of the annotator, we compare the results with/without the subgraph annotator and with/without self-supervision (SS) on Thunderbird. For the case without a subgraph annotator, we determine to generate pseudo-labels through keyword counting, which is widely operated under weak supervision tasks. For the case without self-supervision, we directly fine-tune the subgraph annotator.

In Figure 3, we can see that 1) our method with all components of the annotator obtains the highest performance, proving the effectiveness of our subgraph annotator. 2) For the case using keyword counting, the quality of pseudo labels is the worst, which leads to the worst classification performance. 3)

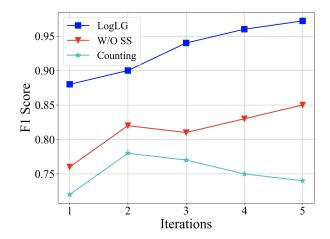


Fig. 3. Results on Thunderbird. where W/O SS represents the case without self-supervision and *Counting* represents the case leveraging keyword counting method to generate pseudo-labels.

For the case with fine-tuning but no self-supervised learning, it outperforms the keyword counting by 11% on F_1 score. 4) Self-supervised learning task can boost the performance, exceeding the case without SS by a large margin of 12% on F_1 score.

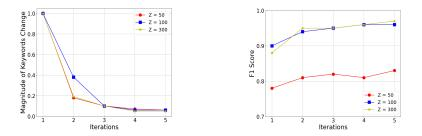


Fig. 4. Effect of keywords number Z on the change of keywords (at left) and the detection results (at right).

Effect of the Number of Keywords Here, we validate the effect of the number Z of extracted keywords in Figure 4. We can see that (i) The change of keywords falls below 0.1 in the 3rd update for all three number settings. (ii) Increasing the number of keywords from 50 to 100 brings a significant performance improvement, while more keywords (Z = 300) make little change.

4.5 Case Study

Here, we present a case study to show the power of our framework. In the beginning, we take "failed" as the initial keyword by TF-IDF. After two iterations, the keywords are updated and the top 12 keywords are presented in Table 3. Obviously, top 12 keywords extracted are correspond to the exceptions, belonging to "Anomaly". By comparing the keywords between the 1st and the 2nd, we discover that our method has the ability to seek more accurate keywords during iteration. Besides, since we kept the numbers in messages, we could find some combinations of keywords and numbers in the results. For example, 'infinihost0' represents the first host. After analysing, we are surprised to find that these combinations often represent a specific process or host. Exception is injected and passes through this host, which means our model is equipped with the ability of localizing anomalies. Based on this finding, it is possible for LOGLG to trace and conduct root analysis on anomalies, which is far from what those template-parsing based methods can do.

Table 3. Top 12 keywords. Top 12 keywords belonging to *Anomaly* class are list out in the first two iteration. We select *"failed"* as the initial keyword by TF-IDF.

Iteration	Keywords
0	failed
1	denied, failed, ignoring, obj_host_amd64_custom1_rhel4, error, append errbuf, tavor_mad, unexpected, get_fatal_err_syndrome, ram0, infinihost0
2	denied, ignoring, infinihost0, failed, error, errbuf unexpected, null, get_fatal_err_syndrome, unconfined, append, obj_host_amd64_custom1_rhel4

5 Conclusion

In this paper, we propose a novel end-to-end LOGLG method for weakly supervised log anomaly detection via log-event graph construction. In each iteration, we first construct a log-event graph and transform every unlabeled log sequence into a subgraph. To accurately annotate the subgraphs, we first pre-train the subgraph annotator with a designed self-supervised task and then fine-tune it. Under the generated pseudo labels, we train a detection model to classify the unlabeled data. Then we re-extract keywords from log sequences to update the log-event graph. Extensive experiments on benchmarks demonstrate that LOGLG method without log parsing significantly outperforms existing semi-supervised methods for detecting anomalies on unlabeled log data.

References

- Chen, J., He, X., Lin, Q., Xu, Y., Zhang, H., Hao, D., Gao, F., Xu, Z., Dang, Y., Zhang, D.: An empirical investigation of incident triage for online service systems. In: ICSE 2019 (2019)
- Chen, Y., Yang, X., Dong, H., He, X., Zhang, H., Lin, Q., Chen, J., Zhao, P., Kang, Y., Gao, F., Xu, Z., Zhang, D.: Identifying linked incidents in large-scale online service systems. In: ESEC/FSE 2020 (2020)
- 3. Devlin, J., Chang, M., Lee, K., Toutanova, K.: BERT: pre-training of deep bidirectional transformers for language understanding. In: NAACL-HLT 2019 (2019)
- 4. Du, M., Li, F., Zheng, G., Srikumar, V.: Deeplog: Anomaly detection and diagnosis from system logs through deep learning. In: CCS 2017 (2017)
- Guo, H., Lin, X., Yang, J., Liu, J., Zhuang, Y., Bai, J., Zheng, T., Zhang, B., Li, Z.: Translog: A unified transformer-based framework for log anomaly detection. CoRR (2022)
- Guo, H., Liu, J., Huang, H., Yang, J., Li, Z., Zhang, D., Wei, F.: Lvp-m3: Languageaware visual prompt for multilingual multimodal machine translation. EMNLP (2022)
- He, P., Zhu, J., Zheng, Z., Lyu, M.R.: Drain: An online log parsing approach with fixed depth tree. In: ICWS 2017 (2017)
- He, S., Zhu, J., He, P., Lyu, M.R.: Loghub: A large collection of system log datasets towards automated log analytics. CoRR abs/2008.06448 (2020)
- Le, V., Zhang, H.: Log-based anomaly detection without log parsing. In: ASE 2021 (2021)
- 10. Lee, Y., Kim, J., Kang, P.: Lanobert : System log anomaly detection based on BERT masked language model. CoRR (2021)
- Liang, Y., Zhang, Y., Xiong, H., Sahoo, R.K.: Failure prediction in IBM bluegene/l event logs. In: ICDM 2007 (2007)
- 12. Liu, J., Guo, J., Xu, D.: Geometrymotion-transformer: An end-to-end framework for 3d action recognition. IEEE TMM (2022)
- 13. Liu, J., Yu, T., Peng, H., Sun, M., Li, P.: Cross-lingual cross-modal consolidation for effective multilingual video corpus moment retrieval. In: NAACL 2022
- Meng, W., Liu, Y., Zhu, Y., Zhang, S., Pei, D., Liu, Y., Chen, Y., Zhang, R., Tao, S., Sun, P., Zhou, R.: Loganomaly: Unsupervised detection of sequential and quantitative anomalies in unstructured logs. In: IJCAI 2019 (2019)
- Wittkopp, T., Acker, A., Nedelkoski, S., Bogatinovski, J., Scheinert, D., Fan, W., Kao, O.: A2log: Attentive augmented log anomaly detection. In: HICSS 2022 (2022)
- Xu, K., Hu, W., Leskovec, J., Jegelka, S.: How powerful are graph neural networks? In: ICLR 2019 (2019)
- 17. Yang, J., Yin, Y., Ma, S., Zhang, D., Wu, S., Guo, H., Li, Z., Wei, F.: UM4: unified multilingual multiple teacher-student model for zero-resource neural machine translation. In: IJCAI 2022. pp. 4454–4460 (2022)
- Yang, L., Chen, J., Wang, Z., Wang, W., Jiang, J., Dong, X., Zhang, W.: Semisupervised log-based anomaly detection via probabilistic label estimation. In: ICSE 2021 (2021)
- Zhang, L., Ding, J., Xu, Y., Liu, Y., Zhou, S.: Weakly-supervised text classification based on keyword graph. In: EMNLP 2021 (2021)
- Zhang, X., Xu, Y., Lin, Q., Qiao, B., Zhang, H., Dang, Y., Xie, C., Yang, X., Cheng, Q., Li, Z., Chen, J., He, X., Yao, R., Lou, J., Chintalapati, M., Shen, F., Zhang, D.: Robust log-based anomaly detection on unstable log data. In: ESEC/SIGSOFT FSE (2019)