Temporal View Synthesis of Dynamic Scenes through 3D Object Motion Estimation with Multi-Plane Images

Nagabhushan Somraj*

Pranali Sancheti

Rajiv Soundararajan[†]

Department of Electrical Communication Engineering, Indian Institute of Science

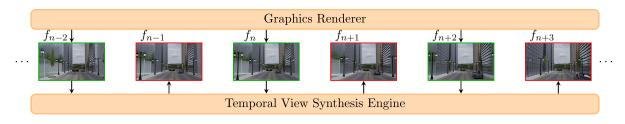


Figure 1: Frame-rate upsampling of graphically rendered dynamic videos using Temporal View Synthesis. This illustration shows upsampling by a factor of two. The graphics renderer renders alternate frames $\{f_{n-2}, f_n, f_{n+2}, ...\}$ and the intermediate frames $\{f_{n-1}, f_{n+1}, f_{n+3}, ...\}$ are predicted using temporal view synthesis. For better visualization of motion, we show frames which are 10 time instants apart instead of consecutive frames.

ABSTRACT

The challenge of graphically rendering high frame-rate videos on low compute devices can be addressed through periodic prediction of future frames to enhance the user experience in virtual reality applications. This is studied through the problem of temporal view synthesis (TVS), where the goal is to predict the next frames of a video given the previous frames and the head poses of the previous and the next frames. In this work, we consider the TVS of dynamic scenes in which both the user and objects are moving. We design a framework that decouples the motion into user and object motion to effectively use the available user motion while predicting the next frames. We predict the motion of objects by isolating and estimating the 3D object motion in the past frames and then extrapolating it. We employ multi-plane images (MPI) as a 3D representation of the scenes and model the object motion as the 3D displacement between the corresponding points in the MPI representation. In order to handle the sparsity in MPIs while estimating the motion, we incorporate partial convolutions and masked correlation layers to estimate corresponding points. The predicted object motion is then integrated with the given user or camera motion to generate the next frame. Using a disocclusion infilling module, we synthesize the regions uncovered due to the camera and object motion. We develop a new synthetic dataset for TVS of dynamic scenes consisting of 800 videos at full HD resolution. We show through experiments on our dataset and the MPI Sintel dataset that our model outperforms all the competing methods in the literature.

Index Terms: View synthesis—Video prediction—Interleaved reprojection—3D optical flow

1 INTRODUCTION

The computational limitations of handheld mobile devices reduce the frame rates at which high resolution video content can be graphically

https://nagabhushansn95.github.io/publications/2022/DeCOMPnet.html

rendered in virtual reality (VR) applications. This leads to a poor user experience when viewing such content on a VR headset [4]. To overcome this limitation, interleaved reprojection techniques [3, 11, 12, 27] graphically render frames periodically and predict the intermediate frames. The prediction of these frames needs to adjust for the camera motion or change in view point of the user as well as the movement of objects in the scene. This leads us to the problem of temporal view synthesis of dynamic scenes (TVS-DS), where the goal is to generate the future video frame given its camera pose.

Our problem statement is primarily motivated by use cases in gaming applications of VR. This is a significant share of VR applications. TVS-DS is also applicable in other scenarios requiring real-time rendering such as flight simulations, VR exposure therapy and so on. The above applications primarily involve graphical rendering of simulated environments and thus deal with synthetic videos. In most of these situations, the content creators or game developers make the depth of the scene available along with other scene information required for rendering. However, more detailed information such as motion vectors for moving objects may not typically be available. Thus, we particularly focus on predicting the future frames of a synthetic video given the past RGB-D frames and the head (or camera) pose for both the past and future frames.

The main difference between TVS-DS and other related problems such as novel view synthesis [62, 71] and depth image based rendering (DIBR) [14, 38] is the object motion prediction between source and target views. In the works by Gao et al. [18], Lin et al. [30] and Yoon et al. [67], the authors consider dynamic scene videos, but the target frame is at the same time instant as one of the source frames. Thus, they do not address the question of moving objects at a future time instant. Recently, HyperNeRF [44] and the model by Li et al. [29] can interpolate object motion between the frames, but require hours of training for every scene. On the other hand, our problem formulation is close to that of video prediction [39, 50], but differs in the use and availability of camera motion. The explicit use of camera motion can help TVS-DS methods perform much better than generic video prediction. Thus, TVS-DS lies at the intersection of video prediction and view synthesis.

The key challenges in TVS-DS involve leveraging the user motion to extrapolate the past motion of moving objects, combining these to predict the next frame, and infilling any disocclusions arising out of the combined motion. In this work, we focus on causal frame-rate

^{*}e-mail: nagabhushans@iisc.ac.in

[†]e-mail: rajivs@iisc.ac.in

Code and dataset available at

upsampling of graphically rendered videos as shown in Fig. 1 and explore the feasibility of using neural networks to predict future frames. Since it is vital that the infilling is temporally consistent with the next rendered frame, we do not aim to hallucinate new objects. While camera motion can lead to new regions entering the frame, this can be addressed by rendering a larger field of view and cropping the desired field of view while displaying.

We design a framework to decouple camera and object motion, which allows us to effectively use the available camera motion and only predict the object motion. To predict future object motion, we estimate the object motion in the past frames and then extrapolate it. However both the camera motion and object motion are intertwined in the past frames. To estimate the object motion alone, we first nullify the camera motion between the past frames by warping them to the same view using projective geometry. Decoupling camera and object motion makes the predicted object motion independent of the past or future camera motion, and thus we can synthesize future frames even when there is a change in the camera trajectory.

The depth of moving objects in a scene is usually different from that of their neighboring pixels. This difference can be exploited to better estimate the object motion by matching the points in 3D instead of 2D. Driven by this observation, we propose a method to estimate object motion in 3D, which we show to be more accurate than 2D motion estimation. It is also beneficial to use 3D motion estimation in occluded/disoccluded regions since such regions do not have matching points, and the motion estimation is guided by the neighborhood motion only. Occluded regions typically belong to the relative background, and hence motion in such regions is similar to that of the neighborhood background. Estimating motion in 3D can utilize this correlation to estimate better object motion.

We employ multi-plane images (MPI) as a 3D representation of the scenes, which represents the objects in the scene using multiple images placed at different depths. We choose the MPI representation since it can be directly processed by convolutional neural networks (CNN) and the frames can be reconstructed from MPI via differentiable alpha-compositing [49]. We estimate 3D motion as displacement vectors between the corresponding points on the MPIs by training a CNN in an unsupervised fashion. Since MPI representations are inherently sparse, we process the MPIs using partial convolution layers and employ masked correlations to compute the 3D cost volumes. We feed the 3D cost volumes to the subsequent partial convolution layers, which estimate the displacement or flow vectors. Since the depth dimension in MPIs is discrete, we predict the motion in the depth dimension as a probability distribution over the depth planes. The expected value of this predicted distribution gives the displacement in the depth dimension.

We then incorporate the available camera motion to determine all locations in the predicted frame that can be reconstructed from the past frame. Employing a 3D infilling network similar to that of Srinivasan et al. [49], we synthesize the regions which are newly uncovered in the predicted frames. We dub our model as DeCOMPnet since we explicitly decompose the motion into camera and object motion for predicting the next frame.

Since most view synthesis and video prediction datasets do not satisfy the problem assumptions for TVS-DS, we develop a new challenging dataset named the Indian Institute of Science Virtual Environment Exploration Dataset - Dynamic Scenes (IISc VEED-Dynamic). Our dataset contains 800 videos with 12 frames per video with a wide variety of camera and object motion. We render the videos using Blender at full HD resolution and a frame rate of 30fps. We evaluate our model and benchmark other video prediction and view synthesis models on our dataset and the MPI-Sintel [13] dataset for frame-rate upsampling. We show that our model achieves state-of-the-art performance in terms of the quality of the predicted frames. We further upper bound the performance of our model components using an oracle that has knowledge of the future frames. We summarize our main contributions as follows:

- We formulate a framework for temporal view synthesis of dynamic scenes that uses the available user or camera motion and only predicts the object motion.
- We design a 3D motion estimation model using an MPI representation of past frames after nullifying the camera motion between them. We introduce masked correlation and partial convolution layers to handle sparsity in the MPI representation.
- We develop a challenging dataset, IISc VEED-Dynamic, consisting of 800 videos at full HD resolution to evaluate our algorithm. We show that our model outperforms other competing models on both MPI-Sintel and our datasets.

2 RELATED WORK

2.1 Video Prediction

Deep video prediction was initially proposed as a self-supervised approach for representation learning of videos [50]. Video prediction has also found diverse applications such as robotic path planning [17], anomaly detection [34], video compression [31] and autonomous driving [35]. Various video prediction approaches include multiscale prediction [39], predictive coding [35], decomposing video into motion and content [55,59], decoupling motion of background and foreground objects [63], decomposing motion into velocity and acceleration maps [46], action conditioned prediction [25] and so on. DPG [19], which disentangles motion propagation and content generation, is closely related to our work. However, our approach differs in decomposing the motion into camera motion and object motion and estimating object motion in 3D using MPIs.

To account for uncertainty of future in long term prediction, stochastic video prediction models [5,16,58] aim to predict multiple future motion-trajectories for a given past. A detailed review of video prediction models can be found in [43]. However, video prediction models, in general, do not use camera motion and depth available in temporal view synthesis. In contrast, temporal view synthesis deals with the question of how to use camera motion and only predict the local motion of objects.

2.2 View Synthesis

View Synthesis aims to synthesize the image as seen from a novel viewpoint given one or more images from different viewpoints. The models typically assume that camera pose is known, but depth is unknown and learn the depth either explicitly [47,62] using a depth estimation module or implicitly through representations such as MPI [49,70]. Recently, neural radiance fields (NeRF) [41] based models have found success in view synthesis. Depth image based rendering (DIBR) models assume depth is also known and typically employ the popular warp-and-infill approach and focus on infilling the disocclusions [14, 38]. Luo et al. [37] detect and remove fore-ground objects, reconstruct the background to infill the disocclusions and then apply motion compensation. Recently, Kanchana et al. [23] considered the problem of temporal view synthesis for static scenes.

Different from novel view synthesis, dynamic view synthesis [18, 30, 67] aims to synthesize the video frames of a dynamic scene from a novel viewpoint. Different approaches include combining single-view and multi-view depth [67], using static and dynamic NeRF [18], using MPI representations [30, 64] and so on. The above works assume that the scene is static between the views and do not predict any object motion. Recent works such as HyperNeRF [44] and the model by Li et al. [29] generate frames between two time instants by interpolating in a higher dimensional hyper-space or using scene flow. However, these models need to be trained afresh when there is a change in the scene or on the arrival of new rendered frames, which may be infeasible in frame-rate upsampling.

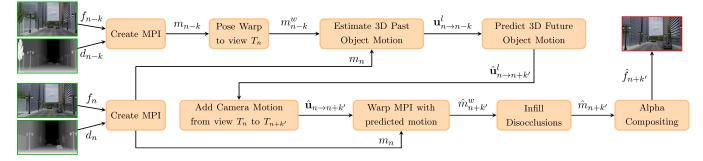


Figure 2: Overall architecture of DeCOMPnet. The given past frames are first converted to MPI and warped to the same camera view. 3D object motion is estimated between the warped MPIs and extrapolated to predict the future object motion. Future camera motion is incorporated to predict the total future motion, which is used to warp the MPI of f_n . The warped MPI is then infilled and alpha composited to obtain the predicted future frame. For better visualization, inverse depth maps are shown.

2.3 Optical flow and scene flow

Optical flow estimation is a classical problem [21, 36] which has found renewed interest due to the success of deep neural networks [33, 52]. Optical flow methods estimate a dense field of displacement vectors in the 2D image plane by luminance constancy based matching of points between two frames. Scene flow [57] extends optical flow to 3D. Recently, Yang et al. [66] estimate scene flow by expanding 2D optical flow to 3D. Our 3D motion estimation differs from the above through the use of the 3D MPI representation. We find that estimating the object motion using a 3D representation achieves superior performance when compared to that using a 2D representation (Sect. 5.5).

2.4 Image and Video Inpainting

In dynamic scenes, both the camera and object motion can create disocclusions in the next frame, which need to be infilled. Several image and video inpainting algorithms exist in the literature including classical [9, 15, 61] and deep learning [22, 24, 26, 42, 45, 65, 68] based models. The infilling model proposed by Srinivasan et al. [49] exploits the 3D structure of the scene to infill disocclusions.

3 PROBLEM STATEMENT

We formulate the problem of temporal view synthesis of dynamic scenes for causal frame rate upsampling of synthetic videos. Consider the scenario of upsampling by *k* times, where we predict k - 1 future frames before the next rendered frame. Given previous frames $\{f_n, f_{n-k}, \ldots, f_{n-lk}\}$, their depth maps $\{d_n, d_{n-k}, \ldots, d_{n-lk}\}$, camera poses (extrinsics) $\{T_n, T_{n-k}, \ldots, T_{n-lk}\}$, camera intrinsics *K* and the camera poses of the next frames $\{T_{n+1}, T_{n+2}, \ldots, T_{n+k-1}\}$, we seek to predict the next frames $\{f_{n+1}, f_{n+2}, \ldots, f_{n+k-1}\}$. We assume that the motion in the video is caused by both camera and object motion. We refer to the motion due to user or camera movement as global motion and that of objects as local motion.

Although the camera motion is available and large parts of the frame to be predicted can be generated by warping the previous frame to the desired view, the movement of objects creates additional challenges. An off-the-shelf application of video prediction algorithms can be inefficient since these algorithms do not effectively use the camera motion and the scene depth. Thus, the key challenge in predicting the next frame is to design a framework that can predict the motion of individual objects and utilize the available camera motion. We assume that the ground truth depth maps are available for the rendered frames since we focus on graphical rendering applications in this work. We also assume that illumination changes are minimal due to the high frame rates of the videos.

4 METHOD

4.1 Multi-Plane Images (MPI)

Before delving into the details of our model, we briefly discuss the MPI representation and its generation. The MPI representation introduced by Zhou et al. [70] expands a 2D RGB frame into a set of RGBA image planes, located at different depths. The alpha channel $(\alpha \in [0,1])$ in each plane denotes occupancy of the scene at the corresponding depth. Utilizing the knowledge of depth, we create the MPI directly from the RGB-D image instead of estimating the MPI as is common in literature [28, 53, 70]. For the given RGB-D image, we first sample Z planes uniformly in inverse depth between the minimum and maximum depth of the scene. For every location x, we set $\alpha = 1$ at the plane nearest to the true depth of x and set $\alpha = 0$ for the rest of the planes. Thus at each location x, the α values across all the planes form a one-hot vector. We modify the MPI representation to contain true depth values in an additional channel along with RGBA. We denote the MPI representation of f_n as $m_n = \{c_n, d_n, \alpha_n\}$, where c_n, d_n and α_n are the RGB, depth and alpha channels respectively. To warp an MPI to a different camera view, we employ reprojection and bilinear splatting [23, 54] instead of inverse homography employed by Zhou et al. [70]. Finally, to render a 2D frame from an MPI, we use alpha compositing in back to front order using the standard over operation [70].

4.2 Overview of the Proposed Approach

We present our approach for predicting future frames of dynamic scenes using camera motion knowledge as follows. For a scene with moving objects captured by a moving camera, to explicitly use the available camera motion in predicting the next frame, we adopt the following two-step approach. We first hold the camera still and account for the object motion. We then keep objects still and account for the camera motion alone. We use MPIs to represent the 3D scenes. Let $k' \in \{1, 2, ..., k-1\}$ denote the prediction timestep and $\hat{\mathbf{u}}_{n \to n+k'}^{l}(\mathbf{x}, z)$ be the local optical flow in plane $z \in \{1, 2, ..., Z\}$ at location \mathbf{x} that describes the motion of the pixel from time instant n to n + k' in view T_n . Let $P_{n \to n+k'}$ be the pose-warping operator from view T_n to $T_{n+k'}$ that includes both the local and global motion in the warping. Corresponding to the location (\mathbf{x}, z) in m_n such that $\alpha_n(\mathbf{x}, z) = 1$, we obtain the MPI $\hat{m}_{n+k'}^w$ of a future frame $f_{n+k'}$ as

$$\hat{m}_{n+k'}^{w}(P_{n\to n+k'}(\mathbf{x}, \hat{\mathbf{u}}_{n\to n+k'}^{l}(\mathbf{x}, z), d_{n}(\mathbf{x}, z))) = m_{n}(\mathbf{x}, z), \quad (1)$$

where the pose-warping operator $P_{n \rightarrow n+k'}$ is defined as

$$P_{n \to n+k'}(\mathbf{x}, \mathbf{u}, d) = KT_{n+k'}T_n^{-1}(d+\mathbf{u}_z)K^{-1}(\mathbf{x}+\mathbf{u}_{xy}), \qquad (2)$$

where \mathbf{u}_{xy} and \mathbf{u}_z denote the components of flow in the x-y plane and in the depth dimension respectively. Since Eq. 2 represents forward




Figure 3: Visualization of outputs of various stages in our framework: Each row shows a different sample. The first column shows the full resolution frame and the subsequent columns show an enlarged region of a cropped region. The second and third columns show past frames after camera motion compensation. The fourth and fifth columns show the frame after predicting local and global motion respectively, which contain disocclusions (shown in black). The sixth column shows the result after infilling and the last column shows the true frame.

warping, to obtain the intensities at integer locations of $\hat{m}_{n+k'}^w$, we use splatting similar to [23, 54]. Along the depth dimension, we simply select the nearest plane. We omit the conversion between non-homogeneous and homogeneous coordinates for notation simplicity.

In Eq. 1, while the camera motion $P_{n \to n+k'}$ is known, the object motion $\hat{\mathbf{u}}_{n \to n+k'}^{l}$ is unknown and needs to be predicted. While warping m_n to get $\hat{m}_{n+k'}^{w}$ using Eq. 1, multiple locations from m_n can map to a same location but different depth planes in $\hat{m}_{n+k'}^{w}$. Thus, for a few locations in $\hat{m}_{n+k'}^{w}$ across all the planes, there may be no matching points in m_n . Rendering such an MPI using alpha-compositing creates disocclusions or holes. Hence, we infill the warped MPI $\hat{m}_{n+k'}^{w}$ to get $\hat{m}_{n+k'}$ before rendering the frame $\hat{f}_{n+k'}$. We summarize our approach in Fig. 2. In the following subsections, we present the main challenges and our contributions in local motion prediction and briefly discuss our disocclusion infilling module.

4.3 Local 3D Object Motion Prediction

We predict the 3D object motion $\hat{\mathbf{u}}_{n\to n+k'}^{l}$ in view T_n by estimating the local motion between m_n and m_{n-k} corresponding to f_n and f_{n-k} , and extrapolating it. We only use the past ground truth frames to avoid the accumulation of errors. Since the motion between f_n and f_{n-k} is a mixture of both global and local motion, the local motion alone needs to be extracted from the overall motion. To achieve this, we first nullify the global motion between the past frames by warping m_{n-k} from view T_{n-k} to T_n to get m_{n-k}^w , using Eq. 2 by setting $\mathbf{u} = 0$. Thus, the residual motion between m_n and m_{n-k}^w corresponds to the object motion between m_n and m_{n-k}^w to compute this local motion and use it to predict $\hat{\mathbf{u}}_{n-h+k'}^l$.

Past 3D flow estimation: Given the success of deep convolutional neural networks for optical flow estimation, we explore such an approach to estimate the flow between the MPI representations. We encounter two challenges while estimating object motion between two MPIs. The first is that MPI representations are inherently sparse, i.e., a significant number of pixels in MPIs have $\alpha = 0$. We handle the sparsity of MPIs by introducing 3D partial convolution layers, which convolve the input only in the regions where $\alpha = 1$. 2D partial convolutions were introduced by Liu et al. [32] to infill holes in image inpainting applications. However, we apply partial convolution in a completely different domain of estimating 3D optical flow with MPIs. In this regard, we modify the partial convolution layer to not dilate the alpha mask at every layer, since our work aims to estimate optical flow where $\alpha = 1$. Estimating optical flow typically requires computing a cost volume using a correlation layer [52]. We

design masked correlation layers to handle the sparsity of MPI while computing the 3D cost volume. For input features $\mathbf{h}_1, \mathbf{h}_2$ along with corresponding alpha masks $\alpha_{h_1}, \alpha_{h_2}$, we compute the cost volume and the corresponding alpha mask as

$$\operatorname{cv}((\mathbf{x}_1, z_1), (\mathbf{x}_2, z_2)) = (\mathbf{h}_1(\mathbf{x}_1, z_1) \boldsymbol{\alpha}_{h_1}(\mathbf{x}_1, z_1))^T \cdot$$

$$(\mathbf{h}_{2}(\mathbf{x}_{2}, z_{2})\boldsymbol{\alpha}_{h_{1}}(\mathbf{x}_{1}, z_{1}))$$
 (3)

$$\boldsymbol{\alpha}_{\mathrm{cv}}((\mathbf{x}_1, z_2), (\mathbf{x}_2, z_2)) = \boldsymbol{\alpha}_{h_1}(\mathbf{x}_1, z_2) \cdot \boldsymbol{\alpha}_{h_2}(\mathbf{x}_2, z_2). \tag{4}$$

The above cost volume and mask are then fed to subsequent partial convolution layers to estimate the optical flow.

The second challenge is in representing the 3D flow due to the discrete nature of depth planes in the MPI representation. We use real-valued displacements $\mathbf{a} \in \mathbb{R}^2$ in the x-y dimensions. In the depth dimension, we model the flow at location (\mathbf{x}, z) as a difference in the index of the planes in the MPI representation, from m_n to m_{n-k}^w . We refer to this difference as z', where $z' \in \{-s_z, -s_z + 1, ..., 0, ..., s_z - 1, s_z\}$ and $2s_z + 1$ is the size of the window around the plane z in the depth dimension. The network outputs a probability distribution $b_{z'}$ on the differences z'. Thus,

$$b_{z'}(\mathbf{x},z) \in [0,1]: \sum_{z'=-s_z}^{s_z} b_{z'}(\mathbf{x},z) = 1 \quad \forall (\mathbf{x},z).$$
 (5)

Implementing Eq. 1 requires a real-valued 3D flow vector, $\mathbf{u}_{n \to n-k}^{l}$, which we compute as

$$\mathbf{u}_{n \to n-k}^{l}\left(\mathbf{x}, z\right) = \left(\mathbf{a}\left(\mathbf{x}, z\right), \left(\sum_{z'=-s_{z}}^{s_{z}} b_{z'}\left(\mathbf{x}, z\right) d\left(z+z'\right)\right) - d(z)\right)$$
$$\in \mathbb{R}^{3}, \quad (6)$$

where d(z) is the depth corresponding to the z^{th} plane in the MPI.

We incorporate the above and design a multi-scale 3D flow estimation network using PWC-Net [52] as the backbone architecture. PWC-Net consists of an encoder-decoder style architecture, where optical flow is estimated in a coarse-to-fine manner. Specifically, we first obtain multi-scale 3D features of m_n and m_{n-k}^w using encoders at each scale with 3D partial convolutions and downsampling layers consisting of strided convolutions. Since the number of MPI planes is much smaller than the resolution of the other two spatial dimensions, we do not downsample/upsample the features along the depth dimension. At the decoder in each scale except the lowest one, we upsample the flow estimated by the previous scale. Using this flow,




Figure 4: Qualitative comparisons on our dataset for single frame prediction. The first column shows a predicted frame by our model, DeCOMPnet, and the subsequent columns show enlarged versions of a cropped region for different models. The frames with green border are graphically rendered, and those with red border are predicted by different models. In the scene in the first row, the pillows along with the bed are moving towards the camera. The car is moving left in the second scene. All scenes have camera motion in addition to object motion. We observe that other models fail to produce sharp predictions or retain the object shape, whereas our model has retained the shape and textures.

we warp the features of m_{n-k}^w and feed it to the masked correlation layers, along with the features of m_n . The masked correlation layers, as described in Eq. 3 and Eq. 4, output a cost volume which is then processed by subsequent partial convolution layers to estimate the residual flow at that scale. We estimate the final flow at two scales lower than the original resolution and upsample it by four times, as is popular in deep flow estimation models [52]. Network details are in the supplementary. We train the optical flow network \mathscr{F}_{Θ} , with trainable parameters Θ to estimate the flow from m_n to m_{n-k}^w as

$$\mathbf{u}_{n\to n-k}^{l} = \mathscr{F}_{\Theta}(m_n, m_{n-k}^{w}). \tag{7}$$

Loss functions: We train the network \mathscr{F}_{Θ} in an unsupervised fashion with a linear combination of photometric loss \mathscr{L}_{ph} and a smoothness loss \mathscr{L}_{smooth} . Specifically, we warp m_{n-k}^w using \mathbf{u}_{n-n-k}^l to reconstruct \hat{m}_n . Photometric loss is a combination of mean absolute error (MAE) and structural similarity (SSIM) [60] as

$$\mathscr{L}_{\rm ph} = \beta \| (m_n - \hat{m}_n) \odot o_n \|_1 + (1 - \beta) \frac{1 - \text{SSIM}(m_n \odot o_n, \hat{m}_n \odot o_n)}{2},$$
(8)

where, β is a scaling constant, o_n is the occlusion mask and \odot represents the element-wise product. The MAE and SSIM losses are computed in each of the *Z* planes and averaged.

Unsupervised optical flow algorithms [40] compute photometric loss in the non-occluded regions only using an occlusion mask o_n as in Eq. 8. The occlusion mask is typically computed using forward-backward consistency of the optical flow. We instead utilize the 3D representation of the scene and determine the occluded pixels as those which are hidden after warping m_n with $\mathbf{u}_{n\to n-k}^l$. Mathematically, we forward-warp m_n using $\mathbf{u}_{n\to n-k}^l$ to get \hat{m}_{n-k} . We compute a visibility mask for \hat{m}_{n-k} as

$$\hat{v}_{n-k}(\mathbf{x}, z) = \prod_{y=1}^{z-1} (1 - \hat{\alpha}_{n-k}(\mathbf{x}, y)).$$
(9)

We then backward-warp \hat{v}_{n-k} using $\mathbf{u}_{n\to n-k}^l$ to get \hat{v}_n . Finally, we compute the occlusion mask as

$$o_n = \mathbb{1}_{\{\hat{v}_n > 0.5\}}.$$
 (10)

A value of 0 in o_n indicates that the point is occluded. For the edgeaware smoothness loss, along with gradients of RGB, we also use gradients of alpha channel to weigh the smoothness term as

$$\mathscr{L}_{\text{smooth}} = (1 - \nabla \alpha_n) \cdot \exp(-a \cdot \nabla c_n) \cdot \nabla \mathbf{u}_{n \to n-k}^l, \quad (11)$$

where a is a scaling constant. Thus, our overall loss function is

$$\mathscr{L}_{of} = \mathscr{L}_{ph} + \lambda \mathscr{L}_{smooth}.$$
 (12)

Future flow prediction: We employ a linear motion model [7,8] to predict the future flow as

$$\hat{\mathbf{u}}_{n \to n+k'}^{l}(\mathbf{x}, z) = -\frac{k'}{k} \mathbf{u}_{n \to n-k}^{l}(\mathbf{x}, z).$$
(13)

Thus, to predict the future local motion, we first isolate the local motion between the past frames by nullifying the global motion between them and then estimate the local motion as 3D optical flow between the MPIs of the past frames. We then extrapolate the past motion to predict the future motion.

4.4 Disocclusion Infilling

As argued earlier, implementing Eq. 1 creates disocclusions. Hence we infill the disoccluded regions in $\hat{m}_{n+k'}^w$ using an approach similar to the one used by Srinivasan et al. [49]. We feed $\hat{m}_{n+k'}^w$ to a 3D U-Net and predict 2D infilling vectors in the disoccluded regions that point to known regions in the same plane of MPI. We then infill the disoccluded regions by copying the intensities and alpha from the locations pointed by the predicted infilling vectors to obtain $\hat{m}_{n+k'}$. Alpha-compositing $\hat{m}_{n+k'}$ generates the predicted frame $\hat{f}_{n+k'}$. We train the disocclusion infilling network with mean squared error loss between the predicted frame $\hat{f}_{n+k'}$ and the true frame $f_{n+k'}$. We find that the network fails to completely infill large disoccluded regions, leaving partially unfilled disoccluded regions. Hence, during inference, we iteratively infill the disoccluded regions g times by recursively feeding the infilled MPI to the network.

5 EXPERIMENTS

5.1 Datasets

Our Dataset: We develop a new dataset of videos with both camera and object motion due to the lack of any large scale datasets suitable for evaluating temporal view synthesis of dynamic scenes. We render the videos of our dataset with Blender using blend files from blendswap [1] and turbosquid [2] and add camera and object motion to the scenes. We add motion to the pre-existing scene objects or add new objects to the scene and animate them. Our dataset contains 200 diverse scenes of indoor environments such as hospital, kitchen, restaurant, and supermarket and outdoor environments like village, poolside, street, lake and so on. The scenes contain various moving objects such as books, chairs, tables, cars, airplanes, etc. For every scene, we generate four different camera trajectories covering

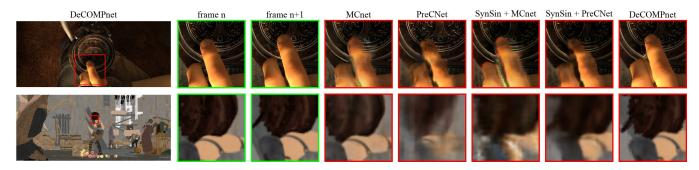


Figure 5: Qualitative comparisons on the MPI Sintel dataset for single frame prediction. The fingers are moving up in the first scene, and the girl is moving to the right in the second scene. We observe that our model has retained the shape of the objects, which the other models fail to.

Table 1: Quantitative comparison of different models on ours and MPI Sintel datasets for single frame prediction. Models indicated with * are a combination of view synthesis and video prediction models, that we design.

	Our Dataset				MPI Sintel			
Model	PSNR ↑	SSIM ↑	LPIPS ↓	ST-RRED↓	PSNR ↑	SSIM ↑	LPIPS ↓	ST-RRED↓
MCnet [59]	24.66	0.7813	0.2406	207	24.00	0.7511	0.2230	530
DPG [19]	28.24	0.8634	0.1091	71	20.00	0.6385	0.3056	1129
PreCNet [51]	24.86	0.8191	0.2409	244	25.60	0.7952	0.2463	571
SynSin [62] + MCnet*	26.87	0.8254	0.1567	92	25.67	0.8031	0.1639	315
SynSin + DPG*	27.30	0.8461	0.1268	74	23.77	0.7795	0.2520	600
SynSin + PreCNet*	26.81	0.8432	0.1508	100	25.92	0.8205	0.1581	330
DeCOMPnet	30.60	0.9314	0.0634	28	29.64	0.8975	0.1032	259

different parts of the scenes and different kinds of object motion. Each sequence has 12 frames rendered at full HD resolution (1920×1080) and 30 fps. Thus, our dataset consists of 800 videos with 9600 frames in total. For every frame in our dataset, we store the corresponding ground truth depth, camera pose, and camera intrinsics. We use 135 scenes for training and 65 for testing.

MPI-Sintel: The MPI-Sintel dataset [13], which is widely used for evaluating optical flow estimation algorithms, contains both camera and object movement and also provides the ground truth depth and camera poses. Thus, it can be used to evaluate temporal view synthesis models. Since the required ground truth is provided for the train set only, we further divide the train set into train and test sets. The videos have a resolution of 1024×436 at 24 frames per second. We use 13 scenes for training and 10 scenes for testing.

We experiment on synthetic datasets only and not on real world datasets since our problem formulation is motivated by use-cases in increasing the frame rate for graphical rendering. Thus, we assume that the depth is available.

5.2 Comparisons

We compare our model against a combination of video prediction and view synthesis models. We use MCnet [59], a popular video prediction model, PreCNet [51], a recent model based on predictive coding and DPG [19], a model based on flow prediction and disocclusion infilling. For all the models, we use four past frames. Therefore, the prediction of first few frames uses the true past frames and the subsequent predictions use the previously predicted frames.

Since the above methods do not make use of camera motion, we combine these video prediction models with a recent view synthesis model, SynSin [62]. We first incorporate the camera motion by warping the past frames f_n , f_{n-1} , f_{n-2} and f_{n-3} to the view of f_{n+1} using SynSin. We use the ablation model of SynSin, which uses true depth of the past frames. We then use video prediction models such as MCnet, DPG, or PreCNet on these warped frames to account for local motion and predict the desired frame. In order to guage the performance capability of this approach, we feed the warped

Table 2: Comparison of average endpoint error for the flows predicted by different ablated models, for single frame prediction.

Model	Endpoint Error
2D Flow	2.8
3D Flow w/o p-conv and mask-corr	2.0
3D Flow	1.7

 f_{n-1} and f_{n-3} to the video prediction model, although these are not available during frame rate upsampling.

We implement DPG ourselves and train the model on 256×256 patches on both datasets. For MCnet, PreCNet, and SynSin, we use the code and pretrained models provided by the authors and finetune them on both datasets. We test both the pretrained and the finetuned models and report the best performance.

Implementation details: We train the optical flow estimation network \mathscr{F}_{Θ} and the disocclusion infilling network separately due to GPU memory constraints. We initialize our flow estimation network using pretrained weights provided by ARFlow [33] and finetune it on the respective datasets. We modify the pretrained weights appropriately to work for 3D convolutions. We train both the networks for 10000 iterations with patches of size 256×256 and a batch size of 4. Please refer to supplementary for the architecture details of the networks. We set the hyper-parameters as $s_z = 1, Z = 4, \beta = 0.15, a = 10, \lambda = 10, g = 3$.

Evaluation Measures: We evaluate the predicted frames using various image quality measures such as peak signal-to-noise ratio (PSNR), structural similarity index (SSIM) [60] and LPIPS [69]. Further, since image quality measures do not evaluate temporal quality, we also employ a video quality assessment measure, ST-RRED [48] that measures both the spatial and temporal quality of the predicted frames. Since the focus of this work is not on predicting new regions entering the scene, we crop out 40 pixels on the top and bottom of the frames and 60 pixels on the left and right sides of the frames before evaluating the predictions.




Figure 6: Multi frame predictions by DeCOMPnet. The first column shows f_n at full resolution and the subsequent columns focus on a cropped region of f_{n-5} , f_n and the four predicted frames. The last column shows f_{n+5} for reference.

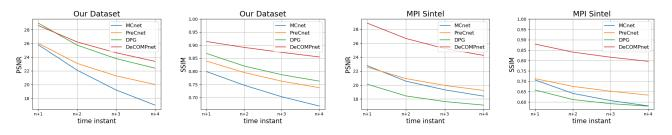


Figure 7: Quantitative comparison of the proposed DeCOMPnet against competing methods for multi frame prediction. The plots show average quality score for the predicted frames $\hat{f}_{n+1}, \hat{f}_{n+2}, \hat{f}_{n+3}$ and \hat{f}_{n+4} .

5.3 Single Frame Prediction

In single frame prediction, the goal is to predict every alternate frame and this can be studied by setting k = 2 in our problem definition. Specifically, to predict \hat{f}_{n+1} , we use f_n and f_{n-2} .

We first present examples of a few future frame predictions by DeCOMPnet and visualizations of outputs of various stages in our framework in Fig. 3. In particular, we show the outputs after predicting the object motion alone, \tilde{f}_{n+1}^{w} , and after incorporating the global motion. Since such outputs are in the MPI representation space, we use alpha-compositing to obtain the corresponding images.

We compare the quantitative results of DeCOMPnet against the competing methods in Table 1. Our model outperforms all the competing methods in terms of all the quality measures. The relatively lower ST-RRED scores for DeCOMPnet indicate that the predictions by our model are superior in temporal quality. We observe that most models perform better on our dataset than on the MPI-Sintel dataset in general. This may be because the MPI-Sintel dataset has complex motion to make it challenging for optical flow estimation, making it even more challenging for prediction. We also observe that combining SynSin with video prediction models improves their performances, except for DPG on our dataset. Since DPG is performing reasonably well, when combined with SynSin, the artifacts introduced by SynSin may lead to a decrease in performance. However, on the MPI-Sintel dataset, since the performance of DPG is lower, it benefits from using SynSin. Further, we note that even though the combination of view synthesis and video prediction models use the knowledge of the true frames f_{n-1} and f_{n-3} which are not available at test time, our model still shows superior performance.

We show the qualitative results of our model and the benchmarked models in Fig. 4 and Fig. 5. While other models introduce artifacts such as blur or distortions in the shape and texture of objects, De-COMPnet predicts the future frame reasonably well. To notice the temporal superiority of our model, view supplementary videos.

5.4 Multi Frame Prediction

We now analyze the ability of our model to predict multiple frames into the future. In particular, we study frame-rate upsampling by a factor of five times by setting k = 5. In our framework, we estimate the object motion $\mathbf{u}_{n\to n-5}^{l}$ only once, and compute the predicted motion for each of the future time steps using Eq. 13. We then use Eq. 1 to warp m_n to $\hat{m}_{n+1}^w, \hat{m}_{n+2}^w, \hat{m}_{n+3}^w$ and \hat{m}_{n+4}^w , which are then infilled and alpha composited to predict the future frames. For the benchmark comparison models, f_n, f_{n-1}, f_{n-2} and f_{n-3} are used to predict \hat{f}_{n+1} . Thus, compared to our model, the benchmarked models have the additional knowledge of f_{n-1}, f_{n-2} and f_{n-3} . Although, these frames are not available in practice, the goal of this experiment is to analyze the performance of this approach.

Fig. 6 compares example multi-frame predictions by DeCOMPnet with DPG and Fig. 7 shows average PSNR and SSIM for different models. We observe that DeCOMPnet outperforms all the competing models in terms of SSIM. In terms of PSNR, we are competitive with DPG in the prediction of \hat{f}_{n+1} on our dataset, despite DPG additionally using f_{n-1} , f_{n-2} and f_{n-3} . Further, DPG predictions are often blurry, which is not captured well by PSNR. Video comparisons are available in supplementary.

5.5 Ablations

2D vs 3D Flow Prediction: We compare our 3D flow prediction model against a 2D flow model by predicting 2D flow between the frames f_n and f_{n-2}^w . We use a model similar to the one described in Sect. 4.3 on frames with 2D convolutions and cost volumes. Note that this model still uses partial convolutions and masked correlation layers to handle holes in f_{n-2}^w . We also feed depth as input to the flow estimation network for a fair comparison. Owing to different ranges of depth across multiple scenes, we first normalize depth to the range [0,1], and then feed it to the flow estimation network. While the 2D model uses depth naively by concatenating depth with the input in an additional channel, the 3D model uses a more structured MPI representation. This comparison allows us to analyse




Figure 8: Qualitative comparison of 2D and 3D flow estimations for single frame prediction. The second and third columns show the input frames f_n , f_{n-2}^w to the flow estimation networks. Fourth, fifth and sixth columns visualize the x-y component of flows predicted by the models and the ground truth flow. The next three columns show the corresponding frames \tilde{f}_{n+1}^w reconstructed by applying local flow $\hat{\mathbf{u}}_{n\to n+1}^l$ on f_n . Notice the sharpness of 3D flow and the distortions in the background of the frame reconstructed with 2D flow as pointed by the blue arrow. Disoccluded regions are shown in black. Here we only visualize object motion prediction and do not show the final predicted frame. Global motion and infilling need to be applied on top of \tilde{f}_{n+1}^w as shown in Fig. 3 to obtain \hat{f}_{n+1} . Optical flow visualization is similar to Baker et al. [6].

Table 3: Performance bound analysis of different components of our model for single frame prediction. LMP: Local motion prediction; DI: Disocclusion infilling. Pred indicates flow prediction or infilling done by the network. GT indicates ground truth flow or infilling.

LMP	DI	Our D	ataset	MPI Sintel		
		PSNR ↑	SSIM ↑	PSNR ↑	SSIM ↑	
pred	pred	30.60	0.9314	29.64	0.8975	
GT	pred	30.67	0.9354	31.90	0.9426	
pred	GT	32.00	0.9377	30.35	0.9097	
GT	GT	33.53	0.9453	34.02	0.9613	

the importance of using MPIs for flow estimation.

We evaluate the flows predicted by 2D and 3D models using average endpoint error (AEPE) [33] for single frame prediction. For the test scenes in our dataset, we additionally render the optical flow corresponding to object motion alone and use it to compute the endpoint errors. Even though our model predicts 3D flow, we use the x-y components only to compute the AEPE. As argued earlier, estimating the object motion in 3D allows better matching of points, leading to a more accurate estimation of flow, even in x-y dimensions (see supplementary for more details).

From Table 2, we observe that estimating the flow in 3D using MPI reduces AEPE by 38%. Further, we observe in Fig. 8 that the flow predicted by our 3D model is sharper leading to undistorted reconstructions at the edges, in contrast to 2D flow.

Impact of partial convolutions and masked correlations: We study the impact of the partial convolution and masked correlation layers in DeCOMPnet by replacing them with standard 3D convolution and correlation layers. We evaluate the performance of object motion prediction using AEPE in Table 2. We observe that the proposed masked correlations and the use of partial convolutions to handle the sparsity in MPI representation lead to a significant improvement in the performance of object motion prediction.

5.6 Analysis of Performance Bounds

We now analyze the upper bound on the performance of our model components for single frame prediction. We establish an upper bound on the performance that can be achieved by improving the object motion prediction by replacing the predicted total motion with the true optical flow provided by the graphics renderer. We warp f_n with the ground truth optical flow to get \hat{f}_{n+1}^w and then create \hat{m}_{n+1}^w as explained in Sect. 4.1, which is then fed to the disocclusion infilling module. To upper bound the performance that can be achieved by improving the disocclusion infilling, we apply alpha compositing on \hat{m}_{n+1}^w and replace the disoccluded regions with true intensities from f_{n+1} . We also obtain a joint bound using both true optical flow and infilling with true intensities.

We see from Table 3 that the performance of our model is close to the upper bound on our dataset. The larger gap in the MPI-Sintel database could be attributed to the challenging motion trajectories. The non-perfect reconstruction performance of the bound in the last row of Table 3 may be due to splatting approximations in warping.

5.7 Timing Analysis

Our model takes 4.5s to predict a single full HD frame on an Intel Core i7-9700F CPU with 32GB RAM and NVIDIA RTX 2080 Ti GPU, whereas Blender typically takes about 5m-1h to render a single frame depending on the scene. On further analysis, we find that the convolutional layers in optical flow estimation and disocclusion infilling take about 70ms and 3ms, respectively. Thus a significant amount of time in our implementation is consumed by warping operations. However, it is possible to optimize warping as shown by Barnes et al. [10] and Waveren et al. [56], which use less than 10ms. Further, due to the sparsity of the MPI representation, at any given location, alpha will be 0 on Z - 1 planes. Although we ignore convolution layer outputs at locations where $\alpha = 0$, inference time can be further reduced by Z times by not convolving such points. With the above optimizations, the inference time of our model could reduce to less than 33ms, making it feasible for real-time use.

6 CONCLUSION

In this work, we propose a novel framework for temporal view synthesis of dynamic scenes in the context of causal frame-rate upsampling of videos. We account for camera and object motion sequentially, which allows our framework to exploit the availability of camera motion effectively. Further, we estimate and predict object motion in the 3D MPI representation using masked correlations and partial convolutions. Finally, we infill disocclusions in the warped MPIs and use alpha-compositing to render the predicted frames. To evaluate our model, we develop a new dataset that brings out the challenges in temporal view synthesis. In future, we plan to extend our framework to real-world videos where ground truth depth may be unavailable, which would be useful in remote presence applications.

ACKNOWLEDGMENTS

This work was supported in part by a grant from Qualcomm. The first author was supported by the Prime Minister's Research Fellowship awarded by the Ministry of Education, Government of India.

Supplement

The contents of this supplement include

- A. Video examples
- B. Use of MPI representation in 3D flow estimation
- C. Architecture details of optical flow estimation and disocclusion
 - infilling
- D. Miscellaneous items

A VIDEO EXAMPLES

While we compare the spatial quality of predictions by different models in Figs. 4 and 5 (in the main paper), we attach videos in this supplement to compare the temporal quality of predictions. Apart from our dataset, we additionally render a 5s video of a scene from our dataset at 30fps to qualitatively compare the performances of TVS models.

Single Frame Prediction: Here alternate frames in the video are rendered and the intermediate frames are predicted using previous frames. To predict f_{n+1} , our model uses f_n and f_{n-2} whereas the benchmarked models use f_n, f_{n-1}, f_{n-2} and f_{n-3} . Since rendered frames are available only for alternate time-instants, the predicted frames are recursively used to predict the subsequent frames i.e., to predict \hat{f}_{13} , inputs to the benchmark video prediction models are $f_{12}, \hat{f}_{11}, f_{10}$ and \hat{f}_{9} .

 city02_seq00_singleframe.mp4: Comparison between predictions of DeCOMPnet and DPG [19], which is the second best performing model on our dataset. We also show the ground truth video for reference. Since the alternate frames are graphically rendered, distortions in the DPG predicted frames appear as flickering artifacts in the video. Whereas, the video predicted by our model is smoother with minimal artifacts. The video is played at 30fps.

Multi Frame Prediction: Here, we set k = 5 to predict $\hat{f}_{n+1}, \hat{f}_{n+2}, \hat{f}_{n+3}$ and \hat{f}_{n+4} given f_n and f_{n-5} . Thus, in all the below videos, every 5th frame is rendered and all the intermediate frames are predicted.

- city02_seq00_singleframe.mp4: Compares the predictions of DeCOMPnet and DPG. Notice that DPG fails to predict proper motion, while our model is able to predict it reasonably well. The video is played at 30fps.
- shaman3_albedo_multiframe.mp4: Compares the predictions of DeCOMPnet and PreCNet. To clearly observe both object and camera motion between the frames, this video is played at 1fps. The video contains only five frames where the first frame is rendered and the next four frames are predicted.

Videos are available on our project webpage https: //nagabhushansn95.github.io/publications/2022/ DeCOMPnet.html.

B Use of MPI REPRESENTATION IN 3D FLOW ESTIMATION

We observe that MPI representations are more useful than RGB-D representations in determining the flow in the occluded regions. Determining the flow accurately in these regions is vital for predicting the future frames with minimal distortions. For example, consider a region in f_n that is occluded in f_{n-k}^w . Recall that occluded regions usually belong to the relative background. In such occluded regions, there are no matching pixels in the pair of frames, and luminance constancy fails. Thus, flow estimation in such regions is usually guided by the flow in its neighborhood through smoothness constraints. The neighborhood of an occluded region in an RGB-D representation contains both the relative foreground and background. Hence, the

flow estimated in such regions is a combination of the foreground and background flow, leading to distortions in the predicted frame (Fig. 8). However, the neighborhood of such occluded regions in an MPI plane contains only the relative background; hence, the estimated flow depends only on the flow of the background.

We further visualize this benefit in Fig. 8. In the example in the first row, the car (foreground) moves to the left, whereas the building (background) is stationary. The portion of the building to the immediate right of the car is visible in frame n, but hidden in frame n-2. The figure shows that the flow estimated in this occluded region with RGB-D representation is non-zero. As a result, this region of the building gets distorted (blue arrow) in the predicted next frame. However, the flow estimated with MPI representation is zero in this region, leading to an undistorted reconstruction of this region in the motion predicted frame.

C ARCHITECTURE DETAILS OF OPTICAL FLOW ESTIMA-TION AND DISOCCLUSION INFILLING

We use PWC-Net backbone for optical flow estimation.

- 1. We first extract 3D features from the MPIs m_n and m_{n-2}^w using the network described in Table 4.
- 2. The estimated flow from previous scale is upsampled by 2. At the lowest scale, previous flow is taken as zero.
- 3. The features of m_{n-2}^w at the given scale are warped using the upsampled flow.
- 4. The features of m_n and the warped features of m_{n-2}^w at the given scale are passed through a masked correlation layer (Eq.3 and Eq.4) to compute a cost volume.
- 5. The features of m_n are also processed with a $1 \times 1 \times 1$ partial convolution layer to reduce the number of channels to 32.
- 6. The cost volume from step 3 and the processed features from step 4 are concatenated along with the flow estimated from previous scale. The concatenated volume is then fed to the network described in Table 5 to estimate the residual flow at the given scale. Output activation is linear for the first two channels and softmax on the last $(2s_z + 1)$ channels. Note that these flow estimation layers share the weights across all the scales.
- Steps 2–6 are repeated for each scale except the last two scales. In the last two scales, the flow from previous scale is simply upsampled without computing any residual flow.

As is typical in multiscale flow estimation, we estimate absolute flow in only the lowest scale and estimate only the residual flow in higher scales. Let (\mathbf{a}_1, b_1) be the estimated flow from the previous scale and $(\tilde{\mathbf{a}}_2, \tilde{b}_2)$ be the residual flow estimated in the subsequent scale. We compute the effective flow, (\mathbf{a}_2, b_2) , as

$$\mathbf{a}_{2}\left(\mathbf{x},z\right) = \mathbf{a}_{1}\left(\mathbf{x},z\right) + \tilde{\mathbf{a}}_{2}\left(\mathbf{x},z\right)$$
(14)

$$b_{2}(\mathbf{x},z) = \mathbb{E}_{\tilde{b}_{2}}\left[b_{1}\left(\mathbf{x} + \tilde{\mathbf{a}}_{2}\left(\mathbf{x},z\right), z + z'\right)\right], \quad (15)$$

where z' is the estimated difference in the index of the MPI planes as described in Sect. 4.3. \mathbb{E} is the expectation operator. The flow at the final scale is then converted to a real-valued 3D flow using Eq. 5.

Table 6 shows the architecture of the U-Net used for disocclusion infilling.

id	layer	kernel size	no. of output filters	stride	padding	activation
1a	p-conv3d	(3, 3, 3)	16	(2, 2, 1)	(1, 1, 1)	Leaky ReLU
1b	p-conv3d	(3, 3, 3)	16	(1, 1, 1)	(1, 1, 1)	Leaky ReLU
2a	p-conv3d	(3, 3, 3)	32	(2, 2, 1)	(1, 1, 1)	Leaky ReLU
2b	p-conv3d	(3, 3, 3)	32	(1, 1, 1)	(1, 1, 1)	Leaky ReLU
3a	p-conv3d	(3, 3, 3)	64	(2, 2, 1)	(1, 1, 1)	Leaky ReLU
3b	p-conv3d	(3, 3, 3)	64	(1, 1, 1)	(1, 1, 1)	Leaky ReLU
4a	p-conv3d	(3, 3, 3)	96	(2, 2, 1)	(1, 1, 1)	Leaky ReLU
4b	p-conv3d	(3, 3, 3)	96	(1, 1, 1)	(1, 1, 1)	Leaky ReLU
5a	p-conv3d	(3, 3, 3)	128	(2, 2, 1)	(1, 1, 1)	Leaky ReLU
5b	p-conv3d	(3, 3, 3)	128	(1, 1, 1)	(1, 1, 1)	Leaky ReLU
6a	p-conv3d	(3, 3, 3)	192	(2, 2, 1)	(1, 1, 1)	Leaky ReLU
6b	p-conv3d	(3, 3, 3)	192	(1, 1, 1)	(1, 1, 1)	Leaky ReLU

Table 4: Details of the feature extraction network for optical flow estimation.

id	layer	kernel size	no. of output filters	skip connection	stride	padding	activation
1	p-conv3d	(3, 3, 3)	128	-	(1, 1, 1)	(1, 1, 1)	Leaky ReLU
2	p-conv3d	(3, 3, 3)	128	-	(1, 1, 1)	(1, 1, 1)	Leaky ReLU
3	p-conv3d	(3, 3, 3)	96	1	(1, 1, 1)	(1, 1, 1)	Leaky ReLU
4	p-conv3d	(3, 3, 3)	64	2	(1, 1, 1)	(1, 1, 1)	Leaky ReLU
5	p-conv3d	(3, 3, 3)	32	3	(1, 1, 1)	(1, 1, 1)	Leaky ReLU
6	p-conv3d	(3, 3, 3)	$2 + (2 s_z + 1)$	4	(1, 1, 1)	(1, 1, 1)	$Linear(2) + Softmax(2s_z + 1)$

Table 5: Details of the network that estimates flow from cost volume. Skip connection: id of the layer whose output is concatenated with the input at the current layer.

id	layer	kernel size	no. of output filters	skip connection	stride	padding	activation
1	conv3d	(7, 7, 7)	32	-	(1, 1, 1)	(3, 3, 3)	ReLU
2	conv3d	(5, 5, 5)	64	-	(2, 2, 1)	(2, 2, 2)	ReLU
3	conv3d	(3, 3, 3)	128	-	(2, 2, 1)	(1, 1, 1)	ReLU
4	conv3d	(3, 3, 3)	128	-	(2, 2, 1)	(1, 1, 1)	ReLU
5	conv3d	(3, 3, 3)	128	-	(2, 2, 1)	(1, 1, 1)	ReLU
6	conv3d	(3, 3, 3)	128	4	(0.5, 0.5, 1)	(1, 1, 1)	ReLU
7	conv3d	(3, 3, 3)	64	3	(0.5, 0.5, 1)	(1, 1, 1)	ReLU
8	conv3d	(3, 3, 3)	32	2	(0.5, 0.5, 1)	(1, 1, 1)	ReLU
9	conv3d	(3, 3, 3)	2	1	(0.5, 0.5, 1)	(1, 1, 1)	Linear

Table 6: Details of the disocclusion infilling network. Skip connection: id of the layer whose output is concatenated with the input at the current layer. Fractional strides represent upsampling followed by skip connection and the convolution layer.

D MISCELLANEOUS ITEMS

D.1 Choice of Hyper Parameters

- We set the number of MPI planes Z = 4 due to memory constraints in our implementation. A higher value of Z would likely improve the performance. As argued in Sect. 5.8, with sparse convolutions, increasing Z would have little impact on memory and speed.
- We empirically find that $s_z = 1$ gives reasonable performance.
- β in Eq. 7 balances the MAE and SSIM loss and we set it to 0.15, as common in the literature [20].
- *a* in Eq. 10 controls the level of smoothness constraint on the estimated flow. We set *a* = 10 as suggested by Liu et al. [33].
- λ in Eq. 11 balances the two loss terms. Through a coarse grid search, we set λ = 10.
- During inference, we run disocclusion infilling iteratively for g = 3 following Kanchana et al. [23].

REFERENCES

- Blend swap. https://www.blendswap.com. Accessed: 07-Nov-2021.
- [2] Turbosquid. https://www.turbosquid.com/. Accessed: 07-Nov-2021.
- [3] V. Aksoy and D. Beeler. Introducing asw 2.0: Better accuracy, lower latency. https://www.oculus.com/blog/ introducing-asw-2-point-O-better-accuracy-lower-latency/, 2019. Accessed: 24-June-2021.
- [4] M. Antonov. Asynchronous timewarp examined. https://developer.oculus.com/blog/ asynchronous-timewarp-examined, 2015. Accessed: 24-June-2021.
- [5] M. Babaeizadeh, C. Finn, D. Erhan, R. H. Campbell, and S. Levine. Stochastic variational video prediction. In *Proceedings of the International Conference on Learning Representations (ICLR)*, 2018.
- [6] S. Baker, D. Scharstein, J. Lewis, S. Roth, M. J. Black, and R. Szeliski. A database and evaluation methodology for optical flow. *International Journal of Computer Vision (IJCV)*, 92(1):1–31, 2011.
- [7] W. Bao, W.-S. Lai, C. Ma, X. Zhang, Z. Gao, and M.-H. Yang. Depthaware video frame interpolation. In *Proceedings of the IEEE Conference on Computer Vision and Pattern Recognition (CVPR)*, 2019.
- [8] W. Bao, W.-S. Lai, X. Zhang, Z. Gao, and M.-H. Yang. Memc-net: Motion estimation and motion compensation driven neural network for video interpolation and enhancement. *IEEE Transactions on Pattern Analysis and Machine Intelligence (TPAMI)*, 43(3):933–948, 2021.
- [9] C. Barnes, E. Shechtman, A. Finkelstein, and D. B. Goldman. Patchmatch: A randomized correspondence algorithm for structural image editing. ACM Transactions on Graphics (TOG), 28(3):24, 2009.
- [10] R. M. Barnes. A positional timewarp accelerator for mobile virtual reality devices. 2017.
- [11] D. Beeler. Asynchronous spacewarp. https://developer.oculus. com/blog/asynchronous-spacewarp, 2016. Accessed: 24-June-2021.
- [12] D. Beeler and A. Gosalia. Asynchronous timewarp on oculus rift. https://developer.oculus.com/blog/ asynchronous-timewarp-on-oculus-rift, 2016. Accessed: 24-June-2021.
- [13] D. J. Butler, J. Wulff, G. B. Stanley, and M. J. Black. A naturalistic open source movie for optical flow evaluation. In *Proceedings of the European Conference on Computer Vision (ECCV)*, 2012.
- [14] J.-H. Cho, W. Song, H. Choi, and T. Kim. Hole filling method for depth image based rendering based on boundary decision. *IEEE Signal Processing Letters (SPL)*, 24(3):329–333, 2017.
- [15] A. Criminisi, P. Pérez, and K. Toyama. Region filling and object removal by exemplar-based image inpainting. *IEEE Transactions on Image Processing (TIP)*, 13(9):1200–1212, 2004.

- [16] E. Denton and R. Fergus. Stochastic video generation with a learned prior. In *Proceedings of the International Conference on Machine Learning (ICML)*, 2018.
- [17] C. Finn, I. Goodfellow, and S. Levine. Unsupervised learning for physical interaction through video prediction. In *Proceedings of the Advances in Neural Information Processing Systems (NeurIPS)*, 2016.
- [18] C. Gao, A. Saraf, J. Kopf, and J.-B. Huang. Dynamic view synthesis from dynamic monocular video. *arXiv e-prints*, p. arXiv:2105.06468, may 2021.
- [19] H. Gao, H. Xu, Q.-Z. Cai, R. Wang, F. Yu, and T. Darrell. Disentangling propagation and generation for video prediction. In *Proceedings of the IEEE International Conference on Computer Vision (ICCV)*, 2019.
- [20] C. Godard, O. Mac Aodha, and G. J. Brostow. Unsupervised monocular depth estimation with left-right consistency. In *Proceedings of the IEEE Conference on Computer Vision and Pattern Recognition (CVPR)*, 2017.
- [21] B. K. P. Horn and B. G. Schunck. Determining optical flow. Artificial intelligence, 17(1-3):185–203, 1981.
- [22] S. Iizuka, E. Simo-Serra, and H. Ishikawa. Globally and locally consistent image completion. ACM Transactions on Graphics (TOG), 36(4):1–14, jul 2017.
- [23] V. Kanchana, N. Somraj, S. Yadwad, and R. Soundararajan. Revealing disocclusions in temporal view synthesis through infilling vector prediction. In *Proceedings of the IEEE Winter Conference on Applications* of Computer Vision (WACV), 2022.
- [24] D. Kim, S. Woo, J.-Y. Lee, and I. S. Kweon. Deep video inpainting. In Proceedings of the IEEE Conference on Computer Vision and Pattern Recognition (CVPR), 2019.
- [25] A. X. Lee, R. Zhang, F. Ebert, P. Abbeel, C. Finn, and S. Levine. Stochastic adversarial video prediction. arXiv e-prints, p. arXiv:1804.01523, 2018.
- [26] S. Lee, S. W. Oh, D. Won, and S. J. Kim. Copy-and-paste networks for deep video inpainting. In *Proceedings of the IEEE International Conference on Computer Vision (ICCV)*, 2019.
- [27] A. Leiby. Interleaved reprojection now enabled for all applications by default. https://steamcommunity.com/app/358720/ discussions/0/385429254937377076/, 2016. Accessed: 12-October-2021.
- [28] J. Li, Z. Feng, Q. She, H. Ding, C. Wang, and G. H. Lee. MINE: Towards continuous depth mpi with nerf for novel view synthesis. In *Proceedings of the IEEE International Conference on Computer Vision* (ICCV), 2021.
- [29] Z. Li, S. Niklaus, N. Snavely, and O. Wang. Neural scene flow fields for space-time view synthesis of dynamic scenes. In *Proceedings of* the IEEE Conference on Computer Vision and Pattern Recognition (CVPR), 2021.
- [30] K.-E. Lin, L. Xiao, F. Liu, G. Yang, and R. Ramamoorthi. Deep 3d mask volume for view synthesis of dynamic scenes. In *Proceedings of* the IEEE International Conference on Computer Vision (ICCV), 2021.
- [31] B. Liu, Y. Chen, S. Liu, and H.-S. Kim. Deep learning in latent space for video prediction and compression. In *Proceedings of the IEEE Conference on Computer Vision and Pattern Recognition (CVPR)*, 2021.
- [32] G. Liu, F. A. Reda, K. J. Shih, T.-C. Wang, A. Tao, and B. Catanzaro. Image inpainting for irregular holes using partial convolutions. In *Proceedings of the European Conference on Computer Vision (ECCV)*, 2018.
- [33] L. Liu, J. Zhang, R. He, Y. Liu, Y. Wang, Y. Tai, D. Luo, C. Wang, J. Li, and F. Huang. Learning by analogy: Reliable supervision from transformations for unsupervised optical flow estimation. In *Proceedings* of the IEEE Conference on Computer Vision and Pattern Recognition (CVPR), 2020.
- [34] W. Liu, W. Luo, D. Lian, and S. Gao. Future frame prediction for anomaly detection - a new baseline. In *Proceedings of the IEEE Conference on Computer Vision and Pattern Recognition (CVPR)*, 2018.
- [35] W. Lotter, G. Kreiman, and D. Cox. Deep predictive coding networks for video prediction and unsupervised learning. In *Proceedings of the International Conference on Learning Representations (ICLR)*, 2017.
- [36] B. D. Lucas and T. Kanade. An iterative image registration technique

with an application to stereo vision. 1981.

- [37] G. Luo, Y. Zhu, Z. Li, and L. Zhang. A hole filling approach based on background reconstruction for view synthesis in 3d video. In Proceedings of the IEEE Conference on Computer Vision and Pattern Recognition (CVPR), 2016.
- [38] G. Luo, Y. Zhu, Z. Weng, and Z. Li. A disocclusion inpainting framework for depth-based view synthesis. *IEEE Transactions on Pattern Analysis and Machine Intelligence (TPAMI)*, 42(6):1289–1302, 2020.
- [39] M. Mathieu, C. Couprie, and Y. LeCun. Deep multi-scale video prediction beyond mean square error. In *Proceedings of the International Conference on Learning Representations (ICLR)*, 2016.
- [40] S. Meister, J. Hur, and S. Roth. UnFlow: Unsupervised learning of optical flow with a bidirectional census loss. In *Proceedings of the* AAAI Conference on Artificial Intelligence (AAAI), 2018.
- [41] B. Mildenhall, P. P. Srinivasan, M. Tancik, J. T. Barron, R. Ramamoorthi, and R. Ng. Nerf: Representing scenes as neural radiance fields for view synthesis. In *Proceedings of the European Conference on Computer Vision (ECCV)*, 2020.
- [42] K. Nazeri, E. Ng, T. Joseph, F. Qureshi, and M. Ebrahimi. EdgeConnect: Structure guided image inpainting using edge prediction. In *Proceedings of the IEEE International Conference on Computer Vision* (ICCV) Workshop, 2019.
- [43] S. Oprea, P. Martinez-Gonzalez, A. Garcia-Garcia, J. A. Castro-Vargas, S. Orts-Escolano, J. Garcia-Rodriguez, and A. Argyros. A review on deep learning techniques for video prediction. *IEEE Transactions on Pattern Analysis and Machine Intelligence (TPAMI)*, 2020.
- [44] K. Park, U. Sinha, P. Hedman, J. T. Barron, S. Bouaziz, D. B. Goldman, R. Martin-Brualla, and S. M. Seitz. HyperNeRF: A higher-dimensional representation for topologically varying neural radiance fields. *arXiv e-prints*, p. arXiv:2106.13228, jun 2021.
- [45] D. Pathak, P. Krahenbuhl, J. Donahue, T. Darrell, and A. A. Efros. Context encoders: Feature learning by inpainting. In *Proceedings of the IEEE Conference on Computer Vision and Pattern Recognition* (CVPR), 2016.
- [46] M. Sarkar, D. Ghose, and A. Bala. Decomposing camera and object motion for an improved video sequence prediction. In *Proceedings* of the Advances in Neural Information Processing Systems (NeurIPS) Workshop on Pre-registration in Machine Learning, 2021.
- [47] M.-L. Shih, S.-Y. Su, J. Kopf, and J.-B. Huang. 3d photography using context-aware layered depth inpainting. In *Proceedings of the IEEE Conference on Computer Vision and Pattern Recognition (CVPR)*, 2020.
- [48] R. Soundararajan and A. C. Bovik. Video quality assessment by reduced reference spatio-temporal entropic differencing. *IEEE Transactions on Circuits and Systems for Video Technology (TCSVT)*, 23(4):684–694, 2013.
- [49] P. P. Srinivasan, R. Tucker, J. T. Barron, R. Ramamoorthi, R. Ng, and N. Snavely. Pushing the boundaries of view extrapolation with multiplane images. In *Proceedings of the IEEE Conference on Computer Vision and Pattern Recognition (CVPR)*, 2019.
- [50] N. Srivastava, E. Mansimov, and R. Salakhudinov. Unsupervised learning of video representations using LSTMs. In *Proceedings of the International Conference on Machine Learning (ICML)*, 2015.
- [51] Z. Straka, T. Svoboda, and M. Hoffmann. PreCNet: Next frame video prediction based on predictive coding. arXiv e-prints, p. arXiv:2004.14878, apr 2020.
- [52] D. Sun, X. Yang, M.-Y. Liu, and J. Kautz. PWC-Net: CNNs for optical flow using pyramid, warping, and cost volume. In *Proceedings of* the IEEE Conference on Computer Vision and Pattern Recognition (CVPR), 2018.
- [53] R. Tucker and N. Snavely. Single-view view synthesis with multiplane images. In Proceedings of the IEEE Conference on Computer Vision and Pattern Recognition (CVPR), 2020.
- [54] S. Tulsiani, R. Tucker, and N. Snavely. Layer-structured 3d scene inference via view synthesis. In *Proceedings of the European Conference* on Computer Vision (ECCV), 2018.
- [55] S. Tulyakov, M.-Y. Liu, X. Yang, and J. Kautz. MoCoGAN: Decomposing motion and content for video generation. In *Proceedings of the IEEE Conference on Computer Vision and Pattern Recognition* (CVPR), 2018.

- [56] J. M. P. van Waveren. The asynchronous time warp for virtual reality on consumer hardware. In *Proceedings of the ACM Conference on Virtual Reality Software and Technology*, 2016. doi: 10.1145/2993369. 2993375
- [57] S. Vedula, S. Baker, P. Rander, R. Collins, and T. Kanade. Threedimensional scene flow. In *Proceedings of the IEEE International Conference on Computer Vision (ICCV)*, 1999.
- [58] R. Villegas, A. Pathak, H. Kannan, D. Erhan, Q. V. Le, and H. Lee. High fidelity video prediction with large stochastic recurrent neural networks. In *Proceedings of the Advances in Neural Information Processing Systems (NeurIPS)*, 2019.
- [59] R. Villegas, J. Yang, S. Hong, X. Lin, and H. Lee. Decomposing motion and content for natural video sequence prediction. In *Proceedings of the International Conference on Learning Representations (ICLR)*, 2017.
- [60] Z. Wang, A. C. Bovik, H. R. Sheikh, and E. P. Simoncelli. Image quality assessment: from error visibility to structural similarity. *IEEE Transactions on Image Processing (TIP)*, 13(4):600–612, 2004.
- [61] Y. Wexler, E. Shechtman, and M. Irani. Space-time completion of video. *IEEE Transactions on Pattern Analysis and Machine Intelligence* (*TPAMI*), 29(3):463–476, 2007.
- [62] O. Wiles, G. Gkioxari, R. Szeliski, and J. Johnson. Synsin: End-toend view synthesis from a single image. In *Proceedings of the IEEE Conference on Computer Vision and Pattern Recognition (CVPR)*, 2020.
- [63] Y. Wu, R. Gao, J. Park, and Q. Chen. Future video synthesis with object motion prediction. In *Proceedings of the IEEE Conference on Computer Vision and Pattern Recognition (CVPR)*, 2020.
- [64] W. Xing and J. Chen. Temporal-MPI: Enabling multi-plane images for dynamic scene modelling via temporal basis learning. *arXiv e-prints*, p. arXiv:2111.10533, 2021.
- [65] R. Xu, X. Li, B. Zhou, and C. C. Loy. Deep flow-guided video inpainting. In Proceedings of the IEEE Conference on Computer Vision and Pattern Recognition (CVPR), 2019.
- [66] G. Yang and D. Ramanan. Upgrading optical flow to 3d scene flow through optical expansion. In *Proceedings of the IEEE Conference on Computer Vision and Pattern Recognition (CVPR)*, 2020.
- [67] J. S. Yoon, K. Kim, O. Gallo, H. S. Park, and J. Kautz. Novel view synthesis of dynamic scenes with globally coherent depths from a monocular camera. In *Proceedings of the IEEE Conference on Computer Vision and Pattern Recognition (CVPR)*, 2020.
- [68] J. Yu, Z. Lin, J. Yang, X. Shen, X. Lu, and T. S. Huang. Free-form image inpainting with gated convolution. In *Proceedings of the IEEE International Conference on Computer Vision (ICCV)*, 2019.
- [69] R. Zhang, P. Isola, A. A. Efros, E. Shechtman, and O. Wang. The unreasonable effectiveness of deep features as a perceptual metric. In *Proceedings of the IEEE Conference on Computer Vision and Pattern Recognition (CVPR)*, 2018.
- [70] T. Zhou, R. Tucker, J. Flynn, G. Fyffe, and N. Snavely. Stereo magnification: Learning view synthesis using multiplane images. ACM *Transactions on Graphics (TOG)*, 37(4), jul 2018.
- [71] T. Zhou, S. Tulsiani, W. Sun, J. Malik, and A. A. Efros. View synthesis by appearance flow. In *Proceedings of the European Conference on Computer Vision (ECCV)*, 2016.