A Scalable, Interpretable, Verifiable & Differentiable Logic Gate Convolutional Neural Network Architecture From Truth Tables

Adrien Benamira¹ Tristan Guérand¹ Thomas Peyrin¹ Trevor Yap¹ Bryan Hooi²

Abstract

We propose \mathcal{T} ruth \mathcal{T} able net ($\mathcal{T}\mathcal{T}$ net), a novel Convolutional Neural Network (CNN) architecture that addresses, by design, the open challenges of interpretability, formal verification, and logic gate conversion. TT net is built using CNNs' filters that are equivalent to tractable truth tables and that we call Learning Truth Table (LTT) blocks. The dual form of LTT blocks allows the truth tables to be easily trained with gradient descent and makes these CNNs easy to interpret, verify and infer. Specifically, \mathcal{TT} net is a deep CNN model that can be automatically represented, after posttraining transformation, as a sum of Boolean decision trees, or as a sum of Disjunctive/Conjunctive Normal Form (DNF/CNF) formulas, or as a compact Boolean logic circuit. We demonstrate the effectiveness and scalability of \mathcal{TT} net on multiple datasets, showing comparable interpretability to decision trees, fast complete/sound formal verification, and scalable logic gate representation, all compared to state-of-the-art methods. We believe this work represents a step towards making CNNs more transparent and trustworthy for real-world critical applications.

1. Introduction

Deep Convolutional Neural Networks (DCNNs) have been widely and successfully applied in various tasks in the field of machine learning. However, despite their achievements, there are still issues that need to be addressed. In this paper, we focus on three major challenges of DCNNs: 1) Global and exact interpretability, 2) Complete and sound formal verification, 3) Differentiable logic gates CNNs.

1.1. Related works

Global and exact interpretability. Interpretability is crucial for understanding the decision-making process of the trained model, particularly in security-sensitive applications (Osoba & Welser IV, 2017). Decision trees are widely used in scenarios requiring high interpretability (Bertsimas & Dunn, 2017) as they produce all the rules, i.e. the global nature of interpretability, that permit the exact computation of the output model result, i.e. the exact nature of interpretability. In recent years, there has been a growing interest in developing DNNs that are as globally and exactly interpretable as rule-based models (Wang et al., 2021b; Yang et al., 2021), including a NeurIPS 2021 spotlight paper (Agarwal et al., 2020). To date, there is no family of convolutional DNNs that are globally and exactly interpretable as decision trees by design, without the need for an explainer (which often offers local and inexact explanations (Ribeiro et al., 2016; 2018)).

Complete and sound formal verification. Formal verification is a critical aspect in ensuring the soundness and completeness of neural network properties, particularly for safety-critical applications (Driscoll, 2020). Conventional verifiers work with real-valued networks, but they face scalability challenges e.g. hundreds of seconds to verify an MNIST image property (Müller et al., 2022) and provide no guarantees of correctness due to floating point errors (Jia & Rinard, 2021a). Therefore, developing an efficient DNNs verification process is an important topic, as evidenced by the $\alpha - \beta$ -Crown paper (Xu et al., 2020b; Wang et al., 2021a) and the winner of the Verification Neural Network competition (Bak et al., 2021). In this work, instead of designing a new general verification method for DCNNs, we propose the first architecture that can be fast and correctly verified with any SAT verification solver (Roussel & Manquinho, 2009). This research direction is attracting interest, as exemplified by (Jia & Rinard, 2020), who strives to show that Binary Neural Networks (BNNs (Hubara et al., 2016)) are faster to verify if a specific SAT solver is designed, e.g. less than a second to verify an MNIST image property.

Differentiable logic gates CNNs. Logic gates DNN representation is essential for deploying compact DNNs on resource-constrained devices (Wang et al., 2019). These

¹Nanyang Technological University, Singapore ²National University of Singapore, Singapore. Correspondence to: Adrien Benamira <adrien002@e.ntu.edu.sg>.

logic gate networks consist of logic "AND" and "OR" gates, denoted \land and \lor respectively (Darwiche & Marquis, 2002), which allow very fast execution. However, the challenge in learning logic gate networks is that they are typically nondifferentiable, making them difficult to train with gradient descent (Rumelhart et al., 1986). To date, there is no family of differentiable convolutional DNNs logic gates, and as stated in (Petersen et al., 2022): "Convolutional logic gate networks [...] are interesting and important directions for future research."

Overall strategy. Among all the families of possible DCNN models, some are easier to manipulate than others. A perfect example is BNNs (Hubara et al., 2016), which by binarizing the architecture, manage to find a friendly DCNN architecture that makes a lot of open problems easier (Jia & Rinard, 2020). In this paper, we propose to follow the same strategy. We address the three open challenges presented above by introducing the first DCNN family that is specifically designed to be (i) as interpretable as a sum of Boolean decision trees, (ii) amenable to fast complete/sound verification using any SAT solver, (iii) easily differentiable with standard machine learning framework and capable of compact logic gate CNN representation, finally (iv) scalable to large datasets.

1.2. Our work

Our contributions. In this paper, we introduce an architecture, TT net, that addresses these open questions by providing a CNN filter model that is transformable into a compact truth table representation by design. TT net utilizes a novel building block called Learning Truth Table (LTT) block, which combines the dual form of tractable truth tables and CNNs, allowing for truth tables to be easily trained and optimized with standard machine learning libraries. The LTT blocks enable TT net to be represented as a sum of truth tables, or a sum of DNF/CNF formulas, or sum of Boolean decision trees, or as a compact Boolean logic gate circuit, and the conversion is automatic after training. We hope that LLT block can bridge the gap between logic symbolic Boolean AI and Deep Learning (Marques-Silva, 2022; Shi et al., 2020; Yu et al., 2021; Choi et al., 2017)

To address global and exact interpretability, TT net is designed to provide a clear and concise representation of the decision-making process of the network in the form of a sum of Boolean decisions trees ¹ (claim 1A). We also describe an automatic process for human knowledge injection (claim 1B), a unique feature that is essential for critical applications.

To address sound & complete formal verification, TT net is designed to support fast property verification using generic

SAT solvers. This allows for the formal verification of the network's properties in dozens of milliseconds, which is about 10^3 times faster than $\alpha - \beta$ -Crown (Xu et al., 2020b; Wang et al., 2021a), the state-of-the-art DNN verification solver and the winner of the VNN competition (Bak et al., 2021). (claim 2A). We also provide a comparison with BNNs verification (Jia & Rinard, 2020; Narodytska et al., 2019b). We demonstrate that our method is slightly more accurate in low noise cases and faster in all scenarios, whereas BNNs require a specific SAT solver, we do not. (claim 2B).

To address CNN differentiable logic gate representation, \mathcal{TT} net is built upon CNN-based blocks, LTT blocks, that are transformable into logic gate circuits - as desired by (Petersen et al., 2022). Our results demonstrate more compact and accurate model on tabular datasets than (Petersen et al., 2022), while being as compact as the (Petersen et al., 2022) on MNIST, with a slightly lower accuracy and a shorter training time (claim 3A). Additionally, we show that our approach is more scalable in terms of accuracy and training time, achieving 70.2% on CIFAR-10 with less than an hour of training. It represents an 8% improvement and 270 times faster training than (Petersen et al., 2022) approach, at the cost of being less compact (claim 3B).

Our (claim 4) is that we demonstrate TT net can achieve ImageNet classification task as previous works such as XnorNet (Rastegari et al., 2016) and the BNN original paper (Hubara et al., 2016).

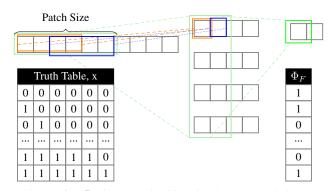
Outline. In Section 2, we provide a comprehensive overview of the relevant background in the field of Boolean logic and formal verification. In Section 3, we introduce the design principles and architecture of TT net model. In Section 4, we provide a thorough evaluation of the performance of our model on various datasets, demonstrating its effectiveness in addressing the three open challenges highlighted above. We also discuss the opportunities for further research and we conclude in Section 5. A glossary can be find in Appendix G.

2. Background

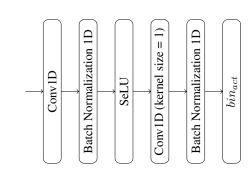
Boolean logic. A truth table is a mathematical representation of the output of a Boolean function for all possible input combinations. It can therefore be obtained when the corresponding Boolean function is tractable. Note that the Boolean function of a BNN is generally not tractable as the input size of the function is too large. A truth table can be expressed in Conjunctive Normal Form (CNF) or Disjunctive Normal Form (DNF)², both being standard forms to

¹Linear models, shallow decision trees and TT net are interpretable only if the features they are trained on are interpretable.

²A CNF is a conjunction of a set of clauses: $\Phi = (c_1 \land \cdots \land c_m)$, where each clause c_j is a disjunction of some literals $c_j = l_{j1} \lor \cdots \lor l_{jr}$. A DNF is a disjunction of a set of clauses: $\Phi = (c_1 \lor \cdots \lor c_m)$, where each clause c_j is a conjunction of some literals $c_j = l_{j1} \land \cdots \land l_{jr}$.



(a) Converting Φ_F into a truth table. The above example has two layers: the first one has parameters (input channel, output channel, kernel size, stride) = (1, 4, 4, 2), while the second (4, 1, 2, 2). The patch size of Φ_F is 6 (i.e. green box) since the output feature (i.e. light green box) requires 6 input entries (orange and blue boxes).



(b) Architecture description of one family of LTT block in 1 dimension: Expanding AutoEncoder LTT (E-AE LTT). Such a computation is showcased in Figure 1a. LTT block inputs are always binary.

Figure 1. A Learning Truth Table (LTT) block. The intermediate values and weights are floating points, input/output values are binary. We hope that LLT block can bridge the gap between logic symbolic Boolean AI and deep learning.

represent a Boolean function, especially in formal verification. Each DNF equation becomes a rule if it is evaluated to a space position: see **Example 1B** in Section 3.2.1. A Boolean circuit is a physical or mathematical representation of a Boolean function, made up of interconnected logic gates that implement the rules (Arora & Barak, 2009; Klir et al., 1997).

Formal verification. Complete and sound property verification of SAT-convertible DNNs has been presented in (Narodytska et al., 2018), where a precondition is placed on the inputs, a property is placed on the outputs, and a CNF relation is defined between inputs and outputs. An application example of property verification is to check for the existence of an adversarial perturbation in a trained DNN. In this case, the precondition defines an ϵ -ball of valid perturbations around the original image, and the property states that the classification should not change under these small perturbations. Thus, we distinguish the traditional "natural accuracy" from the "verified accuracy", the latter measuring the fraction of predictions that remain correct for all adversarial attacks within the perturbation constraints. We give formal definitions in Appendix A, examples in Appendix E.5.

3. Truth Table deep convolutional neural network

In this section, we introduce TT net. We also provide a companion video that illustrates our design principles. Appendix B offers complementary details on the architecture.

3.1. General

We propose a DCNN architecture for security applications. We argue that while recent developments in DNN architecture have focused on improving performance (Vaswani et al., 2017; Brown et al., 2020; Dosovitskiy et al., 2020), the resulting models have become increasingly complex and difficult to verify, interpret and implement (Hoefler et al., 2021). To address this issue, we focus on CNNs, which are widely used in the field, and we try to transform them into tractable Boolean functions.

CNN filter as a tractable Boolean function. The conversion property of the floating CNN weights filter into a binary truth table is achieved by transforming the CNN filter function into a tractable Boolean function. To accomplish this, the complexity of the CNN filter function is reduced by: (A) decreasing the input size of the CNN filter (noted as n in the rest of the paper), (B) using binary inputs and (C) using binary outputs. (A) is achieved by decreasing the number of connections between convolution layers and (B-C) by utilizing the Heaviside step function³, denoted as bin_{act} , to binarize the features. It is worth noting that our model differs from BNNs in that we preserve real-valued weights. The combination of (A-B-C) allows for a tractable Boolean function, as all input-output pairs can be computed in 2^n operations (for a not-too-large n). The resulting function is then stored as a truth table, an example of which is shown in Figure 1a. Additionally, in Section 3.2.3, we introduce a condition (D): the CNN filter must be non-linear before the Heaviside step function to achieve satisfactory accuracy.

Unique property of TT net: trainable truth table, logic circuit & CNF/DNF. The conversion of a floatingweighted CNN filter function into a tractable Boolean function enables its formulation as a truth table, referred to as the Learning Truth Table (LTT). The resulting neural net-

 $^{{}^{3}}bin_{act}(x) = \frac{1}{2} + \frac{sgn(x)}{2}$, and to train with this function without much loss in performance we adopted the Straight-Through Estimator (STE) proposed by (Hubara et al., 2016).

work is named the \mathcal{T} ruth \mathcal{T} able Deep Convolutional Neural Network (\mathcal{TT} net), as it utilizes LTTs as small truth tables in place of floating-weighted CNN filters. It is important to note that one LTT block can be expressed in multiple forms: as a neural network, a truth table, a Boolean function, and a logic circuit in CNF/DNF form. This means that the LTT has the unique property of being both a differentiable neural network that can be trained using standard optimization techniques and a tractable Boolean function that can be expressed as a truth table, CNF/DNF or a logic gate circuit. As a result, CNNs have the benefits of interpretability and compactness of Boolean functions; at the same time, the Boolean functions benefit from the differentiability and the training feature of CNNs. We also highlight that this transformation is automatic and occurs after training.

Next, we build the non-linear LTT block architecture step by step for 1D-CNN, which can be generalized to 2D-CNN.

3.2. Construction of non-linear LTT block

3.2.1. 1D-CONVOLUTION, ONE INPUT CHANNEL

We denote as Φ_F a 1D-convolution associated with the filter F of kernel size ker = n, stride s, and no padding. Let the input feature with a single input channel $chn_{input} = 1$ be represented as $v_0 \dots v_{N-1}$ where N is the length of the input feature. We define $y_{i,F}$, the output of the function Φ_F at position i and $y_{bin,i,F} = bin_{act}(y_{i,F}) =$ $bin_{act}(\Phi_F(v_{i\times s}, v_{i\times s+1}, \ldots, v_{i\times s+(n-1)})))$. If $v_{i\times s+q}$ are binary values for all q = 0, ..., n - 1, we can express the 1D-convolutional layer Φ_F as a truth table by enumerating all 2^n possible input combinations. The truth table can then be converted into a simplified CNF/DNF formula using the Quine-McCluskey algorithm (Blake, 1938) for interpretation. However, there is a computational limitation when using this algorithm because it is solving an NP-complete problem (Umans et al., 2006). Therefore, we shall limit ourselves to $n \leq 16$ for this paper. In that case, as Φ_F fulfilled conditions (A-B-C), Φ_F is a linear LTT.

Example 1A: from CNN filter to truth table to CN-F/DNF. We consider a 1D-convolution with one filter of kernel size ker = 4, a stride of size 2 and no padding. Let the weights of the 1D-convolutional layer be $W_1 = (10, -1, 3, -5)$. We define the following CN-F/DNF literals $[x_0 \ x_1 \ x_2 \ x_3]$. As the inputs and outputs are binary and the number of input entries for the CNN layer is 4 (kernel size = 4 and number of input channel $chn_{input} = 1$), we have $2^4 = 16$ possible entries: $[0 \ 0 \ 0 \ 0]$, $[0 \ 0 \ 0 \ 1]$, \cdots , $[1 \ 1 \ 1 \ 1]$. For each input, we calculate the corresponding output resulting from the convolution of W_1 with the 16 possible literal entries: [0, -5, 3, -2, -1, -5, 3, -2, 10, 5, 13, 8, 9, 4, 12, 7]. After binarization with the Heaviside step function, we have $y_{binary} = [0, 0, 1, 0, 0, 0, 1, 0, 1, 1, 1, 1, 1, 1, 1]$. So Φ_F is the function that maps $\{0,1\}^n$ to the corresponding y_{binary} : this is the truth table form and we do not need W_1 anymore. We then transform Φ_F into DNF/CNF by applying the Quine-McCluskey algorithm (Blake, 1938) which gives $DNF = (x_2 \land x_3) \lor x_0, CNF = (x_2 \lor x_0) \land (x_3 \lor x_0)$ (simplified DNF/CNF).

In the previous paragraph, we described the general procedure for transforming a CNN filter into LTT into a CN-F/DNF logic gate expression. This expression is independent of the spatial position of the feature, commonly referred to as the patch⁴. When we apply the LTT DNF expression to a specific spatial position on the input, we convert the DNF into a rule. To convert the general DNF form into a set of rules \mathcal{R} , we divide the input into patches and replace the DNF literals with the corresponding feature names. The number of rules for one filter corresponds to the number of patches. An example of this process is provided below.

Example 1B: conversion of DNF expressions to rules. To obtain the rules, we need to consider the padding and the stride of the LTT block. Consider the following 6-feature binary input: [Age > 34, Male, Go to University, Married, Born in US, Born in France]. In our case, with a stride at 2 and no padding, we get 2 patches: [Age> 34, Male, Go to University, Married] and [Go to University, Married, Born in the US, Born in France]. After the replacement of the literal by the corresponding feature, we get 2 rules: Rule₁^{DNF} = (Go to University $\land Married) \lor (Age > 34)$ and Rule₂^{DNF} = (Born in the US $\land Born$ in France) \lor Go to University. We underline the logic redundancy in Rule₂^{DNF}: if someone is born in the US, he/she is necessarily not born in France. We solve this issue by injecting human knowledge into the truth table as we will see in Section 3.4.

3.2.2. 1D-CONVOLUTION, MULTIPLE INPUT CHANNELS

In general, a 1D-convolution takes in several channels as input (*i.e.* $chn_{input} > 1$) and therefore the number of input variables of Φ_F will rise substantially. For example, a 1D-CNN that takes 32 input channels with a kernel size of 4 yields an input of size 128, which exceeds our limit of n = 16. In order to overcome this, we group the channels using the group parameter (Dumoulin & Visin, 2016). Grouped convolutions divide the input channels into g groups, then apply separate convolutions within each group; this effectively decreases the number of inputs of Φ_F to each individual filter by a factor of g. In that case, we have $n = ker \times chn_{input}/g$ where chn_{input} is the number of input channels and ker is the kernel size.

Example 2: the grouping parameter. We consider a 1D-CNN layer with one filter of kernel size ker = 5, a

⁴Patch is the region of the input that produces the feature, which is commonly referred to as the receptive field (Araujo et al., 2019).

stride of size s = 2 and no padding. Let the 1D-CNN weights be $W_1 = \begin{bmatrix} 10 & -1 & 3 & -5 & 6 \\ 8 & -2 & 5 & -1 & 6 \\ -3 & 0 & 2 & 4 & 6 \\ -10 & 1 & -3 & 5 & 6 \end{bmatrix}$ for the 4-channel input. We can observe that W_1 requires $20 = 5 \times 4$ bi-

input. We can observe that W_1 requires $20 = 5 \times 4$ binary inputs and leads to a truth table of size 2^{20} , which is too large according to our criteria of 2^{16} . Therefore, by defining a group g = 2, then W_1 becomes 2 filters matrices: $W_{1,1} = \begin{bmatrix} 10 & -1 & 3 & -5 & 6 \\ 8 & -2 & 5 & -1 & 6 \end{bmatrix}$ for filter 1 which takes as input only the first two input channels and $W_{1,2} = \begin{bmatrix} -3 & 0 & 2 & 4 & 6 \\ -10 & 1 & -3 & 5 & 6 \end{bmatrix}$ for filter 2 which takes as input only the last two input channels. Therefore, thanks to this grouping, each filter has an input size of $n = 10 = 5 \times 4/2$ which fits our criteria of $n \leq 16$.

3.2.3. NON LINEAR LTT FOR MULTI-INPUT CHANNELS

In all of the above examples, the LTT Φ_F was a linear function before the step function. In general, if Φ_F is a 1Dconvolution, the TT net will not be able to learn complex tasks such as image classification (Deng et al., 2009) (see Appendix B.7 that supports this claim). Inspired by the work (Brendel & Bethge, 2019; Dosovitskiy et al., 2020), we therefore decided to transform the linear function Φ_F into a non-linear one to increase the learning capacity of the neural network. The idea is to use a DNN architecture for Φ_F without increasing the input size (and so the patch of the function) of Φ_F . The Φ_F input size is now defined as n = pc/g where p is the patch size instead of the kernel size ker.

Non-linear LTT block example: **Expanding-**AutoEncoder (E-AE LTT). Among all the families of possible LTT blocks, we represent in Figure 1b an Expanding-AutoEncoder LTT block (E-AE LTT): Φ_F , with one input channel and q = 1 with a patch size of 6. F now refers to the F^{th} output channel of the last layer for DNN Φ_F . The E-AE LTT block is built upon a layer we call the amplification layer. The amplification layer works by simply adding a new convolution layer with kernel size 1 after a convolution layer. Doing so will not increase the patch size. Overall, the LTT block comprises two 1D-convolution layers, denoted as Conv1D, with an amplification parameter τ , which is the ratio between the number of channels of the first layer and the number of channels of the second layer. Each CNN layer in the LTT block is followed by a batch normalization (Ioffe & Szegedy, 2015) and a non-linear activation function. In our case, the first is SeLU (Klambauer et al., 2017) and the second one is bin_{act} . We can observe that the conditions (A-B-C-D) are now fulfilled: the input size is small (n = 6), the input/output values are binary and the function is non-linear thanks to the SeLU function. Note that the LTT

weights and the intermediate values are real.

3.3. Overall TT net architecture

We integrated LTT blocks into TT net, just as CNN filters are integrated into DCNNs: each LTT layer is composed of multiple LTT blocks and there are multiple LTT layers in total. Additionally, there is a pre-processing layer and a final layer. These two layers provide flexibility in adapting to different applications: scalability, interpretability, formal verification, and logic circuit design.

Pre-processing layer. To maintain the interpretability, verifiability and Boolean circuit properties of the network, we apply a 3-step pre-processing procedure to the inputs of DCNNs, which are typically floating-point values: (i) quantization of inputs (Jia & Rinard, 2020); (ii) batch normalization (Narodytska et al., 2019b); and (iii) step function. The details of the quantization step (i) can be found in Appendix B.2. To improve scalability, we allow the addition of a first float-weighted CNN layer before batch normalization.

Final layer. To maintain the interpretability, verifiability and Boolean circuit properties of the network, we apply a final layer that is a single linear layer on 1-bit or 4-bit weight, which is equivalent to having 4 linear layers with 1-bit weight. For scalability, we also allowed the option of having this layer with floating weights.

3.4. Integration of human knowledge

One of the most valuable and unique features of \mathcal{TT} net is the integration of human knowledge through the automatic injection of "Don't Care Terms" (DCTs) in the truth table as a post-training treatment. DCTs represent the fact that for a particular input, the LTT block output can be equivalently 0 or 1 without affecting the overall performance of the DCNN. The Quine-McCluskey algorithm can then assign the optimal value to the DCTs to reduce the DNF equation size. The injection of DCTs is achieved automatically through human common sense constraint at post-training.

Example 1C: The above Example 1B illustrates the need for human knowledge injection: no one can be born in both France and US. This implies that the literals x_2 and x_3 must not be at 1 at the same time, uniquely for the second rule. Then, the DNF equation changes: we inject the *DCT* inside the truth table as $y_{binary} = [0, 0, 1, DCT, 0, 0, 1, DCT, 1, 1, 1, DCT]$. This results in the new rule: Rule^{DNF}_{2,H.K.} = Born in the US \lor Go to University.

This automatic post-training operation significantly decreases the size of the rules while keeping the accuracy the same and avoiding nonsensical rules conditions.

4. Results

4.1. Experimental environment

The project code was coded in Python with PyTorch library (Paszke et al., 2019) for training, Numpy (Van Der Walt et al., 2011) for testing. We used 4 Nvidia GeForce RTX 3090 GPUs and 8 cores Intel(R) Core(TM) i7-8650U CPU clocked at 1.90 GHz, 16 GB RAM.

4.2. Scalability: Claim 4

TT net shows an accuracy of 41.1% on ImageNet with truth tables of size n = 16, a pre-processing layer of one CNN layer with floating weights, and a final layer with floating weights (as in (Hubara et al., 2016; Rastegari et al., 2016)). These results are comparable to those achieved by the original BNN paper (Hubara et al., 2016) and XNORnet (Rastegari et al., 2016), see Table 1. Our experimental results confirm that TT net can achieve high accuracy on a large dataset. However, there is still room for improvement in terms of accuracy as BNNs now can achieve $\approx 70\% - 75\%$ (Liu et al., 2018) on ImageNet. Detailed information is given in Appendix C.

Table 1. Comparison of top 1 and top 5 natural accuracy between TT net, BNN and XNOR-Net on ImageNet.

Accuracy	\mathcal{TT} net ($n = 16$)	original BNN	XNOR-Net
top 1	41.1 %	27.9 %	44.2 %
top 5	65.6 %	50.4 %	69.2 %

Opportunities. TT net presents several opportunities for future research. These include exploring its application on time series or graph-based datasets, developing better LTT architectures and training methods to achieve higher accuracy on ImageNet, and creating heuristics for converting truth tables to optimal CNF/DNF for large n.

4.3. Global and exact interpretability: Claims 1A / 1B

In this section, we present the results of applying \mathcal{TT} net on two tabular datasets Adult and Breast Cancer (Dua et al., 2017). The accuracy and compactness performances of our model are reported in Table 2, along with comparisons to Diff Logic Net (Petersen et al., 2022). Our results demonstrate that \mathcal{TT} net achieves higher accuracy with fewer parameters. Detailed information on the training conditions, architectures, and additional results can be found in Appendix D. We provide experimental evidence to support our claims of interpretability on an Adult use case, which can be extended to other tabular datasets.

Adult use case: exact and global interpretability. For global and exact interpretability, we first convert each LTT block of the DCNN TT net model into truth tables, then into DNFs, then into a set of rules R. Then we transform the rules in R into their equivalent Reduced Ordered Binary

Table 2. Accuracy (Acc.) performance of TT net on two tabular datasets alongside the effect of the automatic post-training *DCTs* incorporation with Human Knowledge (H.K.) in truth table on the number of gates (# Gates idem as the complexity of the model). Comparison proposed with Diff Logic Net (Petersen et al., 2022), more detailed results are given in Appendix D.5, Table 10.

Models	Diff Lo	ogic Net	Ours wi	thout H.K.	Ours with H.K.		
	Acc.	# Gates	Acc.	# Gates	Acc.	# Gates	
Adult Breast Cancer	84.8%	1280	85.3%	2156	85.3%	1475	
Breast Cancer	76.1%	640	77.6%	123	77.6%	71	

Decision Diagram (ROBDD) representation. This transformation is fast and automatic. One DCNN TT net decision tree form can be observed in Figure 2: the resulting decision mechanism is small and easily understandable.

In the Adult dataset, the goal is to predict whether an individual I will earn more than \$50,000 per year in 1994. Given an individual's feature inputs I, the first rule of Figure 2 can be read as follows: if I has completed more than 11 years of education, then the rule is satisfied. If not, then the rule is satisfied if I earns more than \$4,200 in investments per month or loses more than \$228. If the rule is satisfied, Iearns one positive point. If I has more positive points than negative points, the model predicts that I will earn more than \$50,000 per year.

Mitigating contextual drift in TT net DCNN through global and ixact interpretability. The proposed process provides a clear method for obtaining a comprehensive and precise interpretation of the TT net DCNN through the delivery of all Boolean decision trees. This results in a complete understanding of the model and the ability to calculate its predictions exactly. It is essential to recognize that machine learning models may not always generalize well to new data from different geographic locations or contexts, a phenomenon known as "contextual drift" or "concept drift" (Gama et al., 2004). The global and exact interpretation of the TT net DCNN is vital in this regard, as it allows for human feedback on the model's rules and the potential for these rules to be influenced by contextual drift. For example, as depicted in Figure 2, this accurate model trained on US data is highly biased towards the US and is likely to perform poorly if applied in South America due to rule number 3. This highlights once again the significance of having global and exact interpretability of deep neural networks, as emphasized by recent NIST Artificial Intelligence Risk Management Framework (AI, 2023).

Discussion on automatic post-training human knowledge incorporation with DCTs. Table 2 illustrates the impact of incorporating human knowledge through the use of automatic DCTs in the truth table in terms of the number of gates and accuracy. As shown, incorporating DCTs results in a significant decrease in the number of gates without any decrease of accuracy. For a concrete example, a rule without human knowledge is Rule = Born in Nicaragua \lor Born in Haiti \lor (Born in Columbia \land Born in Jamaica) \lor (Born in Jamaica \land (Age > 46)), while a rule with automatic human knowledge injection via DCTs becomes: $Rule_{H.K.} =$ Born in Nicaragua \lor Born in Haiti \lor (Born in Jamaica \land (Age > 46)). The condition (Born in Columbia \land Born in Jamaica) was automatically removed as it is impossible to satisfy. This experiment demonstrates the unique ability to incorporate human knowledge in a post-training process, which is not possible with other models (Agarwal et al., 2020; Wang et al., 2021).

Note that in Figure 2, we also illustrate the ability of TT net to incorporate hand-crafted human knowledge by allowing the modification of existing rules.

Opportunities. For future research, it would be interesting to apply TT net to regression tasks, to investigate its potential for studying causality, and to propose an agnostic global explainer for any model based on TT net.

4.4. Complete/sound formal verification: Claims 2A / 2B

In formal verification, two strategies are commonly applied: either using a specific solver to verify ReLU based-DNN like β -Crown (Wang et al., 2021a), or using a specific architecture that allows a generic verification method. We compared both methods based on natural accuracy, verified accuracy for l_{∞} -norm bounded input perturbations, and verification time on MNIST and CIFAR-10. Detailed information on the training conditions, architectures, and additional results can be found in Appendix E. It is important to note that our pre-processing layer and training configuration are the same as (Jia & Rinard, 2020).

Table 3. Comparison of verification strategies: usage of a general DCNN to verify with α - β -Crown (Xu et al., 2020b; Wang et al., 2021a) or using specific TT net with a general SAT verification method. The comparison is based on the 7 benchmarks from the VNN competition, and the results are presented as an average, full results are available in Table 11 of Appendix E.1

	General DCN	$N + \alpha - \beta$ -Crown	TTnet + General SAT				
	(Xu et al., 2020b)	; Wang et al., 2021a)	Verification Pipeline Verif. time (s) Timeout (%				
	Verif. time (s)	Timeout (%)	Verif. time (s)	Timeout (%)			
MNIST	96	13	0.06 (×1600)	0			
CIFAR-10	175	27	0.14 (×1250)	0			

In Table 3, we present a comparison of our proposed verification strategy, which utilizes the TT net architecture and classical verification tools, against the state-of-the-art α - β -Crown method, the winner of the VNN competition 2021. The comparison is based on the 7 benchmarks from the VNN competition, and the results are presented as an average. Our approach demonstrates a significant improvement in verification time, with an average speedup of 1250x for CIFAR-10 and 1600x for MNIST, at the same noise level. Additionally, a higher verified accuracy (+4% and +7%) was observed on the cifar_10_resnet benchmark (see Table 11 in Appendix E.1). Furthermore, our approach did not encounter any timeouts, whereas α - β -Crown had an average of more than 10% timeouts.

It should be noted that our strategy cannot be directly compared in the VNN competition as the competition focuses on novel DNN verification algorithms/pipelines, whereas we propose a new DNN family (TT net) that can be easily verified using classical verification tools. However, the results presented demonstrate the competitiveness of our approach. One can use our strategy to verify the robustness property on CIFAR-10, 1K images, standard DCNN with α - β -Crown which takes 2 days, whereas it takes 14sec if one chooses to verify TT net.

Comparison with BNN. We compared our work with the state-of-the-art of exact verification for BNNs (Jia & Rinard, 2020; Narodytska et al., 2019b). As shown in Table 4, our verified accuracy is competitive to the one of BNN in all cases. In low noise case, we slightly outperform BNN (Jia & Rinard, 2020) in terms of verified accuracy and verification time. For high noise, we offer a trade-off: a slightly better verification time for a slightly lower verified accuracy. In addition, we experienced a better resolution time than BNNs while using a general SAT solver, namely MiniCard (Liffiton & Maglalang, 2012). We highlight here that in (Jia & Rinard, 2020) the SAT solver is custom-made and specific to their problem, while in our case we use a general one. We tested 9 SAT solvers (Ignatiev et al., 2018) on MNIST high noise: the best one is MiniCard with 8e-4s, the worst is MapleCM with 33e-4s; whereas MiniSat takes 0.242s for BNN in (Jia & Rinard, 2020).

Table 4. Application of \mathcal{TT} net to complete adversarial robustness verification for low and high noise bounded by l_{∞} . We tabulate results of verified accuracy, natural accuracy and mean verification time on MNIST and CIFAR-10 datasets in comparison to state-of-the-art SAT methods. The best verified accuracy and verification time are displayed in bold.

Dataset	Complete	Accu	iracy	Verification	Timeout
(noise)	Method	Verified	Natural	time (s)	
MNIST	TTnet	95.12%	98.33%	0.012	0
	(Jia & Rinard, 2020)	91.68%	97.46%	0.1115	0
$(\epsilon_{test} = 0.1)$	(Narodytska et al., 2019b) *	20.0%	96.0 %	5	0
MNIST	TTnet	66.24%	97.43 %	0.065	0
$(\epsilon_{test} = 0.3)$	(Jia & Rinard, 2020)	77.59%	96.36%	0.1179	0
CIFAR-10	TTnet	32.32%	49.23%	0.06	0
$(\epsilon_{test} = 2/255)$	(Jia & Rinard, 2020)	30.49%	47.35%	0.1750	0
CIFAR-10	TTnet	21.08%	31.13%	0.04	0
$(\epsilon_{test} = 8/255)$	(Jia & Rinard, 2020)	22.55%	35.00%	0.1781	0

* results given on the first IK images of the test set. Moreover, the authors only authorize a maximum of 20 pixels to switch.

Discussion on formal verification strategies. In this section, we are presenting a comparison of three different approaches for the formal verification of neural networks. The first approach, β -Crown (Xu et al., 2020b; Wang et al.,

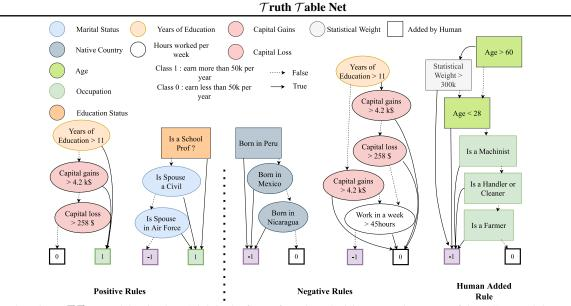


Figure 2. DCNN TT net model trained on Adult in the form of Boolean decision trees: the output of the DCNN and the output of these decision trees are the same, reaching 83.6% accuracy. Added conditions are represented in rectangles. By modifying existing rules and incorporating the **Human Added Rule** we reach 84.6% accuracy. On the same test set, Random Forest reaches 85.1% accuracy and Decision Tree 84.4% with depth 10. There is no contradiction to the rules: one person can not be born in both Mexico and Nicaragua.

2021a), is a general method that can be applied to any ReLUbased DNN but does not provide any guarantee of correctness. The second approach is specific to BNNs and provides a guarantee of correctness but requires a well-crafted specific SAT solver. Our proposed TT net architecture constitutes a third approach in that it can be verified using any SAT solver, while providing a guarantee of correctness. In terms of verification time, our approach is significantly faster than $\alpha - \beta$ -Crown and slightly faster than BNN, except for low noise CIFAR-10 case. On the other hand, it should be noted that our method may show a lower verified accuracy, particularly in high-noise scenarios.

Opportunities. One potential opportunity for future research is to propose a dedicated robustness training for increasing TT net verified accuracy, especially for high noise.

4.5. Differentiable logic gates CNNs: Claims 3A / 3B

We have experimental evidence to support our claims of providing easy-to-train, scalable, and compact (compact for tabular and MNIST) logic gate CNNs. The results are presented in Table 2 for tabular datasets (Adult and Breast Cancer) and Table 5 for image datasets (MNIST and CIFAR-10) along with Diff Logic Net (Petersen et al., 2022). More information on training conditions and architectures can be found in Appendix F.

Convolutional logic gate networks. As highlighted in recent research, convolutional logic gate networks are a promising direction for future study (Petersen et al., 2022). Our work successfully demonstrates that TT net is a Boolean circuit, providing evidence of its potential as a compact and interpretable neural network architecture. Fi-

Table 5. Comparison of TT net with state-of-the-art Differentiable Logic Gate model (Petersen et al., 2022) on MNIST and CIFAR-10 Datasets for two models. Acc. stands for Accuracy, OPs for binary OPerations, # Gates for number of gates.

Datasets			MNSIT		CIFAR-10		
		Acc.	# Gates = OPs	Training Time	Acc.	# Gates = OPs	Training Time
Diff Logic Net	Small	97.69%	48K	1.8h	51.27%	48K	1.3h
(Petersen et al., 2022)	Big	98.47%	384K	5.3h	62.14%	5.12M	90.3h
TTnet	Small	97.23%	46K	10min	51.76%	12M	20min
/ / net	Big	98.02%	360K	10min	70.20%	6015M	20min

nally, in convolutional logic gate networks as well as in logic gate circuit networks, we do not need activation functions as they are intrinsically non-linear. To show the easy-to-train character of our model, Table 5 reports the training times: \mathcal{TT} net can be trained in less than 20 minutes and (Petersen et al., 2022) in between 1.8 hour and 90 hours: our training method is much efficient (see next Section for a hardware discussion). We recall that all the experiments were coded in Pytorch (Paszke et al., 2019), a standard ML framework.

Compactness on tabular and MNIST. Table 2 data illustrate that on the tabular dataset, TT net outperforms Diff Logic Net (Petersen et al., 2022) in both accuracy and number of parameters. On the MNIST dataset, in Table 5, our model has slightly fewer parameters and slightly lower accuracy than Diff Logic Net (Petersen et al., 2022). We highlight that we did not count the number of gates needed to perform the final binary layer as in (Petersen et al., 2022).

Scalability on CIFAR-10. We define scalability in terms of accuracy, training time, and number of Boolean gates. The results in Table 5 show that while Diff Logic Net (Petersen et al., 2022) achieves a maximum accuracy of 62%, TT net achieves an accuracy of 70.2%. This highlights the

superior scalability of TT net in terms of accuracy. However, we note that TT net does not scale as well as Diff Logic for small numbers of parameters. However, this limitation is offset by the fact that TT net is much more trainable-friendly Logic gate architecture than Diff Logic: TT net can reach 70% accuracy in less than an hour of training, compared to Diff Logic which takes 90 hours to reach a lower accuracy (-8%) with an overall Diff Logic Net architecture which is more than 100 times smaller. This training time difference is consistent across the datasets and the model size. Please note that (Petersen et al., 2022) trained on one NVIDIA A6000 GPU we trained on one NVIDIA GeForce RTX 3090 GPU⁵. Overall, the high accuracy achieved by TT net on the CIFAR-10 dataset with effective training highlights its potential as a differentiable CNN logic gate architecture.

Opportunities. Our TT net model has demonstrated promising results, but there is still room for improvement. Specifically, we aim to reduce the complexity (# Gates) of our model when scaling to CIFAR-10 and explore the use of CNNs Boolean circuits for larger datasets like ImageNet.

5. Conclusion

This work is a step towards more transparent DCNNs. While there is still room for improvement, we hope that it will inspire further exploration into the use of truth tables as a tool for applying DCNNs to critical applications.

References

- Abío, I., Nieuwenhuis, R., Oliveras, A., and Rodríguez-Carbonell, E. Bdds for pseudo-boolean constraints– revisited. In *International Conference on Theory and Applications of Satisfiability Testing*, pp. 61–75. Springer, 2011.
- Agarwal, R., Frosst, N., Zhang, X., Caruana, R., and Hinton, G. E. Neural additive models: Interpretable machine learning with neural nets. *arXiv preprint arXiv:2004.13912*, 2020.
- AI, N. Artificial intelligence risk management framework (ai rmf 1.0). 2023.
- Akers, S. B. Binary decision diagrams. *IEEE Transactions* on computers, 27(06):509–516, 1978.
- Andriushchenko, M. and Hein, M. Provably robust boosted decision stumps and trees against adversarial attacks. *Advances in Neural Information Processing Systems*, 32, 2019.
- Angelino, E., Larus-Stone, N., Alabi, D., Seltzer, M., and Rudin, C. Learning certifiably optimal rule lists for categorical data. *arXiv preprint arXiv:1704.01701*, 2017.
- Aqajari, S. A. H., Naeini, E. K., Mehrabadi, M. A., Labbaf, S., Dutt, N., and Rahmani, A. M. pyeda: An open-source python toolkit for pre-processing and feature extraction of electrodermal activity. *Procedia Computer Science*, 184:99–106, 2021.
- Araujo, A., Norris, W., and Sim, J. Computing receptive fields of convolutional neural networks. *Distill*, 2019. doi: 10.23915/distill.00021. https://distill.pub/2019/computing-receptive-fields.
- Arora, S. and Barak, B. *Computational complexity: a modern approach.* Cambridge University Press, 2009.
- Bak, S., Liu, C., and Johnson, T. The second international verification of neural networks competition (vnncomp 2021): Summary and results. *arXiv preprint arXiv:2109.00498*, 2021.
- Baluta, T., Shen, S., Shinde, S., Meel, K. S., and Saxena, P. Quantitative verification of neural networks and its security applications. In *Proceedings of the 2019 ACM SIGSAC Conference on Computer and Communications Security*, pp. 1249–1264, 2019.
- Bertsimas, D. and Dunn, J. Optimal classification trees. *Machine Learning*, 106:1039–1082, 2017.
- Bessiere, C., Hebrard, E., and O'Sullivan, B. Minimising decision tree size as combinatorial optimisation. In *International Conference on Principles and Practice of Constraint Programming*, pp. 173–187. Springer, 2009.

⁵According to this benchmark - both GPUs are equivalent in terms of images training time: https://lambdalabs.com/blog/nvidiartx-a6000-vs-rtx-3090-benchmarks

- Biere, A., Heule, M., and van Maaren, H. Handbook of satisfiability, volume 185. IOS press, 2009.
- Blake, A. Corrections to Canonical expressions in Boolean algebra. *Journal of Symbolic Logic*, 3(2):112–113, 1938. doi: 10.2307/2267595.
- Breiman, L. Random forests. *Machine learning*, 45(1): 5–32, 2001.
- Brendel, W. and Bethge, M. Approximating cnns with bag-of-local-features models works surprisingly well on imagenet. arXiv preprint arXiv:1904.00760, 2019.
- Brown, T. B., Mann, B., Ryder, N., Subbiah, M., Kaplan, J., Dhariwal, P., Neelakantan, A., Shyam, P., Sastry, G., Askell, A., et al. Language models are few-shot learners. *arXiv preprint arXiv:2005.14165*, 2020.
- Bryant, R. E. Graph-based algorithms for boolean function manipulation. *Computers, IEEE Transactions on*, 100(8): 677–691, 1986.
- Carlini, N., Katz, G., Barrett, C., and Dill, D. L. Provably minimally-distorted adversarial examples. arXiv preprint arXiv:1709.10207, 2017.
- Carlini, N., Athalye, A., Papernot, N., Brendel, W., Rauber, J., Tsipras, D., Goodfellow, I., Madry, A., and Kurakin, A. On evaluating adversarial robustness. *arXiv preprint arXiv:1902.06705*, 2019.
- Cheng, C.-H., Nührenberg, G., and Ruess, H. Maximum resilience of artificial neural networks. In *International Symposium on Automated Technology for Verification and Analysis*, pp. 251–268. Springer, 2017.
- Cheng, C.-H., Nührenberg, G., Huang, C.-H., and Ruess, H. Verification of binarized neural networks via inter-neuron factoring. In *Working Conference on Verified Software: Theories, Tools, and Experiments*, pp. 279–290. Springer, 2018.
- Choi, A., Shi, W., Shih, A., and Darwiche, A. Compiling neural networks into tractable boolean circuits. *intelli*gence, 2017.
- Cohen, W. W. Fast effective rule induction. In *Machine learning proceedings 1995*, pp. 115–123. Elsevier, 1995.
- Cohen, W. W. and Singer, Y. A simple, fast, and effective rule learner. *AAAI/IAAI*, 99(335-342):3, 1999.
- Croce, F., Andriushchenko, M., Sehwag, V., Debenedetti, E., Flammarion, N., Chiang, M., Mittal, P., and Hein, M. Robustbench: a standardized adversarial robustness benchmark. In *Thirty-fifth Conference on Neural Information Processing Systems Datasets and Benchmarks Track*, 2021. URL https://openreview.net/forum? id=SSKZPJCt7B.

- Darwiche, A. and Marquis, P. A knowledge compilation map. *Journal of Artificial Intelligence Research*, 17:229– 264, 2002.
- Dash, S., Gunluk, O., and Wei, D. Boolean decision rules via column generation. *Advances in neural information processing systems*, 31, 2018.
- Deng, J., Dong, W., Socher, R., Li, L.-J., Li, K., and Fei-Fei, L. ImageNet: A Large-Scale Hierarchical Image Database. In *CVPR09*, 2009.
- Dosovitskiy, A., Beyer, L., Kolesnikov, A., Weissenborn, D., Zhai, X., Unterthiner, T., Dehghani, M., Minderer, M., Heigold, G., Gelly, S., et al. An image is worth 16x16 words: Transformers for image recognition at scale. arXiv preprint arXiv:2010.11929, 2020.
- Driscoll, M. System and method for adapting a neural network model on a hardware platform, July 2 2020. US Patent App. 16/728,884.
- Dua, D. and Graff, C. UCI machine learning repository, 2017. URL http://archive.ics.uci.edu/ml.
- Dua, D., Graff, C., et al. Uci machine learning repository. 2017.
- Dumoulin, V. and Visin, F. A guide to convolution arithmetic for deep learning. *arXiv preprint arXiv:1603.07285*, 2016.
- Dvijotham, K., Gowal, S., Stanforth, R., Arandjelovic, R., O'Donoghue, B., Uesato, J., and Kohli, P. Training verified learners with learned verifiers. arXiv preprint arXiv:1805.10265, 2018.
- Eén, N. and Sörensson, N. Translating pseudo-boolean constraints into sat. *Journal on Satisfiability, Boolean Modeling and Computation*, 2(1-4):1–26, 2006.
- Ehlers, R. Formal verification of piece-wise linear feedforward neural networks. In *International Symposium on Automated Technology for Verification and Analysis*, pp. 269–286. Springer, 2017.
- Evans, R., Bošnjak, M., Buesing, L., Ellis, K., Pfau, D., Kohli, P., and Sergot, M. Making sense of raw input. *Artificial Intelligence*, 299:103521, 2021.
- Freitas, A. A. Comprehensible classification models: a position paper. *ACM SIGKDD explorations newsletter*, 15(1):1–10, 2014.
- Friedman, N., Geiger, D., and Goldszmidt, M. Bayesian network classifiers. *Machine learning*, 29(2):131–163, 1997.

- Fryer, D., Strümke, I., and Nguyen, H. Shapley values for feature selection: the good, the bad, and the axioms. *IEEE Access*, 9:144352–144360, 2021.
- Gama, J., Medas, P., Castillo, G., and Rodrigues, P. Learning with drift detection. In Advances in Artificial Intelligence– SBIA 2004: 17th Brazilian Symposium on Artificial Intelligence, Sao Luis, Maranhao, Brazil, September 29-Ocotber 1, 2004. Proceedings 17, pp. 286–295. Springer, 2004.

Gottemukkula, V. Polynomial activation functions. 2020.

- He, C., Ma, M., and Wang, P. Extract interpretabilityaccuracy balanced rules from artificial neural networks: A review. *Neurocomputing*, 387:346–358, 2020.
- Hoefler, T., Alistarh, D., Ben-Nun, T., Dryden, N., and Peste, A. Sparsity in deep learning: Pruning and growth for efficient inference and training in neural networks. J. Mach. Learn. Res., 22(241):1–124, 2021.
- Hölldobler, S., Manthey, N., and Steinke, P. A compact encoding of pseudo-boolean constraints into sat. In *Annual Conference on Artificial Intelligence*, pp. 107–118. Springer, 2012.
- Huan, Z., Kaidi, X., Shiqi, W., and Cho-Jui, H. Aaai 2022: 'tutorial on neural network verification: Theory and practice'. https: //neural-network-verification.com/, 2022.
- Hubara, I., Courbariaux, M., Soudry, D., El-Yaniv, R., and Bengio, Y. Binarized neural networks. *Advances in neural information processing systems*, 29, 2016.
- Ignatiev, A., Morgado, A., and Marques-Silva, J. PySAT: A Python toolkit for prototyping with SAT oracles. In *SAT*, pp. 428–437, 2018. doi: 10.1007/ 978-3-319-94144-8_26. URL https://doi.org/ 10.1007/978-3-319-94144-8_26.
- Ioffe, S. and Szegedy, C. Batch normalization: Accelerating deep network training by reducing internal covariate shift. In *International conference on machine learning*, pp. 448– 456. PMLR, 2015.
- Jia, K. and Rinard, M. Efficient exact verification of binarized neural networks. arXiv preprint arXiv:2005.03597, 2020.
- Jia, K. and Rinard, M. Exploiting verified neural networks via floating point numerical error. In *International Static Analysis Symposium*, pp. 191–205. Springer, 2021a.
- Jia, K. and Rinard, M. Verifying low-dimensional input neural networks via input quantization. In *International Static Analysis Symposium*, pp. 206–214. Springer, 2021b.

- Katz, G., Barrett, C., Dill, D. L., Julian, K., and Kochenderfer, M. J. Reluplex: An efficient smt solver for verifying deep neural networks. In *International Conference on Computer Aided Verification*, pp. 97–117. Springer, 2017.
- Kingma, D. P. and Ba, J. Adam: A method for stochastic optimization. arXiv preprint arXiv:1412.6980, 2014.
- Klambauer, G., Unterthiner, T., Mayr, A., and Hochreiter, S. Self-Normalizing Neural Networks, 2017.
- Klir, G. J., St. Clair, U., and Yuan, B. Fuzzy set theory: foundations and applications. Prentice-Hall, Inc., 1997.
- Kurtz, J. and Bah, B. Efficient and robust mixed-integer optimization methods for training binarized deep neural networks. arXiv preprint arXiv:2110.11382, 2021.
- Lakkaraju, H., Bach, S. H., and Leskovec, J. Interpretable decision sets: A joint framework for description and prediction. In *Proceedings of the 22nd ACM SIGKDD international conference on knowledge discovery and data mining*, pp. 1675–1684, 2016.
- Lee, C.-Y. Representation of switching circuits by binarydecision programs. *The Bell System Technical Journal*, 38(4):985–999, 1959.
- Liffiton, M. H. and Maglalang, J. C. A cardinality solver: More expressive constraints for free. In *International Conference on Theory and Applications of Satisfiability Testing*, pp. 485–486. Springer, 2012.
- Liu, Z., Wu, B., Luo, W., Yang, X., Liu, W., and Cheng, K.-T. Bi-real net: Enhancing the performance of 1-bit cnns with improved representational capability and advanced training algorithm. In *Proceedings of the European conference on computer vision (ECCV)*, pp. 722–737, 2018.
- Lomuscio, A. and Maganti, L. An approach to reachability analysis for feed-forward relu neural networks. *arXiv preprint arXiv:1706.07351*, 2017.
- Lomuscio, A., Qu, H., and Raimondi, F. Mcmas: an opensource model checker for the verification of multi-agent systems. *International Journal on Software Tools for Technology Transfer*, 19(1):9–30, 2017.
- Loshchilov, I. and Hutter, F. Sgdr: Stochastic gradient descent with warm restarts. *arXiv preprint arXiv:1608.03983*, 2016.
- Madry, A., Makelov, A., Schmidt, L., Tsipras, D., and Vladu, A. Towards deep learning models resistant to adversarial attacks. *arXiv preprint arXiv:1706.06083*, 2017.

- Manthey, N., Philipp, T., and Steinke, P. A more compact translation of pseudo-boolean constraints into cnf such that generalized arc consistency is maintained. In *Joint German/Austrian Conference on Artificial Intelligence* (Künstliche Intelligenz), pp. 123–134. Springer, 2014.
- Marques-Silva, J. Logic-based explainability in machine learning. *arXiv preprint arXiv:2211.00541*, 2022.
- Meurer, A., Smith, C. P., Paprocki, M., Čertík, O., Kirpichev, S. B., Rocklin, M., Kumar, A., Ivanov, S., Moore, J. K., Singh, S., Rathnayake, T., Vig, S., Granger, B. E., Muller, R. P., Bonazzi, F., Gupta, H., Vats, S., Johansson, F., Pedregosa, F., Curry, M. J., Terrel, A. R., Roučka, v., Saboo, A., Fernando, I., Kulal, S., Cimrman, R., and Scopatz, A. Sympy: symbolic computing in python. *PeerJ Computer Science*, 3:e103, January 2017. ISSN 2376-5992. doi: 10.7717/peerj-cs.103. URL https://doi.org/10.7717/peerj-cs.103.
- Mirman, M., Gehr, T., and Vechev, M. Differentiable abstract interpretation for provably robust neural networks. In *International Conference on Machine Learning*, pp. 3578–3586. PMLR, 2018.
- Molnar, C. *Interpretable machine learning*. Lulu. com, 2020.
- Müller, M. N., Makarchuk, G., Singh, G., Püschel, M., and Vechev, M. Prima: general and precise neural network certification via scalable convex hull approximations. *Proceedings of the ACM on Programming Lan*guages, 6(POPL):1–33, 2022.
- Narodytska, N., Kasiviswanathan, S., Ryzhyk, L., Sagiv, M., and Walsh, T. Verifying properties of binarized deep neural networks. In *Proceedings of the AAAI Conference* on Artificial Intelligence, volume 32, 2018.
- Narodytska, N., Shrotri, A., Meel, K. S., Ignatiev, A., and Marques-Silva, J. Assessing heuristic machine learning explanations with model counting. In *International Conference on Theory and Applications of Satisfiability Testing*, pp. 267–278. Springer, 2019a.
- Narodytska, N., Zhang, H., Gupta, A., and Walsh, T. In search for a sat-friendly binarized neural network architecture. In *International Conference on Learning Representations*, 2019b.
- Osoba, O. A. and Welser IV, W. *An intelligence in our image: The risks of bias and errors in artificial intelligence*. Rand Corporation, 2017.
- Paszke, A., Gross, S., Massa, F., Lerer, A., Bradbury, J., Chanan, G., Killeen, T., Lin, Z., Gimelshein, N., Antiga, L., et al. Pytorch: An imperative style, high-performance deep learning library. *Advances in neural information processing systems*, 32:8026–8037, 2019.

- Petersen, F., Borgelt, C., Kuehne, H., and Deussen, O. Deep differentiable logic gate networks. *arXiv preprint arXiv:2210.08277*, 2022.
- Quine, W. V. The problem of simplifying truth functions. *The American mathematical monthly*, 59(8):521–531, 1952.
- Quinlan, J. R. Induction of decision trees. *Machine learning*, 1(1):81–106, 1986.
- Quinlan, J. R. Simplifying decision trees. International journal of man-machine studies, 27(3):221–234, 1987.
- Quinlan, J. R. C4. 5: programs for machine learning. Elsevier, 2014.
- Raghunathan, A., Steinhardt, J., and Liang, P. Certified defenses against adversarial examples. arXiv preprint arXiv:1801.09344, 2018.
- Rastegari, M., Ordonez, V., Redmon, J., and Farhadi, A. Xnor-net: Imagenet classification using binary convolutional neural networks. In *European conference on computer vision*, pp. 525–542. Springer, 2016.
- Regulation, G. D. P. Regulation eu 2016/679 of the european parliament and of the council of 27 april 2016. Official Journal of the European Union. Available at: http://ec. europa. eu/justice/dataprotection/reform/files/regulation_oj_en. pdf (accessed 20 September 2017), 2016.
- Ribeiro, M. T., Singh, S., and Guestrin, C. "why should i trust you?" explaining the predictions of any classifier. In *Proceedings of the 22nd ACM SIGKDD international conference on knowledge discovery and data mining*, pp. 1135–1144, 2016.
- Ribeiro, M. T., Singh, S., and Guestrin, C. Anchors: Highprecision model-agnostic explanations. In *Proceedings of the AAAI conference on artificial intelligence*, volume 32, 2018.
- Rivest, R. L. Learning decision lists. *Machine learning*, 2 (3):229–246, 1987.
- Roussel, O. and Manquinho, V. Pseudo-boolean and cardinality constraints. In *Handbook of satisfiability*, pp. 695–733. IOS Press, 2009.
- Rumelhart, D. E., Hinton, G. E., and Williams, R. J. Learning representations by back-propagating errors. *nature*, 323(6088):533–536, 1986.
- Sahoo, S. S., Venugopalan, S., Li, L., Singh, R., and Riley, P. Scaling symbolic methods using gradients for neural model explanation. *arXiv preprint arXiv:2006.16322*, 2020.

- Sandler, M., Howard, A., Zhu, M., Zhmoginov, A., and Chen, L.-C. Mobilenetv2: Inverted residuals and linear bottlenecks. In *Proceedings of the IEEE conference on computer vision and pattern recognition*, pp. 4510–4520, 2018.
- Shi, W., Shih, A., Darwiche, A., and Choi, A. On tractable representations of binary neural networks. arXiv preprint arXiv:2004.02082, 2020.
- Shih, A., Darwiche, A., and Choi, A. Verifying binarized neural networks by local automaton learning. In AAAI Spring Symposium on Verification of Neural Networks (VNN), 2019.
- Tjeng, V., Xiao, K., and Tedrake, R. Evaluating robustness of neural networks with mixed integer programming. *ICLR*, 2019.
- Umans, C., Villa, T., and Sangiovanni-Vincentelli, A. Complexity of two-level logic minimization. *IEEE Transactions on Computer-Aided Design of Integrated Circuits and Systems*, 25(7):1230–1246, 2006. doi: 10.1109/ TCAD.2005.855944.
- Van Der Walt, S., Colbert, S. C., and Varoquaux, G. The numpy array: a structure for efficient numerical computation. *Computing in science & engineering*, 13(2):22–30, 2011.
- Vaswani, A., Shazeer, N., Parmar, N., Uszkoreit, J., Jones, L., Gomez, A. N., Kaiser, Ł., and Polosukhin, I. Attention is all you need. In *Advances in neural information* processing systems, pp. 5998–6008, 2017.
- Wang, E., Davis, J. J., Cheung, P. Y., and Constantinides, G. A. Lutnet: Rethinking inference in fpga soft logic. In 2019 IEEE 27th Annual International Symposium on Field-Programmable Custom Computing Machines (FCCM), pp. 26–34. IEEE, 2019.
- Wang, S., Zhang, H., Xu, K., Lin, X., Jana, S., Hsieh, C.-J., and Kolter, J. Z. Beta-crown: Efficient bound propagation with per-neuron split constraints for complete and incomplete neural network verification. arXiv preprint arXiv:2103.06624, 2021a.
- Wang, Z., Zhang, W., Liu, N., and Wang, J. Scalable rulebased representation learning for interpretable classification. Advances in Neural Information Processing Systems, 34, 2021b.
- Wei, D., Dash, S., Gao, T., and Gunluk, O. Generalized linear rule models. In *International Conference on Machine Learning*, pp. 6687–6696. PMLR, 2019.
- Wong, E. and Kolter, Z. Provable defenses against adversarial examples via the convex outer adversarial polytope.

In International Conference on Machine Learning, pp. 5286–5295. PMLR, 2018.

- Wong, E., Schmidt, F. R., Metzen, J. H., and Kolter, J. Z. Scaling provable adversarial defenses. arXiv preprint arXiv:1805.12514, 2018.
- Wu, H., Barrett, C., Sharif, M., Narodytska, N., and Singh,
 G. Scalable verification of gnn-based job schedulers. arXiv preprint arXiv:2203.03153, 2022.
- Xiao, K. Y., Tjeng, V., Shafiullah, N. M. M., and Madry, A. Training for faster adversarial robustness verification via inducing relu stability. In *International Conference on Learning Representations*, 2019.
- Xu, K., Shi, Z., Zhang, H., Wang, Y., Chang, K.-W., Huang, M., Kailkhura, B., Lin, X., and Hsieh, C.-J. Automatic perturbation analysis for scalable certified robustness and beyond. In Larochelle, H., Ranzato, M., Hadsell, R., Balcan, M., and Lin, H. (eds.), Advances in Neural Information Processing Systems, volume 33, pp. 1129–1141. Curran Associates, Inc., 2020a. URL https://proceedings. neurips.cc/paper/2020/file/ 0cbc5671ae26f67871cb914d81ef8fc1-Paper. pdf.
- Xu, K., Zhang, H., Wang, S., Wang, Y., Jana, S., Lin, X., and Hsieh, C.-J. Fast and complete: Enabling complete neural network verification with rapid and massively parallel incomplete verifiers. arXiv preprint arXiv:2011.13824, 2020b.
- Yang, F., He, K., Yang, L., Du, H., Yang, J., Yang, B., and Sun, L. Learning interpretable decision rule sets: A submodular optimization approach. *Advances in Neural Information Processing Systems*, 34, 2021.
- Yu, J., Ignatiev, A., Stuckey, P. J., and Le Bodic, P. Learning optimal decision sets and lists with sat. *Journal of Artificial Intelligence Research*, 72:1251–1279, 2021.
- Zhang, B., Cai, T., Lu, Z., He, D., and Wang, L. Towards certifying l-infinity robustness using neural networks with l-inf-dist neurons. In *International Conference on Machine Learning*, pp. 12368–12379. PMLR, 2021a.
- Zhang, H., Chen, H., Xiao, C., Gowal, S., Stanforth, R., Li, B., Boning, D., and Hsieh, C.-J. Towards stable and efficient training of verifiably robust neural networks. *arXiv preprint arXiv:1906.06316*, 2019.
- Zhang, Y., Tiňo, P., Leonardis, A., and Tang, K. A survey on neural network interpretability. *IEEE Transactions on Emerging Topics in Computational Intelligence*, 2021b.

- Zhang, Y., Zhao, Z., Chen, G., Song, F., and Chen, T. Bdd4bnn: a bdd-based quantitative analysis framework for binarized neural networks. In *International Conference on Computer Aided Verification*, pp. 175–200. Springer, 2021c.
- Zhou, S., Wu, Y., Ni, Z., Zhou, X., Wen, H., and Zou, Y. Dorefa-net: Training low bitwidth convolutional neural networks with low bitwidth gradients. *arXiv preprint arXiv:1606.06160*, 2016.
- Zwitter, M. and Soklic, M. Uci machine learning repository: Breast cancer data set, 1988.

Appendix

A. Background & Related Work

A.1. Definitions and notations

First, we introduce the definitions of a DNN verifiably robust, soundness and completeness verification methods, and the verified accuracy.

We define a dataset \mathcal{D} and the subsets $\mathcal{D}_1, \mathcal{D}_2$ of \mathcal{D} such that $\mathcal{D}_1 \cup \mathcal{D}_2 = \mathcal{D}$ and $\mathcal{D}_1 \cap \mathcal{D}_2 = \emptyset$. We define F_{θ} as the DNN with parameters θ and \mathcal{P} as the property. We consider that for all inputs from \mathcal{D}_1 we have that \mathcal{P} holds, whereas for all inputs from $\mathcal{D}_2, \mathcal{P}$ does not hold. In our case, we only consider the verifiably robust DNN as the property \mathcal{P} , which is defined as follows.

Definition: Verifiably robust property. Given an input x and its label y from the dataset \mathcal{D} , a norm p, a DNN F_{θ} is verifiably robust on input x at the given noise level $\epsilon > 0$ if for $||x - x'||_p < \epsilon$ one has $F_{\theta}(x) = F_{\theta}(x') = y$ for all x'.

Definition: Sound, complete, verifiable, certification, robustness methods and accuracies. Given a dataset \mathcal{D} and a DNN F_{θ} , the natural accuracy is the ratio of data $(x, y) \in \mathcal{D}$ such that $F_{\theta}(x) = y$. For a method \mathcal{M} and a property \mathcal{P} , we define various type of methods as follows:

- *if for all inputs in* D_2 , M *states that* P *does not hold then* M *is sound.*
- *if for all inputs in* D_1 *,* M *states that* P *does hold then* M *is complete.*
- if there exists an input in \mathcal{D}_2 such that \mathcal{M} states that \mathcal{P} holds or \mathcal{M} never halts, then \mathcal{M} is **unsound**.
- if there exist an input in \mathcal{D}_1 such that \mathcal{M} states that \mathcal{P} does not hold or \mathcal{M} never halts, \mathcal{M} is **incomplete**.
- a verifiable method \mathcal{M}_V is a sound and complete method. The verified accuracy is the ratio of data $(x, y) \in \mathcal{D}$ such that $F_{\theta}(x) = y$ and \mathcal{M}_V states that \mathcal{P} holds.
- a certification method \mathcal{M}_C is a sound and incomplete method. The certification accuracy is the ratio of data $(x, y) \in \mathcal{D}$ such that $F_{\theta}(x) = y$ and \mathcal{M}_C states that \mathcal{P} holds.
- *a robust method* \mathcal{M}_R *is an unsound method. The robust accuracy is the ratio of data* $(x, y) \in \mathcal{D}$ *such that* $F_{\theta}(x) = y$ *and* \mathcal{M}_R *states that* \mathcal{P} *holds.*

We also define the method \mathcal{M} of verification of the property \mathcal{P} on F_{θ} for the dataset \mathcal{D} . \mathcal{M} can use an exact solver (like a SAT solver), a probabilistic solver, or no solver at all (as in the case of PGD attacks (Madry et al., 2017)). \mathcal{M} has three different possible outcomes: \mathcal{P} holds, \mathcal{P} does not hold, or \mathcal{M} never halts. When using solvers and if the method never halts, the solvers will output a timeout.

Verifiable methods can be mainly divided into SMT-based methods (Katz et al., 2017), Mixed-Integer Linear Programming MILP-based methods (Xiao et al., 2019), or SAT-based methods. There are few works and the gap between natural and verified accuracy remains important. Certification methods try to fill this gap by proposing a trade-off between security and performance. In contrary, the literature concerning robustness methods is large: we refer to (Croce et al., 2021; Carlini et al., 2019) that compares and benchmarks these methods.

In this work, F_{θ} is the TT net model, D is either MNIST or CIFAR-10 and we only consider the infinity norm ($p = \infty$). Furthermore, the noise level ϵ is {0.1, 0.3} for MNIST and {2/255, 8/255} for CIFAR-10. Our method M_V is verified as it is sound and complete. We use the exact and generic SAT solver MiniCard (Liffiton & Maglalang, 2012), in contrast to a probabilistic one as in (Zhang et al., 2021c) or a handcrafted one as in (Jia & Rinard, 2020)).

A.2. Background on Boolean SATisfiability

The SAT problem (Biere et al., 2009) is that of deciding whether there exists a variable assignment to satisfy a given Boolean expression Φ . We can consider a Boolean expression in a Conjunctive Normal Form (CNF) or in a Disjunctive Normal Form (DNF). They are both defined over a set of Boolean variables (x_1, \dots, x_n) . A literal l_i is defined as a variable x_i or

its complement $\overline{x_i}$. A CNF is a conjunction of a set of clauses: $\Phi = (c_1 \land \cdots \land c_m)$, where each clause c_j is a disjunction of some literals $c_j = l_{j1} \lor \cdots \lor l_{jr}$. A DNF is a disjunction of a set of clauses: $\Phi = (c_1 \lor \cdots \lor c_m)$, where each clause c_j is a conjunction of some literals $c_j = l_{j1} \land \cdots \land l_{jr}$. A pseudo-Boolean constraint has the form: $\sum_{p=1}^{N} a_p l_p \circ b$, where $a_p \in \mathbb{Z}, b \in \mathbb{Z}$ and $o \in \{\leq, =, \geq\}$, which can be mapped to a SAT formula (Roussel & Manquinho, 2009). However, such a conversion generally leads to a tremendous number of clauses and literals compared to the number of variables in the original pseudo-Boolean form, making it impractical to comprehend. For an illustration of the latter, see Appendix A.9 with examples of inequality conversion into SAT formulas according to different methodologies.

A.3. Background on SAT encoding of neural networks

The sole published method converting a DNN into a SAT formula is limited to BNNs (Narodytska et al., 2018; Cheng et al., 2018) and involves recomposing a block formed of a Two-Dimensional Convolutional Neural Network (2D-CNN) layer, a batch normalization layer and a step function into an inequality in order to apply the pseudo-Boolean constraint (Roussel & Manquinho, 2009). This approach has been further refined using a different training method and a specific SAT solver, resulting in a significantly reduced verification time (Jia & Rinard, 2020). Although the proposed inequality rewriting is elegant, the corresponding SAT formula still contains a large number of clauses and literals compared to the number of variables in the pseudo-Boolean constraint. This prevents the tractability of those SAT/BNNs formulas. In this work, we will only focus on comparison with DNN models, and not other machine learning family such as (Andriushchenko & Hein, 2019). The main feature of DNNs is that there are more parameters in the model than samples in the dataset. This is not the case with decision trees. Their learning capacity is very different and for example, we are able to learn on ImageNET, in contrary to them.

A.4. Background on sound, complete verification and robustness

We provide in Appendix A.1 the definition of completeness, soundness, etc. Complete and sound property verification of SAT-convertible DNNs has been presented in (Narodytska et al., 2018) as follows: given a precondition *prec* on the inputs x, a property *prop* on the outputs o and a SAT relations given by a DNN between inputs/outputs denoted as DNN(x, o), we check whether the following statement is valid: $prec(x) \wedge DNN(x, o) \implies prop(o)$. In order to seek a counter-example to this property, we look for a satisfying assignment of $prec(x) \wedge DNN(x, o) \wedge prop(o)$. An application example of property verification is to check for the existence of an adversarial perturbation in a trained DNN. In this case, *prec* defines an ϵ -ball of valid perturbations around the original image and *prop* states that the classification should not change under these small perturbations. Therefore, we distinguish the traditional "natural accuracy" from the "verified accuracy", the latter measuring the fraction of the predictions which remains correct for all adversarial attacks within the perturbation constraints.

A.5. Background on 2-dimensional convolutional neural networks

A Boolean function has the form $\{0,1\}^n \to \{0,1\}$ and its corresponding truth table lists the outputs for all 2^n possible inputs combinations (easily set up when n is not too large). Within our method, we consider the 2D-CNN as a Boolean function $\Phi_{(f,s,p,k,c)}$ which, for a given filter f, takes $n = k^2 c/g$ inputs at position (i, j) with k the kernel size, c the number of input channels, s the stride, p the padding and g the group parameter (Dumoulin & Visin, 2016). The outputs can be written as $y_f^{(i,j)} = \Phi_f(x_1^{(i,j)}, \cdots, x_n^{(i,j)})$. If we now consider a multi-layer network, a similar truth table can be constructed, except for the kernel size k that needs to be replaced by a *patch function*, sometimes also referred to as the size of a receptive field (Araujo et al., 2019). We denote the vector obtained after the flatten operation and before the final classifier layer as the vector of features V.

A.6. Background on global exact interpretability

Lack of explainability and difficulty in integrating human knowledge are well-known concerns for Deep Neural Networks (DNNs) and more generally for all ensemble ML models due to their large complexity (Zhang et al., 2021b; He et al., 2020; Ribeiro et al., 2016; 2018; Molnar, 2020; Fryer et al., 2021). Therefore, the global and exact interpretability of these systems is the subject of intense research efforts, especially for safety-critical applications (Driscoll, 2020; Regulation, 2016; Osoba & Welser IV, 2017).

In practice, rule-based models (Freitas, 2014), like tree-based models (Quinlan, 1986; 1987; Bessiere et al., 2009), can easily provide global explanations, i.e. independent of the input, and exact, i.e. giving the same output as the model. However,

despite their intrinsic interpretable nature, their performances are lower than those of other less interpretable family models including DNN or ensemble ML models such as Random Forest (Breiman, 2001).

Rule-based models produce predicates for the decision that are expressed in DNF. For example, in the Adult Census dataset (Dua & Graff, 2017) one rule of the model for determining whether an individual would be reaching yearly earnings exceeding 50K\$/year might be:

 $((Age > 34) \land Maried) \lor (Male \land (Capital Loss < 1k/year)) \lor ((Age < 34) \land Go to University)$

Despite the large number of works published on DNN interpretability (Zhang et al., 2021b; He et al., 2020), few can provide as strong interpretations as those from rule-based models. Rules are particularly suited for tabular data that contain mixed-type features and exhibit complex high-order feature interactions. The quality assessment of a model is usually based on three criteria: a) the performance, b) the number of rules and c) the size of each of the rules (Freitas, 2014).

A.7. Related work on formal verification

As application, we study Deep Convolutional Neural Networks (DCNNs) from the standpoint of their complete and sound formal verification: in other words, knowing a certain property, we want to confirm whether this property holds or not for a specific DNN. DNNs complete and sound verification property methods are mainly based either on Satisfiability Modulo Theory (SMT) (Katz et al., 2017) or Mixed-Integer Programming (MIP) (Xiao et al., 2019) which are not yet scalable to real-valued DNNs. Some recent publications (Jia & Rinard, 2020; Narodytska et al., 2019b; 2018) approached the problem of complete verification from the well-known Boolean SATisfiability (SAT) (Biere et al., 2009) point of view where BNNs (Hubara et al., 2016) are first converted into SAT formulas and then formally verified using SAT. This pipeline is computationally efficient (Jia & Rinard, 2020), enables security verification (Baluta et al., 2019) and more generally can answer a large range of questions including how many adversarial attacks exist for a given BNN, image and noise level (Narodytska et al., 2019a). However, to date, only BNNs can be transformed into a SAT formula and, as they were not designed for this application, their corresponding SAT conversion method intrinsically leads to formulas with a large number of variables and clauses, impeding formal verification scalability. In (Jia & Rinard, 2020), the authors developed their SAT solver to achieve verification scaling.

A well-known example of property to verify on image classification datasets is the robustness to adversarial attacks. The performance of formal DNN robustness verification methods is evaluated against two main characteristics: verified accuracy (i.e. the ratio of images that are correctly predicted and that do not have any adversarial attacks) and verification time (i.e. the duration to verify that one correctly predicted image in the test set does/does not have an adversarial attack). The verification time is the sum of the problem construction time and its resolution time. The latter is intimately related to the quality of the solver and the complexity of the DNN encoding: a less efficient encoding and the solver will lead to a longer time to verify an image. Most robustness improvements in the literature have been in the form of new trainings (Carlini et al., 2017; Wong & Kolter, 2018; Wong et al., 2018; Dvijotham et al., 2018; Raghunathan et al., 2018; Mirman et al., 2018), new testing method to increase robustness (Carlini et al., 2017; Sahoo et al., 2020; Dvijotham et al., 2018; Dvijotham et al., 2018; Wong et al., 2018; Dvijotham et al., 2017; Cheng et al., 2018; Dvijotham et al., 2018; Ovijotham et al., 2017; Cheng et al., 2017; Mirman et al., 2018; Shih et al., 2019; Wu et al., 2022; Lomuscio et al., 2017). Table 6 presents a comparison of the functionalities of current state-of-the-art sound and complete verification methods. For a more detailed state-of-the-art, we refer to (Huan et al., 2022).

A.8. Related Work on global exact interpretability

Along decision trees (Quinlan, 1986; 1987; Bessiere et al., 2009), rules lists (Rivest, 1987; Angelino et al., 2017; Dash et al., 2018) or bayesian networks (Friedman et al., 1997; Freitas, 2014), rules sets (Lakkaraju et al., 2016; Cohen, 1995; Cohen & Singer, 1999; Quinlan, 2014; Wei et al., 2019) are part of the rule-based models family. In rules sets, each rule encodes a different class and all have the same weight. Therefore, our work may be classified in the rules sets field. Interestingly, in (Lakkaraju et al., 2016), the authors show that rules sets are ultimately more interpretable than rules lists as they are easier to infer. Yet, to the best of our knowledge, none of the previous rules sets models managed to propose rules for more complex tasks than tabular datasets classification, like image datasets classification, for example (Yang et al., 2021; Wang et al., 2021b). Moreover, most of them handle only binary classification.

A.9. Examples of pseudo-Boolean constraint encoding

Table 7 presents a few examples of pseudo-Boolean constraint encoding.

	1	Гуре	Applica	bility scope	Solver Used	Scala	bility
Method	Sound	Complete	All All SAT/MIP Properties DNNs		MNIST	CIFAR-10	
		compiete				Low / High	Low / High
(Jia & Rinard, 2020)	$$			only BNN	specific SAT	$\sqrt{\sqrt{1}}$	$\sqrt{}$
(Narodytska et al., 2019a)			\checkmark	only BNN	specific SAT	only $l_p \times$	× ×
(Xiao et al., 2019)			\checkmark		MIP	$\sqrt{\sqrt{1}}$	$\sqrt{}$
(Tjeng et al., 2019)			\checkmark		MIP	$\sqrt{}$	$\sqrt{}$
Müller et al., 2022)		×	×		MIP	$\sqrt{}$	$\sqrt{}$
Wang et al., 2021a)			\checkmark		MIP	$\sqrt{}$	$\sqrt{}$
Xu et al., 2020a)		×	×		-	× ×	× ×
Zhang et al., 2021a)	\checkmark	×	×		-	$\times $	× √
(Zhang et al., 2019)	\checkmark	×	×		-	$\sqrt{}$	$\sqrt{}$
Andriushchenko & Hein, 2019)			×	only dec. tree	-	× √	× √
(Kurtz & Bah, 2021)			×	only BNN	MIP	× ×	× ×
(Jia & Rinard, 2021b)			\checkmark	\checkmark	MIP	× ×	× ×
(Zhang et al., 2021c)	$$		\checkmark	only BNN	MIP*	$\sqrt{\sqrt{1}}$	× ×
Ours	$$			only \mathcal{TT} net	general SAT	$\sqrt{\sqrt{1}}$	$\sqrt{\sqrt{\sqrt{1}}}$

Table 6. Comparison of state-of-the-art formal verification methods according to four criteria: the method type (sound and complete), the method applicability scope (can the method extend to all properties and all DNNs), the solver used and the method scalability.

Table 7. Examples of inequality conversion into SAT formulas according to different methodologies. The first row presents one inequality example containing 3 natural variables (x_1, x_2, x_3) . The corresponding output SAT encodings are given for 5 different published methods (Abío et al., 2011; Hölldobler et al., 2012; Eén & Sörensson, 2006; Manthey et al., 2014). The SAT equation outputs include many literals and clauses, adding complexity to the problem. Moreover, there is no straightforward relationship between the SAT literals l_i and the variables x_i , or between the clauses and the inequality coefficients.

SAT encoding and source	Inequality to convert into SAT Formulas: $x_1 - 2x_2 + 3x_3 \le 3$
Encoding 1 (Abío et al., 2011)	$(l_4) \land (\overline{l_1} \lor l_2 \lor \overline{l_5}) \land (l_5 \lor \overline{l_3} \lor \overline{l_6}) \land (l_6)$
Encoding 2 (Hölldobler et al., 2012)	$ \begin{array}{c} (\overline{l_4} \lor l_9) \land (\overline{l_5} \lor l_{10}) \land (\overline{l_6} \lor l_{11}) \\ \land (\overline{l_7} \lor l_{12}) \land (\overline{l_8} \lor l_{13}) \land (\overline{l_9} \lor l_{14}) \land (\overline{l_{10}} \lor l_{15}) \land (\overline{l_{11}} \lor l_{16}) \\ \land (\overline{l_{12}} \lor l_{17}) \land (\overline{l_{13}} \lor l_{18}) \land \\ (\overline{l_3} \lor l_4) \land (\overline{l_3} \lor l_5) \land (\overline{l_3} \lor l_6) \land \\ (l_2 \lor l_9) \land (l_2 \lor l_{10}) \land (\overline{l_1} \lor l_4) \land (\overline{l_4} \lor l_2 \lor l_{11}) \land \\ (\overline{l_5} \lor l_2 \lor l_{12}) \land (\overline{l_6} \lor l_2 \lor l_{13}) \land (\overline{l_9} \lor \overline{l_1} \lor l_{15}) \land \\ (\overline{l_{10}} \lor \overline{l_1} \lor l_{16}) \land (\overline{l_1} \lor l_1 \lor l_{17}) \land (\overline{l_{12}} \lor \overline{l_1} \lor l_{18}) \land (\overline{l_7}) \land \\ (\overline{l_8}) \land (\overline{l_7} \lor l_2) \land (\overline{l_{13}} \lor \overline{l_1}) \end{array} $
Encoding 3 (Eén & Sörensson, 2006)	$(l_5 \vee \overline{l_3} \vee l_2) \wedge (l_7 \vee \overline{l_3} \vee \overline{l_1}) \wedge (\overline{l_8} \vee \overline{l_3}) \wedge (\overline{l_8} \vee l_2) \wedge (l_6 \vee l_8 \vee \overline{l_7}) \wedge (l_4 \vee \overline{l_6} \vee \overline{l_5}) \wedge (\overline{l_4}) $
Encoding 4 (Eén & Sörensson, 2006)	$ \begin{vmatrix} (\overline{l_3} \vee \overline{l_1} \vee \overline{l_4}) \wedge (l_3 \vee l_1 \vee \overline{l_4}) \wedge (\overline{l_3} \vee l_1 \vee l_4) \wedge (l_3 \vee \overline{l_1} \vee l_4) \wedge (l_3 \vee \overline{l_5}) \wedge \\ (l_1 \vee \overline{l_5}) \wedge (\overline{l_3} \vee \overline{l_1} \vee l_5) \wedge (l_3 \vee \overline{l_2} \vee l_5 \vee \overline{l_6}) \wedge (l_3 \vee l_2 \vee \overline{l_5} \vee \overline{l_6}) \wedge \\ (\overline{l_3} \vee \overline{l_2} \vee \overline{l_5} \vee \overline{l_6}) \wedge (\overline{l_3} \vee l_2 \vee l_5 \vee \overline{l_6}) \wedge (\overline{l_3} \vee l_2 \vee \overline{l_5} \vee l_6) \\ \wedge (\overline{l_3} \vee \overline{l_2} \vee l_5 \vee l_6) \wedge (l_3 \vee l_2 \vee \overline{l_5} \vee l_6) \wedge (\overline{l_3} \vee l_2 \vee \overline{l_5} \vee \overline{l_6}) \wedge (l_3 \vee l_2 \vee \overline{l_5} \vee \overline{l_7}) \wedge (l_3 \vee \overline{l_2} \vee \overline{l_7}) \\ \wedge (\overline{l_3} \vee \overline{l_2} \vee \overline{l_5} \vee l_7) \wedge (\overline{l_3} \vee \overline{l_5} \vee l_7) \wedge (\overline{l_3} \vee l_2 \vee l_7) \wedge (\overline{l_7} \vee \overline{l_6} \vee l_3) \wedge \\ (\overline{l_7} \vee \overline{l_6} \vee \overline{l_2}) \wedge (\overline{l_7} \vee \overline{l_6} \vee l_5) \wedge (l_7 \vee l_6 \vee \overline{l_3}) \wedge (l_7 \vee l_6 \vee l_2) \wedge (l_7 \vee l_6 \vee \overline{l_5}) \wedge (\overline{l_7} \vee \overline{l_6}) \end{vmatrix} $
Encoding 5 (Manthey et al., 2014)	$ \begin{array}{ $

B. TT net complementary details

B.1. General architecture

Figure 3 gives the general architecture for a 2D-TT net. In this Figure 3, we can observe that TT net is similar to a Neural Additive Model (NAM) (Agarwal et al., 2020): like TT net, NAM is a sum of non-linear functions with small input size: 1 for NAM and $n \leq 16$ for \mathcal{TT} net. The main difference is that NAM is built for plotting only one continuous variable function, while we are built for multiple discrete variable functions.

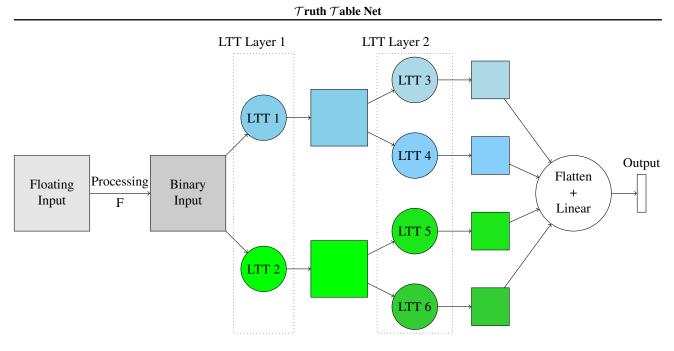


Figure 3. General architecture of the TT net model with a one-channel input. Layer 0 is a pre-processing layer that allows image binarization. Then follow two layers of 2D Learning Truth Table (LTT) blocks with group g = 1: two blocks in the first layer, four in the second. It should be noted that the LTT block of layer 2 does not take as input all the filters of layer 1, as it is usually the case: it only takes the filter of their groups. Finally, the last linear layer performs the classification. Depending on the application the processing F and the final Linear Layer can change.

B.2. First layer: pre-processing layer

Before applying the batch normalisation and the step function, we quantify the inputs as $x^q = \lfloor \frac{x}{q} \rfloor \cdot s$ where x is the real-valued input, x^q is the quantized input to be fed into the \mathcal{TT} net and s is the quantization step size which can be set to s = 1/255 to emulate 8-bit fixed-point values, or 2ϵ for adversarial training with a l_{∞} disturbance limit of ϵ . (Jia & Rinard, 2020)

B.3. Last layer: linear classifier

Depending on the application, the last layer can be floating point weights (scalability experiment), 1-bit weights or 4-bit weights. Next paragraphs describes 1) a possible natural accuracy optimisation and the transformation of the linear layer into CNF, especially for Formal verification.

Last layer. The last linear layer is composed of a linear layer and a batch normalisation. The weights of the linear layer can be natural instead of binary but this leads to a large increase in the size of the SAT formulas.

Natural features. We may also increase the amount of information held by the vector of features V by accepting natural values. Coming back to our Example 1 for Section 3.2, we can see the output y = [0, -5, 3, -2, 1, -4, 4, -1, 10, 5, 13, 8, 11, 6, 14, 9] as $y = -5 \times [0, 1, 0, 0, 0, 0, 0, 0, 0, 0, 0, 0, 0] + 3 \times [0, 0, 1, 0, 0, 0, 0, 0, 0, 0, 0, 0, 0, 0] + \dots + 9 \times [0, 0, 0, 0, 0, 0, 0, 0, 0, 0, 0]$. Therefore, each of these coefficients can have an associated SAT expression of its own.

For the sake of natural accuracy performance, as in (Evans et al., 2021), it is advisable to encode features and weights on 8 or 4 bits. However, the results in this paper are given for binary features and weights.

As we trained the TT net with a final linear layer and then a batch normalisation, we encoded the last layer for the label *i* as follows:

$$y_i = \sum_{k=1}^{|V|} w_{k,i} V_k + b_i$$

and

$$y_i^{BN} = \texttt{BatchNorm}(y_i) = \gamma \cdot \frac{y_i - \mathbb{E}(y_i)}{\sqrt{Var[y_i] + \epsilon}} + \beta = \frac{\sum_{k=1}^{|V|} \gamma w_{k,i} V_k + \gamma b_i - \mathbb{E}(y_i)}{\sqrt{Var[x] + \epsilon}} + \beta$$

1771

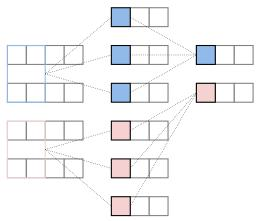
with $\epsilon = 1e - 5$ and \cdot denotes element-wise multiplication. We can rewrite the equality as:

$$y_i^{BN} = \sum_{k=1}^{|V|} \tilde{w}_{k,i} V_k + \tilde{b}_i$$
$$\tilde{w}_{k,i} = \lfloor \frac{\gamma w_{k,i}}{\sqrt{Var[y_i] + \epsilon}} \rfloor$$
$$\tilde{b}_i = \frac{\gamma b_i - \mathbb{E}(y_i)}{\sqrt{Var[y_i] + \epsilon}} + \beta$$

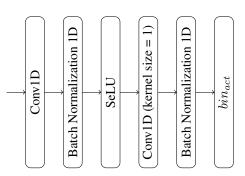
To facilitate the CNF conversion, we also restrict the variance statistics and the scale parameter γ in BatchNorm() of the last layer to be scalars computed on the whole feature map rather than per-channel statistics. Before rounding, we multiply $\tilde{w}_{k,i}$ and \tilde{b}_i by 100 in order to keep some details contained in the floating points. This inequality is encoded with the project (Ignatiev et al., 2018). The overall project is based on Sympy (Meurer et al., 2017).

B.4. Computation LTT with group g = 2 in 1-dimension

Computation of a LTT block 1D with group g = 2 is given in Table



(a) E-AE LTT internal working for 1 dimension: first 1D-CNN layer of kernel size 2, stride 1 and group g = 2. The amplification layer (second Conv1D layer) has an amplification parameter, $\tau = 3$ of kernel size 1 and stride 1.The intermediate values are real and the input/output values are binary.



(b) LTT overview of a Expanding AutoEncoder LTT in 1 dimension: the Conv1D with kernel size = 1 is the amplification layer. The intermediate values are real and the input/output values are binary.

Figure 4. Learning Truth Table Block (LTT)

B.5. Code comparison

Figure 5 gives a code comparison between a Pytorch (Paszke et al., 2019) computation of CNN form of TT net and its equivalent Numpy (Van Der Walt et al., 2011) truth table form. Both gives the same result if the truth tale is created from the CNN.

```
# PyTorch CNN computation
import torch
import torch.nn as nn
conv1 = nn.Conv2d(1, 32, 3) ;
image_bin # Shape (1, 1, 28, 28))
output = conv1(image_bin)
output_bin = act_bin(output)
```

```
def BitsToInt(bits):
  m,n = bits.shape
  a = 2**np.arange(n)[::-1]
  return bits @ a
  # Numpy LTT Layer computation
  import torch.nn.Unfold as U
  import numpy as np
  u = U(kernel_size=3)
  image_bin # Shape (1, 1, 28, 28))
  TT_l = np.array(32, 2**9)
  image_unfold = u(image_bin).reshape(9,-1)
  H0 = np.sqrt(image_unfold.shape[-1])
  image_unfoldint = BitsToInt(image_unfold)
  res = TT_l[:, image_unfoldint]
  output = res.reshape(1, 32, H0, H0)
```

Figure 5. Computation of DCNN standard and LTT layer with numpy.

B.6. Automatic training & post-training optimizations

B.6.1. Don't Care Terms (DCTs) INJECTION VIA DUAL STEP (DS) ACTIVATION FUNCTION

We transform the classic step function by adding a noise zone in the middle as follows: Given a threshold $T \in \mathbb{R}$, we define the noisy binary activation function $h : \mathbb{R} \to \mathbb{R}$ for an input x as:

$$DS_{act,T}(x) = \begin{cases} 1 & \text{if } \mathbf{x} \in \left[\frac{T}{2}, \infty\right), \\ r & \text{if } \mathbf{x} \in \left[-\frac{T}{2}, \frac{T}{2}\right], \\ 0 & \text{if } \mathbf{x} \in \left(-\infty, -\frac{T}{2}\right] \end{cases}$$

where $r \in \{0, 1\}$ is a random binary integer that follows a Bernoulli distribution with probability 1/2.

The goal of the activation function is to propose a way to integrate the "don't care" term directly in the learning phase. By doing so, we also introduce the "don't care" for the LTT block: in fact, instead of assigning the value 0 or 1 in the truth table, if the output falls in the "noisy part" - then it means for that input we don't care. It leads to a drastic simplification of the CNF/DNF equation.

B.6.2. LTT CORRELATION: REDUCING THE NUMBER OF LTT

To reduce the number of LTT obtained with TT net, we introduce a new metric called Truth Table Correlation (TTC). This metric is based on the idea that two different LTT blocks may learn similar Truth Tables as they are all completely decoupled from each other. Thus, to prevent filter/truth table redundancy, we introduce a correlation measure between two LTT block rules. It is defined as follows:

$$TTC(y_1, y_2) = \begin{cases} \frac{HW(y_1, \overline{y_2})}{|y_1|} - 1 & \text{if } abs(\frac{HW(y_1, \overline{y_2})}{|y_1|} - 1) > \frac{HW(y_1, \overline{y_2})}{|y_1|} \\ \frac{HW(y_1, y_2)}{|y_1|} & \text{otherwise.} \end{cases}$$

where y_1 and y_2 are the outputs of the LTT blocks, $\overline{y_2}$ is the negation of y_2 , $|y_1|$ represents the number of elements in y_1 , HW is the Hamming distance function (the Hamming distance between two equal-length strings of symbols is the number of positions at which the corresponding symbols are not equal). TTC metric varies from -1 to 1. For TTC = -1, the LTT blocks are exactly opposite while they are the same if TTC = 1. We systematically filter redundant rules above the threshold correlation of ± 0.9 . If the correlation is positive, we delete one of the two filters and give the same value to the second filter. If the correlation is negative, we delete one of the two filters and give the opposite value to the second filter.

B.6.3. POLYNOMIAL ACTIVATION FUNCTION

We propose to use the order 2 polynomial approximation of the ReLu function as proposed in (Gottemukkula, 2020), to raise the accuracy without losing the property of interpretability, Boolean circuit conversion, and formal verification. for that, we simply use two binary layers for classification, separated by the order 2 polynomial activation function. As the feature and the weights are binary, we can transform this non-linear block into 1 linear block and increase the size of the feature size F by order F^2 using AND gates.

B.6.4. Scaling global \mathcal{TT} net architecture

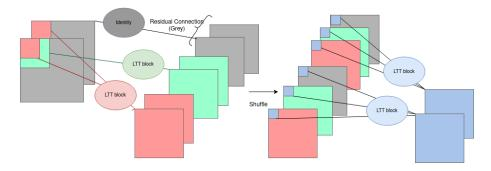


Figure 6. Multi-head CNN layers, with green layers as output from shallow-big LTT block, red as output from the deep-small LTT block and grey from the residual connection.

Multi-head CNN layers. First, we add multi-head CNN layers into TT net. Figure 6 shows the structure of the multi-head CNN layers used. With the aim to increase the learning capacity of TT net while still maintaining a small look-up table, it makes perfect sense that we want some LTT blocks to see deeply between channels but have small kernel size (called deep-small LTT blocks), but also want some LTT blocks that have larger kernel size but shallow between channels (called shallow-big LTT block).

Residual connection. We also stabilise the training by concatenating the input. In the case of stride 2, we apply an average pooling and reuse the Dual Step activation function.

Shuffle operation and second stage LTT block. Finally, we shuffle the channels in order to set side by side the channels from the deep-small LTT block, followed by the shallow-small LTT block, and then the residual connection. Then we add a second LTT block that takes the three channels as input and outputs a value.

B.6.5. PERMUTATION STRATEGY: IMPROVEMENT OF THE ACCURACY FOR TABULAR DATASET

The \mathcal{TT} net decoupled nature is at the same time its strength and its weakness. It means that one feature of V, the final vector before the final binary linear regression, can only see a subpart of all the inputs - whereas in MLP one feature of V can see all the inputs. To overcome this natural drawback of \mathcal{TT} net, we present a straightforward and efficient strategy that randomly tries multiple pairs of features. More precisely, the updated dataset \mathcal{D}_f is composed of the original dataset \mathcal{D} , concatenated will P permutated versions of its features: $\mathcal{D}_f = \mathcal{D}||Perm_1(\mathcal{D})|| \dots ||Perm_P(\mathcal{D})$, where || denotes the concatenation operation and $Perm_i$ are randomly chosen permutations on F elements.

B.6.6. ROBDD RULE FORMAT FOR TABULAR DATASET ONLY

At this step, a rule is in DNF format. However, we prefer to have the rules in a decision tree format. Therefore, we transform our DNF into its equivalent ROBDD graph. A Binary Decision Diagram (BDD) is a directed acyclic graph used to represent a Boolean function. They were originally introduced by (Lee, 1959; Akers, 1978). In (Bryant, 1986), Randal Bryant introduced the Reduced Ordered BDD (ROBDD), which is a canonical form given an identical ordering of input variables, equivalent Boolean functions will always reduce to the same ROBDD. This is a desirable property for determining formal equivalence and very useful for visualizing rules. We perform the transformation with PyEda library (Aqajari et al., 2021). Graphs, given in Figure 2, are small and easy to understand.

B.7. Ablation study: amplification layer study for natural accuracy

From a practical standpoint, using eight filters in layer one and one filter in layer two drastically improves the learning capacity of the TT net and therefore the natural accuracy as well. This observation is consistent with other published studies (Sandler et al., 2018). We computed the natural accuracy for two models (model A(6,6) and model B(7,7)), for three types of amplifications (no amplification, ×4, ×8) and high noise training (see Table 13 in Appendix E.3 for more details). Results are presented in Table 8. We confirm that in all cases, adding an amplification layer significantly improves the resulting natural accuracy.

Table 8. Effect of amplification layer on TT net natural accuracy. Natural accuracy was examined for three different types of amplification configuration, for CIFAR-10 and MNIST, in the case of training with high noise.

			Natural accuracy				
Dataset	Noise Training	Amplification	Model A (6,6)	Model B (7,7)			
		None	82.63%	92.42%			
MNIST	0.4	$\times 4$	85.67%	94.19%			
		$\times 8$	87.59%	95.77%			
		None	22.40%	28.05%			
CIFAR-10	16/255	$\times 4$	27.86%	37.29%			
		$\times 8$	32.19%	47.12%			

C. ImageNet scalability- complementary details

Training details. We employed the DoReFa-Net method (Zhou et al., 2016) for CIFAR-10, a technique for training convolutional neural networks with low-bitwidth activations. Finally, to overcome the limitations of the TT net grouping method, we extended the training to 500 epochs, resulting in a more accurate model. We train the networks using the SGD optimizer with a minibatch size of 128. Learning rate is 0.001, the loss is cross entropy. We use SGD momentum is 0.9 and the weight decay is 5e-4. Finally the learning rate scheduler cosine annealing (Loshchilov & Hutter, 2016) with a maximum number of iterations 200. We use random crop function and horizontal flip as data augmentation techniques for training.

Architecture details. There are 3 layers of multihead-layer with n = 16, the last 2 with stride 2, there are $64 \times l$ filters with l the layer number.

D. Global exact interpretability - complementary details

D.1. Model architecture and training conditions - general

Training method. We built our training method on top of (Jia & Rinard, 2020) project and we refer to their notations for this Section. We trained the networks using the Adam optimizer (Kingma & Ba, 2014) for 10 epochs with a minibatch size of 128. The mean and variance statistics of batch normalization layers are recomputed on the whole training set after training finishes.

Weights initialization. Weights for the final connected layers are initialized from a Gaussian distribution with standard deviation 0.01 and the mask weights in BinMask are enforced to be positive by taking the absolute value during initialization.

Other hyperparameters. We apply a weight decay of 1e - 7 on the binarized mask weight of BinMask.

Architecture. Each dataset has the same input layers and output layer, with of course the size adapted to the dataset for the output layer. The first layer is a Batch Normalization layer with an ϵ of 10^{-5} and a momentum of 0.1. It is followed by the LTT block, which will be detailled for each dataset. Finally, the binary linear regression is computed, with input and output features sizes detailled below.

D.2. Model architecture and training conditions - dataset specific

Adult. We trained the Adult dataset in 10 epochs. The first layer is the Batch Normalization layer as described above. It is followed by a LTT block. The first convolution has 10 filters. The convolution is done with a stride of 5, a kernel size of 5

and no padding. It is followed by a Batch Normalization layer with the same parameters as the input one. The following convolution has 10 filters and a kernel size and a stride of 1. A last Batch Normalization finishes with the same parameter as above the LTT Block. The final linear regression takes 200 features as input and 2 as outputs. The learning rate is 0.005.

Breast-Cancer. We trained the Breat-Cancer dataset in 10 epochs. The first layer is the Batch Normalization layer as described above. It is followed by a LTT block. The first convolution has 10 filters. The convolution is done with a stride of 4, a kernel size of 3 and no padding. It is followed by a Batch Normalization layer with the same parameters as the input one. The following convolution has 10 filters and a kernel size and a stride of 1. A last Batch Normalization finishes with the same parameter as above the LTT Block. The learning rate is 0.005.

Compas. We trained the Compas dataset in 60 epochs. The first layer is the Batch Normalization layer as described above. It is followed by a LTT block. The first convolution has 20 filters (amplification of 20). The convolution is done with a stride of 1, a kernel size of 6 and no padding. It is followed by a Batch Normalization layer with the same parameters as the input one. The following convolution has 5 filters and a kernel size and a stride of 1. A last Batch Normalization finishes with the same parameter as above the LTT Block. The final linear regression takes 60 features as input and 2 as outputs. The learning rate is 0.0005. Only the best model in terms of testing accuracy was kept.

Cancer. We trained the Cancer dataset in 10 epochs. The first layer is the Batch Normalization layer as described above. It is followed by a LTT block. The first convolution has 10 filters (amplification of 10). The convolution is done with a stride of 1, a kernel size of 6 and no padding. It is followed by a Batch Normalization layer with the same parameters as the input one. The following convolution has 10 filters and a kernel size and a stride of 1. A last Batch Normalization finishes with the same parameter as above the LTT Block. The final linear regression takes 80 features as input and 2 as outputs. The learning rate is 0.005.

Diabetes. We trained the Diabetes dataset in 10 epochs. The first layer is the Batch Normalization layer as described above. It is followed by a LTT block. The first convolution has 10 filters (amplification of 10). The convolution is done with a stride of 1, a kernel size of 6 and no padding. It is followed by a Batch Normalization layer with the same parameters as the input one. The following convolution has 10 filters and a kernel size and a stride of 1. A last Batch Normalization finishes with the same parameter as above the LTT Block. The final linear regression takes 295 features as input and 3 as outputs. The learning rate is 0.0005.

D.3. Dataset details

All datasets have been split 5 times in a 80-20 train-test split for k-fold testing.

Adult. The Adult dataset contains 48,842 individuals with 18 binary features and a label indicating whether the income is greater than 50K\$ USD or not.

Breast-Cancer. More details in (Zwitter & Soklic, 1988).

Compas. The Compas dataset consists of 6,172 individuals with 10 binary features and a label that takes a value of 1 if the individual does not re-offend and 0 otherwise.

Cancer. Cancer dataset contains 569 data points with 30 numerical features. The goal is to predict if a tumor is cancerous or not. We encoded each integer value into a one-hot vector, resulting in a total of 81 binary features.

Diabetes. Regarding the Diabetes dataset, it contains 100000 data points of patients with 50 features, both categorical and numerical. We kept 43 features, 5 numerical and the other are categorical which resulted in 291 binary features and 5 numerical features. We will predict one of the three labels for hospital readmission.

D.4. Complementary results ablation study

We present additional results for the ablation study in Table 9.

Permutation strategy influence. Except for Compas, the algorithm is valuable for $P \ge 5$. Indeed, the accuracy increases by 1.2%, 0.7%, 0.4% for the datasets Adult, Cancer, and Diabetes respectively when using the permutation strategy. On the other hand, it drastically amplifies the complexity, with a 10 to 40-fold increase, depending on the dataset. We also note that the permutation strategy has barely any impact on the average number of conditions per rule. This is expected as this metric is heavily depending on the kernel size of TT net.

Rules optimizations influence. Complexity decreases drastically from \mathcal{R} to \mathcal{R}_{opt} : between ×1.4 and ×2.8 for Adult, between ×1.9 and ×2.3 for Compas, between ×1.8 and ×5.3 for Cancer and between ×1.4 and ×5.4 for Diabetes. On the other hand, except for Compas, the optimizations lead to a slight decrease in measured accuracy, the largest observed decreases being -0.5%, -0.7%, and -0.9% for the datasets Adult, Cancer, and Diabetes respectively. In addition, we can observe that the size of each rule decreases: this is mainly due to the DCTs injection. Quine-McCluskey algorithm (Quine, 1952) outputs smaller rules with DCTs usage. Finally, in the case P = 10, many rules are filtered, even with the high threshold ± 0.9 .

<i>Table 9.</i> Ablation study results for TT net on the four datasets. All results are computed for 5 models with 5 different k-fold for learning.
No permutation column refers to normal dataset. Complexity is defined as the total number of conditions for all rules.

Deterret	Permutations	No Perm	utation	P =		P =	= 10
Dataset	Rule Set used	\mathcal{R}	\mathcal{R}_{opt}	\mathcal{R}	\mathcal{R}_{opt}	\mathcal{R}	\mathcal{R}_{opt}
	Accuracy (%)	83.4 ± 0.6	83.2 ± 0.5	84.6 ± 0.3	84.2 ± 0.3	84.4 ± 0.5	83.9 ± 0.3
	F1-score (%)	61.1 ± 1.3	61.1 ± 1.4	65.9 ± 1.4	66.1 ± 1.6	66.9 ± 0.6	64.0 ± 5.7
Adult	Number of rules	7.0 ± 2.2	6.0 ± 2.2	137.0 ± 6.8	130.0 ± 9.8	310.0 ± 27.8	260.0 ± 23.0
	Complexity	47.0 ± 15.6	24.0 ± 8.5	909.0 ± 212.2	673.0 ± 144.5	2156.0 ± 374.5	1404.0 ± 181.7
	Avgerage conditions/rule	5.6 ± 1.2	3.3 ± 1.5	6.7 ± 1.4	5.1 ± 0.9	7.8 ± 0.9	5.8 ± 0.4
	Statistical Parity	99.0 ± 0.6	82.4 ± 1.1	85.1 ± 7.1	96.3 ± 2.9	93.8 ± 2.5	$nan \pm nan$
	Odds Equalized	0.0 ± 0.0	0.0 ± 0.0	-0.1 ± 0.0	- 0.1 ± 0.1	-0.1 ± 0.0	- 0.1 ± 0.1
	Extraction time (s.)	7 ± 2	8 ± 1	9 ± 1	10 ± 2	17 ± 2	17 ± 4
	Train Time (s.)	53 ±	= 2	56 :	± 3	58	± 1
	Accuracy (%)	66.4 ± 1.3	66.4 ± 1.3	65.5 ± 1.2	65.5 ± 1.2	66.1 ± 1.6	66.1 ± 1.6
	F1-score (%)	72.2 ± 1.7	72.2 ± 1.7	71.3 ± 0.7	71.3 ± 0.7	70.8 ± 2.1	70.8 ± 2.1
Compas	Number of rules	13.0 ± 1.8	13.0 ± 1.8	219.0 ± 9.9	219.0 ± 9.9	511.0 ± 9.5	511.0 ± 9.5
	Complexity	343.0 ± 41.0	155.0 ± 21.8	6118.0 ± 812.3	2670.0 ± 468.4	15541.0 ± 1276.7	7974.0 ± 918.0
	Avgerage conditions/rule	27.1 ± 3.2	10.3 ± 1.3	27.9 ± 2.4	12.2 ± 1.6	30.4 ± 2.4	15.6 ± 1.8
	Statistical Parity	81.4 ± 3.0	81.4 ± 3.0	100.0 ± 0.0	100.0 ± 0.0	100.0 ± 0.0	100.0 ± 0.0
	Odds Equalized	0.0 ± 0.0	0.0 ± 0.0	0.0 ± 0.1	0.0 ± 0.1	0.1 ± 0.1	0.1 ± 0.1
	Extraction time (s.)	7 ± 1	7 ± 1	12 ± 1	12 ± 1	22 ± 1	21 ± 1
	Train Time	117 :	± 7	118	± 3		± 8
	Accuracy (%)	96.4 ± 1.0	95.7 ± 0.9	95.7 ± 0.9	95.7 ± 0.7	97.1 ± 0.6	97.1 ± 0.7
	F1-score (%)	94.9 ± 1.6	94.3 ± 1.6	94.6 ± 1.4	93.8 ± 1.0	96.0 ± 1.0	96.0 ± 1.2
Cancer	Number of rules	60.0 ± 3.6	49.0 ± 6.8	288.0 ± 8.7	231.0 ± 21.5	615.0 ± 22.0	371.0 ± 61.8
	Complexity	1098.0 ± 239.5	205.0 ± 33.7	5222.0 ± 167.4	2924.0 ± 328.5	10467.0 ± 1902.1	4665.0 ± 1027.4
	Avgerage conditions/rule	19.4 ± 2.8	4.2 ± 0.3	17.6 ± 0.6	13.3 ± 0.8	17.2 ± 2.5	12.1 ± 1.1
	Extraction time (s.)	9 ± 1	9 ± 1	18 ± 1	18 ± 1	31 ± 5	30 ± 5
	Train Time (s.)	19 ±		20 :		-	± 2
	Accuracy (%)	56.7 ± 0.2	56.7 ± 0.2	57.0 ± 0.5	57.0 ± 0.5	57.4 ± 0.8	56.5 ± 0.9
	F1-score (%)	56.7 ± 0.2	56.7 ± 0.2	57.0 ± 0.5	57.0 ± 0.5	57.4 ± 0.8	56.5 ± 0.9
Diabetes	Number of rules	35.0 ± 5.9	33.0 ± 5.2	406.0 ± 15.7	406.0 ± 15.7	1059.0 ± 45.5	1043.0 ± 46.2
	Complexity	568.0 ± 131.9	106.0 ± 27.6	7834.0 ± 1143.0	5561.0 ± 761.1	21644.0 ± 2802.2	15475.0 ± 2224.5
	Avgerage conditions/rule	16.2 ± 1.3	3.6 ± 0.4	19.4 ± 2.5	13.8 ± 1.7	20.8 ± 2.8	14.3 ± 1.7
	Extraction time (s.)	19 ± 3	18 ± 2	35 ± 6	34 ± 5	68 ± 4	67 ± 5
	Train Time (s.)	110 =	± 4	126	± 8	149	± 4

D.5. Results tabular dataset

Table 10 shows the results of various models on three tabular datasets: Adult breast Cancer. The comparisons include linear models such as Decision Tree and Logistic Regression, and non-linear models such as Diff Logic Net, RRL, Decision Rule Sets and the proposed TT net model. The evaluation criteria include accuracy and the number of gates in the model. The results show that TT net has comparable accuracy to other models while having a smaller number of gates. We also want to hightligths that RRL need more than a hour to train on adult wheras we need few seconds. Finally, any of these models can scale to Cifar-10 with 70% accuracy as us. We also highlight that BNNs is not interpretable by design and therefore can not be considedred as an exact and global interpretable model. We deicde too put LogicNet ithat comparison, despitdes the fact that not interpretation study was made on the model, as we think as the model is suitable for interpretablility even if it was not made.

D.6. Complementary results on adult dataset use-case

Changing existing rules & adding a new rule. We first change the existing rules by, on the one hand, optimizing numerical values of existing conditions and on the other hand adding complementary conditions. We optimized on the training

		Linear Models						Non Linear Model											
	Decision Tree				~		Logic Net n et al., 2022)	RRL (Wa	ng et al., 2021b)		Decision (Yang et al., 2021)		(Big) H.K.		(Big) ut H.K.	Ours (with	small) H.K.	Ours (withou	
	Acc.	#Param	Acc.	#Param	Acc.	#Gates	Acc.	#Gates	Acc.	#Gates	Acc.	#Gates	Acc.	#Gates	Acc.	#Gates	Acc.	#Gates	
Adult	79.5%	50	84.8%	234	84.8%	1280	85.7%	5 10**6	84.4%	83	85.3%	1475	85.3%	2156	84.8%	471	84.8%	563	
Breast Cancer	71.9%	100	72.9%	104	76.1%	640	-	-	-	-	-	-	-	-	77.6 %	71	77.6 %	123	
Compas	-	-	-	-	-	-	-	-	66.5%	42	-	-	-	-	66.4%	155	66.4%	343	

Table 10. Comparison of accuracy (acc.) and number of gates (# Gates) for different models on tabular datasets. Our results is given with and without Human Knowledge (H.K.) injection.

dataset the numerical values in the "Years of Education" condition, and we fixed it to 12. Then, we added the conditions "Is a School Prof" in Rule 2. In fact, it seems to be an important feature as we find it in almost all other configurations. We also added "Born In Peru" in Rule 3 as we simply add the countries of South and Latin America (other such countries did not change performances so we did not include them). The accuracy went up to 83.66% and 83.61% respectively and the statistical parity to 0.823 and 0.824 respectively. These changes are done on the train, altogether leading to test the accuracy of 84.0% (+0.4%) and a statistical parity of 0.826 (+0.02). Surprisingly, age and job type do not influence the prediction. We also noticed that the "Statistical Weight" feature is used in most of the models. Therefore, we decided to add the following rule displayed in Figure 2 : (Age < 28) \forall Farmer \forall HandlerCleaner \forall Machinist \forall ((Age > 60) \land (StatisticalWeight < 300k)). The accuracy went further up to 84.6%(+1%), and the statistical parity to 0.838 + (+0.01). This illustrates the possibility to add human knowledge to a CNN-based model.

Other model for Adult. Regarding this specific model in Figure 2, the rules are fully interpretable. Yet, depending on the features learnt by TT net, it would be sometimes not fully interpretable: indeed, the feature Statistical Weight is a feature regarding the sampling weight of each group in the Adult census, see Figure 7. This feature does not give a clear indication about an individual. Moreover, some clear unfair rules regarding the Race attribute were deducted by the algorithm such as the Born in Columbia/Dominican Republic/Ecuador features. These features are not directly the Race attributes, but are correlated to the Race of the individual. Here, it would translate to a ghost rule describing a Latin American. This model even learnt the Black and Asian attribute with an accuracy of 82.28%. By removing these two conditions, we got an accuracy of 82.43%. These rules are clearly affected by inter-attributes correlation. As such, the original dataset and the features used have to be carefully analysed to ensure a fair algorithm.

E. Sound complete verification - complementary details

E.1. Detailed comparison results between TT net and $\alpha - \beta$ -Crown

The detailed comparison results between TT net and $\alpha - \beta$ -Crown is presented Table 11.

E.2. Global comparison between methods

In Table 12, we are presenting a comparison of three different approaches for the formal verification of neural networks. The first approach, β -Crown (Xu et al., 2020b; Wang et al., 2021a), is a general method that can be applied to any ReLU-based DNN but does not provide any guarantee of correctness. The second approach is specific to BNNs and provides a guarantee of correctness but requires a well-crafted specific SAT solver. Our proposed TT net architecture constitutes a third approach in that it can be verified using any SAT solver, while providing a guarantee of correctness. In terms of verification time, our approach is significantly faster than $\alpha - \beta$ -Crown and slightly faster than BNN, except for low noise CIFAR-10 case. On the other hand, it should be noted that our method may show a lower verified accuracy, particularly in high-noise scenarios.

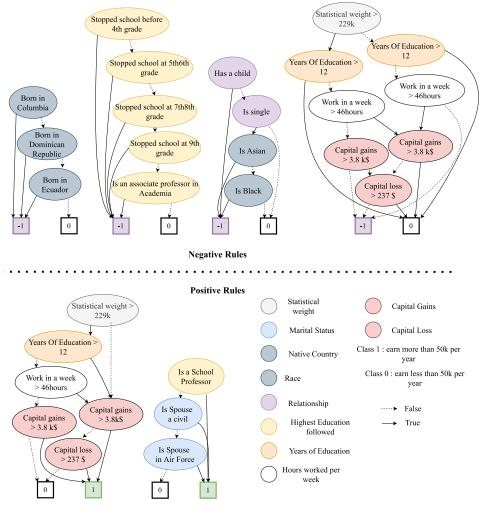
E.3. Overall architecture

In this study, we considered the three architectures shown in Table 13. All the paddings are set to 0.

E.4. Training details

Training method. We built our training method on top of (Jia & Rinard, 2020) project and we refer to their notations for this section. We trained the networks using the Adam optimizer (Kingma & Ba, 2014) for 90 epochs with a minibatch size of 128. The mean and variance statistics of batch normalization layers are recomputed on the whole training set after training finishes.

Figure 7. An other example of a learned model on the Adult dataset. With this model, we reach an accuracy of 82.28% but with much more conditions than the initial one presented in Figure 2 which reached an accuracy of 83.6%. They have 29 conditions and 8 conditions respectively.



Learning rate is 0.0005. We use Projected Gradient Descent (PGD (Madry et al., 2017)) with adaptive gradient cancelling to train robust networks, where the perturbation bound ϵ is increased linearly from 0 to the desired value in the first 50 epochs and the number of PGD iteration steps grows linearly from 0 to 10 in the first 23 epochs.

The parameter α in adaptive gradient cancelling is chosen to maximize the PGD attack success rate evaluated on 40 minibatches of training data sampled at the first epoch. Candidate values of α are between 0.6 to 3.0 with a step of 0.4. Note that α is a global parameter shared by all neurons. We do not use any data augmentation techniques for training. Due to limited computing resources and significant differences between the settings we considered, data in this paper are reported based on one evaluation run.

Weights initialization. Weights for the final connected layers are initialized from a Gaussian distribution with standard deviation 0.01, and the mask weights in BinMask are enforced to be positive by taking the absolute value during initialization.

Post-tuning parameters. We use a proportion ratio of 0.1 and a probability p = 0.05 for MNIST low noise, we double it for high noise and a proportion ratio of 0.05 and a probability p = 0.01 for CIFAR-10 low noise and we double it for high noise.

Other hyperparameters. The input quantization step s is set to be $0.61 = 0.3 \times 2 + 0.01$ for training on the MNIST dataset, and $0.064 \approx 16.3/255$ for CIFAR-10, which are chosen to be slightly greater than twice the largest perturbation bound we consider for each dataset. Except for CIFAR-10 for which we double the training noise, the training noise level is

				DNN + α - β -C	Crown		\mathcal{T}	Tnet + Classic Ve	erification Pipeline	e
Dataset	Dataset Name	Noise level	Model verified	Verified Accuracy (%)	Verification time (s)	Timeout (%)	Model verified	Verified Accuracy (%)	Verification time (s)	Timeout (%)
	cifar10_resnet	2/255	resnet_2b	27	80	21	$\mathcal{T}\mathcal{T}$ net C	31 (+4%)	0.06 (×1300)	0
	chario_reshet	1/255	resnet_4b	23	183	29	$\mathcal{TT}net\ C$	38 (+9%)	0.03 (×6100)	0
		2/255	cifar10_2_255	-	52	5	$\mathcal{T}\mathcal{T}$ net C	31	0.06 (×870)	0
	cifar2020	8/255	cifar10_8_255	-	57	9	\mathcal{TT} net A	23	0.04 (×1400)	0
		2/255	convBigRELU	-	70	6	$\mathcal{TT}net\ C$	31	0.06 (×1200)	0
		0.012	large	-	139	33	$\mathcal{T}\mathcal{T}$ net C	30	0.03 (×4600)	0
CIFAR10		0.024	large	-	45	8	\mathcal{TT} net A	23	0.04 (×1100)	0
	marabou	0.012	small	-	226	50	\mathcal{TT} net C	30	0.03 (×7500)	0
	marabou	0.024	small	-	108	25	\mathcal{TT} net A	23	0.04 (×2700)	0
		0.012	medium	-	139	33	\mathcal{TT} net C	30	0.03 (×4600)	0
		0.024	medium	-	44	8	$\mathcal{TT}net \; A$	23	0.04 (×1100)	0
		max. 13/255	cifar_base	-	262	30	\mathcal{TT} net A	13	0.5 (×520)	0
	oval21	max. 13/255	cifar_wide	-	489	60	\mathcal{TT} net A	13	0.5 (×990)	0
		max. 13/255	cifar_deep	-	496	60	$\mathcal{TT}net \; A$	13	0.5 (×1000)	0
		0.015	relu_9	-	151	6	$\mathcal{T}\mathcal{T}$ net C	99	0.07 (×2000)	0
	eran	0.012	ffnn	-	58	17	$\mathcal{TT}net\ C$	99	0.07 (×830)	0
		0.02	Convnet	-	14	0	$\mathcal{T}\mathcal{T}$ net C	98	0.07 (×2000)	0
	verivital	0.04	Convnet	-	18	0	$\mathcal{TT}net\ C$	97	0.01 (×1800)	0
MNIST		0.03	net_256x2	-	23	0	\mathcal{TT} net C	98	0.09 (×260)	0
		0.05	net_256x2	-	20	0	$\mathcal{T}\mathcal{T}$ net C	97	0.02 (×1000)	0
		0.03	net_256x4	-	129	20	$\mathcal{T}\mathcal{T}$ net C	98	0.09 (× 1430)	0
	mnistfc	0.05	net_256x4	-	193	33	\mathcal{TT} net C	97	0.02 (×9700)	0
		0.03	net_256x6	-	214	33	\mathcal{TT} net C	98	0.09 (× 2380)	0
		0.05	net_256x6	-	240	43	$\mathcal{T}\mathcal{T}$ net C	97	0.02 (×12000)	0

Table 11. Comparison of verification strategies: usage of a general DCNN to verify with α - β -Crown (Xu et al., 2020b; Wang et al., 2021a) or using specific TT net with general SAT verification method. The comparison is based on the 7 benchmarks from the VNN competition.

Table 12. Comparison of verifiable strategies according architectures, correctness, type of solver, verification time, verified accuracy and timeouts.

	Verifiable Architecture	Correctness	Type of solver	Verification Time	Verified Acc.	Timeouts
α - β -Crown (Xu et al., 2020b; Wang et al., 2021a)	All ReLU DNNs	No	Only Beta-Crown	High	High	Many
BNN (Jia & Rinard, 2020)	Only BNN	Yes	Only well crafted SAT	Very Low	Medium	Any
Ours	Only \mathcal{TT} net	Yes	Any SAT solver	Very Low	Medium	Any

Table 15. Different studied model aremeetures with 7 7 net.												
Dataset	Name	Layers	# of blocks	Filters sizes	Amplification	Kernels	Groups	Strides	Features	Parameters	FLOPS	Patch size
MNIST	Model A(6,6)	4	2	60-48-384-48	1.25-8	3-1-2-1	1-1-24-24	3-1-2-1	768	15488	0.63 m	(6,6)
	Model B(7,7)	4	2	60-48-384-48	1.25-8	3-1-3-1	1-1-48-48	2-1-2-1	2352	30780	0.77 m	(7,7)
	Model C(7,7)	4	2	144-48-384-48	3-8	3-1-3-1	1-1-48-48	2-1-1-1	8112	86580	0.98 m	(7,7)
CIFAR 10	Model A(6,6)	4	2	60-48-384-48	1.25-8	3-1-2-1	3-3-24-24	3-1-2-1	1200	17890	0.89 m	(6,6)
	Model B(7,7)	4	2	60-48-384-48	1.25-8	3-1-3-1	3-3-48-48	2-1-2-1	2352	30780	0.87 m	(7,7)
	Model C(7,7)	4	2	144-48-384-48	3-8	3-1-3-1	1-1-48-48	2-1-1-1	8112	86580	1.12 m	(7,7)

Table 13. Different studied model architectures with TT net.

equal to the testing noise level. The CBD loss is applied on MNIST high noise only and ν is set to be 5e - 4, 0 otherwise. We apply a weight decay of 1e - 7 on the binarized mask weight of BinMask. We use the encoding proposed in (Abío et al., 2011) for the linear regression encoding into SAT. In Table 4, we use Model C(7,7) except for the high noise model with CIFAR-10, we use Model A.

E.5. Example of an adversarial sound and complete verification using SAT

Figure 8 is an example of an adversarial sound and complete verification using SAT. LTT_{B2} outputs $(\overline{U_1} \vee U_2) \wedge (U_1 \vee \overline{U_1})$ that represents the CNF relation between the unknown input U_1 and the unknown input U_2 according the filter SAT equation $x_1 \wedge \overline{x3}$ for the input $\begin{bmatrix} x_0 & x_1 \\ x_2 & x_3 \end{bmatrix} = \begin{bmatrix} 1 & U_1 \\ 0 & 0 \end{bmatrix}$. In this example, we need to encode $U_1 = U_2$ in CNF: as all the input/output

relations have been pre-computed in LTT_{B2} we simply need to give the input and save the output.

F. Differentiable logic gates CNNs - complementary details

F.1. Training details

Same as for Sound and Complete Verification section, without the PGD.

F.2. Architecture details

MNIST. This model is composed of one LTT block of kernel size (3, 2) and stride 2 with no padding. The input is resized to 20 * 20 before entering the LTT block. It is followed then by a linear layer of 1600 features to 10 classes. The final linear layer is on 4 bit.

CIFAR10. This model is composed of one LTT block multihead of kernel size 4 and stride 1 with no padding. The input is resized to 20 * 20 before entering the LTT block. It is followed then by a linear layer of 1600 features to 10 classes. The final linear layer is on 1 bit. There is also a first binary CNN layer of kernel 4, sparse at 92%.

G. Glossary

Notations glossary:

- Bin: Heaviside step function defined as $Bin(x) = \frac{1}{2} + \frac{sgn(x)}{2}$ with $x \in \mathbb{R}$
- c: number of input channels
- $c_j = l_1 \wedge \cdots \wedge l_k$: conjunction j with $j \in \mathbb{N}$
- $d_j = l_1 \vee \cdots \vee l_k$: disjunction j with $j \in \mathbb{N}$
- *f*: filter number
- g: group parameter
- k: kernel size
- l_i : literal $i, l_i = x_i$ or $l_i = \overline{x_i}$ with $i \in \mathbb{N}$
- l_{∞} -norm: infinite norm
- n: number of inputs of 2D-CNN corresponding of pixel size of an input patch, $n = \frac{k^2 c}{a}$
- p: padding parameter
- prec: precondition on inputs (in the case of robustness, the ϵ -ball, which is concretely in Figure 8 the first U_1)
- *prop*: property on outputs. In our case, the property is that the prediction should not change under the perturbation. In Figure 8, *prop* is "Class 1 higher than Class 0 and Class 1 higher than Class 2" for one of the SAT equation.
- $r_{i,j} = y_i y_j > 0$: reified cardinality
- s: stride parameter
- sgn: sign function
- U: "Unknown" (undetermined if 0 or 1). Literal l in SAT equation.
- V: vector of features obtained in the penultimate layer after the flatten operation but before the final classification layer.
- x_i : Boolean variable i with $i \in \mathbb{N}$
- $\overline{x_i}$: complement of Boolean variable x_i with $i \in \mathbb{N}$
- (x_1, \dots, x_n) : set of *n* Boolean variables with $n \in \mathbb{N}$
- Φ: Boolean expression

Acronyms glossary:

- BNN: Binary Neural Network
- CNF: conjunctive Normal Form. $\Phi = (d_1 \wedge \cdots \wedge d_m)$ with $m \in \mathbb{N}$
- DCNN: Deep Convolutional Neural Network
- **DNF**: disjunctive Normal Form. $\Phi = (c_1 \lor \cdots \lor c_m)$ with $m \in \mathbb{N}$
- **DNN**: Deep Neural Network
- LTT: Learning Truth Table
- MIP: Mixed Integer Programming
- SMT: Satisfiability Modulo Theory
- TT net: Truth Table Deep Convolutional Neural Network
- 2D-CNN: 2-Dimensional Convolutional Neural Network, given filter f, stride s, padding p, kernel size k, number of input channels c. With $(i, j) \in \mathbb{N}^2$, x_X the X^{th} pixel of the considered image patch, $(x_1^{(i,j)}, \cdots, x_n^{(i,j)})$ the set of n pixels in the considered patch which top-left pixel is located at position (i, j) in the input image.

$$\Phi_{(f,s,p,k,c)} : \mathbb{R}^n \to \mathbb{R}$$
$$(x_1^{(i,j)}, \cdots, x_n^{(i,j)}) \mapsto y_f^{(i,j)} = \Phi_f(x_1^{(i,j)}, \cdots, x_n^{(i,j)})$$

In our specific case, a LTT block has the form:

$$(x_1^{(i,j)}, \cdots, x_n^{(i,j)}) \mapsto y_f^{(i,j)} = \Phi_f^2(GELU(\Phi_8^1(x_1^{(i,j)}, \cdots, x_n^{(i,j)})))$$

with $\Phi^1_{(8f,s,0,k,c)}: \{0,1\}^n \to \mathbb{R}^8$ and $\Phi^2_{(f,1,0,1,8c)}: \mathbb{R}^8 \to \{0,1\}.$

 U_1 can switch value under the norm l_{∞} and noise level $\epsilon = 0.1$. As all input/outputs have been computed and stored, the first LTT block outputs 1 (which means that the perturbation Figure 8. Example of an adversarial sound and complete verification using SAT with class 0 as the correctly predicted class for the image. After the preprocessing block, only the pixel does not influence the first LTT block), and the second one outputs two values: U_2 and the SAT equation that linked U_1 and U_2 : $U_1 = U_2$. After the linear regression, two possible conditions can lead to an attack: either the attack leads to class 1 or class 2 as the final prediction. The SAT solver outputs that the first case is impossible and the second case is possible: there is an attack that leads to the prediction being switched from class 0 to class 2.

