Bath Engineering Enhanced Quantum Critical Engines

Revathy B. S¹, Victor Mukherjee², and Uma Divakaran¹

¹Department of Physics, Indian Institute of Technology Palakkad, Palakkad, 678557, India

²Department of Physical Sciences, IISER Berhampur, Berhampur 760010, India

(Dated: October 21, 2022)

Driving a quantum system across quantum critical points leads to non-adiabatic excitations in the system. This in turn may adversely affect the functioning of a quantum machine which uses a quantum critical substance as its working medium. Here we propose a *bath-engineered quantum engine* (BEQE), in which we use the Kibble–Zurek mechanism and critical scaling laws to formulate a protocol for enhancing the performance of finite-time quantum engines operating close to quantum phase transitions. In the case of free fermionic systems, BEQE enables finite-time engines to outperform engines operating in the presence of shortcuts to adiabaticity, and even infinite-time engines under suitable conditions, thus showing the remarkable advantages offered by this technique. Open questions remain regarding the use of BEQE based on non-integrable models.

I. INTRODUCTION

The field of quantum thermodynamics aims to form a coherent understanding of the thermodynamics of quantum systems [1-7]. In classical thermodynamics, one can then use this knowledge to understand the limitations on the performance of quantum machines. In this respect, quantum control can play a significant role in enabling us to go beyond these limitations and develop high-performing quantum machines [8, 9]. This can be especially significant in the case of finite-time quantum machines [10, 11], as non-adiabatic excitations can be detrimental to the performances of such machines, thus necessitating the application of controls in order to boost their outputs [12, 13].

Control techniques such as shortcuts to adiabaticity (STA) have been shown to be highly successful in enhancing the output of finite-time quantum engines [14–19]. However, the application of STA can be highly non-trivial in many-body quantum engines, owing to the diverging dimensions of the associated Hilbert spaces. This can be especially challenging in quantum engines operating close to quantum critical points, where the diverging length and time scales can demand STA protocols involving long-range interactions [20, 21]. The above challenges motivated us to search for control protocols beyond STA for application in quantum engines operating close to quantum phase transitions.

In this work we propose a control protocol aimed at enhancing the efficiency as well as the output work of quantum engines based on free fermionic working mediums (WMs) operating close to quantum critical points [22]. Quantum phase transitions have proven to be beneficial for quantum heat engines [23–27]. The universality in quantum critical machines arising from the Kibble–Zurek mechanism (KZM) has already been studied in [28]. Here, we construct a quantum heat engine using a working medium that undergoes quantum phase transition. The formation of excitations close to the critical point due to the divergence of relaxation time results in the loss of adiabaticity, thus reducing the performance of the quantum machine [29–31]. Although conventional control techniques such as STA involve complex calculations and non-trivial many-body interactions, we propose the implementation of the *bath-engineered quantum engine* (BEQE), in which the working of the engine can be improved significantly through the simple control of bath spectral functions.

The present work is organized as follows. We describe a many-body quantum Otto cycle in Section II. In Section III, the operation of the BEQE using a generic free fermionic WM is explained in detail. We study a specific example of the BEQE using the transverse Ising model in Section IV. Finally, we summarize our results in Section V. Details of the calculations presented in this work are included in the Appendix.

II. MANY-BODY QUANTUM OTTO CYCLE

We consider an Otto cycle with the working medium (WM) described by the Hamiltonian $H(\lambda(t))$, where λ is a time-dependent parameter. The four-stroke quantum Otto cycle consists of two non-unitary strokes and two unitary strokes, as described below (Figure 1).

- (i) Non-unitary stroke $A \to B$: The WM with parameter $\lambda = \lambda_1$ is connected to an energizing bath \mathcal{E} until it reaches the corresponding steady state at B by receiving energy \mathcal{Q}_{in} from the bath.
- (ii) Unitary stroke B → C: The WM is decoupled from the energizing bath and λ is changed from λ₁ to λ₂ at a speed of 1/τ₁.

This unitary evolution is described by the Von Neumann equation of motion:

$$\frac{d\rho}{dt} = -i[H,\rho]. \tag{1}$$

(iii) Non-unitary stroke $C \rightarrow D$: The WM with $\lambda = \lambda_2$ is now connected to a decaying bath \mathcal{D} until it reaches the corresponding steady state at D; energy \mathcal{Q}_{out} flows from the WM to the bath during this stroke.

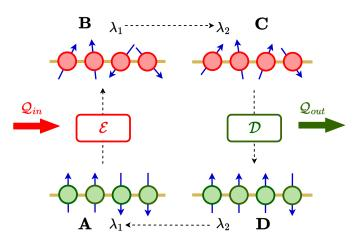


FIG. 1. Schematic diagram of a quantum Otto cycle with a many-body spin system as the working medium.

(iv) Unitary stroke D \rightarrow A: After decoupling from the decaying bath, the parameter λ is changed back to λ_1 from λ_2 with a speed of $1/\tau_2$.

The WM crosses a quantum critical point at $\lambda = \lambda_c$ during the unitary strokes, such that $\lambda_2 \leq \lambda_c < \lambda_1$. The energy at the end of stroke *i* is calculated using the equation

$$E_i = \operatorname{Tr}(H^i \rho^i) \tag{2}$$

where H^i and ρ^i are the Hamiltonian and the density matrix at i = A, B, C, D. The heat input (Q_{in}) and heat output (Q_{out}) can be calculated using

$$\mathcal{Q}_{in} = E_B - E_A \tag{3}$$

$$Q_{out} = E_D - E_C. \tag{4}$$

The output work is given by $\mathcal{W} = -(\mathcal{Q}_{in} + \mathcal{Q}_{out})$. The sign convention used here is as follows: energy is taken to be positive (negative) if it enters (leaves) the WM. The Otto cycle works as an engine when $\mathcal{Q}_{in} > 0, \mathcal{Q}_{out} < 0$ and $|\mathcal{W}| < 0$. The performance of the engine is then characterized using the quantity of efficiency (η) , which is defined as

$$\eta = -\frac{\mathcal{W}}{\mathcal{Q}_{in}}.$$
(5)

We note that other regimes of operation may arise for different signs of Q_{in} and Q_{out} , as discussed in [32].

III. BATH SPECTRAL FORM ENGINEERING

We consider a free fermionic WM, described by a Hamiltonian of the form

$$H = \sum_{k} \psi_{k}^{\dagger} H_{k} \psi_{k}$$
$$H_{k} = \vec{f}(k) . \vec{\sigma}_{k}$$
(6)

where $\vec{\sigma}_k = (\sigma_k^x, \sigma_k^y, \sigma_k^z)$ denotes the Pauli matrices corresponding to the k-th mode; $\vec{f}(k)$ is a model-dependent function for the k-th mode; and $\psi_k^{\dagger} = (c_{1k}^{\dagger} c_{2k}^{\dagger})$, where c_{jk} and c_{jk}^{\dagger} (with j = 1, 2) denote the fermionic operators corresponding to the k-th mode.

For non-interacting k modes, the density matrix ρ of the system can be written as $\rho = \bigotimes_k \rho_k$. The WM undergoes unitary dynamics during the strokes D \rightarrow A and B \rightarrow C, described by the Von Neumann equation:

$$\dot{\rho}_k = -i \left[H_k, \rho_k \right] \tag{7}$$

for each k mode. Furthermore, we assume fermionic baths such that each k mode evolves independently during the non-unitary strokes, described by the master equation [33]

$$\frac{d\rho_k}{dt} = \mathcal{G}_{\alpha}(\Delta_k)\mathcal{L}_k\left[\rho_k(t)\right] + \mathcal{G}_{\alpha}(-\Delta_k)\mathcal{L}_k^{\dagger}\left[\rho_k(t)\right] \quad (8)$$

where, following the Kubo–Martin–Schwinger condition, we have

$$\mathcal{G}_{\alpha}(-\Delta_k) = \exp(-\Delta_k/T_{\alpha})\mathcal{G}_{\alpha}(\Delta_k).$$
(9)

Here $\mathcal{G}_{\alpha}(\nu)$ denotes the spectral function of the $\alpha = \mathcal{E}, \mathcal{D}$ bath at frequency ν , whereas T_{α} is the effective temperature of the α bath [28, 34]. The superoperator \mathcal{L}_k and \mathcal{L}_k^{\dagger} are of the form

$$\mathcal{L}_{k} = \left(L_{k}\rho_{k}L_{k}^{\dagger} - \frac{1}{2} \{ L_{k}^{\dagger}L_{k}, \rho_{k} \} \right)$$
(10)
$$\mathcal{L}_{k}^{\dagger} = \left(L_{k}^{\dagger}\rho_{k}L_{k} - \frac{1}{2} \{ L_{k}L_{k}^{\dagger}, \rho_{k} \} \right)$$

with L_k being the Lindblad operators denoting jumps between the different eigenenergy levels. The above dynamics given in Equations (8)–(10) ensures that each k mode thermalizes independently with the bath, such that the steady state of the WM at the end of an isochoric stroke is given by $\rho = \otimes_k \rho_k^{\text{th}}$, where ρ_k^{th} is the Gibbs state corresponding to the k-th mode [35]. However, in general, Δ_k can be expected to vary with k, which may result in the global state $\rho = \otimes_k \rho_k^{\text{th}}$ being non-thermal. We emphasize that even though globally the WM remains in a non-thermal state, in contrast to quantum engines powered by squeezed thermal baths, none of the k modes receive any ergotropy from the \mathcal{E} and \mathcal{D} baths in this setup [36, 37]. Furthermore, this global steady state becomes thermal for Δ_k becoming a positive k-independent constant, which may happen far away from a quantum critical point, or in the limits $T_{\alpha} \to \infty$ and $T_{\alpha} \to 0$. In addition, we note that the bath considered here is local in k space, and therefore can be expected to be non-local in real space. However, this bath can become local far away from the critical point, in which regime the system may be composed of effectively non-interacting particles (see Section IV). A detailed discussion regarding the bath considered here is given in [33].

Non-adiabatic excitations are inevitable when a quantum system is driven across quantum critical points [29]. This results in a reduction in output work as well as efficiency when a quantum critical substance is made the working medium of a quantum Otto engine [28]. Here, we propose bath spectral form engineering to prevent these excitations from reducing the performance of the engine, henceforth called the *bath-engineered quantum engine* (BEQE).

In the bath engineering technique, we choose bath spectral functions \mathcal{G}_{α} with appropriate cut-offs, such that the modes which have higher probabilities of getting excited, and which are therefore detrimental to the performance of the finite-time quantum engine, are not allowed to participate in the dynamics. Although techniques such as shortcuts to adiabaticity are applied in the unitary strokes, bath engineering is performed during the nonunitary strokes (Figure 2a).

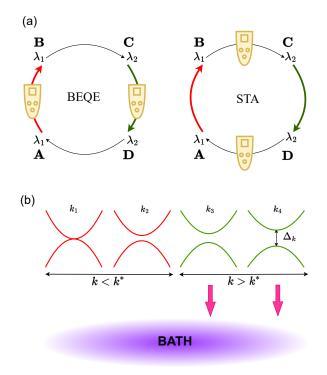


FIG. 2. (a) Schematic diagram showing bath engineering being applied during the non-unitary strokes, whereas shortcuts to adiabaticity are applied during the unitary strokes. (b) A k mode is coupled to the bath if $\Delta_k > \Delta^*$ ($k > k^*$) and is not coupled to the bath if $\Delta_k < \Delta^*$ ($k < k^*$), where $\Delta_{k^*} = \Delta^*$.

The physics of excitations generated in a system which is driven at a finite rate across a quantum critical point (QCP) are well established and are described by the Kibble–Zurek mechanism (KZM) [31, 38, 39], which was also experimentally demonstrated in [40, 41]. According to the adiabatic-impulse approximation [42], these excitations occur due to vanishing energy gaps which are below a threshold value (say, Δ^*), the expression of which can be obtained using KZ arguments as described below. Bath engineering is carried out such that the energy levels having gaps less than Δ^* are not allowed to interact with the bath, i.e, $\mathcal{G}(\Delta_k < \Delta^*) \approx 0$, thus preventing them from participating in the operation of the cycle (Figure 2b).

Kibble–Zurek-Mechanism-Assisted BEQE

According to KZM, the response of a system driven across a quantum critical point is determined by the inherent time scale (relaxation time ξ_{τ}) of the system, and the rate of change of the system Hamiltonian [38, 39, 42]. When the relaxation time ξ_{τ} of the system is greater than the rate at which the Hamiltonian parameter λ is changed, the system stops evolving adiabatically, thus resulting in non-adiabatic excitations. In order to arrive at a more quantitative analysis, let us assume that t^* is the time at which the system looses adiabaticity and excitations begin to occur. The energy gap Δ_{k_c} at the critical mode k_c scales with the distance from the critical point λ_c as [22]

$$\Delta_{k_c} \sim |\lambda - \lambda_c|^{\nu z},\tag{11}$$

where ν and z are the correlation length and dynamical critical exponents, respectively. When the parameter λ is varied using the quench protocol $\lambda = \lambda_2 + (\lambda_1 - \lambda_2) \frac{t}{\tau}$, one can write

$$\lambda - \lambda_c = \lambda_2 - \lambda_c + (\lambda_1 - \lambda_2)\frac{t}{\tau}.$$
 (12)

According to the adiabatic-impulse approximation [42], the time t^* is determined by the condition that the relaxation time ξ_{τ} is of the order of the time scale with which λ is changed, i.e.,

$$\frac{\Delta_{k_c}}{\dot{\Delta}_{k_c}}|_{t=t^*} \sim \xi_{\tau}.$$
(13)

Furthermore, the relaxation time diverges according to the scaling

$$\xi_{\tau} \sim \frac{1}{\Delta_{k_c}} \sim |\lambda - \lambda_c|^{-\nu z}.$$
 (14)

Using the expressions (11)-(14) one obtains

$$\frac{\Delta_{k_c}}{\dot{\Delta}_{k_c}}|_{t=t^*} \sim \frac{(\lambda_2 - \lambda_c) + (\lambda_1 - \lambda_2)\frac{t^*}{\tau}}{\nu z (\frac{\lambda_1 - \lambda_2}{\tau})} \sim [(\lambda_2 - \lambda_c) + (\lambda_1 + \lambda_2)\frac{t^*}{\tau}]^{-\nu z}$$
(15)

$$\Rightarrow t^* \sim t_c + \frac{\tau}{\lambda_1 - \lambda_2} \left(\nu z \left(\frac{\lambda_1 - \lambda_2}{\tau}\right)\right)^{\frac{1}{1 + \nu z}}$$
(16)

where $t_c = \tau(\lambda_c - \lambda_2)/(\lambda_1 - \lambda_2)$ is the time such that $\lambda(t_c) = \lambda_c$, and we have assumed that $(\lambda - \lambda_c) > 0$ for simplicity.

Thus, the energy gap at which the excitations begin to happen for the critical mode is given by

$$\tilde{\Delta}^* = \Delta_{k_c}|_{t^*} \sim \left(\lambda(t^*) - \lambda_c\right)^{\nu z} \sim \left(\frac{\nu z(\lambda_1 - \lambda_2)}{\tau}\right)^{\frac{\nu z}{1 + \nu z}}.$$
(17)

In the quantum Otto cycle, bath engineering is implemented during the non-unitary strokes $C \to D$ and $A \to B$ by choosing

$$\mathcal{G}_{\mathcal{D}}(\Delta_k) \approx 0 \quad \text{for} \quad \Delta_k < \Delta^*$$
$$\mathcal{G}_{\mathcal{E}}(\Delta_k) \approx 0 \quad \text{for} \quad \Delta_k < \gamma \Delta^*$$
$$\Delta^* = C_1 \tilde{\Delta}^* \tag{18}$$

respectively, such that small energy gaps which have a higher probability of getting excited do not participate in the dynamics. The scaling parameter C_1 ($C_1 > 0$), along with Equations (17) and (18), determine the lower cut-offs for the bath spectral functions; one can choose an appropriate C_1 depending on the details of the setup and the constraints involved in order to improve the performance of an engine. In the numerical results given below, we have chosen $C_1 = 1$ for simplicity; γ is the scaling factor by which a typical energy gap changes in the $D \to A$ stroke, and we have assumed that λ_2 is close to the quantum critical point, i.e.,

$$|\lambda_2 - \lambda_c|^{\nu z} \ll \tilde{\Delta}^*.$$
⁽¹⁹⁾

For non-critical λ_2 (i.e., $|\lambda_2 - \lambda_c|^{\nu z} \gg \tilde{\Delta}^*$), the energy gaps of the system at λ_2 are of the order of

$$\Delta_k \approx C_2 \left| \lambda_2 - \lambda_c \right|^{\nu z} + f(k, h_2), \qquad (20)$$

where C_2 is a model-dependent constant related to the minimum energy gap of the system, whereas $f(k, h_2)$ is a model-dependent function for the mode k. For lowenergy modes, one can expect $|f(k)| \ll C_2 |\lambda_2 - \lambda_c|^{\nu z}$ [22]. Consequently, in this case we take

$$\mathcal{G}_{\mathcal{D}}(\Delta_k) \approx 0 \quad \text{for} \quad \Delta_k < \Delta^*$$

$$\mathcal{G}_{\mathcal{E}}(\Delta_k) \approx 0 \quad \text{for} \quad \Delta_k < \gamma \Delta^*$$

$$\Delta^* = C_2 |\lambda_2 - \lambda_c|^{\nu_z} + C_3. \tag{21}$$

As before, $C_3 (|C_3| \ll C_2 |\lambda_2 - \lambda_c|^{\nu z})$ is a constant which we choose depending on the details of the WM and constraints on the bath spectral functions. We note that ideally one should consider C_3 to be a function of τ ; however, in contrast to Equations (17) and (18), here we consider a τ -independent Δ^* since C_3 can be considered to be a small correction over the first term $C_2 |\lambda_2 - \lambda_c|^{\nu z}$ (see Equation (20) and the text below).

In this control protocol, the bath spectral functions of the modes with large Δ_k (see Equations (18) and (21)), and therefore the thermalization times for these modes, remain unchanged and finite. On the other hand, the modes with small Δ_k do not evolve during the nonunitary strokes. Consequently, the durations of the nonunitary strokes of a BEQE, and in turn the total cycle period, remain the same as that of a finite-time engine without controls. Furthermore, only the modes with large Δ_k values go to their respective steady states at the end of a non-unitary stroke in a BEQE, thereby in general giving rise to non-thermal global steady states at B and D.

Next we demonstrate the bath engineering technique using a free fermionic model, which is described in the following section.

IV. BEQE WITH TRANSVERSE ISING MODEL AS A WM

A prototypical example of a free fermionic system undergoing quantum phase transition is the onedimensional transverse Ising model (TIM). It is an exactly solvable model and is thus widely studied. The Hamiltonian of the transverse Ising model is

$$H(t) = -J\sum_{n} \sigma_n^x \sigma_{n+1}^x - h(t)\sum_{n} \sigma_n^z \qquad (22)$$

where J is the nearest neighbor interaction strength; h(t) is the transverse field which is time-dependent, playing the role of λ in the previous section; and n is the lattice site index. Here, σ_n^i with i = x, y, z are the Pauli matrices at each site n. This system shows a zero temperature quantum phase transition from a paramagnetic to ferromagnetic state at the quantum critical point $h = \pm J$ [43–45]. We set J = 1 throughout the paper so that $h = \pm 1$ are the critical points.

After performing Jordan–Wigner fermionization and taking the Fourier transform, the Hamiltonian H_k takes the form [44]:

$$H_k = -2\left(h - \cos k\right)\sigma^z + 2\sin k\sigma^x.$$
 (23)

Even though unitary dynamics allows transitions only between $|0\rangle$ and $|k, -k\rangle = c_k^{\dagger} c_{-k}^{\dagger} |0\rangle$, the system bath interactions lead to transitions to the $|\pm k\rangle = c_{\pm k}^{\dagger} |0\rangle$ states as well, resulting in the mixing of states [33, 46]. Therefore, the Hamiltonian is rewritten in the basis $|0\rangle, |k\rangle, |-k\rangle, |k, -k\rangle$ as

$$H_k = \begin{bmatrix} -2(h - \cos k) & 0 & 0 & 2\sin k \\ 0 & 0 & 0 & 0 \\ 0 & 0 & 0 & 0 \\ 2\sin k & 0 & 0 & 2(h - \cos k) \end{bmatrix}$$
(24)

with eigenenergies $-\epsilon_k, 0, 0, \epsilon_k$ where $\epsilon_k = 2\sqrt{(h-\cos k)^2 + \sin k^2}$.

We now focus on the strokes of the Otto cycle with the TIM as the WM. The density matrix at B is given by ρ^B $(= \otimes_k \rho_k^B)$, where

$$\rho_k^B = \begin{bmatrix} \frac{e^{\beta \epsilon_k}}{Z_k} & 0 & 0 & 0\\ 0 & \frac{1}{Z_k} & 0 & 0\\ 0 & 0 & \frac{1}{Z_k} & 0\\ 0 & 0 & 0 & \frac{e^{-\beta \epsilon_k}}{Z_k} \end{bmatrix}$$
(25)

is the thermal state for the mode k corresponding to $T = T_H$ and $h = h_1$.

Here $\beta = \frac{1}{k_B T_H}$ (k_B is set to unity for the rest of the paper) and $Z_k = 2 + e^{\beta \epsilon_k} + e^{-\beta \epsilon_k}$ are the partition functions for each k mode. In the unitary stroke (B \rightarrow C), the transverse field is changed from h_1 to h_2 according to the protocol,

$$h(t) = h_1 + (h_2 - h_1)(\frac{t}{\tau_1}), \qquad t \in [0, \tau_1]$$
 (26)

in a time τ_1 with $h_1 \gg h_2$. During the non-unitary stroke $(C \to D)$ the system again reaches a state $\rho^D = \bigotimes_k \rho_k^D$, where ρ_k^D is the thermal state for the mode k corresponding to T_C and $h = h_2$ at D. The transverse field h_2 is then changed back to h_1 using the same quench protocol but in time τ_2 in the unitary stroke $D \to A$.

Now let us examine how bath engineering is implemented in TIM. We first focus on the case of $h_2 \rightarrow 1$. As discussed before, we make use of selective coupling between the bath and the working medium so that some k modes close to the critical mode k_c , having an energy gap Δ_k lower than the threshold value $\Delta^* \left(=\left(\frac{\nu z(h_1-h_2)}{\tau}\right)^{\frac{\nu z}{1+\nu z}}\right)$, are prohibited from interacting with the bath, thereby preventing these modes from thermalizing.

The energy gaps between the adjacent non-degenerate eigenstates of the Hamiltonian (24) are given by

$$\Delta_k = \epsilon_k = 2\sqrt{(h - \cos k)^2 + \sin^2 k}.$$
 (27)

For TIM, the critical exponents are $\nu = 1$ and z = 1 so that Δ^* , as obtained in Equations (17) and (18), is given by

$$\Delta^* = \sqrt{\frac{h_1 - h_2}{\tau_2}} \tag{28}$$

Below we present the steps required to incorporate bath engineering into the quantum Otto cycle.

(a) As discussed above, we consider a lower cut-off for the decaying bath spectral function, given by $\mathcal{G}_{\mathcal{D}}(\Delta) \approx 0$ for $\Delta_k < \Delta^*$ (see Equations (18) and (28)). This choice of bath spectral function ensures that modes with $\Delta_k < \Delta^*$ are not allowed to interact with the decaying bath, so that $\rho_k^D = \rho_k^C$ for these modes.

On the other hand, modes with $\Delta_k > \Delta^*$ thermalize with the decaying bath and reach the state $\rho_k^D = \frac{e^{-\beta_C H_k(h_2)}}{Z_k}$ at D.

- (b) In the D \rightarrow A stroke, the Hamiltonian is changed from h_2 to h_1 , starting from the state ρ_k^D to reach ρ_k^A .
- (c) At A, the lower cutoff for the energizing bath is chosen to be $\mathcal{G}_{\mathcal{E}} \approx 0$ for $\Delta_k < \gamma \Delta^*$ where γ is

chosen in such a way that $\gamma \Delta^*$ is of the order of the lower-energy gaps for $h = h_1$ which allows for some modes to be bath-engineered in the energizing bath stroke. This results in $\rho_k^B = \rho_k^A$ for such modes.

The modes with $\Delta_k > \gamma \Delta^*$ are allowed to interact with the energizing bath, leading the system to the steady state given by Equaion (25).

(d) From B to C, the system is quenched and all modes evolve to reach ρ^C .

The total heat input and output of the system are calculated using

$$\mathcal{Q}_{in} = \sum_{k} \mathcal{Q}_{in}^{k} \tag{29}$$

$$Q_{out} = \sum_{k} Q_{out}^{k} \tag{30}$$

and the work output and efficiency of the engine are obtained using

$$\mathcal{W} = \sum_{k} \mathcal{W}_{k}$$
$$\mathcal{W}_{k} = -\left(\mathcal{Q}_{in}^{k} + \mathcal{Q}_{out}^{k}\right)$$
$$\eta = -\frac{\mathcal{W}}{\sum_{k} \mathcal{Q}_{in}^{k}}.$$
(31)

As discussed in Section II, a mode k acts as an engine with non-zero work output for $\mathcal{Q}_{in}^k > 0$, $\mathcal{Q}_{out}^k < 0$ and $\mathcal{W}_k < 0$.

We depict the variation of the output work and the efficiency of the engine after implementing bath engineering in Figure 3. To obtain a complete picture, we compare BEQE with finite-time engines without any control, finite-time engines with the presence of shortcuts to adiabaticity in the unitary strokes, and engines operating in the adiabatic limit, i.e., $\tau_1 = \tau_2 = \tau \rightarrow \infty$ (or infinitetime engines). As shown in [20], the STA Hamiltonian involves long-range interactions. However, one can truncate the control Hamiltonian to M-body terms to obtain a physically realizable approximate STA protocol. In Figure 3, we present a comparison of the output work as a function of τ (= $\tau_1 = \tau_2$). As expected, engines using STA always perform better than the finite-time engines without controls. However, interestingly, the BEQE outperforms the engines using STA, as well as the perfectly adiabatic engine, for a wide range of τ values, thus exhibiting the remarkable benefits offered by the bath engineering technique.

Similarly, we also plot the efficiency η as a function of τ (see inset of Figure 3) and compare BEQE with engines operating with different techniques. Here also we find that BEQE outperforms all other engines for the same range of τ values as in the work output analysis. The expressions for $|\mathcal{W}|_{adia}$ and η_{adia} are given in Appendix A.

The fact that BEQE outperforms other engines can be explained using Figure 4, where the Q_{in} and Q_{out} values

for a perfect adiabatic engine are plotted as a function of individual k modes. In Figure 4, it can be seen that even when the engine works in the adiabatic limit, there are some k modes close to the critical mode which do not function as an 'engine' ($Q_{in} < 0$). To understand this better, let us consider the adiabatic limit where $\rho_k^C = \rho_k^B$ in the eigenbasis. In this limit, Q_{in} for each k mode is given by (see Appendix A for details)

$$Q_{in}^{k} = \frac{\Delta_{k}(h_{1})}{2} \left[\frac{\left(e^{-\frac{\beta_{H}\Delta_{k}(h_{1})}{2}} - e^{\frac{\beta_{H}\Delta_{k}(h_{1})}{2}} \right)}{Z(h_{1})} - \frac{\left(e^{-\frac{\beta_{C}\Delta_{k}(h_{2})}{2}} - e^{\frac{\beta_{C}\Delta_{k}(h_{2})}{2}} \right)}{Z(h_{2})} \right]$$
(32)

For \mathcal{Q}_{in}^k to be positive,

$$\frac{\sinh(\frac{\beta_H \Delta_k(h_1)}{2})}{2 + \cosh(\frac{\beta_H \Delta_k(h_1)}{2})} < \frac{\sinh(\frac{\beta_C \Delta_k(h_2)}{2})}{2 + \cosh(\frac{\beta_C \Delta_k(h_2)}{2})}.$$
 (34)

There can be modes for which this condition is not satisfied, resulting in 'non-engine' modes in the adiabatic limit. BEQE helps to remove these non-engine modes from participating in the non-unitary strokes, thereby boosting the performance of the engine compared to the perfectly adiabatic engine. It can be noted that the presence of non-engine modes is essential for the BEQE to outperform the adiabatic engine. For instance, when $T_H \to \infty \ (\beta_H \to 0)$, Equation 34 may be satisfied for all modes so that the technique of BEQE will not provide better results compared to the adiabatic engine. However, we emphasize that although Equation (34) and the discussion above are specific to TIM WM, BEQE can be expected to perform better than generic finite-time free fermionic quantum critical engines, following the arguments presented in Section III.

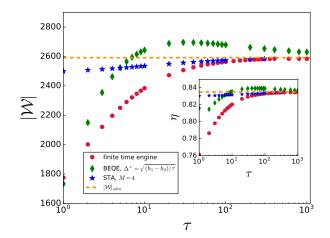


FIG. 3. $|\mathcal{W}|$ is plotted as a function of τ for the critical engine using different techniques. Inset: η is plotted as a function of τ . The parameters used are $L = 1000, h_1 = 10, h_2 = 1, T_H =$ $20, T_C = 1, \gamma = 6.5, \tau_1 = \tau_2 = \tau$.

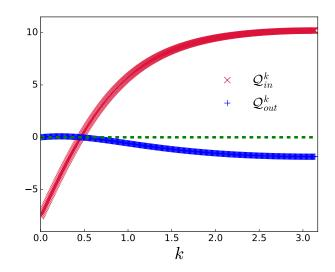


FIG. 4. \mathcal{Q}_{in}^k and \mathcal{Q}_{out}^k are plotted as functions of k modes for the critical engine in the adiabatic limit. The parameters are $L = 1000, h_1 = 10, h_2 = 1, T_H = 20, T_C = 1$. The green dashed line represents the zero of heat.

We note that BEQE depends on the appropriate choice of bath spectral function (18), which again depends on τ through Equation (17). However, in experimental setups, it might be difficult to change the bath-spectral function for every change of τ . Consequently, we examine the robustness of the bath engineering protocol by plotting the work output and efficiency vs τ for constant values of Δ^* . In this case also, the results show that the engine performance can be enhanced by choosing appropriate *constant* values of Δ^* as shown in Figure 5, thus highlighting the effectiveness of the proposed protocol in practical scenarios.

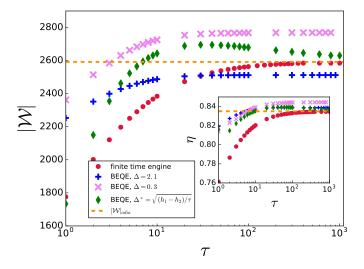


FIG. 5. $|\mathcal{W}|$ is plotted as a function of τ using constant value of Δ^* for all τ . Inset: η is plotted as a function of τ . Here, $\gamma(\Delta^* = 2.1) = 9$ and $\gamma(\Delta^* = 0.3) = 62$. Other parameters are same as in Figure 3.

We point out that one may be able to further simplify the control protocol by implementing bath engineering in only one of the non-unitary strokes (single-stroke BEQE). In Figure 6 it can be seen that even a single-stroke BEQE performed better than the finite- and infinite-time engines. Therefore, this simplified protocol can be helpful as long as the overall work output can be increased, which one can calculate following the mechanism discussed above, even though there might be scenarios in which this simplified protocol may not suffice.

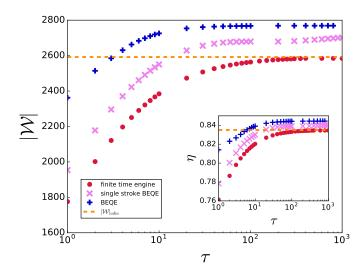


FIG. 6. $|\mathcal{W}|$ is plotted as a function of τ using a constant value of Δ^* for all τ with bath engineering only in the $\mathbf{C} \rightarrow \mathbf{D}$ non-unitary stroke (single-stroke BEQE) and with bath engineering in both the non-unitary strokes (BEQE). Inset: η is plotted as a function of τ . Here $\Delta^* = 0.3, \gamma = 62$. Other parameters are same as in Figure 3.

Even though we have set $h_2 = 1$ for Figures 3, 5, and 6, the improvement shown by BEQE persists when one crosses the quantum critical point during the unitary strokes. This is shown in Figure 7 in which we have used (see Equation (21))

$$\Delta^* = C_2(1 - h_2) + C_3 \tag{35}$$

to improve the output work and efficiency for $h_2 < 1$.

We note that as we decrease τ , more k modes get excited and become detrimental to the performance of the engine, thereby resulting in a diminishing work output in all cases, in the small τ regime. This, in turn, is also reflected in the decreasing power output for small values of τ , as shown in Figures 8 and 9 in Appendix B.

V. CONCLUSIONS

We have proposed the bath-engineered quantum engine, in which, through the appropriate choice of bath spectral functions, one can dramatically boost the performance of quantum critical engines based on free fermionic

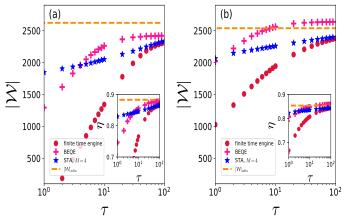


FIG. 7. $|\mathcal{W}|$ is plotted as a function of τ for (a) $h_2 = 0.5, C_3 = 0.02$ and (b) $h_2 = 0.8, C_3 = 0.08$, with Δ^* given by Equation (21). Here $L = 1000, h_1 = 10, T_H = 20, T_C = 1, \tau_1 = \tau_2 = \tau, C_2 = 2$ (see Equation (27)).

WMs. The operation of the BEQE inherently depends on the Kibble–Zurek mechanism; consequently, knowledge about the universality class of the WM and the strokes of the Otto cycle suffice to implement this method. This is in stark contrast to conventional methods such as shortcuts to adiabaticity, in which one may need detailed knowledge about the eigenspectrum for their application. We emphasize that the improvement in performance in the case of the BEQE is also accompanied by the simplicity of formulating the control protocol, as compared to more conventional techniques, such as STA, in which the unitary strokes may involve non-trivial many-body terms in quantum systems driven through quantum critical points [19-21]. We note that the costs of applying STA and the BEQE also raise important questions. The cost of STA has been widely studied in the literature, for example, in [47-50]. These costs depend on the control Hamiltonian, which in the case of critical systems may involve long-range interactions [20] and can be expected to be strongly dependent on the details of the setup in question. In the case of the BEQE, the control approach involves introducing lower cut-offs in the bath spectral functions (see Equations (18) and (21)). As discussed in [51, 52], one can engineer these cut-offs by introducing filters in the form of harmonic oscillators with appropriate frequencies. As for STA, we expect the cost of the BEQE to depend on the details of the implementation. However, a detailed discussion regarding the comparison of costs of BEQE and STA goes beyond the scope of the current paper. Furthermore, interestingly, in spite of the simplicity of the proposed control protocol, our analysis with TIM WM shows that the BEQE can outperform quantum engines assisted through STA, and even infinitetime quantum engines, thus highlighting the significant benefits offered by this control method. We also exhibit the robustness of the BEQE control protocol by considering constant values of Δ^* .

The control protocol proposed here can be expected to be most relevant in quantum critical engines, owing to the high probability of excitations in systems driven through quantum phase transitions, and the presence of manybody interaction terms in the corresponding STA Hamiltonians. However, one can expect the BEQE, which depends on introducing lower cut-offs into bath spectral functions, to be applicable even away from criticality, for multi-level WMs involving non-equispaced energy levels. On the other hand, as one can infer from Equations (18) and (21), this protocol becomes invalid in the presence of equispaced energy levels.

Several existing setups can be suitable for the experimental realization of the BEQE, such as trapped ions [53-57], optical lattices [58], superconducting qubits, nitrogen vacancy centers in diamond [59], NMR qubit systems [60], etc. For example, quantum simulators based on trapped ions have already been used to study the Kibble–Zurek mechanism in momentum space [40].

Finally, we note that although this technique appears to be highly successful in the case of free fermionic WMs, open questions remain in the case of its application with non-integrable WMs, where such non-interacting kmodes may not exist. For example, one can choose the WM to be the antiferromagnetic transverse Ising model with a longitudinal field (LTIM), described by the Hamiltonian

$$H = J \sum_{i} \sigma_i^z \sigma_{i+1}^z - B_x(t) \sum_{i} \sigma_i^x - B_z \sum_{i} \sigma_i^z.$$
 (36)

Here J is the strength of antiferromagnetic interaction, B_z is a longitudinal field, and B_x denotes a timedependent transverse field. The competition between Jand B_z leads to a quantum phase transition from the antiferromagnetic state to the paramagnetic state at a critical value of B_x^c for a fixed value of B_z [61, 62]. One can model an Otto cycle using LTIM WM and implement the BEQE as described above (see Appendix C). However, preliminary studies suggest that, unlike the case of the integrable model, there is no improvement in the output of the BEQE in this case (see Figure 10). This can be attributed to the absence of non-interacting momentum modes, as obtained for free fermionic systems. However, additional rigorous studies are needed to acquire a deeper understanding of the possibility of the application of BEQE to quantum engines based on more generic non-integrable WMs.

ACKNOWLEDGMENTS

R.B.S. and U.D. acknowledge CHANDRA super cluster of IIT Palakkad, in which all numerical simulations were performed. V.M. acknowledges support from Science and Engineering Research Board (SERB) through MATRICS (Project No. MTR/2021/000055) and Seed Grant from IISER Berhampur.

Appendix A: Adiabatic Evolution of TIM

The energies at the end of stroke i are calculated using the expression

$$E_i = \sum_k \operatorname{Tr}[H_k^i \rho_k^i].$$
(A1)

where i = A, B, C, D.

(i) At B: The density matrix is given by Equation (25) and the Hamiltonian in the diagonal basis takes the form

The energy E_B can be calculated as follows

$$\operatorname{Tr}[H_k(h_1)\rho_k^B] = \frac{\epsilon_k(h_1)}{Z(h_1)} \left(e^{-\beta_H \epsilon_k(h_1)} - e^{\beta_H \epsilon_k(h_1)} \right)$$
(A3)

or

$$E_B = \sum_k \operatorname{Tr}[H_k(h_1)\rho_k^B]$$
(A4)

$$=\sum_{k}\frac{\epsilon_{k}(h_{1})}{Z(h_{1})}\left(e^{-\beta_{H}\epsilon_{k}(h_{1})}-e^{\beta_{H}\epsilon_{k}(h_{1})}\right) \quad (A5)$$

(ii) At C: If the evolution is purely adiabatic, the populations in the eigenenergy levels do not change, resulting in

$$\rho_k^{C,adia} = \rho_k^B = \begin{bmatrix} \frac{e^{\beta_H \epsilon_k(h_1)}}{Z(h_1)} & 0 & 0 & 0\\ 0 & \frac{1}{Z(h_1)} & 0 & 0\\ 0 & 0 & \frac{1}{Z(h_1)} & 0\\ 0 & 0 & 0 & \frac{e^{-\beta_H \epsilon_k(h_1)}}{Z(h_2)} \end{bmatrix}$$
(A6)

and

with $\epsilon_k(h_2) = 2\sqrt{(h_2 - \cos k)^2 + \sin k^2}$. Therefore,

$$E_C^{adia} = \sum_k \frac{\epsilon_k(h_2)}{Z(h_1)} \left(e^{-\beta_H \epsilon_k(h_1)} - e^{\beta_H \epsilon_k(h_1)} \right)$$
(A8)

(iii) At D: This energy can be calculated similarly to that at B so that

$$E_D = \sum_k \frac{\epsilon_k(h_2)}{Z(h_2)} \left(e^{-\beta_C \epsilon_k(h_2)} - e^{\beta_C \epsilon_k(h_2)} \right)$$
(A9)

(iv) At A: Following the same procedure used to calculate the energy E_C^{adia} in order to find the energy E_A^{adia} , we obtain

$$E_A^{adia} = \sum_k \frac{\epsilon_k(h_1)}{Z(h_2)} \left(e^{-\beta_C \epsilon_k(h_2)} - e^{\beta_C \epsilon_k(h_2)} \right) \quad (A10)$$

The input heat energy absorbed by the WM in the non-unitary stroke $A \to B$ can be easily calculated, and is given by

$$\mathcal{Q}_{in}^{adia} = E_B - E_A^{adia}$$

$$= \sum_k \epsilon_k(h_1) \{ \frac{\left(e^{-\beta_H \epsilon_k(h_1)} - e^{\beta_H \epsilon_k(h_1)}\right)}{Z(h_1)}$$

$$- \frac{\left(e^{-\beta_C \epsilon_k(h_2)} - e^{\beta_C \epsilon_k(h_2)}\right)}{Z(h_2)} \}$$
(A11)

Similarly,

$$\begin{aligned} \mathcal{Q}_{out}^{adia} &= E_D - E_C^{adia} \\ &= \sum_k \epsilon_k(h_2) \{ \frac{\left(e^{-\beta_C \epsilon_k(h_2)} - e^{\beta_C \epsilon_k(h_2)} \right)}{Z(h_2)} \\ &- \frac{\left(e^{-\beta_H \epsilon_k(h_1)} - e^{\beta_H \epsilon_k(h_1)} \right)}{Z(h_1)} \}. \end{aligned}$$
(A12)

We can now calculate the output work of the engine in the adiabatic limit, which is given by

$$|\mathcal{W}|_{adia} = \sum_{k} \left(\epsilon_k(h_1) - \epsilon_k(h_2) \right)$$

$$\left\{ \frac{\left(e^{-\beta_H \epsilon_k(h_1)} - e^{\beta_H \epsilon_k(h_1)} \right)}{Z(h_1)} - \frac{\left(e^{-\beta_C \epsilon_k(h_2)} - e^{\beta_C \epsilon_k(h_2)} \right)}{Z(h_2)} \right\}$$
(A13)

resulting in

$$\eta_{adia} = 1 - \frac{\sum_{k} \epsilon_{k}(h_{2}) \{ \frac{\left(e^{-\beta_{H} \epsilon_{k}(h_{1})} - e^{\beta_{H} \epsilon_{k}(h_{1})}\right)}{Z(h_{1})} - \frac{\left(e^{-\beta_{C} \epsilon_{k}(h_{2})} - e^{\beta_{C} \epsilon_{k}} \Phi_{2}\right)}{Z(h_{2})} 9. \quad |\mathcal{P}| \text{ is plotted as a function of } \tau \text{ for } h_{2} < 1. \text{ Here,} \\ \frac{Z(h_{2})}{Z(h_{2})} - \frac{Z(h_{2})}{Z(h_{2})} + \frac{Z(h_{2})}{Z(h_{2$$

Appendix B: Power Output for BEQE

The power output for an engine is defined as

$$\mathcal{P} = \frac{-\mathcal{W}}{\tau_{\text{total}}} \tag{B1}$$

where $\tau_{\text{total}} = \tau_1 + \tau_2 + \tau_H + \tau_C$, with $\tau_H(\tau_C)$ being the time duration of the A \rightarrow B (C \rightarrow D) non-unitary stroke. As shown in Figures 8 and 9, the BEQE outperforms finite-time engines without controls and with STA for a wide range of τ values.

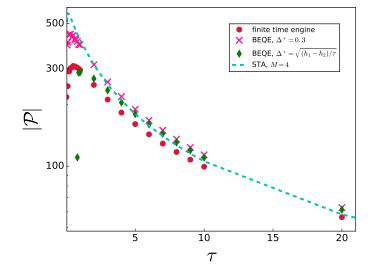
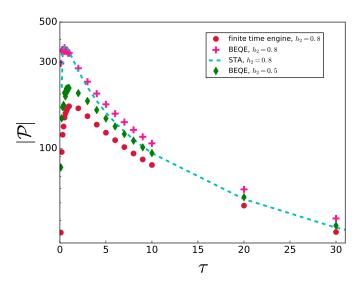


FIG. 8. $|\mathcal{P}|$ is plotted as a function of τ using different values of Δ^* . All parameters are same as in Figure 5. We have set $\tau_H + \tau_C = 4$.



Appendix C: BEQE Using LTIM WM

With LTIM as the WM of the quantum Otto cycle, the transverse field B_x is changed from an h_1 to an h_2 value during the unitary strokes. Following the technique presented here, bath engineering can be implemented by evaluating the corresponding Δ^* using the Kibble–Zurek mechanism and then choosing an appropriate cut-off for bath spectral functions such that energy gaps which are less than Δ^* do not participate in the dynamics. LTIM falls under the same universality class as that of TIM.

Let us discuss the implementation of single-stroke bath

engineering in LTIM. When performing bath engineering, some levels will not be allowed to thermalize, depending upon the energy gap. There are 2^L energy levels for a system size L and thus $2^L - 1$ energy gaps. Those energy levels having gaps less than the threshold value of $\Delta^* = \left(\frac{\nu z(h_1-h_2)}{\tau}\right)^{\frac{\nu z}{1+\nu z}}$ will not thermalize. On the other hand,

those with energy gaps greater than $\left(\frac{\nu z(h_1-h_2)}{\tau}\right)^{\frac{\nu z}{1+\nu z}}$ will thermalize according to the equation

$$p_i = p_{i-1} e^{-(E_i - E_{i-1})/T}$$
(C1)

where p_i and p_{i-1} are the populations in the i^{th} and $(i-1)^{th}$ energy levels.

• In the C \rightarrow D non-unitary stroke, the Hamiltonian is with a transverse field h_2 . The energy gaps are compared with the Δ^* value. Those energy levels having gaps greater than Δ^* are allowed to interact with the decaying bath in the C \rightarrow D stroke and thus thermalize according to

$$\frac{p_{i+1}^D}{p_i^D} = e^{-(E_{i+1} - E_i)/T_c} \tag{C2}$$

where $E_{i+1} - E_i > \Delta^*$.

In order to apply bath engineering in the case of gaps that are less than Δ^* , i.e., when $E_{i+1} - E_i < \Delta^*$, we have two possibilities.

(i) If $E_i - E_{i-1} > \Delta^*$, the populations are determined by the condition

$$p_i^D + p_{i-1}^D = p_i^C + p_{i-1}^C.$$
 (C3)

(ii) If $E_i - E_{i-1} < \Delta^*$, the *i*th level does not interact with any other level, leading to $p_i^D = p_i^C$.

Solving these system of equations, along with the condition that $\sum_i p_i^D = 1$, we obtain the populations of all the other energy levels at D. Thus, we have ρ'^D , which is the state reached after carrying out bath engineering.

• From D to A, h_2 is changed back to h_1 from ρ'^D using the evolution equation

$$\frac{d\rho}{dt} = -i[H,\rho] \tag{C4}$$

which gives the new density matrix at A, ρ'^A .

- At A, the system with the Hamiltonian $H(h_1)$ is connected to the energizing bath. All energy levels interact with each other, resulting in the steady state at B.
- B \rightarrow C stroke, h_1 changed to h_2 by evolving the system from ρ^B to obtain ρ^C .

Now, for the bath-engineered engine,

$$\mathcal{Q}'_{in} = E_B - E'_A \tag{C5}$$

$$\mathcal{Q}'_{out} = E'_D - E_C \tag{C6}$$

$$\mathcal{W}' = -(\mathcal{Q}'_{in} + \mathcal{Q}'_{out}) \tag{C7}$$

$$\eta' = -\mathcal{W}'/\mathcal{Q}'_{in} \tag{C8}$$

Numerical analysis suggests that bath engineering failed to improve the performance of the engine in this case (see Figure 10). We also investigated the implementation of bath engineering in both energizing and decaying strokes, and again failed to improve the performance of the engine.

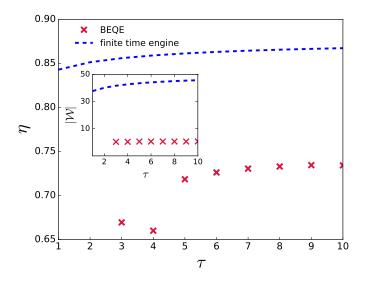


FIG. 10. η is plotted as a function of τ for the BEQE using LTIM as the WM compared with a finite-time engine. Inset: |W| as a function of τ . The parameters used are $L = 6, h_1 = 10, h_2 = 0.75, T_H = 500, T_C = 0.1, \tau_1 = \tau_2 = \tau$.

- Robert Alicki and Ronnie Kosloff, "Introduction to quantum thermodynamics: History and prospects", in *Thermodynamics in the Quantum Regime: Fundamental Aspects and New Directions*, edited by Felix Binder, Luis A. Correa, Christian Gogolin, Janet Anders, and Gerardo Adesso (Springer International Publishing, Cham, 2018) pp. 1–33.
- [2] Sai Vinjanampathy and Janet Anders, "Quantum thermodynamics", Contemporary Physics 57, 545–579 (2016).
- [3] Jochen Gemmer, Mathias Michel, and Günter Mahler, Quantum thermodynamics: Emergence of thermodynamic behavior within composite quantum systems, Vol. 784 (Springer: Berlin/Heidelberg, Germany, 2009).
- [4] Ronnie Kosloff, "Quantum thermodynamics: A dynamical viewpoint", Entropy 15, 2100–2128 (2013).
- [5] Felix Binder, Luis A Correa, Christian Gogolin, Janet Anders, and Gerardo Adesso, "Thermodynamics in the quantum regime", Fundamental Theories of Physics 195, 1–2 (2018).
- [6] Sourav Bhattacharjee and Amit Dutta, "Quantum thermal machines and batteries", The European Physical Journal B 94, 239 (2021).
- [7] Nathan M. Myers, Obinna Abah, and Sebastian Deffner, "Quantum thermodynamic devices: From theoretical proposals to experimental reality", AVS Quantum Science 4, 027101 (2022).
- [8] Paolo A. Erdman and Frank Noé, "Identifying optimal cycles in quantum thermal machines with reinforcementlearning", npj Quantum Information 8, 1 (2022).
- [9] Ilia Khait, Juan Carrasquilla, and Dvira Segal, "Optimal control of quantum thermal machines using machine learning", Phys. Rev. Research 4, L012029 (2022).
- [10] H. T. Quan, Yu-xi Liu, C. P. Sun, and Franco Nori, "Quantum thermodynamic cycles and quantum heat engines", Phys. Rev. E 76, 031105 (2007).
- [11] Victor Mukherjee and Uma Divakaran, "Many-body quantum thermal machines", Journal of Physics: Condensed Matter 33, 454001 (2021).
- [12] David Gelbwaser-Klimovsky, Wolfgang Niedenzu, and Gershon Kurizki, "Chapter twelve - thermodynamics of quantum systems under dynamical control", (Academic Press: Cambridge, MA, USA, 2015) pp. 329–407.
- [13] V. Mukherjee, A. Zwick, A. Ghosh, X. Chen, and G. Kurizki, "Enhanced precision of low-temperature quantum thermometry via dynamical control", Commun Phys 2, 162 (2019).
- [14] A. del Campo, J. Goold, and M. Paternostro, "More bang for your buck: Super-adiabatic quantum engines", Sci. Rep. 4, 6208 (2014).
- [15] Andreas Hartmann, Victor Mukherjee, Wolfgang Niedenzu, and Wolfgang Lechner, "Many-body quantum heat engines with shortcuts to adiabaticity", Phys. Rev. Research 2, 023145 (2020).
- [16] Jiawen Deng, Qing-hai Wang, Zhihao Liu, Peter Hänggi, and Jiangbin Gong, "Boosting work characteristics and overall heat-engine performance via shortcuts to adiabaticity: Quantum and classical systems", Phys. Rev. E 88, 062122 (2013).
- [17] Mathieu Beau, Juan Jaramillo, and Adolfo del Campo, "Scaling-up quantum heat engines efficiently via short-

cuts to adiabaticity", Entropy 18, 168 (2016).

- [18] Adolfo del Campo, Aurélia Chenu, Shujin Deng, and Haibin Wu, "Friction-free quantum machines", in *Thermodynamics in the Quantum Regime: Fundamental Aspects and New Directions*, edited by Felix Binder, Luis A. Correa, Christian Gogolin, Janet Anders, and Gerardo Adesso (Springer International Publishing, Cham, 2018) pp. 127–148.
- [19] Dries Sels and Anatoli Polkovnikov, "Minimizing irreversible losses in quantum systems by local counterdiabatic driving", Proceedings of the National Academy of Sciences 114, E3909–E3916 (2017).
- [20] Adolfo del Campo, Marek M. Rams, and Wojciech H. Zurek, "Assisted finite-rate adiabatic passage across a quantum critical point: Exact solution for the quantum ising model", Phys. Rev. Lett. 109, 115703 (2012).
- [21] Michael Kolodrubetz, Dries Sels, Pankaj Mehta, and Anatoli Polkovnikov, "Geometry and non-adiabatic response in quantum and classical systems", Physics Reports 697, 1–87 (2017), geometry and non-adiabatic response in quantum and classical systems.
- [22] Subir Sachdev, *Quantum Phase Transitions*, 2nd ed. (Cambridge University Press, 2011).
- [23] Michele Campisi and Rosario Fazio, "The power of a critical heat engine", Nature communications 7, 1–5 (2016).
- [24] Yang-Yang Chen, Gentaro Watanabe, Yi-Cong Yu, Xi-Wen Guan, and Adolfo del Campo, "An interactiondriven many-particle quantum heat engine and its universal behavior", npj Quantum Information 5, 88 (2019).
- [25] Yu-Han Ma, Shan-He Su, and Chang-Pu Sun, "Quantum thermodynamic cycle with quantum phase transition", Phys. Rev. E 96, 022143 (2017).
- [26] Giulia Piccitto, Michele Campisi, and Davide Rossini, "The ising critical quantum otto engine", arXiv preprint arXiv:2205.09528 (2022).
- [27] Thomás Fogarty and Thomas Busch, "A many-body heat engine at criticality", Quantum Science and Technology 6, 015003 (2020).
- [28] B. S Revathy, Victor Mukherjee, Uma Divakaran, and Adolfo del Campo, "Universal finite-time thermodynamics of many-body quantum machines from kibble-zurek scaling", Phys. Rev. Research 2, 043247 (2020).
- [29] A. Dutta, G. Aeppli, B. K. Chakrabarti, U. Divakaran, T. F. Rosenbaum, and D. Sen, *Quantum phase tran*sitions in transverse field spin models: from statistical physics to quantum information (Cambridge University Press, Cambridge, 2015).
- [30] Anatoli Polkovnikov, Krishnendu Sengupta, Alessandro Silva, and Mukund Vengalattore, "Colloquium: Nonequilibrium dynamics of closed interacting quantum systems", Rev. Mod. Phys. 83, 863–883 (2011).
- [31] Jacek Dziarmaga, "Dynamics of a quantum phase transition and relaxation to a steady state", Advances in Physics **59**, 1063–1189 (2010).
- [32] V. Mukherjee, W. Niedenzu, A. G. Kofman, and G. Kurizki, "Speed and efficiency limits of multilevel incoherent heat engines", Phys. Rev. E 94, 062109 (2016).
- [33] M. Keck, S. Montangero, G. E. Santoro, R. Fazio, and D. Rossini, "Dissipation in adiabatic quantum computers: lessons from an exactly solvable model", New Journal of Physics 19, 113029 (2017).

- [34] H. P. Breuer and F. Petruccione, *The Theory of Open Quantum Systems* (Oxford University Press, 2002).
- [35] Shusa Deng, Gerardo Ortiz, and Lorenza Viola, "Dynamical critical scaling and effective thermalization in quantum quenches: Role of the initial state", Phys. Rev. B 83, 094304 (2011).
- [36] J. Roßnagel, O. Abah, F. Schmidt-Kaler, K. Singer, and E. Lutz, "Nanoscale heat engine beyond the carnot limit", Phys. Rev. Lett. **112**, 030602 (2014).
- [37] Wolfgang Niedenzu, Victor Mukherjee, Arnab Ghosh, Abraham G Kofman, and Gershon Kurizki, "Quantum engine efficiency bound beyond the second law of thermodynamics", Nature communications 9, 1–13 (2018).
- [38] Wojciech H. Zurek, Uwe Dorner, and Peter Zoller, "Dynamics of a quantum phase transition", Phys. Rev. Lett. 95, 105701 (2005).
- [39] Anatoli Polkovnikov, "Universal adiabatic dynamics in the vicinity of a quantum critical point", Phys. Rev. B 72, 161201 (2005).
- [40] Jin-Ming Cui, Fernando Javier Gómez-Ruiz, Yun-Feng Huang, Chuan-Feng Li, Guang-Can Guo, and Adolfo del Campo, "Experimentally testing quantum critical dynamics beyond the kibble–zurek mechanism", Communications Physics 3, 44 (2020).
- [41] Yuki Bando, Yuki Susa, Hiroki Oshiyama, Naokazu Shibata, Masayuki Ohzeki, Fernando Javier Gómez-Ruiz, Daniel A. Lidar, Sei Suzuki, Adolfo del Campo, and Hidetoshi Nishimori, "Probing the universality of topological defect formation in a quantum annealer: Kibblezurek mechanism and beyond", Phys. Rev. Research 2, 033369 (2020).
- [42] Bogdan Damski and Wojciech H. Zurek, "Adiabaticimpulse approximation for avoided level crossings: From phase-transition dynamics to landau-zener evolutions and back again", Phys. Rev. A **73**, 063405 (2006).
- [43] Elliott Lieb, Theodore Schultz, and Daniel Mattis, "Two soluble models of an antiferromagnetic chain", Annals of Physics 16, 407 – 466 (1961).
- [44] Pierre Pfeuty, "The one-dimensional ising model with a transverse field", Annals of Physics 57, 79 – 90 (1970).
- [45] J. E. Bunder and Ross H. McKenzie, "Effect of disorder on quantum phase transitions in anisotropic xy spin chains in a transverse field", Phys. Rev. B 60, 344–358 (1999).
- [46] Souvik Bandyopadhyay, Sudarshana Laha, Utso Bhattacharya, and Amit Dutta, "Exploring the possibilities of dynamical quantum phase transitions in the presence of a markovian bath", Scientific Reports 8, 11921 (2018).
- [47] Steve Campbell and Sebastian Deffner, "Trade-off between speed and cost in shortcuts to adiabaticity", Phys. Rev. Lett. 118, 100601 (2017).
- [48] Obinna Abah and Mauro Paternostro, "Shortcut-toadiabaticity otto engine: A twist to finite-time thermodynamics", Phys. Rev. E 99, 022110 (2019).
- [49] E. Torrontegui, I. Lizuain, S. González-Resines, A. Tobalina, A. Ruschhaupt, R. Kosloff, and J. G. Muga, "Energy consumption for shortcuts to adiabaticity", Phys. Rev. A 96, 022133 (2017).
- [50] D. Guéry-Odelin, A. Ruschhaupt, A. Kiely, E. Tor-

rontegui, S. Martínez-Garaot, and J. G. Muga, "Shortcuts to adiabaticity: Concepts, methods, and applications", Rev. Mod. Phys. **91**, 045001 (2019).

- [51] M. Tahir Naseem, Avijit Misra, Özgür E. Müstecaplioğlu, and Gershon Kurizki, "Minimal quantum heat manager boosted by bath spectral filtering", Phys. Rev. Research 2, 033285 (2020).
- [52] D. Gelbwaser-Klimovsky, R. Alicki, and G. Kurizki, "Minimal universal quantum heat machine", Phys. Rev. E 87, 012140 (2013).
- [53] Johannes Roßnagel, Samuel T. Dawkins, Karl N. Tolazzi, Obinna Abah, Eric Lutz, Ferdinand Schmidt-Kaler, and Kilian Singer, "A single-atom heat engine", Science 352, 325–329 (2016).
- [54] S Ulm, J Roßnagel, G Jacob, C Degünther, ST Dawkins, UG Poschinger, R Nigmatullin, A Retzker, MB Plenio, F Schmidt-Kaler, *et al.*, "Observation of the kibble–zurek scaling law for defect formation in ion crystals", Nature communications 4, 1–7 (2013).
- [55] K. Pyka, J. Keller, H. L. Partner, R. Nigmatullin, T. Burgermeister, D. M. Meier, K. Kuhlmann, A. Retzker, M. B. Plenio, W. H. Zurek, A. del Campo, and T. E. Mehlstäubler, "Topological defect formation and spontaneous symmetry breaking in ion coulomb crystals", Nat. Comm. 4, 2291 (2013).
- [56] Gleb Maslennikov, Shiqian Ding, Roland Hablützel, Jaren Gan, Alexandre Roulet, Stefan Nimmrichter, Jibo Dai, Valerio Scarani, and Dzmitry Matsukevich, "Quantum absorption refrigerator with trapped ions", Nature Communications 10, 202 (2019).
- [57] D. von Lindenfels, O. Gräb, C. T. Schmiegelow, V. Kaushal, J. Schulz, Mark T. Mitchison, John Goold, F. Schmidt-Kaler, and U. G. Poschinger, "Spin heat engine coupled to a harmonic-oscillator flywheel", Phys. Rev. Lett. **123**, 080602 (2019).
- [58] Michael Schreiber, Sean S. Hodgman, Pranjal Bordia, Henrik P. Lüschen, Mark H. Fischer, Ronen Vosk, Ehud Altman, Ulrich Schneider, and Immanuel Bloch, "Observation of many-body localization of interacting fermions in a quasirandom optical lattice", Science **349**, 842–845 (2015).
- [59] James Klatzow, Jonas N. Becker, Patrick M. Ledingham, Christian Weinzetl, Krzysztof T. Kaczmarek, Dylan J. Saunders, Joshua Nunn, Ian A. Walmsley, Raam Uzdin, and Eilon Poem, "Experimental demonstration of quantum effects in the operation of microscopic heat engines", Phys. Rev. Lett. **122**, 110601 (2019).
- [60] John P. S. Peterson, Tiago B. Batalhão, Marcela Herrera, Alexandre M. Souza, Roberto S. Sarthour, Ivan S. Oliveira, and Roberto M. Serra, "Experimental characterization of a spin quantum heat engine", Phys. Rev. Lett. **123**, 240601 (2019).
- [61] Shraddha Sharma, Sei Suzuki, and Amit Dutta, "Quenches and dynamical phase transitions in a nonintegrable quantum ising model", Phys. Rev. B 92, 104306 (2015).
- [62] O. F. de Alcantara Bonfim, B Boechat, and J Florencio, "Ground-state properties of the one-dimensional transverse ising model in a longitudinal magnetic field", Physical Review E 99, 012122 (2019).