CORNET: Learning Table Formatting Rules By Example

Mukul Singh
Microsoft
Delhi, India
singhmukul@microsoft.com

Vu Le Microsoft Redmond, USA levu@microsoft.com José Cambronero Microsoft Redmond, USA jcambronero@microsoft.com

Carina Negreanu Microsoft Research Cambridge, UK cnegreanu@microsoft.com

Gust Verbruggen
Microsoft
Redmond, USA
gverbruggen@microsoft.com

Sumit Gulwani Microsoft Redmond, USA sumitg@microsoft.com

Mohammad Raza Microsoft Redmond, USA moraza@microsoft.com

ABSTRACT

Spreadsheets are widely used for table manipulation and presentation. Stylistic formatting of these tables is an important property for both presentation and analysis. As a result, popular spreadsheet software, such as Excel, supports automatically formatting tables based on rules. Unfortunately, writing such formatting rules can be challenging for users as it requires knowledge of the underlying rule language and data logic. We present Cornet, a system that tackles the novel problem of automatically learning such formatting rules from user examples in the form of formatted cells. Cornet takes inspiration from advances in inductive programming and combines symbolic rule enumeration with a neural ranker to learn conditional formatting rules. To motivate and evaluate our approach, we extracted tables with over 450K unique formatting rules from a corpus of over 1.8M real worksheets. Since we are the first to introduce conditional formatting, we compare Cornet to a wide range of symbolic and neural baselines adapted from related domains. Our results show that Cornet accurately learns rules across varying evaluation setups. Additionally, we show that Cornet finds shorter rules than those that a user has written and discovers rules in spreadsheets that users have manually formatted.

1 INTRODUCTION

Spreadsheets are the most common table manipulation software, with around a billion monthly active users [28]. Formatting the style of cells is a fundamental and frequently used visual aid to better display, highlight or distinguish between data points in a spreadsheet. By analyzing a large public spreadsheet corpus [2, 16] we found that close to 25% of spreadsheets use some form of cell formatting to present data.

Conditional formatting (CF) is a prominent feature that automates table formatting based on user-defined rules. It is available in all major spreadsheet manipulation tools like Microsoft Excel, Google Sheets, and Apple Numbers. All these tools support predefined templates for popular rules, such as *cell value is greater than a specific value*. In Excel and Sheets, users can also author a custom boolean-valued formula to format cells. We find that 18% of spreadsheets in our corpus use conditional formatting.

In this paper we present Cornet¹, a system that allows users to automatically generate a formatting rule from examples in the form of formatted cells. Cornet takes a small number of user formatted cells as input to learn a likely formatting rule that generalizes to other cells in the column. For example, in Figure 1, after the user formats only two cells, Cornet can suggest the intended formatting rule without exposing the user to the underlying rule language.

The complexity associated with manually writing conditional formatting rules is reflected in the volume of related help forum posts on the topic. As of June 2022, more than 10,000 conditional formatting related questions were posted on the Excel tech help community alone [11]. By analyzing these posts we discovered multiple factors that contribute to the difficulty of authoring such rules manually. These factors range from fundamental logic challenges in rules to the lack of user interface support in existing platforms. We outline the most prominent factors.

First, many users are unaware of the CF feature and manually format spreadsheets, which can be highly inefficient and introduce errors. Second, even basic rule authoring requires that the user understands the syntax and logic behind conditional formatting, the predefined templates, and potentially the formula language to write more complex rules. Writing such formulas is further complicated by the absence of data type validation. For example, a user can choose numerical comparison on columns with text. This results in wrong formatting or no formatting at all. Third, when users do succeed in writing correct rules, they often write formulas that are more complex than needed to capture their intended logic.

Cornet is designed to address each of these concerns. First, Cornet can learn conditional formatting rules from as few as one example, opening up the possibility of dynamically suggesting rules to users. Because Cornet can learn rules for a wide range of tasks—about 90% of our benchmarks—users can rely on Cornet to cover a substantial amount of their formatting needs. Cornet only learns rules specific to the data type at hand, removing a substantial cause of incorrect rules. Finally, we found that when users write complex custom rules, Cornet can learn a shorter rule in approximately 60% of the cases.

 $^{^{1}}$ Conditional **ORN**amentation by Examples in Tables

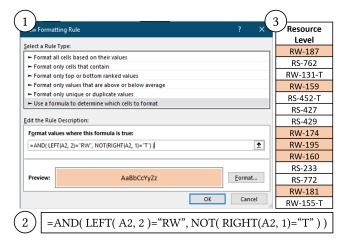


Figure 1: Adding a CF Rule in Excel: User needs to select CF in styles and select add rule from the Dropdown menu. ① Add New CF Rule Dialog box; ② The rule the user needs to write ③ Resulting formatted column from rule. After the user formats two cells, CORNET automatically suggest the intended CF rule for the user.

To learn conditional formatting rules, CORNET explores possible predicates for the target column, hypothesizes cell grouping via semi-supervised clustering and then learns candidate rules with an iterative tree learning procedure. Since multiple rules may match the examples and different properties of both rules and data are indicative of correctness, CORNET uses a neural ranker to return the most likely CF rule to the user.

Traditional programming-by-example (PBE) systems [13, 17, 22] can typically derive useful search constraints by relating properties of the outputs to the inputs provided. For example, an output text may share spans of characters with an input text. This is challenging to do in learning CF rules as the user only provides a small number of boolean formatting labels. Recent PBE approaches [7, 12, 14, 41, 44] use richer signals in the form of output examples or user interaction to navigate the search space and disambiguate programs. The predicate generation and clustering steps in Cornet mitigate this by generating and applying simple predicates, which jointly can help *hypothesize* such formatting labels for the entire target column.

Once these hypothesized labels are available, we apply our iterative rule enumeration and ranking procedures. Like other PBE approaches, we enumerate multiple candidate programs consistent with the hypothesized outputs. Our enumeration uses tree learning as we can easily enforce consistency over user-provided examples. The learning process is iterative to generate diverse rules. Finally, we rank these competing programs. Our ranker captures properties of the rule, the underlying data, and the rule's execution.

To evaluate Cornet, we created a benchmark of 105K real user tasks from public Excel spreadsheets. Cornet can learn CF rules from as few as two examples and outperforms existing and custom symbolic and neural baselines that were adapted for this task.

This paper makes the following key contributions:

- Based on the observation that users often struggle to format tabular data, we introduce the novel problem of learning conditional formatting (CF) rules from examples.
- We propose Cornet, a system that learns CF rules from examples over tabular data.
- We create a dataset of 105K real formatting tasks extracted from public spreadsheets. We release this dataset to encourage future research.
- We evaluate CORNET extensively on existing and custom baselines and show that it outperforms both symbolic and neural baselines by 20% on our benchmark.

2 PROBLEM DEFINITION

Let $C = [c_i]_{i=1}^n$ be a column of n cells with each cell c_i represented by a tuple (v_i, t_i) of its value $v_i \in \mathcal{V}$ and its annotated type $t_i \in \mathcal{T}$. In this paper, we consider string, number, and date as possible types—these are available in most spreadsheet software. We associate a format identifier $f_i \in \mathbb{N}_0$ (or simply format) with each cell, which corresponds to a unique combination of formatting choices made by the user. A special identifier $f_{\perp} = 0$ is reserved for cells without any specific formatting. In this paper, we consider cell fill color, font color, font size, and cell borders.

Example 1. In Figure 2, which will serve as a running example, colored cells have f_1 and all other cells have f_{\perp} as format identifiers, where f_1 corresponds to {cell color: #beaed4, font color: default, font size: 12, border: default}.

A conditional formatting rule (or simply *rule*) is a function $r: C \to \mathbb{N}_0$ that maps a cell to a formatting identifier. Given a column C and specification, the goal of automatic formatting is to find a rule r such that $r(c_i) = f_i$ for all $c_i \in C$.

EXAMPLE 2. Returning to Figure 2, the formatting can be described by the following rule:

$$r_1(c) = egin{cases} f_1 & c \ starts \ with \ "RW" \ and \ does \ not \ end \ with \ "T" \ f_{\perp} & otherwise \end{cases}$$

Let $C_{\bigstar} = \{c_i \mid c_i \in C, f_i \neq f_{\bot}\}$ be the cells with formatting applied. The goal of automatic formatting by example is to find r given only a small, observed subset $C_{obs} \subset C_{\bigstar}$. Throughout this work we will refer to the elements of C_{obs} as formatted examples. Any cell in $C \setminus C_{obs}$ is considered unlabelled, which includes all unformatted cells.

EXAMPLE 3. In Figure 2, the user has provided two examples and $C_{obs} = \{RW-187, RW-159\}$). The rest of the cells in the column are unlabeled. The goal is to learn rule r_1 from Example 2.

In the remainder of this paper, we will consider the case where there is only one formatting identifier for simplicity. We then do not have to make assumptions about the order in which a user provides examples for different formats—from top to bottom or color by color. Note that we can generalize the single format case to k different formatting identifiers by simply solving k different formatting by example problems, such that when learning the rule for a format identifier f_i , all other format identifiers are treated as f_{\perp} . This approach to multiple formats is closely aligned with popular spreadsheet software, where each format is applied using

a different rule. Different rules can overlap and the order in which they are applied, as chosen by the user, determines the final color for each cell. As only 0.63% of rules in our corpus format overlapping cells, we do not consider overlapping rules and their order.

3 APPROACH

This section describes how Cornet learns formatting rules from a small number of provided examples by generating properties of cells, using these properties to approximate the expected outcome of a desired rule through semi-supervised clustering, and finally learning a rule for each cluster. Figure 2 shows a schematic overview of this process. Step ① enumerates properties of cells as predicates. Step ② approximates the expected output using semi-supervised clustering. Cornet then iteratively generates rules that match this output in step ③, and ranks them in step ④. The following sections describe the challenges and solutions for each step.

3.1 Predicate Generation

Cornet uses cell properties to reason about the target formatting. This step enumerates a set of these properties that hold for a nonempty proper subset of the cells of the given column. Each property is encoded as a predicate—a boolean-valued function that takes a cell c along with zero or more additional arguments and returns true if the property that it describes holds for the cell c. To avoid type errors, all predicates are assigned a type t_i and they only match cells of their type. Supported predicates are shown in Table 1. The predicates for Cornet have been chosen based on formatting rule operations supported by popular spreadsheet software.

Table 1: Supported predicates and their arguments for each data type. The d argument in datetime predicates determines which part of the date is compared—day, month, year, or weekday. For example, greater(c, 2, month) matches datetime cells with a date in March or later for any year.

Numeric	Datetime	Text
greater(c , n) greaterEquals(c , n) less(c , n) lessEquals(c , n) between(c , n ₁ , n ₂)	greater(c , n , d) greaterEquals(c , n , d) less(c , n , d) lessEquals(c , n , d) between(c , n ₁ , n ₂ , d)	equals (c, s) contains (c, s) startsWith (c, s) endsWith (c, s)

For each predicate, we need to generate constant values for all additional (not c) arguments. Given a column of cells and a predicate, the goal is to initialize each additional argument to a constant value such that the predicate returns true for a non-empty proper subset of cells in the column. We do this by generating a set of constant values for each type, derived from the column values or common constants, and instantiating each predicate with combinations of constants of the appropriate types. Table 2 shows an overview of how the constant values are generated for predicates of each type.

EXAMPLE 4. For the topmost cell of the column in Figure 2 and TextEquals(c, s), we generate three constants for s. The first is simply the whole cell value (RW-187). Splitting the cell on non-alphanumeric

characters obtains tokens {RW, -, 187}. As TextEquals(c, "-") is true for all cells in the column, this is not considered. We get

{ TextEquals(c, "RW-187"), TextEquals(c, "RW"), TextEquals(c, "187")} as the three generated predicates.

Table 2: Overview of constants for concretizing predicates of each type. For example, we generate constants for text predicates from two token sources: delimiter-based splitting and prefixes.

Type	Arg(s)	Values					
numeric	n	all numbers that occur in the column					
numeric	n	summary statistics: mean, min, max, and percentiles					
numeric	n	popular constants such as 0, 1 and 10^n					
numeric	n_1 and n_2	use numeric generators for n and keep the ones					
		$n_1 < n_2$					
text	S	whole cell value					
text	S	tokens obtained by splitting on non- alphanumeric delimiters					
text	s	tokens from prefix trie					
date	n and d	for available d , extract numeric value and use generator for n					

3.2 Semi-supervised Clustering

Rather than immediately combine predicates into rules, we first predict the expected output of the rules on the unformatted cells by clustering. There are 2^n ways to cluster a column of n cells in two clusters (formatted and unformatted) but 2^{2^p} unique rules can be written with p predicates, where n . In other words, many rules yield the same clustering. Clustering then allows us to leverage the relatively small search space of output configurations to find programs that generalize to similar cells. Cornet biases the predicted output towards the generated predicates by using their output to compute the similarity between cells. FlashProfile [32] uses the same concept with regular expressions to learn syntactic profiles of data.

More concretely, we assign a (potentially noisy) formatting label \hat{f}_i to each unobserved cell $c_i \notin C_{obs}$ by building on two insights. First, tables are typically annotated by users from top to bottom, which implies that there is positional information available. In particular, cells $c_i \notin C_{obs}$ such that there exist $c_j, c_k \in C_{obs}$ for which j < i < k are likely intended to have no formatting associated with them. We refer to this set of c_i as soft negative examples [36]. Second, user provided examples $C_{\rm obs}$ should be treated as hard constraints—we assume that the user has provided their formatting goals without errors, which is a common assumption in most PBE systems [17].

We perform iterative clustering over the 3 clusters of formatted, unformatted, and unassigned cells. The distance between two cells is the size of the symmetric difference between the sets of predicates that hold for either cell. Let cluster f be the cluster associated with format f. Some supervision is introduced by initializing each cell $c_i \in C_{\mathrm{obs}}$ to cluster f and soft negative example cells to cluster f.

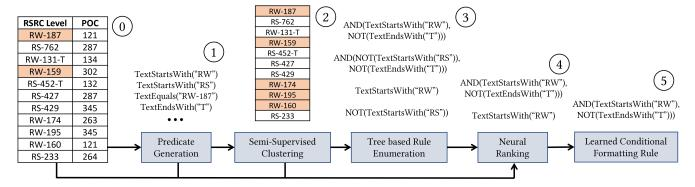


Figure 2: Proposed system architecture illustrated through the example case from Figure 1: ① input table with partial formatting, ① predicate generation for all cells in the table, ② semi-supervised clustering using examples and other cells to address the challenge of unlabeled cells, ③ enumerating rules based on the clustering using multiple decision trees, ④ neural ranker to score generated rules, and ⑤ final learned conditional formatting rule.

These cells are never assigned to another cluster. The remaining cells C_u are assigned to the unknown formatting cluster, labeled clusteru. Taking inspiration from k-medoids [21] we iteratively reassign $c_u \in C_u$ to a new cluster. Figure 3 shows a schematic overview of initialization and reassignment. Instead of computing a cluster medoid, however, we combine the minimal and maximal distance to any element of the cluster. This is computationally much more efficient (linear instead of quadratic in the number of distance computations) and was found to perform well in practice. When clusters become stable or a maximal number of iterations is reached, each cell takes the format value of their associated cluster, with clusteru added to clusteru. If u if u

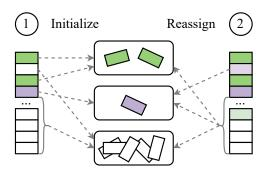


Figure 3: Schematic overview of clustering. We have three clusters: one for user-provided formatted examples, one for (soft) negative examples, and one for unlabeled cells. Only unlabeled cells are reassigned and obtain a fuzzy label when this happens.

3.3 Candidate Rule Enumeration

After clustering, we have a target formatting label $\hat{f_i}$ for each c_i in C. We now learn a set of candidate rules R such that $r(c_i) = \hat{f_i}$ for all $r \in R$. We define the space of rules and a search procedure in the following two subsections.

3.3.1 Predicates to Rules. A rule in Cornet for a column C consists of a tuple (r_f,f) with $r_f:C\to\mathbb{B}$ a function that takes a cell and returns a boolean and $f\in\mathbb{N}_0$ a format identifier. For a given cell, the rule returns the associated f if it evaluates to true. The cell is left unformatted if r_f evaluates to false. Cornet supports r_f that can be built as a propositional formula in disjunctive normal form over predicates. In other words, every r_f is of the form

$$(p_1(c) \wedge p_2(c) \wedge \dots) \vee (p_j(c) \wedge p_{j+1}(c) \wedge \dots) \vee \dots$$

with p_i a generated predicate or its negation. Our goal is to strike a balance between expressiveness and simplicity.

3.3.2 Enumerating Rules. We greedily enumerate candidate rules by iteratively learning decision trees that predict the noisy label \hat{f}_i for each c_i from the predicate outputs. Each decision tree then corresponds to a rule in disjunctive normal form [3]. We identify and address three challenges: variety in rules, simplicity of rules, and coping with noisy labels. To ensure variety, the root feature is removed from the set of candidates after each iteration. To ensure simplicity, we only accept decision trees with λ_n (10) or fewer nodes. To deal with noisy labels, we only require decision trees to have perfect accuracy on observed examples. We consider labeled cells to be twice as important as unlabeled ones and we stop learning more rules once the accuracy falls below λ_a (0.8). This learning procedure is schematically shown in Figure 4.

3.4 Candidate Rule Ranking

The iterative tree learning procedure results in multiple candidate r_f for our target format. To choose a final rule we must assign a score and rank these candidates. We use this section to describe how to assign such a score to each candidate rule r_f .

Prior work has proposed ranking programs based on output features [29] or rule features [10]. We build on these approaches and develop a neural ranker that combines information from both. Information about the rule is captured by handpicked features: depth of the rule in our grammar, number of arguments, mean length of arguments, percentage of column colored on execution, accuracy on clustered labels, predicate used, datatype and number of cells in the column. Information about the column data is captured

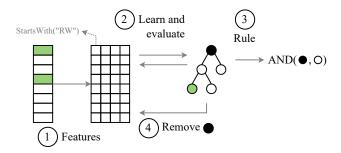


Figure 4: Schematic overview of iterative rule learning. Steps ② until ④ are repeated as long as the decision tree achieves the desired accuracy and there are features remaining.

by turning it into a sequence of words and using a pre-trained language model [6] to obtain cell-level embeddings. These embeddings are augmented with information about the execution of the rule through cross-attention [23]. Both vectors of information are concatenated and passed to a linear layer with sigmoid activation to produce a single score. This score thus combines both syntactic (rule) and semantic (data and execution) information. Figure 5 shows an overview of our ranking architecture.

We train the model by treating this problem as binary classification of the correctness of learned rules and we use the output of the final linear layer after sigmoid activation as the rule score. To generate training data we apply Cornet up to the rule enumeration step using 1, 3, or 5 examples on a held-out dataset of columns with ground-truth conditional formatting rules. We keep rules that do not match the user rule as negative samples and rules that do match the user rule as positive examples. Additionally, we apply user rules on other columns to obtain both positive (by construction) and negative (by the procedure above) examples. This process results in approximately 174K examples for our ranking model.

4 BASELINES

As we are the first to introduce the conditional formatting problem, there are no existing systems that tackle this problem. We therefore adapt a variety of approaches related to this problem. Six approaches are symbolic, five of which are able to generate rules. Three neural approaches cast conditional formatting as cell classification and we consider different baseline models and cross-attention mechanisms. The following sections describe these baselines in more detail. We focus on the case where we have a single format identifier.

4.1 Symbolic

4.1.1 Decision trees. We fit a decision tree with formatted and unformatted cells as positive and negative examples, respectively. We consider two variations of encoding cells. In the first one, raw cell values are passed to the decision tree, where text columns are categorically encoded. This encoding does not allow learning rules that involve partial strings, summary statistics for numbers or date parts. In the second encoding, we therefore use the outputs of our generated predicates as features for cells. In the latter case, we perform an additional improvement by allowing the splitting criterion to use our ranker when impurity is equal across different

predicates. There are then three decision tree baselines in total. We report the best performance across hyper-parameters (class weight: 5:1, max depth: 3, min samples to split: 3, min samples in leaf: 2).

4.1.2 ILP. We cast conditional formatting as an inductive logic programming (ILP) problem over the same grammar of rules as CORNET. This requires examples (both positive and negative) and background knowledge as input and learns a program that satisfies the examples using the background knowledge. In our setting, the background knowledge consists of the grammar and the constants extracted from the column. Again, we consider two variants by considering raw cell values and by augmenting the grammar to use our generated predicates. We select POPPER [5] as the state-of-the-art ILP tool of choice.

EXAMPLE 5. Consider a numerical column with values [7, 6, 3, 4]. An excerpt of the background knowledge is

```
Less Than (A, B) :- A < B.
const 1 (7). const 2 (6). const 3 (3). const 4 (4).
```

where the first line defines a predicate and the second line defines constants that the predicate can use. We define col(A) as the predicate to be learned and give col(3) and col(6) as a positive and negative example, respectively. The program produced by POPPER is

$$col(A) := LessThan(A, B).$$

$$B := const4(4).$$

4.1.3 Constrained Clustering. Conditional formatting can be treated as a constrained (cell) clustering problem where clusters must respect the provided formatted examples. COP-KMeans is a k-means based clustering strategy that supports linkage constraints for clusters [40]. Besides a distance function between cells and the number of clusters, it also takes must-link e^+ and cannot-link e^- constraints as input. We use the size of the symmetric difference between the sets of predicates that hold for two cells to measure their distance. The formatted examples and the implicit negative examples are used to populate e^+ and e^- . All pairs of formatted cells and pairs of negative cells are in e^+ . All pairs consisting of a formatted and unformatted cell are in e^- . For example, in Figure 5, e^+ contains the positive pair (RW-187, RW-159) and the negative pair (RS-762, RW-131-T). The mixed pair (RW-187, RS-762) is in e^- .

4.2 Neural

There are no neural techniques in literature that directly target table formatting prediction. To build neural baselines, we frame conditional formatting as a table/cell classification problem and pick state-of-the-art models from this domain. Two of these neural approaches are based on table embedding models and one is built on top of a language model.

4.2.1 TAPAS. TAPAS [19] is a table encoding model trained for sequential question answering (SQA). We apply it to conditional formatting by using it to encode the input column and getting an embedding for each cell and applying cross-attention between the formatted cells and the rest of the column. A linear layer followed by a sigmoid activation is used to make a prediction (formatted or unformatted) for each cell. Figure 6 (a) describes the architechture.

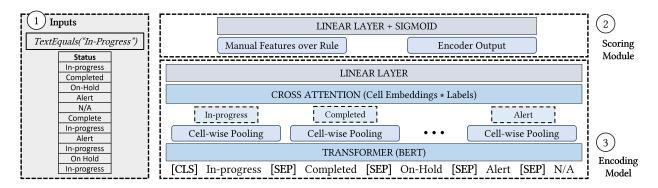


Figure 5: Ranking model architecture: ① inputs to the model are the data column and the rule to be scored; ② the column encoding model pools BERT token embeddings, passes them through cross attention with the rule's execution outputs (i.e. formatted or not), and then through a linear layer; and ③ the resulting embedding is concatenated with manually-engineered rule features and fed into a final linear layer which outputs the score after applying a sigmoid activation.

4.2.2 TUTA. TUTA [42] is a tree based transformer model that is pre-trained on multiple table-related objectives. One of the downstream tasks it has been fine-tuned for is cell type classification (CTC). TUTA uses cell values in a table along with their position, data type and formatting information to predict the role of a cell. By considering formattings as cell types, we fine-tune it to predict the format of each cell from a partially annotated column.

4.2.3 BERT. Finally, we use an architecture similar to the TAPAS baseline, but use the BERT language model [6] to produce column embeddings. Each cell in a column is tokenized, the tokens for different cells are concatenated with a separator token in between, this sequence of tokens is embedded, and cell-level embeddings are obtained by average pooling. Tokenization and average pooling is also used to obtain individual cell embeddings for the positive examples. A cross attention layer, where the full column provides queries (Q) and formatted cells provide keys (K) and values (V), is used to combine these embeddings—a thorough discussion on attention in transformers is given in [39]. Finally, a linear layer followed by a sigmoid activation converts the cross embedding output to predictions for each cell. Figure 6 (b) shows the architechture.

5 EVALUATION

We perform experiments to answer the following questions:

- **Q1.** Is Cornet able to quickly and correctly learn conditional formatting rules from few examples?
- **Q2.** How do our design decisions (clustering, iterative learning and ranking) impact learning time and correctness?
- **Q3.** How do properties of the input table (number of examples, row order and column type) impact learning?
- **Q4.** Can Cornet learn rules that are shorter than those authored by users?
- **Q5.** Can Cornet learn rules for spreadsheets that users formatted manually?
- 5.0.1 Benchmarks. To train and evaluate CORNET, we crawled 1.8 million publicly available Excel workbooks from the web. Among these, 236.5K workbooks contain at least one CF rule added by users. In total, we extracted 410.6K CF rules and their corresponding cell

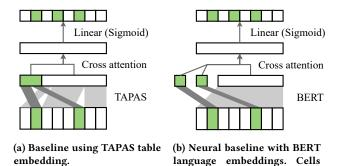


Figure 6: Neural baseline architectures by casting conditional formatting as cell classification. Green cells represent formatted examples.

are tokenized, embedded and

average pooled.

values and formatting. We deduplicate files by filename, sheets by column headers and rules by exact syntactic match. Further, we remove rules that operate on less than five cells, format the entire column or only format a single cell. After deduplicating and filtering, we retain 105K tasks where a task consists of a (formatted) column and the associated CF rule. Table 3 shows a summary of the benchmarks. Text based tasks are the most popular, followed by numeric then date based tasks. We split the 105k tasks into a train set of 80K, which we use for training, and a test set of 25K tasks.

5.0.2 Evaluation Metrics. To evaluate the learned rules against the user-written rules, we consider two metrics: exact match and execution match. Exact match is a syntactic match between a learned rule and the user-written rule, with tolerance for differences arising from white space and alternative argument order. Execution match consists of executing two rules and comparing the produced formattings—there is an execution match if the formattings are identical. In addition to capturing the fact that different rules can produce the same formatting outcomes, execution match allows

Table 3: Average properties of benchmark problems divided by type. Rule depth is defined as the tree depth of the abstract syntax tree produced by parsing the ground truth rule using our grammar.

Type	Rules	# Cells	# Formatted	Rule Depth
Text	13.81 K	107.5	32.1	2.3
Numeric	9.32 K	184.8	111.2	1.8
Date	1.87 K	73.3	23.5	1.7
Total	25 K	133.7	60.9	2.1

us to evaluate against baselines that do not produce rules but instead directly predict formatting. This distinction between exact and execution match is also made in related areas, such as natural language to code [25, 33].

Example 6. Two rules

OR(Equals(10), Equals(20)) and OR(Equals(20), Equals(10))

are an exact match because they are equivalent after removing spaces and swapping (equivalent) argument order. TextStartsWith("D12") and TextContains("D12") are not an exact match because the rules are not equivalent. They may be an execution match on a column that only has "D12" at the start of values.

5.1 Q1. Performance

Table 4 presents an overview of our results. Cornet outperforms symbolic and neural baselines on both exact and execution match metrics. Both popper and decision tree methods perform worse than Cornet even when provided with Cornet's predicates and ranker. TUTA is the only neural model that is competitive with symbolic methods—possibly due to being trained for the downstream task of cell type classification. However, TUTA does not do well at capturing syntactic patterns and as a result does not perform close to Cornet.

In order to better understand these results, we start by looking at cases where Cornet succeeds and other baselines fail, and vice versa. Figure 7 shows an example where Cornet learns the correct formatting with just two formatted examples and other baselines do not. Cornet's ability to generate multiple candidate rules and then rank them gives it a clear advantage compared to our symbolic baselines, which learn a single rule. Neural models are heavily dependent on tokenization and mainly appear to capture semantic properties. This makes them less effective in cases that require identifying syntactic patterns, which is often the case for CF rules. In rare cases, this ability to capture the semantic meaning of text gives neural models an advantage over Cornet. This is shown in Figure 8, where the neural model is able to color cells that contain High or Medium even though the single provided example formatted High. A second advantage of neural models is that they are not bounded by a grammar and can support some scenarios that require arbitrary Excel formulas. While Cornet does not support such cases, our analysis shows they are rare in practice (377 cases in our full corpus).

We also evaluate the time required by each system to predict formatting as a function of the number of cells in the target column. Figure 9 shows the average time taken by Cornet, the fastest (decision tree) and the most performant symbolic (Popper) and neural baselines (both TUTA) for columns with increasing number of cells. As columns become longer, learning multiple shallow decision trees (Cornet) is faster than learning one large one. TUTA is backed by a medium-sized neural network (110M parameter) that makes inference slow in our testing environment, which has resources beyond those that a target CF user would typically have. Popper is the slowest out of these baselines as the hypothesis space quickly explodes as a result of predicate generation for different cells.

5.2 Q2. Impact of Design Decisions

We discuss the impact of the three main components in Cornet: semi-supervised clustering, iterative rule learning, and ranking.

5.2.1 Clustering. First, we carry out experiments with three different versions of our clustering approach and show the results in Table 5. First, no clustering removes the semi-supervised clustering step altogether. It considers user formatted cells to be positive examples and all unlabeled cells to be negative examples. Note that this ablation can still learn rules (with worse performance) because the iterative tree learning procedure in Cornet only requires satisfying the user formatted examples and tolerates noise in other examples through the accuracy threshold during learning. Second, we consider a version of clustering where there are only two clusters: one for user formatted cells (positive examples) and one for all unassigned examples. We label this no negatives in our results table. This version allows unassigned cells to be assigned to the positive cluster. Upon termination, all cells still in the unassigned cluster are relabeled as negative examples. Third, we consider a version that only has hard negative examples by setting the weight of labeled and unlabeled cells equal during iterative tree learning-see Section 3.3 for details.

Table 5 shows accuracy and number of candidate rules for each of these clustering versions. We find that clustering reduces the number of candidates by 80%, which allows ranking to select a better rule. Not using negative examples drops performance by 4.4%, showing that negative examples improve the quality of clustering. Using hard negatives constrains the search space too much and the desired rule is not found for 2.6% of cases.

5.2.2 Iterative Rule Learning. Iterative learning allows Cornet to learn multiple candidate rules and then rank them separately. However, this iterative procedure is greedy and as a result is not complete—it only considers a subset of all possible rules. To evaluate the extent to which this impacts performance, we compared our greedy approach to an iterative full search up to tree depth 5.

In Figure 10, we compare the top-1 and top-all execution match accuracy for iterative greedy search (Cornet) and an exhaustive search with a maximal depth of five. As expected, Cornet is slightly less expressive and loses about 3% execution match accuracy, but this effect reduces as more examples are given.

In Figure 11, we compare the learning time for CORNET and the exhaustive search strategy as a function of the depth of the rule. Our result show Cornet can be up to 40x to 80x faster than an exhaustive search, despite the small decrease in execution match accuracy shown in Figure 10.

Table 4: Comparison of CORNET with neural and symbolic baselines. We report exact and execution match for 1, 3 and 5 user formatted examples. The "Rules" column denotes if a system is able to generate symbolic rules. CORNET outperforms both neural and symbolic baselines in both execution and exact rule match.

System descrip	Execution match			Exact match					
Name	Technique	Rules	1 ex.	3 ex.	5 ex.	1 ex.	3 ex.	5 ex.	
Decision Tree	Symbolic	Yes	47.2	58.3	63.2	20.3	27.2	31.1	
Decision Tree + Predicates	Symbolic	Yes	55.5	66.9	71.7	40.2	49.1	50.6	
Decision Tree + Predicates + Ranking	Symbolic	Yes	56.1	68.7	73.5	43.8	51.5	52.9	
Popper	Symbolic	Yes	56.2	63.4	67.8	45.6	53.5	57.1	
Popper + Predicates	Symbolic	Yes	58.3	68.9	74.1	46.1	54.2	57.8	
Constrained Clustering	Symbolic	No	51.7	61.9	66.4	_	_	_	
TUTA for Cell Type Classification	Neural	No	57.4	66.1	69.3	_	_	_	
TAPAS + Cell Classification	Neural	No	44.3	55.8	59.4	_	_	_	
BERT + Cell Classification	Neural	No	40.6	54.9	60.2	_	_	_	
CORNET	Neuro-symbolic	Yes	66.1	78.1	82.8	50.5	59.6	63.1	

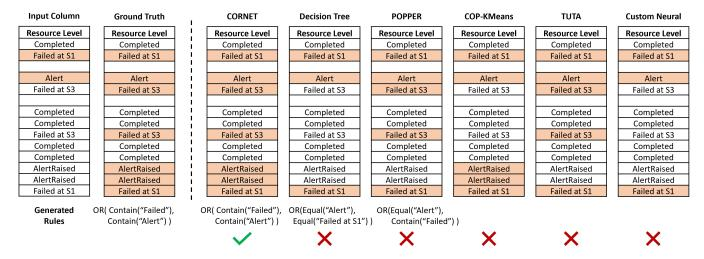


Figure 7: A task where Cornet learns the correct rule from two formatted examples. Both symbolic and neural baselines fail to learn the appropriate formatting, If applicable, the generated rule is also shown for each system.

Table 5: Execution match for the top rule with 1, 3 and 5 examples, average number of candidates and learning time (in milliseconds) for different clustering configurations.

Model	1 ex.	3 ex.	5 ex.	candidates	t (ms)
No clustering	58.5	74.3	79.3	122.7	104
No negatives	61.7	75.3	80.5	42.2	152
Hard negatives	63.6	76.5	81.9	20.1	174
Cornet	66.1	78.1	82.8	22.5	187

5.2.3 Ranking. Finally, we compare the neural ranker with two ablated versions: a purely symbolic ranker that simply uses a linear combination of the handpicked features, and a purely neural ranker that replaces the handpicked features with a CodeBERT [15] encoding of the formatting rule. Table 6 shows that combining both sources of information outperforms both ablated versions. Note that

Table 6: Execution match within top-k candidates with 3 formatted examples for different ranking models. Top-all represents the performance of an oracle ranker. #pm shows the number of trainable parameters in the model. Cornet outperforms both ablated versions.

Ranker	#pm	top-1	top-3	top-5	top-10	top-all
Symbolic	10	73.2	74.3	75.1	75.8	84.3
Neural	124M	74.4	76.1	76.9	79.4	84.3
Cornet	1.7M	78.1	80.2	81.7	82.8	84.3

the symbolic ranker is only about 4% worse than Cornet and can be a good alternative when using Cornet in a resource constrained domain. The difference in execution match accuracy between top-1 and top-all is only around 6% and suggests that future work should focus on improving rule enumeration, rather than rule ranking.

(1	Input Column	CORNET		TUTA		Ground Truth			
	Risk Level	Risk Level		Risk Level		Risk Level			
	High	High		High		High			
	High	High	Ī	High		High			
	High	High	Ī	High		High			
- 1	High	High	Ī	High		High			
- 1	Medium	Medium	Ī	Medium		Medium			
	Low	Low High	Ī	Low High		Low			
	High					High			
	Low	Low Medium		Low		Low			
	Medium			Medium		Medium			
لر	High	High		High		High			
$\binom{2}{3}$	OR(TextContains("High"), TextContains("Medium"))								

Figure 8: Example where CORNET fails to learn the correct rule, but TUTA is able to generalize the semantic meaning of the text column. Note that this is highly subjective.

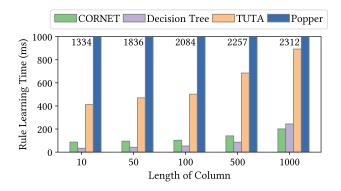
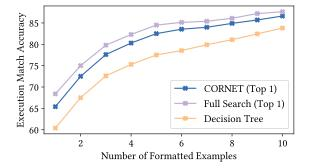


Figure 9: Rule learning time in milliseconds plotted against the number of cells in a column. We compare CORNET with the fastest and best symbolic method (decision tree and POPPER, respectively) and the fastest and best neural method (TUTA). CORNET is faster than both TUTA and POPPER by over half a second.

5.3 Q3. Impact of Input Configuration

The exact input to Cornet has an effect on its performance. We thus study how different properties of this input, like the number of formatted examples, order of examples, and number of unformatted cells, affect the performance of Cornet.

First, the number of examples that a user provides influences the accuracy. Ideally, this influence diminishes after a certain number of examples. Figure 12 shows this dependency on the provided number of examples, which varies significantly across data types. For text, two examples is sufficient for more than 90% of the cases. For numbers, performance steadily improves until 15 examples are provided. We hypothesise that more examples are needed in the numeric cases because constants in numeric rules are harder to learn—examples close to the decision boundary are needed, which might only appear lower in the column. When suggesting rules



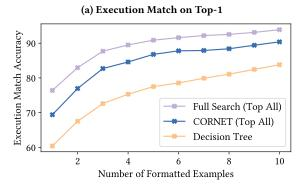


Figure 10: Top-1 and top-all execution match accuracy for an increasing number of given examples of CORNET, a decision tree and an exhaustive search. CORNET sacrifices only 3% and 8% in top-1 and top-all execution match accuracy compared to a depth-bounded exhaustive search.

(b) Execution match on Top-All

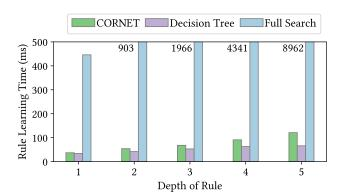


Figure 11: Rule learning time in milliseconds for increasingly deeper rules. We compare Cornet with a single decision tree and a bounded depth exhaustive search. Cornet is much faster than the exhaustive search and scales better as the depth of the target rule grows.

to users, we can thus be more conservative in numeric columns. Note that rules for text columns are on average longer than those

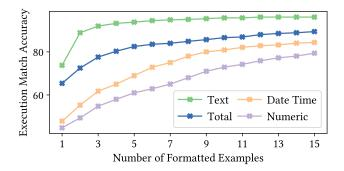


Figure 12: Execution match over the number of formatted examples for different column data types. Cornet has higher accuracy for Text and DateTime columns. Numeric columns need more examples to converge to the correct rule, given the larger search space.

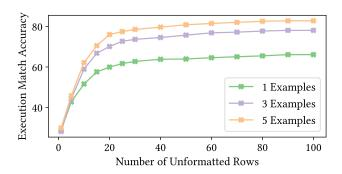


Figure 13: Execution match over the number of unformatted rows for different number of formatted examples given. Cornet is able to generalize with as few as 20 unformatted examples after which the performance stabilizes for all cases.

for numbers (2.9 predicates versus 1.6) and we can more quickly suggest rules in cases that are harder for the user.

Second, we investigate the impact of the number of unformatted cells on performance. Fewer data, and thus unformatted cells, might be available when deploying systems like Cornet in browsers or on mobile devices. Our aim is to estimate the minimum number of unformatted cells needed for acceptable performance. Figure 13 shows how accuracy increases with the number of unformatted cells for different numbers of formatted cells. Performance gains diminish after more than 20 unformatted cells, across settings which provide 1, 3, and 5 formatted examples.

Third, we evaluate the effect of the order in which the user provides examples. To do so, we take each formatting task and randomly shuffle the formatted (positive) rows in the column five times to create five random orderings. For each shuffled task, we apply Cornet to an increasing number of formatted examples to learn a rule. We compute three statistics from this. First, we compute an *all-shuffles* execution match accuracy, which is the fraction of tasks where Cornet achieves execution match in all

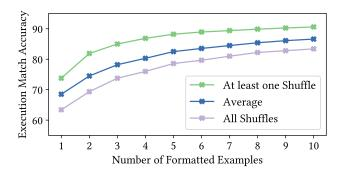


Figure 14: Execution match in our shuffling experiments. We report execution match for tasks where Cornet achieves execution match in all shuffles, at least one shuffle, and on average. We find that formatted example order can impact execution match accuracy, but the average performance is comparable to that achieved with the original user's formatted cell order.

five shuffled orderings. Second, we compute an *at-least-one-shuffle* execution match accuracy, which is the fraction of tasks where Cornet achieves execution match in at least one shuffled ordering. Finally, we report an *average* execution match accuracy where we simply report the fraction of tasks and orderings where Cornet learns a rule with execution match.

Figure 14 reports the results over these shuffling experiments. We found that there is a 9% difference between the *all-shuffles* and *at-least-one-shuffle* execution match accuracy at three formatted examples, showing that there can indeed be an effect in the ordering of formatted examples. However, the original example order—used in all other experiments—roughly aligns with the average accuracy found in these shuffling experiments.

5.4 Q4. Simplicity of Rules

When comparing execution match and exact match, we find that these metrics are roughly 20% apart for any given amount of examples. This suggests that Cornet learns rules that are syntactically different from rules that users write, while resulting in the same formatting. Our experiments show that in many cases, Cornet actually learns a simpler rule. We use rule length as a proxy for simplicity, as shorter rules are easier to interpret, write, and maintain. This notion of length-based simplicity has also been used in prior PBE systems [9].

We treat all functions, operators and arguments as individual tokens and define the length of the rule as the associated count of tokens. For example, IF(A1="Not Applicable", TRUE, FALSE) consists of tokens {IF, =, "Not Applicable", TRUE, FALSE} and thus has length 5. Similarly, GreaterThan(10) has length 2.

In Figure 15, we consider all tasks where the user wrote a custom conditional formatting formula—not a predefined template—and we compare lengths of these formulas with the rules learned by Cornet. We find that in the majority of cases (~60%) Cornet learns shorter rules, while maintaining execution match. As more examples are given, Cornet seems to learn comparatively longer

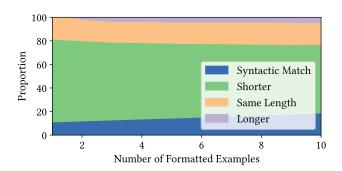


Figure 15: Comparing the rules learned by CORNET against user rules for tasks where the user wrote a custom conditional formatting formula (rather than choose a predefined template), we find that CORNET produces shorter rules in approximately 60% of the cases.

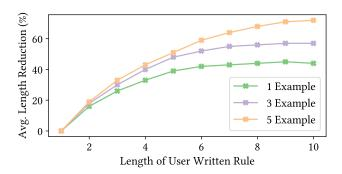


Figure 16: Average reduction in user rule length (in %) for cases where Cornet gets perfect execution match for increasingly long rules for 1, 3 and 5 formatted examples. With more examples, Cornet achieves execution match for more complex rules, which it can simplify to a greater extent.

rules. This happens because tasks that need more examples to be solved are more likely to require a (longer) complex rule.

We also found that reductions in formula length can be substantial: for complex rules, where we need up to 5 examples to learn a rule, the Cornet rule can be on average up to 65% shorter than the user-written rule. Figure 16 shows the average formula length reduction as a function of the length of the original user formula. In cases where Cornet requires more examples, rules are more complex and Cornet can provide greater reductions. This suggests that Cornet can be used for rule refactoring as well.

Some concrete examples of user rules and the associated CORNET rules are shown in Table 7. When CORNET learns a shorter rule, the user has often resorted to a custom formula instead of using a built-in predicate. When the length is the same, CORNET either uses the same predicate with a different constant or a different predicate with the same constant. For different constants, due to enumeration, CORNET yields more general numbers (10 versus 10.5). For different

Table 7: Examples from corpus comparing the rules generated by Cornet to the user written rules. The cases shown are where Cornet produces the correct execution and simplifies the rule, learns a different rule of the same length or learns a longer rule.

Length	Cornet	Gold Rule
Shorter	TextStartsWith("Dr") GreaterThan(5)	IF(LEFT(A1,2)="Dr",TRUE,FALSE) IF(NOT(A1<=5), TRUE)
Equal	TextContains("Pass") TextEquals("Aramco") GreaterThan(10)	ISNUMBER(SEARCH("Pass",A1)) TextContains("Aramco") GreaterThan(10.5)
Longer	TextEndsWith("ARM") OR(Equal(0),Equal(1)) NOT(TextEquals("OK"))	TextContains("_ARM") NOT(Equal(-1)) TextContains("Not")

Break point	P06_Time1		QAPE /		Index		Concepto	Dec-19
Break point	P06_Time1		non-QAPE				Aerolineas	0.005326
Break point	P06_Time1				Ge			
Break point	P06_Time1				- 00		Azteca	0
Break point	P06_Time1				Gr		Citibanamex	0
Break point	P06_Time3	1	QAPE					
Break point	P06_Time3		N. CARE		Ge		Coppel	0.123691
Break point	P06 Time3]	Non-QAPE				Inbursa	0
		1	QAPE		Ge		Invercap	0
Deletion	P07_Time1		QAPE				PensionISSS	
Deletion	P07_Time1		QAPE		Ge		TE	0
Deletion	P07_Time1				_		Principal	0
Deletion	P07_Time2		Non-QAPE		Gr			
]	Non-QAPE		_		Profuturo	0
Deletion	P08_Time1		Non-QAPE		Ge		SURA	0
Deletion	P08_Time1		NOII-QALL		0-			
Break point	P08 Time1]	QAPE		Ge		XXI-Banorte	0
Contains	("Time1")	В	egins("Non	")]	Equals("G	e'	') Equ	als(0)

Figure 17: Examples of columns from corpus with manual cell formatting but no CF Rules. The rule learned by CORNET is shown below each example.

predicates, due to ranking, Cornet is generally more conservative and yields more specific rules (Equals versus Contains).

5.5 Q5. Manual (re)Formatting

Not all users are aware of conditional formatting and manually format spreadsheets. In this section, we study the extent to which Cornet can help with discoverability of this feature.

We analyze cases where the user manually formatted the sheet. From our corpus of spreadsheets, we sample 100K columns with at least 5 non-empty cells, of which at least 3 have a custom background color applied without conditional formatting. Some examples are shown in Figure 17.

First, we provide Cornet with all formatted cells. If the learned rule has fewer predicates than the number of formatted cells, the user could have likely written a rule. We find 93.4K such columns. This distribution is shown in Figure 18. Next, for these columns, we search for the minimal number of examples the user could have given to obtain their desired formatting. The distribution of number of predicates in the Cornet-learned rule is shown in Figure 19. The

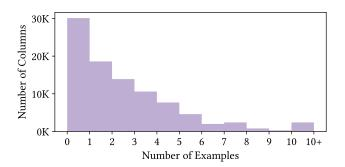


Figure 18: Histogram showing the number of predicates in the CF rule learned by CORNET that produces the desired formatting for columns where users have manually formatted cells. 80% of the rules that CORNET learns have 3 or fewer predicates making them simple and interpretable.

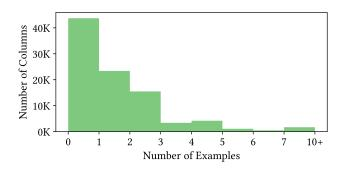


Figure 19: Histogram showing the minimum number of examples needed by CORNET to learn the CF Rule that produces the desired formatting for columns where users have manually formatted cells. CORNET is able to learn more than 90% of the rules with fewer than 4 examples.

results show that 80% of the rules that Cornet learns have 3 or fewer predicates making them interpretable. Further Cornet learns more than 90% of the rules with fewer than 4 examples.

6 RELATED WORK

Despite the large spreadsheet userbase, and the importance of data formatting, there have been relatively few formal studies on conditional formatting. [30] gives detailed coverage of how this feature works in the context of Excel. [1] discusses how CF in Excel can improve the demonstration of mathematical concepts.

Recent progress in automatic table formatting includes [8] which describes CellGAN, a conditional Generative Adversarial Network model which focuses on borders and alignment of cells to learn hierarchical headers and data groups in tables. It uses an end-to-end approach to learn formatting directly from a large amount of formatted sheets. Other work like [20, 26] focus on formatting cells based on table structure (headers, partitions, etc.) and cell sizes. In contrast, Cornet targets data formatting, based on user-provided examples, and also generates the associated formatting rule.

CORNET uses a program-by-example (PBE) paradigm, which has been popularized by systems like FlashFill [17] and FlashExtract [22]. FlashFill learns string transformation programs from few input-output examples while FlashExtract is a general framework for tabular data extraction by examples. Because of their ease of use, they have been integrated into commercial software-FlashFill and FlashExtract are available in Excel. Popper [5] is another popular inductive logic programming (ILP) framework for learning programs by specifying examples and constraints. [35] finds outputs and programs together, while [29] finds programs and then ranks them based on output. The notion of re-interpretation in [18] finds outputs and programs in one DSL and the program in another DSL. In contrast, Cornet first hypothesizes the outputs (cell formats) and then learns the associated rule. Cornet is the first system to take an "output-first" synthesis approach motivated by the fact that in this case output space is much smaller than program space.

In terms of search techniques, [27, 34] uses goal-driven top-down symbolic backpropagation. This is not applicable in our setting because the boolean signal (i.e., is a cell formatted) is too-weak to derive strong-enough constraints to navigate the search space. A popular alternative in PBE is bottom-up enumeration [13, 31, 37], which is infeasible in our setting because of the large search space.

Past work on using PBE systems on databases have shown great success in the domain of querying [12, 24, 27] and data understanding and cleaning [13]. Cornet builds upon these systems to solve the problem of data formatting. Past PBE work has ranked programs using program features [10, 27] or output features [24, 29]. Cornet uses a neural ranking model that combines both the rule (program) and its execution (output).

Neural approaches have previously been applied in various table tasks. For example, TaBERT [43] and TAPAS [19] are popular Sequential Question Answering systems that use a neural model to encode the table and query vector. TUTA [42] is another system for cell and table type classification tasks. SpreadsheetCoder [4] proposes a purely predictive system for synthesizing spreadsheet formulas from tabular context. TabNet [38] uses a neuro-symbolic model to understand relational structure of data in tables by predicting cell types. Unlike these systems, Cornet targets the task of learning table formatting rules from examples.

7 CONCLUSION

In this paper, we introduced the novel problem of learning conditional formatting rules for spreadsheet data from user examples. We proposed Cornet, a system that learns such data-dependent rules from few examples. To evaluate Cornet, we created a benchmark of 105K CF tasks extracted from 1.8 Million real Excel spreadsheets. To facilitate future research into this novel problem, we release our set of benchmarks. To effectively evaluate Cornet, we compare performance by generalizing the problem as an ILP task, a grouping task, a cell classification task and a table fine training task. We also create custom neural and symbolic baselines for a more comprehensive comparison and result analysis. We compare Cornet to both symbolic and neural approaches on this benchmark and find that it performs significantly better. Further, we have also experimented with various components of our system, analyzing the impact they

have on overall performance. Finally, we include an analysis showing that Cornet can learn shorter rules than those written by users for complex cases, and Cornet can also learn simple rules with few examples for sheets where the user manually formatted tables. This paper opens future work such as purely predictive CF rule learning and combining multiple input modalities

8 ACKNOWLEDGEMENTS

We would like to thank Almog-Ben Kandi, Sophie Gerzie, Avital Nevo, and Yoav Hayun for their feedback on this research.

REFERENCES

- Sergei Abramovich, Stephen Sugden, Sergei Abramovich, and Stephen J Sugden. 2004. Spreadsheet Conditional Formatting: An Untapped Resource for Mathematics Education. Spreadsheets in Education (2004), 85105.
- [2] Titus Barik, Kevin Lubick, Justin Smith, John Slankas, and Emerson Murphy-Hill. 2015. Fuse: a reproducible, extendable, internet-scale corpus of spreadsheets. In 2015 IEEE/ACM 12th Working Conference on Mining Software Repositories. IEEE, 486–489.
- [3] Hendrik Blockeel and Luc De Raedt. 1998. Top-down induction of first-order logical decision trees. Artificial intelligence 101, 1-2 (1998), 285–297.
- [4] Xinyun Chen, Petros Maniatis, Rishabh Singh, Charles Sutton, Hanjun Dai, Max Lin, and Denny Zhou. 2021. SpreadsheetCoder: Formula Prediction from Semistructured Context. In ICML.
- [5] Andrew Cropper and Rolf Morel. 2021. Learning Programs by Learning from Failures. Mach. Learn. 110, 4 (apr 2021), 801–856. https://doi.org/10.1007/s10994-020-05934-z.
- [6] Jacob Devlin, Ming-Wei Chang, Kenton Lee, and Kristina Toutanova. 2019. BERT: Pre-training of Deep Bidirectional Transformers for Language Understanding. In Proceedings of the 2019 Conference of the North American Chapter of the Association for Computational Linguistics: Human Language Technologies, NAACL-HLT 2019, Minneapolis, MN, USA, June 2-7, 2019, Volume 1 (Long and Short Papers), Jill Burstein, Christy Doran, and Thamar Solorio (Eds.). Association for Computational Linguistics, 4171–4186. https://doi.org/10.18653/v1/n19-1423
- [7] Gonzalo Diaz, Marcelo Arenas, and Michael Benedikt. 2016. SPARQLByE: Querying RDF Data by Example. Proc. VLDB Endow. 9, 13 (sep 2016), 1533–1536. https://doi.org/10.14778/3007263.3007302
- [8] Haoyu Dong, Jinyu Wang, Zhouyu Fu, Shi Han, and Dongmei Zhang. 2020. Neural Formatting for Spreadsheet Tables. In Proceedings of the 29th ACM International Conference on Information & Knowledge Management (Virtual Event, Ireland) (CIKM '20). Association for Computing Machinery, New York, NY, USA, 305–314. https://doi.org/10.1145/3340531.3411943
- [9] Ian Drosos, Titus Barik, Philip J. Guo, Robert DeLine, and Sumit Gulwani. 2020. Wrex: A Unified Programming-by-Example Interaction for Synthesizing Readable Code for Data Scientists. In Proceedings of the 2020 CHI Conference on Human Factors in Computing Systems (Honolulu, HI, USA) (CHI '20). Association for Computing Machinery, New York, NY, USA, 1–12. https://doi.org/10.1145/ 3313831.3376442
- [10] Kevin Ellis and Sumit Gulwani. 2017. Learning to Learn Programs from Examples: Going Beyond Program Structure. In IJCAI 2017 (ijcai 2017 ed.). https://www.microsoft.com/en-us/research/publication/learning-learn-programs-examples-going-beyond-program-structure/
- [11] Microsoft Excel. 2022. Excel Tech Help Forum. https://techcommunity.microsoft. com/t5/forums/searchpage/tab/message?q=conditional%20formatting. Last Accessed: 2022-06-30.
- [12] Anna Fariha and Alexandra Meliou. 2019. Example-Driven Query Intent Discovery: Abductive Reasoning Using Semantic Similarity. Proc. VLDB Endow. 12, 11 (jul 2019), 1262–1275. https://doi.org/10.14778/3342263.3342266
- [13] Anna Fariha, Ashish Tiwari, Alexandra Meliou, Arjun Radhakrishna, and Sumit Gulwani. 2021. CoCo: Interactive Exploration of Conformance Constraints for Data Understanding and Data Cleaning. In Proceedings of the 2021 International Conference on Management of Data (Virtual Event, China) (SIGMOD '21). Association for Computing Machinery, New York, NY, USA, 2706–2710. https://doi.org/10.1145/3448016.3452750
- [14] Yu Feng, Ruben Martins, Jacob Van Geffen, Isil Dillig, and Swarat Chaudhuri. 2017. Component-Based Synthesis of Table Consolidation and Transformation Tasks from Examples. In Proceedings of the 38th ACM SIGPLAN Conference on Programming Language Design and Implementation (Barcelona, Spain) (PLDI 2017). Association for Computing Machinery, New York, NY, USA, 422–436. https://doi.org/10.1145/3062341.3062351
- [15] Zhangyin Feng, Daya Guo, Duyu Tang, Nan Duan, Xiaocheng Feng, Ming Gong, Linjun Shou, Bing Qin, Ting Liu, Daxin Jiang, and Ming Zhou. 2020. CodeBERT: A Pre-Trained Model for Programming and Natural Languages. In Findings of the

- Association for Computational Linguistics: EMNLP 2020. Association for Computational Linguistics, Online, 1536–1547. https://doi.org/10.18653/v1/2020.findings-emnlp.139
- [16] Marc Fisher and Gregg Rothermel. 2005. The EUSES spreadsheet corpus: a shared resource for supporting experimentation with spreadsheet dependability mechanisms. In Proceedings of the first workshop on End-user software engineering. 1–5.
- [17] Sumit Gulwani. 2011. Automating String Processing in Spreadsheets using Input-Output Examples. In PoPL'11, January 26-28, 2011, Austin, Texas, USA. https://www.microsoft.com/en-us/research/publication/automating-string-processing-spreadsheets-using-input-output-examples/
- [18] Sumit Gulwani, Vu Le, Arjun Radhakrishna, Ivan Radicek, and Mohammad Raza. 2020. Structure interpretation of text formats. In Object-Oriented Programming, Systems, Languages & Applications (OOPSLA). ACM. https://www.microsoft. com/en-us/research/publication/structure-interpretation-of-text-formats/
- [19] Jonathan Herzig, Paweł Krzysztof Nowak, Thomas Müller, Francesco Piccinno, and Julian Martin Eisenschlos. 2020. Tapas: Weakly Supervised Table Parsing via Pre-training. In Proceedings of the 58th Annual Meeting of the Association for Computational Linguistics (Volume 1: Long Papers). Seattle, Washington, United States. https://www.aclweb.org/anthology/2020.acl-main.398/
- [20] Nathan Hurst, Kim Marriott, and Peter Moulder. 2005. Toward tighter tables. In Proceedings of the 2005 ACM symposium on Document engineering. 74–83.
- [21] Leonard Kaufman and Peter J Rousseeuw. 2009. Finding groups in data: an introduction to cluster analysis. John Wiley & Sons.
- [22] Vu Le and Sumit Gulwani. 2014. FlashExtract: a framework for data extraction by examples. In 2014 Programming Language Design and Implementation. ACM, 542–553. https://www.microsoft.com/en-us/research/publication/flashextractframework-data-extraction-examples/
- [23] Kuang-Huei Lee, Xi Chen, Gang Hua, Houdong Hu, and Xiaodong He. 2018. Stacked Cross Attention for Image-Text Matching. In Computer Vision – ECCV 2018, Vittorio Ferrari, Martial Hebert, Cristian Sminchisescu, and Yair Weiss (Eds.). Springer International Publishing, Cham, 212–228.
- [24] Hao Li, Chee-Yong Chan, and David Maier. 2015. Query from Examples: An Iterative, Data-Driven Approach to Query Construction. Proc. VLDB Endow. 8, 13 (sep 2015), 2158–2169. https://doi.org/10.14778/2831360.2831369
- [25] Pietro Liguori, Erfan Al-Hossami, Domenico Cotroneo, Roberto Natella, Bojan Cukic, and Samira Shaikh. 2022. Can we generate shellcodes via natural language? An empirical study. Automated Software Engineering 29 (2022), 1–34.
- [26] Xiaofan Lin. 2006. Active layout engine: Algorithms and applications in variable data printing. Computer-Aided Design 38, 5 (2006), 444–456.
- [27] Davide Mottin, Matteo Lissandrini, Yannis Velegrakis, and Themis Palpanas. 2016. Exemplar Queries: A New Way of Searching. The VLDB Journal 25, 6 (dec 2016), 741–765. https://doi.org/10.1007/s00778-016-0429-2
- [28] Joseph N. 2022. Number of Google Sheets and Excel Users Worldwide. https://askwonder.com/research/number-google-sheets-users-worldwideeoskdoxav. Last Accessed: 2022-07-30.
- [29] Nagarajan Natarajan, Danny Simmons, Naren Datha, Prateek Jain, and Sumit Gulwani. 2019. Learning Natural Programs from a Few Examples in Real-Time. In AIStats. https://www.microsoft.com/en-us/research/publication/learningnatural-programs-from-a-few-examples-in-real-time/
- [30] Erich Neuwirth and Deane Arganbright. 2003. The Active Modeler: Mathematical Modeling With Microsoft Excel. Duxbury Press.
- [31] Augustus Odena, Kensen Shi, David Bieber, Rishabh Singh, and Charles Sutton. 2021. BUSTLE: Bottom-up program-Synthesis Through Learning-guided Exploration. ArXiv abs/2007.14381 (2021).
- [32] Saswat Padhi, Prateek Jain, Daniel Perelman, Oleksandr Polozov, Sumit Gulwani, and Todd D. Millstein. 2017. FlashProfile: Interactive Synthesis of Syntactic Profiles. CoRR abs/1709.05725 (2017). arXiv:1709.05725 http://arxiv.org/abs/1709. 05725
- [33] Gabriel Poesia, Oleksandr Polozov, Vu Le, Ashish Tiwari, Gustavo Soares, Christopher Meek, and Sumit Gulwani. 2022. Synchromesh: Reliable code generation from pre-trained language models. CoRR abs/2201.11227 (2022). arXiv:2201.11227 https://arxiv.org/abs/2201.11227
- [34] Oleksandr Polozov and Sumit Gulwani. 2015. FlashMeta: A Framework for Inductive Program Synthesis. SIGPLAN Not. 50, 10 (oct 2015), 107–126. https://doi.org/10.1145/2858965.2814310
- [35] Mohammad Raza and Sumit Gulwani. 2017. Automated Data Extraction using Predictive Program Synthesis. In AAAI 2017 (aaai 2017 ed.). Association for the Advancement of Artificial Intelligence. https://www.microsoft.com/en-us/research/ publication/automated-data-extraction-using-predictive-program-synthesis/
- [36] Mohammad Raza and Sumit Gulwani. 2020. Web data extraction using hybrid program synthesis: A combination of top-down and bottom-up inference. In Proceedings of the 2020 ACM SIGMOD International Conference on Management of Data. 1967–1978.
- [37] Yanyan Shen, Kaushik Chakrabarti, Surajit Chaudhuri, Bolin Ding, and Lev Novik. 2014. Discovering Queries Based on Example Tuples. In Proceedings of the 2014 ACM SIGMOD International Conference on Management of Data (Snowbird, Utah, USA) (SIGMOD '14). Association for Computing Machinery, New York, NY, USA,

- 493-504. https://doi.org/10.1145/2588555.2593664
- [38] Kexuan Sun, Harsha Rayudu, and Jay Pujara. 2021. A Hybrid Probabilistic Approach for Table Understanding. Proceedings of the AAAI Conference on Artificial Intelligence 35, 5 (May 2021), 4366–4374. https://ojs.aaai.org/index.php/ AAAI/article/view/16562
- [39] Ashish Vaswani, Noam Shazeer, Niki Parmar, Jakob Uszkoreit, Llion Jones, Aidan N Gomez, Łukasz Kaiser, and Illia Polosukhin. 2017. Attention is all you need. Advances in neural information processing systems 30 (2017).
- [40] Kiri Wagstaff, Claire Cardie, Seth Rogers, and Stefan Schrödl. 2001. Constrained K-Means Clustering with Background Knowledge. In Proceedings of the Eighteenth International Conference on Machine Learning (ICML '01). Morgan Kaufmann Publishers Inc., San Francisco, CA, USA, 577–584.
- [41] Chenglong Wang, Alvin Cheung, and Rastislav Bodik. 2017. Synthesizing Highly Expressive SQL Queries from Input-Output Examples. In Proceedings of the 38th ACM SIGPLAN Conference on Programming Language Design and Implementation (Barcelona, Spain) (PLDI 2017). Association for Computing Machinery, New York, NY, USA, 452–466. https://doi.org/10.1145/3062341.3062365
- [42] Zhiruo Wang, Haoyu Dong, Ran Jia, Jia Li, Zhiyi Fu, Shi Han, and Dongmei Zhang. 2021. TUTA: Tree-Based Transformers for Generally Structured Table Pre-Training. In Proceedings of the 27th ACM SIGKDD Conference on Knowledge Discovery & Data Mining (Virtual Event, Singapore) (KDD '21). Association for Computing Machinery, New York, NY, USA, 1780–1790. https://doi.org/10.1145/3447548.3467434
- [43] Pengcheng Yin, Graham Neubig, Wen-tau Yih, and Sebastian Riedel. 2020. TaBERT: Pretraining for Joint Understanding of Textual and Tabular Data. In Proceedings of the 58th Annual Meeting of the Association for Computational Linguistics. Association for Computational Linguistics, Online, 8413–8426. https://doi.org/10.18653/v1/2020.acl-main.745
- [44] Tianyi Zhang, London Lowmanstone, Xinyu Wang, and Elena L. Glassman. 2020. Interactive Program Synthesis by Augmented Examples. In Proceedings of the 33rd Annual ACM Symposium on User Interface Software and Technology (Virtual Event, USA) (UIST '20). Association for Computing Machinery, New York, NY, USA, 627–648. https://doi.org/10.1145/3379337.3415900