Embedding Compression with Hashing for Efficient Representation Learning in Large-Scale Graph

Chin-Chia Michael Yeh miyeh@visa.com Visa Research

> Huiyuan Chen hchen@visa.com Visa Research

Junpeng Wang junpenwa@visa.com Visa Research Mengting Gu mengu@visa.com Visa Research

Javid Ebrahimi jebrahim@visa.com Visa Research

Liang Wang liawang@visa.com Visa Research Yan Zheng yazheng@visa.com Visa Research

Zhongfang Zhuang zzhuang@visa.com Visa Research

> Wei Zhang wzhan@visa.com Visa Research

2022. Embedding Compression with Hashing for Efficient Representation Learning in Large-Scale Graph. In Proceedings of the 28th ACM SIGKDD Conference on Knowledge Discovery and Data Mining (KDD '22), August 14–18, 2022, Washington, DC, USA. ACM, New York, NY, USA, 11 pages. https://doi.org/10.1145/3534678.3539068

1 INTRODUCTION

Graph neural networks (GNNs) are representation learning methods for graph data. They learn the node representation from input node features X and its graph \mathcal{G} where the node features X are used as the input node representations to the first layer of the GNN and the graph \mathcal{G} dictates the propagation of information [13, 18, 43]. However, the input node features X may not always be available for certain datasets. To apply GNNs on a graph without node features X, we could either 1) extract simple graph-based node features (e.g., number of degrees) from the graph \mathcal{G} or 2) use embedding learning methods to learn the node embeddings as features X [10]. While both approaches are valid, it has been shown that the second approach constantly outperforms the first one with a noticeable margin [10], and most recent methods learn the node embeddings jointly with the parameters of GNNs [14, 15, 37].

Learning node features (or embedding) X for a small graph can be easily conducted. But, as the size of the embedding matrix X grows linearly with the number of nodes, scalability quickly becomes a problem, especially when attempting to apply such a method to industrial-grade graph data. For example, there are more than 1 billion Visa cards. If 1 billion of these cards are modeled as nodes in a graph, the memory cost for the embedding layer alone will be 238 gigabytes for 64-dimensional single-precision floating-point embeddings. Such memory cost is beyond the capability of common graphics processing unit (GPU). To solve the scalability issue, we adopt the embedding compression idea originally developed for natural language processing (NLP) tasks [29–32].

Particularly, we study the ALONE method proposed by [32]. ALONE represents each word using a randomly generated compositional code vector [32], which significantly reduces the memory cost; then a decoder model uncompresses the compositional code vector into a floating-point vector. The bit size of the compositional code vector is parametrized by c and m where c is the cardinality of each element in the code vector and m is the length of the code vector. For example, if we set c = 4 and m = 6, one valid code vector is

ABSTRACT

Graph neural networks (GNNs) are deep learning models designed specifically for graph data, and they typically rely on node features as the input to the first layer. When applying such a type of network on the graph without node features, one can extract simple graphbased node features (e.g., number of degrees) or learn the input node representations (i.e., embeddings) when training the network. While the latter approach, which trains node embeddings, more likely leads to better performance, the number of parameters associated with the embeddings grows linearly with the number of nodes. It is therefore impractical to train the input node embeddings together with GNNs within graphics processing unit (GPU) memory in an end-to-end fashion when dealing with industrial-scale graph data. Inspired by the embedding compression methods developed for natural language processing (NLP) tasks, we develop a node embedding compression method where each node is compactly represented with a bit vector instead of a floating-point vector. The parameters utilized in the compression method can be trained together with GNNs. We show that the proposed node embedding compression method achieves superior performance compared to the alternatives.

CCS CONCEPTS

• Information systems → Data mining; • Computing methodologies → Neural networks.

KEYWORDS

graph neural network, compression, low-bit embeddings

ACM Reference Format:

Chin-Chia Michael Yeh, Mengting Gu, Yan Zheng, Huiyuan Chen, Javid Ebrahimi, Zhongfang Zhuang, Junpeng Wang, Liang Wang, and Wei Zhang.

KDD '22, August 14-18, 2022, Washington, DC, USA

© 2022 Copyright held by the owner/author(s). Publication rights licensed to ACM. ACM ISBN 978-1-4503-9385-0/22/08...\$15.00 https://doi.org/10.1145/3534678.3539068

Permission to make digital or hard copies of all or part of this work for personal or classroom use is granted without fee provided that copies are not made or distributed for profit or commercial advantage and that copies bear this notice and the full citation on the first page. Copyrights for components of this work owned by others than the author(s) must be honored. Abstracting with credit is permitted. To copy otherwise, or republish, to post on servers or to redistribute to lists, requires prior specific permission and/or a fee. Request permissions from permissions@acm.org.

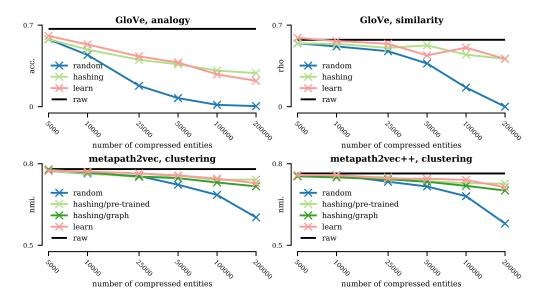


Figure 1: Three coding schemes are tested: 1) random coding/ALONE, 2) hashing-based coding/the proposed method, and 3) learning-based coding scheme with an autoencoder. For GloVe embeddings, we apply the hashing-based coding method on the pre-trained embeddings. For metapath2vec and metapath2vec++ embeddings, we apply the hashing-based coding method on either the pre-trained embeddings or the adjacency matrix from the graph. The horizontal line labeled with "raw" shows the performance of the original embeddings' performance without any compression. The y-axis of each sub-figure is the performance measurement (the higher the better). See Section 5.1 for more details.

[2, 0, 3, 1, 0, 1] where the length of the vector is 6 and each element in the vector is within the set {0, 1, 2, 3}. The code vector can be converted to a bit vector of length $m \log_2 c$ by representing each element in the code vector as a binary number and concatenating the resulting binary numbers¹. Continuing the example, the code vector [2, 0, 3, 1, 0, 1] can be compactly stored as [10 00 11 01 00 01]. Using the conversion trick, it only requires 48 bits to store each word with the parametrization (c = 64, m = 8, $8 \log_2 64 = 48$ bits) used by [32] in their experiments.

The coding scheme can uniquely represent up to 248 word (or sub-word) tokens, which is way beyond the number of tokens used in conventional NLP models [33, 36]. However, generating the code vectors in a random fashion hinders the model performance. One way to quickly benchmark different embedding compression methods is by evaluating the performance of reconstructed (or uncompressed) embeddings. As shown in Figure 1, when a model compresses more embeddings, the performance of the uncompressed embeddings drops considerably when ALONE [32] is used (see lines labeled as "random"). The phenomenon is observed in our experiments with GloVe word embeddings [26] on both word analogy/similarity tasks and metapath2vec/metapath2vec++ node embeddings [8] on node clustering task. Note, the experiments presented in Figure 1 (i.e., reconstruction experiments) are only proxies to the real use scenarios (i.e., node classification and link prediction with GNNs). In the intended use scenarios (Section 5.2 and Section 5.3), we do not use any pre-trained embeddings.

The possible root cause of the performance degradation is the need of a more expensive decoder to model the larger variance (from the increasing number of randomly generated code vectors). In order to solve this problem, we replace the random vector generation part of ALION with an efficient random projection hashing algorithm, which better leverages the auxiliary information of the graph G, such as its adjacency matrix. The adopted hashing method is locality-sensitive hashing (LSH) [3], as it hashes entities with similar auxiliary information into similar code vectors. The auxiliary information help us reduce the variance in the code vectors (compared to that of the randomly generated code vectors), which eliminates the need of an expensive decoder. In Figure 1, our proposed hashing-based coding (see lines labeled as "hashing") outperformed the random coding in all scenarios. Similar to ALONE, the proposed method does not introduce additional training stages. On top of that, the memory footprint is identical to ALONE as the proposed method only replaces the coding scheme.

In addition to the proxy tasks of pre-trained embedding reconstruction, we also compare the effectiveness of different coding schemes where the GNN models and the decoder model are trained together in an end-to-end fashion. Particularly, we trained four different GNN models [13, 18, 38, 39] on five different node classification/link prediction datasets as well as our in-house large scale transaction dataset. The experiment results have confirmed the superb performance of the proposed hashing-based coding scheme. To sum up, our contributions include:

 We propose a novel hashing-based coding scheme for large-scale graphs, which is compatible with most of the GNNs and achieves superior performance compared to existing methods.

¹The conversion mechanism is more space-efficient when c is set to a power of 2.

- We show how the improved embedding compression method can be applied to GNNs *without* any pre-training.
- We confirm the effectiveness of our embedding compression method in *proxy* pre-trained embedding reconstruction tasks, node classification/link prediction tasks with GNNs, and an industrial-scale merchant category identification task.

2 RELATED WORK

The embedding compression problem is extensively studied for NLP tasks because of the memory cost associated with storing the embedding vectors. One of the most popular strategies is parameter sharing [29–32]. For example, Suzuki and Nagata [30] train a small set of sub-vectors shared by all words called "reference vectors" where each word embedding is constructed by concatenating different sub-vectors together. Both the shared sub-vectors and sub-vector assignments are optimized during the training time. The resulting compressed representation is capable of representing each word compactly, but the training process is memory costly as it still needs to train the full embedding matrix to solve the sub-vector assignment problem. Therefore, the method proposed by [30] is not suitable for representing a large set of entities.

Shu and Nakayama [29] train an encoder-decoder model (i.e., autoencoder) where the encoder converts a pre-trained embedding into the corresponding compositional code representation, while the decoder reconstructs the pre-trained embedding from the compositional code. Once the encoder-decoder is trained, all the pre-trained embeddings are converted to the compact compositional code representation using the encoder; then the decoder can be trained together with the downstream models. Because the memory cost associated with the compositional code is much smaller than the raw embeddings and the decoder is shared by all words, the method reduces the overall memory consumption associated with representing words. However, since it also requires training the embeddings before training the encoder-decoder, the training process still has high memory cost associated with the conventional embedding training similar to the previous work. In other words, the method presented in [29] is not applicable to compress a large set of entities either.

Svenstrup et al. [31] represents each word compactly with a unique integer and k floating-point values where k is much smaller than the dimension of the embedding. To obtain the embedding from the compact representation of a word, k hash functions² are used to hash the word's associated unique integer to an integer in [0, c) where *c* is much smaller than the number of words. Next, *k* vectors are extracted from a set of *c* learnable "component vectors" based on the output of the hash function. The final embedding of the word is generated by computing the weighted sum of the k vectors where the weights are based on the k learnable floating-point values associated with the word. Similar to our work, Svenstrup et al. [31] also uses hash functions in their proposed method. But, the role of the hash function is different: Svenstrup et al. [31] uses hash functions for reducing cardinality while we use hash functions to perform LSH. On top of that, as the k learnable floating-point values are associated with each word in [31], their method has its

parameter size grown linearly with respect to the vocabulary size, which makes the method not ideal for our application.

The ALONE method proposed by [32] represents each word with a randomly generated compositional code, and the embedding is obtained by inputting the compositional code to a decoder where the number of learnable parameters in the decoder model is independent of the vocabulary size. The ALONE method satisfies all the requirements for our application; however, the performance suffers when the vocabulary size increases compared to the autoencoderbased approach [29] as demonstrated in Figure 1 (see "random" versus "learn"). In contrast, our proposed method has similar performance compared to the autoencoder-based approach [29] but does not require additional training phases.

Learning-to-hash methods are another set of methods that are concerned with the compression of data [28, 34]. When learningto-hash methods are applied to graph data, the binary codes for each node can be generated by learning a hash function with the sign function [34] or the binary regularization loss [34] to binarize the hidden representation. Since our problem is focusing on compressing the *input* embedding rather than the intermediate hidden representation, learning-to-hash methods like the ones proposed by [28, 34] are not applicable in our scenario. Other compression methods for graph data like the method proposed by [4] requires the embedding table (i.e., query matrix) as an input for the training process, and is thus also impractical to perform training on large graphs. To the best of our knowledge, our work is the first to focus on studying the compression of input embedding for graph data.

3 METHOD

The proposed method consists of two stages: 1) an encoding stage where each node's compositional code is generated with a hashingbased method and 2) a decoding stage where the decoder is trained in an end-to-end fashion together with the downstream model. Figure 2 shows an example forward pass. The binary code is a node's compositional code generated by the hashing-based method (Section 3.1). After the binary code is converted to integer code, the decoder model, which mostly includes *m* codebooks and a multilayer perceptron (MLP) as described in Section 3.2, generates the corresponding embedding. The memory cost of storing both the compositional codes and the decoder is drastically lower than the conventional embedding layer.

3.1 Hashing-based Coding Scheme

Algorithm 1 outlines the random projection-based hashing method. The first input to our algorithm is a matrix $\mathbf{A} \in \mathbb{R}^{n \times d}$ containing the auxiliary information of each node where *n* is the number of nodes and *d* is the length of auxiliary vector associated with each node. When the adjacency matrix is used as the auxiliary information, *d* is equal to *n*, and it is preferred to store \mathbf{A} as a sparse matrix in compressed row storage (CRS) format as all the operations on \mathbf{A} are row-wise operations. The other inputs include code cardinality *c* and code length *m*. These two inputs dictate the format (and the memory cost) of the output compositional code $\hat{\mathbf{X}}$. For each node's associated code vector, *c* controls the length of the code vector. The output is the resulting compositional codes $\hat{\mathbf{X}} \in \mathbb{B}^{n \times m \log_2 c}$ in the

 $^{^2 {\}rm The}$ hash function used in [31] is the hash function proposed by [2] for hashing integers.

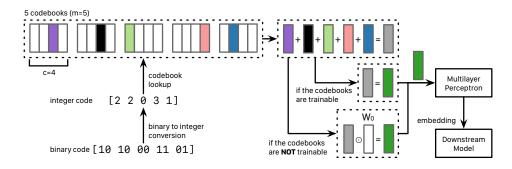


Figure 2: In this toy example, each codebook has 4 vectors (c = 4) and there are 5 *distinct* codebooks (m = 5). There are two variants of the adopted decoder models: 1) a light version where the codebooks are NOT trainable and 2) a full version where the codebooks are trainable. W_0 is a trainable vector for rescaling the intermediate representations (see Section 3.2).

binary format where each row contains a node's associated code vector. $m \log_2 c$ is the number of bits required to store one code vector and *c* is the power of 2. We store \hat{X} in binary format because the binary format is more space-efficient compared to the integer format. The binary code vector can be reversed back to integer format before inputting it to the decoder.

Algorithm 1 Encode with Random Projection
Input: auxiliary information $\mathbf{A} \in \mathbb{R}^{n \times d}$, code cardinality <i>c</i> , code length <i>m</i>
Output: compositional code $\hat{\mathbf{X}} \in \mathbb{B}^{n \times m \log_2 c}$
1 function $Encode(A, c, m)$
2 $n_{\text{bit}} \leftarrow m \log_2 c$
3 $\hat{\mathbf{X}} \leftarrow \text{GetAllFalseBooleanMatrix}(n, n_{\text{bit}})$
4 for i in $[0, n_{bit})$ do
5 $V \leftarrow \text{GetRandomVector}(d)$
6 $U \leftarrow \text{GetEmptyVector}(n)$
7 for j in $[0, n)$ do
8 $U[j] \leftarrow \text{DotProduct}(\mathbf{A}[j,:], V)$
9 $t \leftarrow \text{GetMedian}(U)$
10 for j in $[0, n)$ do
11 if $U[j] > t$ then $\hat{X}[j, i] \leftarrow$ True
12 return $\hat{\mathbf{X}}$

In line 2, the number of bits required to store each code vector (i.e., $m \log_2 c$) is computed and stored in variable n_{bit} . In line 3, a Boolean matrix \hat{X} of size $n \times n_{\text{bit}}$ is initialized for storing the resulting compositional codes. The default value for \hat{X} is False. From line 4 to 11, the compositional codes are generated bit-by-bit in the outer loop and node-by-node in the inner loops. Generating compositional codes in such order is a more memory-efficient way to perform random projection as it only needs to keep a size *d* random vector in each iteration compared to the alternative order. If the inner loop (i.e., line 7 to 8) is switched with the outer loop (i.e., line 4 to 11), it would require us to use a $\mathbb{R}^{n_{\text{bit}} \times d}$ matrix to store all the random vectors for the random projection (i.e., matrix multiplication).

In line 5, a random vector $V \in \mathbb{R}^d$ is generated; the vector V is used for performing random projection. In line 6, a vector $U \in \mathbb{R}^n$ is initialized for storing the result of random projection. From line 7 to 8, each node's associated auxiliary vector is projected using the random vector V and stored in U (i.e., U = AV). Here, the memory footprint could be further reduced if we only load a few rows of A during the loop instead of the entire A before the loop.

Such optimization could be important as the size of **A** could be too large for systems with limited memory. In line 9, the median of U is identified and stored in t. This is the threshold for binarizing real values in U. From line 10 to 11, using both the values in vector U and the threshold t, the binary code is generated for each node. Lastly, in line 12, the resulting compositional codes \hat{X} are returned. The resulting \hat{X} can be used for any downstream tasks.

Note, we use the median as the threshold instead of the more commonly seen zero because it reduces the number of collisions in the resulting binary code³. Reducing the number of collisions is important for our case because our goal is to generate a unique code vector to represent each node. To confirm whether using the median as the threshold reduces the number of collisions, we have performed an experiment using pre-trained metapath2vec node embeddings [8] as the auxiliary matrix A. Pre-trained embeddings provide us a way to quickly benchmark different LSH thresholds. We do not use pre-trained embeddings in the intended use cases (i.e., Section 5.2 and Section 5.3). We generate the compositional codes with random projection-based hashing with either the median or zero as the threshold. Then, we count the number of collisions in the generated compositional codes. We repeat the experiment 100 times under two different experimental settings (i.e., 24 bits/32 bits). The experiment results are summarized in Figure 3 with histograms, setting the threshold to median instead of zero indeed reduces the number of collisions. We also repeat the experiments with metapath2vec++ and GloVe embeddings and the conclusion remains the same. Please see Appendix A for experiment setup details and additional experiment results.

The memory complexity of Algorithm 1 is $O(\max(nm \log_2 c, df, nf))$ where f is the number of bits required to store a floating-point number. The $nm \log_2 c$ term is the memory cost associated with storing $\hat{\mathbf{X}}$, the df term is the memory cost associated with storing V, and the nf term is the memory cost associated with storing U. Because f is usually less than $m \log_2 c$ (i.e., based on hyper-parameters used in [29, 32]⁴) and d is usually less than or equal to n, the typical memory complexity of Algorithm 1 is $O(nm \log_2 c)$. In other words, the memory

³The threshold used in the LSH method proposed by [3] is zero.

⁴If single-precision format is used for floating-point numbers, f is 32 bit, and $m \log_2 c$ is commonly set to a number larger than 32 bit in [29, 32].

Embedding Compression with Hashing for Efficient Representation Learning in Large-Scale Graph




Figure 3: The experiments are performed on metapath2vec for 100 times under two different bit length settings: 24 bits and 32 bits. The distribution of the 100 outcomes (i.e., number of collisions) for each method is shown in the figure. The number of collisions is lower for the median threshold compared to the zero threshold.

complexity of Algorithm 1 is the same as the output matrix $\hat{\mathbf{X}}$ which shows how memory efficient Algorithm 1 is. The time complexity of Algorithm 1 is $O(nm \log_2 cd)$ for the nested loop⁵.

3.2 Decoder Model Design

We will use the example forward pass presented in Figure 2 to introduce the decoder design. The input to the decoder is the binary compositional codes generated from the hashing-based coding scheme introduced in Section 3.1. The input binary code is first converted to integers for use as indexes for retrieving the corresponding real vector from the codebooks. In our example, the binary vector [10, 10, 00, 11, 01] is converted to integer vector [2, 2, 0, 3, 1]. Each codebook is a $\mathbb{R}^{c \times d_c}$ matrix where *c* is the number of codes in each codebook (i.e., code cardinality) and d_c is the length of each real vector in the codebook. There are *m* codebooks in total where *m* is the code length (i.e., length of the code after being converted to integer vector from binary vector). Because the code length is 4 in the example, there are 5 codebooks in Figure 2. Because the code cardinality is 4 (i.e., the number of possible values in the integer code), each codebook has 4 real vectors.

From each codebook, a real number vector is retrieved based on each codebook's corresponding index. In our example, the vector corresponding to index 2 (purple) is retrieved from the first codebook, index 2 (black) is retrieved from the second codebook, index 0 vector (green) is retrieved from the third codebook, index 3 vector (red) is retrieved from the forth codebook, and the index 1 vector (blue) is retrieved from the last codebook. The real vectors (i.e., the codebooks) can either be non-trainable random vectors or trainable vectors. We refer to the former method as the *light* method and the later method as the *full* method. The former method is lighter as the later method increases the number of trainable parameters by mcd_c . The full method is desired if the additional trainable parameters (i.e., memory cost) are allowed by the hardware. Note, despite the full method having a higher memory cost, the number of trainable parameters is still independent of the number of nodes in the graph.

Next, the retrieved real vectors are summed together. The summed vector is handled differently for the light and full methods. As the codebooks are not trainable for the light method, we compute the element-wise product between the summed vector and a trainable vector $W_0 \in \mathbb{R}^{d_c}$ to rescale each dimension of the summed vector following [32]. Such transformation is not needed for the full method because it can capture this kind of transformation with the trainable parameters in the codebooks. The transformed vector is then fed to an MLP with ReLU between linear layers. The output of the MLP is the embedding corresponding to the input compositional code for the downstream model.

If the number of neurons for the MLP is set to d_m , the number of layers for the MLP is set to l, and the dimension of the output embedding is set to d_e , the light method has mcd_c non-trainable parameters (which can be stored outside of GPU memory) and $d_c + d_c d_m + (l-2)d_m^2 + d_m d_e$ trainable parameters. The full method has $mcd_c + d_c d_m + (l-2)d_m^2 + d_m d_e$ trainable parameters. Here, we assume l is greater than or equal to 2. Note, the number of parameters does not grow with the increasing number of nodes for both the light and full methods. The decoder model used in [32] is the light method without the binary to integer conversion step.

4 INTEGRATION WITH GNN MODELS

In this section, we show how the proposed method can be integrated with the GNN models. Figure 4 depicts an example where we use the proposed method with the GraphSAGE model [13], one of the most prevalent GNN models applied to large scale (e.g. industrial level) data. Other GNNs can be integrated with the proposed method in a similar fashion (i.e., by replacing the embedding layer with the proposed method). First, in step 0, a batch of nodes is sampled. In step 1, for each node in the batch, a number of neighboring nodes (i.e., first neighbors) are sampled. Because the example model shown in the figure has 2 layers, the neighbors of neighbors (i.e., second neighbors) are also sampled in step 2. Next, the binary codes associated with each node's first and second neighbors are retrieved in step 3 and decoded in step 4 using the system described in Section 3.2.

After the embeddings for both the first and second neighbors are retrieved, the second neighbor embeddings of each given first neighbor embedding are aggregated with functions like mean or max in Aggregate 1 layer. Let's say H_i contains the embeddings of neighboring nodes for a given node *i*, the aggregate layer computes the output \hat{h}_i with Aggregate(H_i). Next, in Layer 1, for each first neighbor node *i*, \hat{h}_i and x_i (i.e., embedding for node i) are concatenated and processed with a linear layer plus non-linearity. The process of Layer 1 can be represented with $\sigma(W \cdot \text{CONCATENATE}(\hat{h}_i, x_i))$ where W is the weight associated with the linear layer and $\sigma(\cdot)$ is the non-linear function like ReLU. A similar process is repeated in Aggregate 2 layer and Layer 2 to generate the final representation of each node in the batch. The final prediction is computed by feeding the learned representation to the output (i.e., linear) layer. All parameters in the model are learned end-to-end using the training data.

⁵The median finding algorithm [1] in line 9 is O(n) which is the same as the inner loops (i.e., line 7 to 8 and line 10 to 12.).

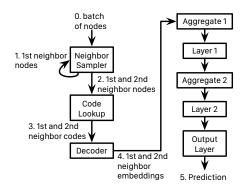


Figure 4: The proposed method can be integrated with the GraphSage model. The *Code Lookup* is used to look up the corresponding binary code for each input node. The *Decoder* is the system presented in Figure 2 and converts the input binary codes to embeddings.

5 EXPERIMENT

We perform three sets of experiments: 1) pre-trained embedding reconstruction, 2) training decoder with GNN models jointly for node classification and link prediction problems, and 3) an industrial application of the proposed method with merchant category identification problem [42]. The first set of experiments uses proxy tasks to reveal the difference between different methods' compressing capability while the second set of experiments provides the performance measurement of different methods on common graph problems like node classification and link prediction. The third set of experiments compares the proposed method with the baseline on an industrial problem. Experiments are conducted in Python (see [41]).

5.1 Pre-trained Embedding Reconstruction

In this set of experiments, we compare the compression capability of different compression methods by testing the quality of the reconstructed embedding. Note, this set of experiments uses proxy tasks as additional test-beds to highlight the difference between different compression methods. In the intended use scenarios (see Section 5.2 and Section 5.3), the pre-trained embeddings do not come with the dataset. The tested methods are the random coding (i.e., baseline method proposed by [32]), the learning-based coding (i.e., autoencoder similar to the method proposed by [29]), and the hashing-based coding (i.e., the proposed method). When applying the hashing-based coding method on the graph dataset, we feed either the original pre-trained embedding (i.e., hashing/pre-trained in Figure 1) or the adjacency matrix from the graph (i.e., hashing/graph in Figure 1) into Algorithm 1. We vary the number of compressed entities when testing different methods.

5.1.1 Dataset. Three sets of pre-trained embeddings are used in these experiments: 1) the 300 dimension GloVe word embeddings, 2) the 128 dimension metapath2vec node embeddings, and 3) the 128 dimension metapath2vec++ node embeddings. The GloVe embeddings are tested with word analogy and similarity tasks. The performance measurements for word analogy and similarity tasks

are Accuracy and Spearman's Rank Correlation (ρ), respectively. The metapath2vec/metapath2vec++ embeddings are tested with node clustering, and the performance measurement is Normalized Mutual Information. Please see Appendix B.1 for more details regarding the datasets.

5.1.2 Implementation. We use the full decoding method in this set of experiments. To train the compression method, we use mean squared error between the input embeddings and the reconstructed embeddings as the loss function following [32]. The loss function is optimized with AdamW [22] with the default hyper-parameter settings in PyTorch [25]. Because we want to vary the numbers of compressed entities when comparing different methods, we need to sample from the available pre-trained embeddings. Similar to [32], we sample based on the frequency⁶. Since different experiments use different numbers of compressed entities, we only evaluate with the same top 5k entities based on frequency similar to [32], despite there being more than 5k reconstructed embeddings when the number of compressed entities is greater than 5k. In this way, we have the same test data across experiments with different numbers of compressed entities. The detailed hyper-parameter settings are shown in Appendix B.2.

5.1.3 Result. The experiment results are summarized in Figure 1. Note, we use "random" to denote the baseline method (i.e., ALONE). When the number of compressed entities is low, the reconstructed embeddings from all compression methods perform similar to using the raw embeddings (i.e., the original pre-trained embeddings). As the number of compressed entities increases, the reconstructed embeddings' performance decreases. The decreasing performance is likely caused by the fact that the decoder model's size does not grow with the number of compressed entities. In other words, the compression ratio increases as the number of compressed entities increases (see Table 4). When comparing different compression methods, we can observe that the quality of the reconstructed embeddings from the random coding method drops sharply compared to other methods (i.e., hashing-based coding and learning-based coding). It is surprising that the hashing-based coding method works as well as the learning-based coding method even if the learning-based coding method uses additional parameters to learn the coding function. When we compare both variants of the proposed coding method (i.e., hashing with pre-trained and hashing with graph/adjacency matrix), the performance is very similar. This shows how the adjacency matrix from the graph is a valid choice for applying the proposed hashing-based coding method. We have also tested other settings of *c* and *m* (see Table 5 and accompany text); the conclusion stays the same. Overall, the hashing-based coding method outperforms the baseline ALONE method.

5.2 Node Classification and Link Prediction

To examine the difference between the compression methods on graph related tasks, we perform node classification and link prediction experiments where the decoder is trained together with GNNs, e.g. GraphSAGE [13], Graph Convolutional Network (i.e.,

⁶For GloVe, frequency means the times a word occurs in the training data. For metapath2vec and metapath2vec++, frequency means the times of a node occurs in the sampled metapaths.

GCN) [18], Simplifying Graph Convolutional Network (i.e., SGC) [38], and Graph Isomorphism Network (i.e., GIN) [39]. Because we assume there is no node features or pre-trained embeddings available in our experiment setup, the autoencoder-based method proposed by [29] is not applicable. We compare the proposed hashing-based coding method (using adjacency matrices and Algorithm 1 to generate the code) with two baseline methods: random coding method and raw embedding method. The raw embedding method explicitly learns the embeddings together with the GNN model, which can be treated as the upper bound in terms of accuracy because the embeddings are not compressed.

5.2.1 Dataset. The experiments are performed on the ogbn-arxiv, ogbn-mag, ogbn-products, ogbl-collab, and ogbl-ddi datasets from Open Graph Benchmark [16]. As we are more interested in evaluating our model performance in attribute-less graphs, we use only graph structure information of these datasets. We convert all the directed graphs to undirected graphs by making the adjacency matrix symmetry. The ogbn-mag dataset is a heterogeneous graph, and we only use the citing relation between paper nodes as the labels are associated with paper nodes. The performance measurement is accuracy for node classification datasets, hits@50 for ogbl-collab, and hits@20 for ogbl-ddi.

5.2.2 Implementation. We use the PyTorch implementation of the GraphSAGE model with mean pooling aggregator [13, 17]. We use PyG library [12] to implement GCN [18], SGC [38], and GIN [39]. The model parameters are optimized by AdamW [22] with the default hyper-parameter settings. The detailed hyper-parameter settings are shown in Appendix C.1.

5.2.3 Result. The experimental results are shown in Table 1. The results show that the hashing-based coding method outperforms the random coding method (i.e., ALONE) in most tested scenarios. One possible reason for the random coding method's less impressive performance compared to the result reported on NLP tasks by [32] is related to the number of entities compressed by the compression method. In NLP models, embeddings typically represent sub-words instead of words [36]. For example, the transformer model for machine translation adopted by [32] has 32,000 sub-words, which is much smaller compared to most tested graph datasets (i.e., ogbnarxiv, ogbn-mag, ogbn-products, and ogbl-collab all have more than 150,000 nodes). In other words, the proposed hashing-based coding method is more effective for representing a larger set of entities in compressed space compared to the baseline random coding method. The proposed method is also compared to the "without compression" baseline (i.e., NC). The NC baseline outperforms the proposed method in 10 out of 20 experiments as expected since the compression used in our method is lossy. One possible reason for the ten unexpected outcomes (i.e., the proposed method outperforms the NC baseline) is that the lossy compression may sometimes remove the "correct" noise from the data. Because the focus of this paper is scalability when comparing to the NC baseline, we left the study of such phenomena for future work.

In terms of memory usage, the compression method is capable of achieving a considerably good compression ratio. For example, since the ogbn-products dataset has 1,871,031 nodes, it requires 456.79 MB to store the raw embeddings in GPU memory. On the Table 1: The proposed hashing-based coding almost always outperforms the baseline random coding with different GNNs for both node classification and link prediction. It also achieves close to, and occasionally outperforms, the non-compressed method. We use NC to denote the noncompressed or embedding learning method *without* compression, Rand to denote the random coding method (i.e., ALONE), and Hash to denote the proposed hashing coding method.

node classification ogh ogh	om-arxiv (acc.) om-mag (acc.) om-products (acc.) ol-collab (hits@50) ol-ddi (hits@20)	0.6228 0.3192 0.7486 0.2740	0.6045 0.2989 0.6327 0.1966	0.6259 0.3387 0.6414		
node classification ogl ogl link prediction ogl ogl	on-mag (acc.) on-products (acc.) ol-collab (hits@50)	0.3192 0.7486	0.2989 0.6327	0.3387		
link prediction ogt	on-products (acc.) ol-collab (hits@50)	0.7486	0.6327			
link prediction ogb	ol-collab (hits@50)					
link prediction ogb		0.2740		0.1956		
Ũ	n-uui (mits@20)	0.3277	0.3043	0.1930 0.3429		
task dat		0.3277	0.3043	0.3429		
lask uai	acet	GCN				
	asei	NC	Rand	Hash		
ogt	on-arxiv (acc.)	0.5251	0.4957	0.5437		
node classification ogt	on-mag (acc.)	0.1815	0.1146	0.3466		
ogt	on-products (acc.)	0.4719	0.3594	0.4914		
i i ogł	ol-collab (hits@50)	0.2316	0.1647	0.1898		
link prediction ogt	ol-ddi (hits@20)	0.3697	0.3399	0.3319		
			SGC			
task dat	aset	NC	Rand	Hash		
OP	on-arxiv (acc.)	0.6690	0.5491	0.5809		
U	on-mag (acc.)	0.3523	0.1839	0.3657		
	on-products (acc.)	0.7686	0.3767	0.4966		
og J	ol-collab (hits@50)	0.5589	0.4790	0.5116		
	ol-ddi (hits@20)	0.4841	0.5575	0.5941		
- 0		1	GTN			
task dat	aset	NO		TT 1		
		NC	Rand	Hash		
	on-arxiv (acc.)	0.5546	0.3736	0.5263		
	on-mag (acc.)	0.2728	0.2011	0.3414		
	on-products (acc.)	0.6423	0.4396	0.5706		
	ol-collab (hits@50)	0.2614	0.2086	0.2475		
ogl	ol-ddi (hits@20)	0.3216	0.3536	0.3876		

contrary, it only takes the proposed method 28.55 MB to store the binary codes in CPU memory, and the corresponding decoder model only costs 9.13 MB of GPU memory. The compression ratio is 43.75 for the proposed method's less memory efficient setup (i.e., full model) if we only consider GPU memory usage. For the total memory usage, the compression ratio is 11.74 for the same setup. The complete memory cost breakdown is shown in Table 2. The unit for memory is megabytes (MB), and the column label "ratio" stands for "compression ratio".

5.3 Merchant Category Identification

In this section, we use a real-world application to evaluate the effectiveness of the proposed embedding compression method compared to the baseline. In this case, we apply our model to a large scale transaction graph. The transaction volume of credit and debit card payments has proliferated in recent years with the rapid growth of small businesses and online retailers. When processing these payment transactions, recognizing each merchant's real identity (i.e., merchant category or business type) is vital to ensure the integrity of payment processing systems as a merchant could falsify its identity by registering in an incorrect merchant category within payment processing companies. For example, a high-risk merchant

Method	11	CPU			GPU	J		CPU+	GPU
Method	Binary Code	Decoder	Total	Decoder or Embedding	GNN	Total	Ratio	Total	Ratio
Raw	0.00	0.00	0.00	456.79	1.35	458.14	1.00	458.14	1.00
Hash-Light	28.55	8.00	36.55	1.13	1.35	2.47	185.34	39.02	11.74
Hash-Heavy	28.55	0.00	28.55	9.13	1.35	10.47	43.75	39.02	11.74

Table 2: The memory cost (MB) for models on ogbn-products dataset.

may pretend to be in a low-risk merchant category by reporting a fake merchant category to avoid higher processing fees associated with risky categories. Specific business type (i.e., gambling) is only permitted in some regions and territories. A merchant could report a false merchant category to avoid scrutiny from banks and regulators. A merchant may also report the wrong merchant category by mistake.

We use the system depicted in Figure 5 to identify merchants with possible faulty merchant categories. The merchant category identification system monitors the transactions of each merchant and notifies the investigation team whenever the identified merchant category mismatches with the merchant's self-reported category. We represent the transaction data in a consumer-merchant bipartite graph and use the GNN-based classification model to identify a merchant's category. The performance of the classification model dictates the success of the overall identification system. As there are millions of consumers and merchants using the payment network, we want to build a scalable and accurate GNN model for the identification system. To achieve this goal, we compare the proposed hashing-based coding scheme with the baseline random coding scheme using real transaction data.

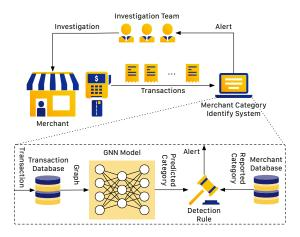


Figure 5: The overall design for the merchant category identification system. The proposed method is used in the GNN model component in the system.

5.3.1 Dataset. We create a graph dataset by sampling transactions from January to August in 2020. The resulting graph dataset consists of 17,943,972 nodes; of which 9,089,039 are consumer nodes, and 8,854,933 are merchant nodes. There is a total of 651 merchant categories in the dataset. We use 70% of the merchant nodes as the training data, 10% of the merchant nodes as the validation

data, and 20% of the merchant nodes as the test data. Because the classification model is solving a multi-class classification problem, we use accuracy (i.e., acc.) as the performance measurement. We also report the hit rate at different thresholds (i.e., hit@k) as the particular detection rule implemented in the identification system has its performance tie strongly with the hit rate of the model.

5.3.2 Implementation. We use the following hyper-parameter settings for the decoders: l = 3, $d_c = d_m = 512$, $d_e = 64$, c = 256, and m = 16. Because of the sheer size of the dataset, it is impossible to run the non-compressed baseline on this dataset. We once again use the PyTorch implementation of the GraphSAGE model with mean pooling aggregator [13, 17]. We choose to move forward with the GraphSAGE model because it provides the best node classification performance from previous experiments. We use the following hyper-parameter settings for the GraphSAGE model: number of layers = 2, number of neurons =128, activation function = ReLU, and number of neighbors = 5. We use the following hyper-parameter settings for the AdamW optimizer [22] when optimizing the cross entropy loss function: learning rate = 0.01, $\beta_1 = 0.9$, $\beta_2 = 0.999$, and weight decay = 0. We train GraphSAGE for 20 epochs with a batch size of 1024 and report the evaluation accuracy from the epoch with the best validation accuracy.

5.3.3 Result. Table 3 summarizes the experiment result. As expected, we observe performance gains in all performance measurements by using the proposed hashing-based coding method instead of the random coding method, similar to the experiments presented in prior sections. The proposed model achieved over 10% improvement in terms of accuracy when applied in the merchant category identification system. In addition, with the help of the embedding compression method, it only takes around 2.14 GB to store both binary codes and the decoder. The performance improvement of the hashing-based method over the baseline random coding method is mild compared to the result presented in Table 1. One possible reason for such observation is that the merchant category identification problem is more difficult than the tasks presented in Section 5.2 due to various types of data imbalance issues. For example, the restaurant category has over 100k merchants while the ambulance service category has less than 1k merchants. There are merchants visited by almost one million consumers, but there are also merchants visited by less than one hundred consumers. Nevertheless, the improvements in accuracy and hit rate are non-trivial, not to mention the drastic reduction of memory cost.

6 CONCLUSION

In this work, we proposed a hashing-based coding scheme that generates compositional codes for compactly representing nodes Embedding Compression with Hashing for Efficient Representation Learning in Large-Scale Graph

KDD '22, August 14-18, 2022, Washington, DC, USA

Table 3: Comparison of the classification model using different compression methods. We use Rand to denote the random coding method (i.e., ALONE), and Hash to denote the proposed hashing-based coding method.

Method	acc.	hit@5	hit@10	hit@20
Rand	0.1239	0.3725	0.4953	0.6233
Hash	0.1364	0.3867	0.5098	0.6350
% improve	10.09%	3.81%	2.93%	1.88%

in graph datasets. The proposed coding scheme outperforms the prior embedding compressing method which uses a random coding scheme in almost all experiments. On top of that, the performance degradation coming from the lossy compression is minimal as demonstrated in experiment results. Because the proposed embedding compressing method drastically reduces the memory cost associated with embedding learning, it is now possible to jointly train unique embeddings for all the nodes with GNN models on industrial scale graph datasets as demonstrated in Section 5.

6.1 Potential Impact and Future Directions

Aside from GNNs, the proposed methods can also be combined with other kinds of models on tasks that require learning embeddings for a large set of entities. For example, it is common to have categorical features/variables with high cardinalities in financial technology/targeted advertising datasets, and embeddings are often used to represent these categorical features [6, 9, 40]. The proposed method is well suited for building memory-efficient deep learning models with these types of large-scale datasets, e.g., for click-through rate (CTR) prediction or recommendation systems. As a result, the proposed embedding compressing method could potentially address the scalability problems associated with high-cardinality categorical features in many real-world machine learning problems. Determining the most effective auxiliary information for generating the binary codes should be an interesting direction to explore for different applications. For example, one practical adjustment could be to use higher-order adjacency matrices to replace the original adjacency matrix since the higher-order auxiliary information, which captures connectivity information on a broader scope, could result in better embedding compression.

REFERENCES

- Manuel Blum, Robert W. Floyd, Vaughan R. Pratt, Ronald L. Rivest, Robert Endre Tarjan, et al. 1973. Time bounds for selection. J. Comput. Syst. Sci. (1973).
- [2] J Lawrence Carter and Mark N Wegman. 1979. Universal classes of hash functions. Journal of computer and system sciences 18, 2 (1979), 143–154.
- [3] Moses S Charikar. 2002. Similarity estimation techniques from rounding algorithms. In STOC. 380–388.
- [4] Ting Chen, Lala Li, and Yizhou Sun. 2020. Differentiable product quantization for end-to-end embedding compression. In *ICML*.
- [5] Alexis Conneau, Guillaume Lample, Marc'Aurelio Ranzato, Ludovic Denoyer, and Hervé Jégou. 2017. Link for word similarity tasks. https://dl.fbaipublicfiles. com/arrival/wordsim.tar.gz.
- [6] Wei Deng, Junwei Pan, Tian Zhou, Deguang Kong, Aaron Flores, and Guang Lin. 2021. DeepLight: Deep Lightweight Feature Interactions for Accelerating CTR Predictions in Ad Serving. In WSDM. 922–930.
- [7] Yuxiao Dong, Nitesh V Chawla, and Ananthram Swami. 2017. Link for metapath2vec. https://ericdongyx.github.io/metapath2vec/m2v.html.
- [8] Yuxiao Dong, Nitesh V Chawla, and Ananthram Swami. 2017. metapath2vec: Scalable representation learning for heterogeneous networks. In SIGKDD.

- [9] Min Du, Robert Christensen, Wei Zhang, and Feifei Li. 2019. Pcard: personalized restaurants recommendation from card payment transaction records. In WWW.
- [10] Chi Thang Duong, Thanh Dat Hoang, Ha The Hien Dang, Quoc Viet Hung Nguyen, and Karl Aberer. 2019. On node features for graph neural networks. arXiv preprint arXiv:1911.08795 (2019).
- [11] Manaal Faruqui and Chris Dyer. 2014. Community evaluation and exchange of word vectors at wordvectors.org. In ACL: System Demonstrations. 19–24.
- [12] Matthias Fey and Jan Eric Lenssen. 2019. Fast graph representation learning with PyTorch Geometric. arXiv preprint arXiv:1903.02428 (2019).
- [13] Will Hamilton, Zhitao Ying, and Jure Leskovec. 2017. Inductive representation learning on large graphs. *NeurIPS* 30 (2017).
- [14] Xiangnan He, Kuan Deng, Xiang Wang, Yan Li, Yongdong Zhang, and Meng Wang. 2020. Lightgcn: Simplifying and powering graph convolution network for recommendation. In SIGIR. 639–648.
- [15] Xiangnan He, Lizi Liao, Hanwang Zhang, Liqiang Nie, Xia Hu, and Tat-Seng Chua. 2017. Neural collaborative filtering. In WWW.
- [16] Weihua Hu, Matthias Fey, Marinka Zitnik, Yuxiao Dong, Hongyu Ren, Bowen Liu, Michele Catasta, and Jure Leskovec. 2020. Open graph benchmark: Datasets for machine learning on graphs. *NeurIPS* 33 (2020), 22118–22133.
- [17] Ben Johnson, William L Hamilton, and Can Güney Aksakalli. 2018. pytorchgraphsage. https://github.com/bkj/pytorch-graphsage.
- [18] Thomas N Kipf and Max Welling. 2017. Semi-supervised classification with graph convolutional networks. In ICLR.
- [19] Guillaume Lample, Alexis Conneau, Marc'Aurelio Ranzato, Ludovic Denoyer, and Hervé Jégou. 2018. Word translation without parallel data. In *ICLR*.
- [20] Lample et al. 2018. Unsupervised Machine Translation Using Monolingual Corpora Only. In ICLR.
- [21] Stuart Lloyd. 1982. Least squares quantization in PCM. IEEE transactions on information theory 28, 2 (1982), 129–137.
- [22] Ilya Loshchilov and Frank Hutter. 2018. Decoupled Weight Decay Regularization. In ICLR.
- [23] Tomas Mikolov, Ilya Sutskever, Kai Chen, Greg S Corrado, and Jeff Dean. 2013. Link for word2vec. https://code.google.com/archive/p/word2vec/.
- [24] Mikolov et al. 2013. Distributed representations of words and phrases and their compositionality. In NeurIPS.
- [25] Paszke et al. 2019. Pytorch: An imperative style, high-performance deep learning library. NeurIPS 32 (2019), 8026–8037.
- [26] Jeffrey Pennington, Richard Socher, and Christopher D Manning. 2014. Glove: Global vectors for word representation. In EMNLP. 1532–1543.
- [27] Jeffrey Pennington, Richard Socher, and Christopher D Manning. 2014. Link for GloVe.6B. https://nlp.stanford.edu/data/glove.6B.zip.
- [28] Zongyue Qin, Yunsheng Bai, and Yizhou Sun. 2020. GHashing: Semantic Graph Hashing for Approximate Similarity Search in Graph Databases. In SIGKDD.
- [29] Raphael Shu and Hideki Nakayama. 2018. Compressing Word Embeddings via Deep Compositional Code Learning. In ICLR.
- [30] Jun Suzuki and Masaaki Nagata. 2016. Learning compact neural word embeddings by parameter space sharing. In IJCAI. 2046–2052.
- [31] Dan Svenstrup, Jonas Meinertz Hansen, and Ole Winther. 2017. Hash embeddings for efficient word representations. arXiv preprint arXiv:1709.03933 (2017).
- [32] Sho Takase and Sosuke Kobayashi. 2020. All word embeddings from one embedding. *NeurIPS* 33 (2020), 3775–3785.
- [33] Sho Takase and Naoaki Okazaki. 2019. Positional Encoding to Control Output Sequence Length. In NAACL-HLT. 3999–4004.
- [34] Qiaoyu Tan, Ninghao Liu, Xing Zhao, Hongxia Yang, Jingren Zhou, and Xia Hu. 2020. Learning to hash with graph neural networks for recommender systems. In WWW.
- [35] Jie Tang, Jing Zhang, Limin Yao, Juanzi Li, Li Zhang, and Zhong Su. 2008. Arnetminer: extraction and mining of academic social networks. In *SIGKDD*.
- [36] Ashish Vaswani, Noam Shazeer, Niki Parmar, Jakob Uszkoreit, Llion Jones, Aidan N Gomez, Łukasz Kaiser, and Illia Polosukhin. 2017. Attention is all you need. In *NeurIPS*.
- [37] Xiang Wang, Xiangnan He, Meng Wang, Fuli Feng, and Tat-Seng Chua. 2019. Neural graph collaborative filtering. In SIGIR. 165–174.
- [38] Felix Wu, Amauri Souza, Tianyi Zhang, Christopher Fifty, Tao Yu, and Kilian Weinberger. 2019. Simplifying graph convolutional networks. In ICML.
- [39] Keyulu Xu, Weihua Hu, Jure Leskovec, and Stefanie Jegelka. 2018. How Powerful are Graph Neural Networks?. In ICLR.
- [40] Chin-Chia Michael Yeh, Dhruv Gelda, Zhongfang Zhuang, Yan Zheng, Liang Gou, and Wei Zhang. 2020. Towards a flexible embedding learning framework. In *ICDMW*. IEEE, 605–612.
- [41] Chin-Chia Michael Yeh, Mengting Gu, Yan Zheng, Huiyuan Chen, Javid Ebrahimi, Zhongfang Zhuang, Junpeng Wang, Liang Wang, and Wei Zhang. 2022. Source Code. https://www.dropbox.com/s/1mixmhgbg4wiwtd/release.zip.
- [42] Chin-Chia Michael Yeh, Zhongfang Zhuang, Yan Zheng, Liang Wang, Junpeng Wang, and Wei Zhang. 2020. Merchant Category Identification Using Credit Card Transactions. In *Big Data*. IEEE, 1736–1744.
- [43] Zhou et al. 2020. Graph neural networks: A review of methods and applications. AI Open (2020).

KDD '22, August 14-18, 2022, Washington, DC, USA

A HASHING-BASED CODING THRESHOLD

We have compared the difference between the different choices of thresholds when binarizing the real values into binary codes in Section 3.1 with an experiment. Here, we will describe the details of the experiment. The experiment dataset consists of the first 200,000 pre-trained metapath2vec, metapath2vec++ or GloVe embeddings downloaded from the supplemental web page [7, 8, 26, 27]. The dimension of the pre-trained metapath2vec/metapath2vec++ node embeddings is 128. The dimensionality for the GloVe word embeddings is 300. Because we repeat the experiments 100 times, we generate 100 seeds to make sure both methods use the same basis to perform random projection as the only difference between the two tested methods should be the threshold. In each trial, we first use the seed to generated a random matrix $\mathbf{V} \in \mathbb{R}^{d \times n_{\text{bit}}}$ where d is 128 for node embeddings and 300 for word embeddings. Next, we project the embedding matrix (i.e., the 200,000 $\times d$ embedding matrix) using V; then, we binarize the result matrix using either zero or the median of each row. With the binary codes prepared, we count the number of coalitions for each method. We use 24 bits binary codes in the experiment. Once all 100 trials are done, the results are presented with histograms as shown in Figure 3 and Figure 6. The number of collisions is lower for the proposed median threshold compared to the zero threshold baseline.




Figure 6: The experiments are performed on metapath2vec and GloVe for 100 times. The distribution of the 100 outcomes (i.e., number of collisions) for each method is shown in the figure. The number of collisions is lower for the median threshold compared to the zero threshold.

B PRE-TRAINED EMBEDDING

B.1 Dataset

B.1.1 Word embedding. The pre-trained GloVe word embeddings are downloaded from the web page created by [26, 27]. The word embeddings are trained using Wikipedia 2014 and Gigaword 5 datasets (total of 6B tokens).

B.1.2 Word analogy. We downloaded a list of word analogy pairs from the repository of word2vec [23, 24]. The word analogy pairs are categorized into 14 categories. The experiment is performed as described by [24]. Given a word embedding matrix **X** and a word analogy pair (e.g., Athens:Greece::Bangkok:Thailand), we

first prepare a query vector Q with X[Greece] – X[Athens] + X[Bangkok]. Next, we use Q to query X with cosine similarity. The answer is only considered correct if the most similar word is Thailand. The performance is measured with accuracy. We compute the accuracy for each category; then, we report the average of the 14 accuracy values as the performance for word analogy.

B.1.3 Word similarity. Thirteen word similarity datasets are downloaded from the repository of MUSE [5, 19, 20]. Each dataset consists of a list of paired words and their ground truth similarity scores. There is a total of 13 datasets. The experiment is performed as described by [11]. First, the cosine similarity between word embeddings for each pair of words in a dataset is computed. Then, the order based on the cosine similarity is compared with the order based on the ground truth similarity scores. The comparison of orders is measured with Spearman's rho. The result Spearman's rhos from the 13 datasets are averaged and reported.

B.1.4 Node embedding. The pre-trained metapath2vec embeddings, the pre-trained metapath2vec++ embeddings, the association between nodes (i.e., researchers), and the cluster labels (i.e., research area) are downloaded from the web page created by [7, 8]. The node embeddings are trained with AMiner dataset [35]. There is a total of 246,678 labeled researchers from the downloaded dataset. Each researcher is assigned one of the eight research areas. We use *k*-means clustering algorithm [21] to cluster the embedding associated with each researcher; then, we measure the clustering performance with normalized mutual information.

B.2 Hyper-parameter Setting

We use the following hyper-parameter settings for the decoders. For GloVe, we use l = 3, $d_c = d_m = 512$, $d_e = 300$, c = 2, and m = 128. For metapath2vec/metapath2vec++, we use l = 3, $d_c = d_m = 512$, $d_e = 128$, c = 2, and m = 128. Note, the decoder design is the same across different coding schemes tested on the same dataset. We use different d_e for different embeddings because the dimensionality of different pre-trained embeddings is different. The default hyper-parameter settings for AdamW [22] in PyTorch [25] are: learning rate = 0.001, $\beta_1 = 0.9$, $\beta_2 = 0.999$, and weight decay = 0.01. We train all models for 1,024 epochs with a batch size of 512.

B.3 Additional Results

To understand the relationship between the number of compressed entities and the compression ratio, we construct Table 4 to demonstrate how the compression ratio changes as the number of compressed entities are increased.

Table 4: Compression ratios for different numbers of compressed entities. The compression ratios of metapath2vec++ are omitted as the compression ratios are the same as metapath2vec.

10000	23000	50000	100000	200000
5.11			31.69	44.55 20.34

Aside from the results presented in Figure 1, we perform additional experiments to compare the proposed hashing-based coding Table 5: Experiment results on pre-trained embeddings with different settings of *c* and *m*. We use *random* to denote the random coding method (i.e., ALONE), and *hashing* to denote the proposed hashing coding method.

				# of Entities				
	с	т	Coding Method	5000	10000	50000	200000	
	2 128		random	0.578	0.444	0.074	0.005	
S.	2	120	hashing	0.580	0.490	0.364	0.288	
dola 4		64	random	0.593	0.460	0.095	0.007	
ma	g 4 04		hashing	0.601	0.487	0.320	0.294	
0	61 oVe (analogy) 61 oVe (analogy) 7 0 1 0 1 0 1 0 1 0 1 0 1 0 1 0 1 0 1 0		random	0.621	0.536	0.151	0.013	
٥ ٨			hashing	0.625	0.500	0.360	0.260	
G 256		16	random	0.671	0.653	0.426	0.084	
	230	10	hashing	0.668	0.669	0.471	0.314	
		100	random	0.544	0.517	0.371	0.106	
Æ	2	128	hashing	0.544	0.539	0.526	0.411	
ari		(1	random	0.580	0.548	0.430	0.222	
lin	4	64	hashing	0.580	0.523	0.484	0.410	
(siı	16	20	random	0.550	0.581	0.450	0.162	
GloVe (similarity)	16	32	hashing	0.550	0.530	0.447	0.430	
10	257	16	random	0.574	0.567	0.525	0.361	
0	256 16		hashing	0.574	0.574	0.531	0.435	
	2	128	random	0.773	0.764	0.723	0.603	
			hashing/pre-trained	0.773	0.765	0.756	0.742	
			hashing/graph	0.779	0.768	0.747	0.717	
			random	0.772	0.769	0.727	0.627	
	4	64	hashing/pre-trained	0.780	0.770	0.751	0.751	
th2			hashing/graph	0.777	0.772	0.753	0.717	
ba			random	0.776	0.772	0.737	0.669	
e ta	ue tapa th 2 vec 16 35		hashing/pre-trained	0.776	0.767	0.753	0.740	
me			hashing/graph	0.776	0.779	0.764	0.742	
			random	0.779	0.781	0.762	0.726	
	256	256 16	hashing/pre-trained	0.779	0.777	0.774	0.758	
			hashing/graph	0.781	0.780	0.760	0.749	
			random	0.755	0.759	0.716	0.580	
	2	128	hashing/pre-trained	0.759	0.757	0.736	0.726	
			hashing/graph	0.754	0.750	0.734	0.701	
÷.			random	0.762	0.748	0.726	0.613	
/eC	4	64	hashing/pre-trained	0.761	0.746	0.738	0.712	
12/	ĺ		hashing/graph	0.759	0.753	0.740	0.703	
metapath2vec++			random	0.755	0.750	0.715	0.644	
tap	16	5 32	hashing/pre-trained	0.765	0.752	0.746	0.731	
net			hashing/graph	0.761	0.756	0.742	0.727	
-			random	0.763	0.764	0.746	0.706	
	256	16	hashing/pre-trained	0.760	0.766	0.750	0.743	
			hashing/graph	0.766	0.764	0.747	0.729	

Table 6: Compression ratios for different numbers of compressed entities with different settings of c and m. The compression ratios of metapath2vec++ are omitted as the ratios are the same as metapath2vec.

Embedding	с	m	# of Entities					
Embedding	C		5000	10000	50000	200000		
	2	128	2.65	5.11	20.09	44.55		
GloVe	4	64	2.65	5.11	20.09	44.55		
GIOVE	16	32	2.15	4.18	17.09	40.60		
	256	16	0.59	1.18	5.53	18.11		
	2	128	1.34	2.57	9.72	20.34		
metapath2vec	4	64	1.34	2.57	9.72	20.34		
metapatrizvec	16	32	1.05	2.03	8.10	18.42		
	256	16	0.26	0.52	2.44	7.94		

_

method with the baseline random coding method under different settings of *c* and *m* while varying the number of compressed entities. The results are presented in Table 5. The proposed hashing-based coding method almost always performs better than the baseline random coding method. The performance gap between the two methods increases as the number of entities compressed by the compression method increases. Because the settings of c and malso control the size of the decoder model, c and m affect the compression ratio. Table 6 shows the compression ratio under different settings of c and m. Generally, settings with a lower compression ratio have better performance as the potential information loss is less. In the experiments, the bit size of the binary code is fixed to 128 bits. In other words, both $\{c = 256, m = 16\}$ and $\{c = 2, m = 128\}$ use 128 bit binary codes. The *c* and *m* change the compression ratio by changing the decoder size. When using the $\{c = 256, m = 16\}$ setting, there will be 4,096 vectors total stored in 16 codebooks. When using the $\{c = 2, m = 128\}$ setting, there will be 256 vectors total stored in 2 codebooks. Because the $\{c = 256, m = 16\}$ setting has a larger model (i.e., lower compression ratio), it usually is the setting that outperformed the other in terms of embedding quality. To select a suitable setting for $\{c, m\}$, we suggest the users compute the potential memory usage and compression ratio for different settings of $\{c, m\}$, then select the one with the lowest compression ratio while still meets the memory requirement.

C NODE CLASSIFICATION AND LINK PREDICTION

C.1 Hyper-parameter Setting

We use the following hyper-parameter settings for the decoders: l = 3, $d_c = d_m = 512$, and $d_e = 64$. We use validation data to tune the settings of c, the settings of m, and the light/full method. We use the following hyper-parameter settings for the GraphSAGE model: number of layers = 2, number of neurons =128, activation function = ReLU, and number of neighbors = 15. These settings are the default hyper-parameter settings from the GraphSAGE implementation [17]. For GCN [18], we use a two-layered structure with a hidden dimension of 128, self-loop, and skip connection. For SGC [38] and GIN [39], we also use a two-layered structure with hidden dimension of 128 with the other hyper parameter set to the default values in the PyG library [12]. We use the following hyper-parameter settings for the AdamW optimizer [22]: learning rate = 0.01, $\beta_1 = 0.9$, $\beta_2 = 0.999$, and weight decay = 0. We train GraphSAGE models for 10 epochs with a batch size of 256 and report the evaluation accuracy from the epoch with the best validation accuracy. We do not use mini-batches with GCN [18], SGC [38], and GIN [39]; these models are trained for 512 epochs, and the evaluation accuracy from the epoch associated with the best validation accuracy is reported.