Heterogeneous Line Graph Transformer for Math Word Problems

Zijian Hu Southeast University Nanjing, China zijian@seu.edu.cn

ABSTRACT

This paper describes the design and implementation of a new machine learning model for online learning systems. We aim at improving the intelligent level of the systems by enabling an automated math word problem solver which can support a wide range of functions such as homework correction, difficulty estimation, and priority recommendation. We originally planned to employ existing models but realized that they processed a math word problem as a sequence or a homogeneous graph of tokens. Relationships between the multiple types of tokens such as entity, unit, rate, and number were ignored. We decided to design and implement a novel model to use such relational data to bridge the information gap between human-readable language and machine-understandable logical form. We propose a heterogeneous line graph transformer (HLGT) model that constructs a heterogeneous line graph via semantic role labeling on math word problems and then perform node representation learning aware of edge types. We add numerical comparison as an auxiliary task to improve model training for real-world use. Experimental results show that the proposed model achieves a better performance than existing models and suggest that it is still far below human performance. Information utilization and knowledge discovery is continuously needed to improve the online learning systems.

1 INTRODUCTION

Online learning systems have shown rapid growth in recent years, such as coursera.org, KhanAcademy.org and study.163.com. Statistics from Coursera indicate that over 77 million users are currently learning on the platform. With this trend comes an increasing demand for the intelligence level of online education systems [1, 24, 27]. Thousands of learning functions have been developed on these systems to satisfy personalized needs.

Building automated math word problem (MWP) solver provides a significant test for the intellectual abilities of these applications [16]. On one hand, it evaluates whether the problem representations in online learning systems could understand and work with numbers [10, 23, 42]. On the other hand, it brings new possibilities for downstream applications, e.g., answering new problems that were not seen in the database [28]. However, the performance of the current MWP solver is far from providing sufficient support for different question-based applications. That is mainly because the learned representations of educational questions is not informative enough [32, 44]. It is appealing to provide a MWP representation enhancement module to improve the performance of the systems.

As a fundamental issue to test the intelligence of online education systems, automated MWP solver has attracted lots of research Meng Jiang University of Notre Dame Notre Dame, Indiana, USA mjiang2@nd.edu

| Problem: When a batch of goods is transported, the ratio between root |
|---|
| the transported goods and the rest is 3:7. If another 30 tons are extent patient transported, the remaining goods only account for (2/5) of the |
| original goods. How many tons of this batch of goods? |
| SRL Graph: ARGM Transported goods transported Arg0 Arg1 rest Arg1 ratio 3:7 Connection 30 |
| Equation: x=30/[7/(3+7)-(2/5)] |

Figure 1: A math word problem (MWP) example with its semantic role labeling (SRL) graph: Given the question, we aim at producing the equation and answer automatically.

interest. At the initial stage, statistical machine learning and semantic parsing methods were mainstream solutions [13, 18, 20, 30, 33], with the objective of mapping the sentences of problem statements into structured logic representations so as to facilitate quantitative reasoning. Recently, with the availability of large-scale training data, people attempted to exploit the expressive power of deep learning models. The deep learning models achieved better performance than previous methods because it avoided manually-crafted features and leverage the advantage of end-to-end mechanism [7, 15, 38, 39].

Because mathematical expressions can be represented as binary trees, researchers have proposed seq2tree architecture that showed superior performance [41]. To enrich the question representations, Graph2Tree architecture was developed to build direct connections between numerals and entities in questions [32, 44]. However, existing models mainly focus on the inference ability while the problem is often simply encoded as a sequence of words by one single vector. There is insufficient information available for decoding because the logical information hidden behind the structure among words is usually ignored. Take the structural relations between "ratio", "transported goods", "rest", "is" and "3:7" in Figure 1 as example. According to the rule of semantic role labeling (SRL), this clause has "is", "ratio", and "3:7" as its root, agent, and patient nodes, respectively [35]. In addition, "transported goods" and "rest" stand for the extent. Based on the semantic role labels, the model is expected to learn that "3:7" is a "ratio". Then, the model would be able to realize that the "ratio" describes the relationship between "transported goods" and "rest". Besides, learning the direct relations between numbers is important, because they will decide the order of decoding. For example, the model should prefer 7/(3+7)-(2/5) more than (2/5)-7/(3+7).

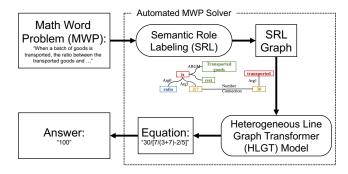


Figure 2: Data forms and modules in the automated math word problem (MWP) solver system: The modules include a semantic role labeling (SRL) tool and the proposed heterogeneous line graph transformer (HLGT) model to produce equations from SRL graphs. An example of a MWP and SRL graph was given in Figure 1.

After we tested with the existing solutions, we realized that unfortunately they were not able to achieve the desired performance due to the following issues. First, different types of connections in the input SRL graph were treated in the same manner. As a result, each node attended to neighborhoods equally [4], thus significant and unimportant relationships gave equivalent effects on the node representations. Second, node types and edge types were not considered in the model. The type information could provide useful prior knowledge for the model to learn to understand the complex relationships [5]. For example, in Figure 1, the number "'30" is an integer representing the quantity of goods while "2/5" is a fraction indicating the proportion. Third, the connections across SRL subgraphs were ignored. For example, to understand the relationships between numbers, the meaning of each numerical token depends on other numerical tokens and provide supplementary details. e.g., "2/5" represents the proportion of the "remaining goods" to the "original goods" and "30" is the transported part. The implicit meta relation between "2/5" and "30" should be captured: "original goods" \rightarrow "3:7" \rightarrow "30 tons" \rightarrow "2/5".

To address these issues, we propose a heterogeneous line graph transformer (HLGT) model to incorporate the structural information. First, we construct a heterogeneous graph according to the definition of semantic role labeling [35]. Different types of nodes and edges are extracted from the input objects, whose embedding vectors are used to capture the structural meaning. Given this graph, each node could gather structural dependency from neighborhoods and discover implicit relations automatically. Then, to have different considerations for different types of connections, we divide original graph into node-centered and edge-centered graphs, called Line Graph [6], which explicitly considers the subgraph connections. Over the Line Graph, edge features can be updated like node features to preserve the context of meta relations. In the proposed model, we introduce a heterogeneous mechanism to incorporate the type information. It helps create and maintain the specific representation spaces for problems. In addition, we employ numerical comparison as an auxiliary task to improve the generality of the encoder which help identify the interactive relationship between the numbers.

We develop an automated MWP solver that integrates the HLGT model for producing equation expressions from SRL graphs. We apply and evaluate the MWP solver on a few real-world datasets such as Math23K [38], MAWPS [19], and APE210K [45]. Experimental results demonstrate that HLGT achieves remarkable performance. Our major contributions are summarized as follows:

- We transform the math word problems (MWPs) into heterogeneous line graph. Dual graph encourages question representation models to discover the implicit meta relationships between word tokens automatically.
- We propose a novel model (HLGT) to enrich question representations. Type-specific parameters and edge dynamic embeddings are adopted to guide message aggregation from neighborhoods and capture the structure information.
- We develop an automated MWP solver based on the HLGT model, and we conducted experiments to demonstrate the effectiveness of our model. Results show that the HLGT model achieves better performance than existing solutions.

2 PRELIMINARIES

In this section, we present the formal problem definition and introduce some basic knowledge of heterogeneous line graph.

Given a math word problem with a sequence of *n* words $X = (x_1, x_2, x_3, ..., x_n)$, the goal is to generate a equivalent expression tree $Y = (y_1, y_2, y_3, ..., y_m)$. It consists of a set of variables $y_m \in \{o_1, o_2, o_3, ..., o_i\} \cup \{c_1, c_2, c_3, ..., c_j\} \cup \{q_1, q_2, q_3, ..., q_k\}$, where *o*, *c* and *q* stand for operators (e.g., +, -, × and /), frequently used constants (e.g., 1, 100, 3.14, etc.) and the Numerical tokens existed in problem statements, respectively. Follow the settings in [41], all the numerical tokens existed in problem *X* are mapped to a special token "NUM" for we do not care the exact value of these tokens.

Definition 2.1 (Heterogeneous Graph). A heterogeneous graph [36] is defined as a directed graph $G = \{\mathcal{V}, \mathcal{E}, \mathcal{A}, \mathcal{R}\}$ with various types of nodes and edges, where \mathcal{V} is a complete set of all nodes, \mathcal{E} is a complete set of all edges. And each node $v \in \mathcal{V}$ and each edge $e \in \mathcal{E}$ are associated with their type mapping functions $\tau(v) : V \to \mathcal{A}$ and $\phi(e) : E \to \mathcal{R}$, respectively.

Definition 2.2 (Meta Relation). For an edge e = (s, t) linked from source node *s* to target node *t*, its meta relation is denoted as $\langle \tau(s), \phi(e), \tau(t) \rangle$. It describes a implicit relation from source node to target node. In this work, we defined 7 node types (i.e., entity, root, unit, rate, fraction, percentage, and other numbers.) and 7 edge types (see Table 1 for details) according to the rule of semantic role labeling [35] and numerical comparison results. In Table 1, *e*, *r*, *u*, *q* refers to entity, root, rate or unit, and numerical tokens in problem statements, respectively. *BAE* and *LES* are used to connect two number tokens, and representing \geq and < relation respectively. *DT* is set for two numbers with different type.

Definition 2.3 (Line Graph). Given an undirected graph $G_n = (V; E)$, its line graph $G_e = (V_L; E_L)$ encodes the directed edge adjacency structure of G_n . If G_n is a node-centered graph, then the line graph G_e could be viewed as edge-centered graph. For example, for edge $E(i \rightarrow j)$ and $E(j \rightarrow k)$ in graph G_n , they also act as two nodes $V_L(i, j)$ and $V_L(j, k)$ in line graph, and there is a directed edge $E_L(i, j \rightarrow j, k)$ between them. The vertices of G_e consist of

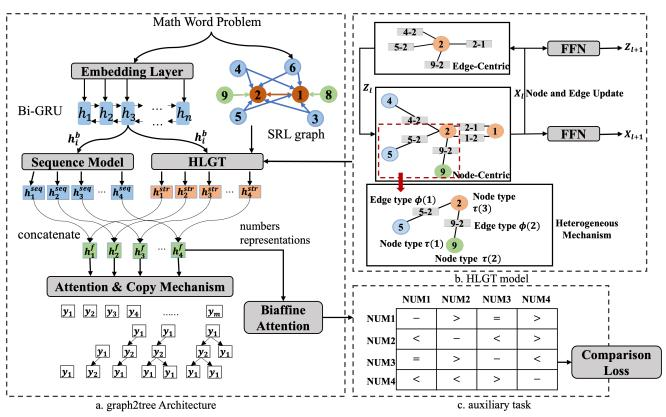


Figure 3: The overall model architecture. Our model has multi-encoders and a tree-based decoder (a). To explicitly incorporate both sequential and structural information, we employ sequence and graph-structure encoders (b). The structure encoder takes the initial representation, heterogeneous SRL graph, and its line graph as inputs to update contextualized representations of nodes and edges. In this process, type and graph structure information are encoded into h_i^{str} . Simultaneously, the sequence encoder creates the sequential representation h_i^{seq} . We train a biaffine attention module on an auxiliary task (c) to compare numerical values with a comparison loss.

the ordered edges in *E* (i.e., $V_L = \{(i \rightarrow j) : (i, j) \in E\}$), which indicates that $|V_L| = 2|E|$. The edge set E_L of G_e is given by the non-backtracking matrix $B \in \mathbb{R}^{2|E| \times 2|E|}$, which is defined as:

$$B_{(i \to j),(i' \to j')} = \begin{cases} 1, & if j = i' and j'! = i, \\ 0, & otherwise. \end{cases}$$
(1)

This matrix [6] enables the directed propagation of information on the line graph.

3 PROPOSED MODEL

The proposed method is illustrated in Figure 3. It is inherited from the seq2tree structure and consists of multi-encoders and a treebased decoder. Specifically, given a math word problem *X*, the word representation initialization module firstly generates initial representations for sequence encoder and structure encoder. Then, these two encoders work in parallel and output embedding vectors with different information. For word order information understanding, sequence encoder adopts a generalized recurrent neural model. For capturing the implicit and complex meta relations between word tokens, we design a heterogeneous line graph transformer (HLGT) module to discover the logical information and encode them into the word representation embedding vectors. In tree-based decoder, the model generates the expression tree Y according to question representations via attention and copy mechanism.

3.1 Words Representation Initialization

We use a two-layer Bidirectional Gated Recurrent Unit (BiGRU) model [8] to encode the word-level representations. Formally, the BiGRU model takes the word sequence of problem statements $X = (x_1, x_2, x_3, ..., x_n)$ as input, and produces a sequence of hidden states $H = (h_1^x, h_2^x, h_3^x, ..., h_n^x)$ as output, where h_i^x and h_i^x represent forward hidden state vector and backward hidden state vector, respectively:

$$\begin{aligned} h_i^x &= [\vec{h}_i^x; \vec{h}_i^x], \\ \vec{h}_i^x &= BiGRU(E(x_i), \vec{h}_{i-1}^x), \\ \vec{h}_i^x &= BiGRU(E(x_i), \vec{h}_{i-1}^x). \end{aligned}$$

Here, word embedding vectors $E(x_i)$ are obtained via a wording embedding layer. The representations h_i^x has contained semantics of the word itself and incorporated contextual information, which serves as the basis of problem understanding for sequence and Table 1: Checklist of edge types used in this work. e, r, u and q represent entity-, root- and unit- or rate- and numerical nodes, respectively. All the edge-types for node pair (r, e) are symmetric.

| Node pair | Edge type | Description |
|-------------------------|-----------|--|
| (| ARG-0 | From <i>root</i> to the <i>agent</i> |
| (r, e) | ARG-1 | From <i>root</i> to the <i>patient</i> |
| | ARG-M | From root to the auxiliary roles |
| (<i>e</i> , <i>e</i>) | MOD | Relationship between the <i>entities</i> |
| (<i>u</i> , <i>q</i>) | MOD | The <i>rate</i> or <i>unit</i> to the related entity |
| (<i>q</i> , <i>q</i>) | BAE | Better and equal |
| | LES | Less |
| | DT | Different types |

structure encoders:

$$h_i^b = \overrightarrow{h_i^x} + \overleftarrow{h_i^x}.$$
 (3)

3.2 Heterogeneous Graph Construction

We refer all number tokens X_q , nouns X_n , units/rates X_u and predicate verbs(root) X_r as possible nodes of node-centered graph. Next, we define a SRL graph as a subset of nodes in the problem. Specifically, we firstly use string matching to extract all Numbers as numerical nodes. Then, we retrieve all phrases and their labeled semantic roles through natural language processing toolkit [3, 12]. Among the phrases, the token labeled as *root* is regarded as root-node. Next, we identify all the nouns in extracted phrase as entity nodes based on the Part-of-Speech Tagging (PoS) result. At last, if a number token is immediately followed by a unit or rate word, this word will be recognized as a unit or rate-node.

We construct 7 kinds of edges to provide different connections between nodes. Formally, the edges \mathcal{E} label the relationship between the nodes, which correspond to the following four situations.

- *Edge between root and entity:* A directed edge exists between root-node and entity-node in the same SRL section, which is defined according to the annotations of SRL.
- *Edge from entity to entity:* For non-root phrases with more than one node, we select one of the them as the contact node and link it to the root node. If there is a numerical node in the phrase, then this node will be the contact node, otherwise the last occurring entity node will be selected. This edge is defined to connect non-contact and contact nodes in the same role phrase.
- *Edge from unit/rate to number*: For each number and its related unit or rate, a directed edge *MOD* is added. Because the unit- or rate-node may contain specific algebraic calculation information (such as * 10 are needed for the conversion of centimeters to decimeters).
- *Edge from number to number:* For node pairs with the same type, an edge containing quantity comparison information would be added (i.e., better and equal *BAE*, less *LES*). For different types of numbers, it is meaningless to compare them, so we use different type *DT* edge to connect them. The edges in this situation cluster the same type numbers together and conduct numerical comparison. This edge also serves the function of connecting subgraphs.

3.3 Heterogeneous Line Graph Transformer

Here, we present the details of HLGT module, which combines the advantages of line graph [6] and heterogeneous multi-head attention mechanism [14]. Based on the heterogeneous graph G, HLGT enriches question representations, which collects the meta relation information through multiple iterations of message passing between neighborhoods. For instance in Figure 1, the goal is to calculate how many tons of this batch of goods. The HLGT model is expected to discover the meta path between 30 and *origin good* through aggregating information from neighbors.

Origin Graph. Given the node-centered graph G_n , the output representation h_i^l of the l-th iteration is computed by equation 4.

$$\begin{split} \tilde{a_{ij}} &= (h_i W_q^{\tau(x_i)})(h_j W_k^{\tau(x_j)}) \odot \psi(z_{ji}), \\ a_{ij} &= softmax (\tilde{a_{ij}}/\sqrt{d/M}), \\ \tilde{h_i} &= ||_{m=1}^M \sum_{v_j \in \mathcal{N}_i^m} a_{ij}^m (h_j W_v^{\tau(x_j)} \odot \varphi(z_{ji})), \\ h_i^{l+1} &= LayerNorm (\delta^{\tau(x_i)} h_i + (1 - \delta^{\tau(x_i)}) \tilde{h_i} U_o^{\tau(x_i)}), \end{split}$$
(4)

where || represents vector concatenation, matrices $W_q^{\tau(x_i)}, W_k^{\tau(x_j)}, W_v^{\tau(x_j)} \in \mathbb{R}^{d \times d/M}, \psi, \varphi$ and $U_o^{\tau(x_i)} \in \mathbb{R}^{d \times d}$ are trainable parameters, M is the number of heads and *LayerNorm*() denotes a normalization layer.

Firstly, $\tau(x_i)$ -type source node representation and $\tau(x_i)$ -type target node representation are projected into type-specific Key vector $W_k^{\tau(x_i)}$ and Query vector $W_q^{\tau(x_i)}$, respectively. Then, We use heterogeneous mutual attention mechanism to calculate multi-head attention a_{ii} . To maximize parameter sharing while discovering the meta relations between different node pairs, we use ψ vectors to project edge-features z_{ii} , and then multiply the result with source and target node projection. Next, in message passing part, we also incorporate the dynamic edge features to alleviate the distribution features of implicit meta relations. We replace all edge-type parameters matrix and use dynamic edge representation calculated by the edge-centered module. This way is more flexible than the fixed size parameter matrix to capture the relationship between numbers or between numbers and entities. At last, the node representation needs to be updated over the heterogeneous multi-head attention and type-specific passing message. A type coefficient $\delta^{\tau(x_i)}$ is adopted to decide how much information is retained from the original representation and how much information aggregated from neighbor nodes. Besides, the passing message h_i is mapped to type-specific message output vector $U_0^{\tau(x_i)}$, so that to get the different type distribution.

Line Graph. Given edge-centered graph G_e , the updated node representation z_{l+1} could be calculated with multi-head attention mechanism:

$$z_{i}^{0} = E_{e}(edge_{i}),$$

$$b_{ij} = \frac{exp(LeakeyReLU([S(z_{i})||S(z_{j})||\rho(h_{ji})]))}{\sum_{k \in \mathcal{N}_{i}} exp(LeakeyReLU([S(z_{i})||S(z_{k})||\rho(h_{ki})]))},$$

$$z_{i} = ||_{m=1}^{M} \sum_{v_{j} \in \mathcal{N}_{i}^{e}} b_{ij}^{m}(S_{v}[z_{j}||\rho(h_{ji})]),$$

$$z_{i}^{l+1} = FFN(z_{i}),$$
(5)

where we use one embedding layer E_e to obtain the initialized representation z_i^0 of node in edge-centered graph. In equation 5, $\rho(h_{ji})$ returns the feature vector of relation h_{ji} in G_e , which is retrieved from node representations h_i in G_n . $S, S_v \in \mathbb{R}^{d \times d}$ are trainable parameters, d is the dimensions of z_i . *FFN* denotes a feed forward network layer.

Considering the directed graph used in this work, we pay more attention to the updating of the target node. As a result, mixed static-dynamic embedding is adopted to provide different embedding for source and target node in line graph. if e_{ij} is a target node in G_e , z_{ij} returns the node embeddings in line graph. Otherwise, z_{ij} directly retrieves the vector from the initial edge embedding matrix E_e .

Through the whole HLGT model, we could use node type $\tau(s)$ to parameterize the linear vector matrix separately. Type-specific parameters help the model to learn implicit relationship between numbers and other nodes. At the same time, over line graph concept, the static edge features are transformed into dynamic features which keep the independence of edges in different graph structure. Compared with existing models, HLGT's dynamic embedding can better leverage the heterogeneous graph structure to enrich question representations. On one hand, nodes with few neighbors can further obtain non-local information through edge features. On the other hand, in addition to the node information, structural information is also used to infer implicit meta relations.

3.4 Tree-structured Decoder

We use Goal-driven Tree Structure (GTS) decoder [41] as our decoder module. Firstly, the final problem representations are obtained by concatenating the sequence hidden states h_i^{seq} and the structure hidden states h_i^{str} :

$$\begin{split} h_i^{seq} &= BiGRU(h_i^b, h_{i-1}^{seq}), \\ h_i^{str} &= h_i^L, \\ h_i^f &= [h_i^{seq}: h_i^{str}], \end{split} \tag{6}$$

where h_i^b is the output of word representation initialization module, h_i^L is the output of the last layer of HLGT module. Then, the tree structured decoder takes the final problem representations h_i^f as input and generates the target expression from top to bottom. Specifically, decoder will predict whether the current token should be decomposed further according to the context vector and goal vector (see [41] for more details). If the predicted token is a number in problem statements or constant quantity, the current goal is realized directly; otherwise (i.e., the predicted token is an operator), two new sub-goal vectors (one for left sub-goal and the other for the right) will be generated. The embedding e(y|X) For predicted token could be depicted as:

$$e(y|X) = \begin{cases} e(y|op), & if y \in V_{p,op}, \\ e(y|cons), & if y \in V_{p,cons}, \\ H_q^L, & if y \in V_{p,q}, \end{cases}$$
(7)

where if y is an operator or a constant, its embedding should be retrieved from a trainable parameter matrix directly. If y is a number in a problem statement, its embedding is copied from the final representations of problem statements. Due to the decomposition process is implemented as the pre-order operation during the traversal, when predicting sub-goal token, the model will first process the left sub-goal. When it comes to the right sub-goal, the construction of its left sub-tree must have been completed. Then, the embedding of all left sub-tree nodes will be recursively encoded to the root node of the left sub-tree and used in predicting the target of the right sub-tree.

3.5 Numerical Comparison

A generalized encoder for MWP should be able to compare the value of numbers. When we consider how to calculate the difference of two numbers q_1 and q_2 , the comparative relationship between them can help decide the order they appear in the expression (e.g. $q_1 - q_2$ or $q_2 - q_1$). To introduce this inductive bias, we design an auxiliary task to compare the relationship between two numbers. We retrieve all the numerical token representation vectors h_q^f from the final question embeddings. Then, we use a biaffine [9] binary classifier to determine the comparative relationship between the number pair (q_1, q_2) .

$$Biaffine(q_1; q_2) = h_{x_{q_1}}^f U_s h_{x_{q_2}}^{f,T} + [h_{x_{q_1}}^b; h_{x_{q_2}}^b] W_s + b_s,$$

$$\rho^{com}(q_1; q_2) = \sigma(Biaffine(q_1; q_2)).$$
(8)

Then the ground truth label $y^{com}(q_1; q_2)$ is determined by the relationship between the number pair (e.g., >= is 1 and < is 0). And the training object can be formulated as

$$\mathcal{L}^{com} = 1/K^2 \sum_{i=1}^{K} \sum_{j=1}^{K} p^{com}(q_i; q_j),$$
(9)

where K is the number of numerical tokens in problem.

3.6 Training Method

1

Given a batch of question statements *X* and its corresponding ground truth mathematical expression Y^g , the training object \mathcal{L}^q could be formulated as the sum of negative log-likeihoods of probabilities for predicting expression Y^p . And the final loss function \mathcal{L} is the weighted sum of \mathcal{L}^q and \mathcal{L}^{com} :

$$Pr(Y^{p}|Y^{g}, X) = \prod_{t=1}^{m} Pr(y_{t}|Y^{g}_{t-1}, G, X),$$

$$\mathcal{L}^{q} = \sum_{(X,Y) \in \mathcal{D}} -\log Pr(Y^{p}|Y^{g}, X),$$

$$\mathcal{L} = \mathcal{L}^{q} + \beta^{com} \mathcal{L}^{com},$$
(10)

where y_t is the t-th token predicted by the model and *G* represents the graph input.

4 EXPERIMENTS

In this section, we evaluate the proposed model in different settings. Ablation study and analysis are also conducted to demonstrate the effectiveness of its components.

4.1 Experimental Settings

Datasets. Math23K [39] is a Chinese dataset that contains 23,162 elementary school level MWPs and corresponding equation expressions and answers. MAWPS [19] is an English dataset with 2,373 math word problems. APE210k [45] is a large-scale dataset with 200,488 training data, 5000 test data and 5,000 valid data. We preprocessed APE210k to ensure that its mathematical expression can be executed, and the execution result is consistent with the answer. After processing, 162,081 training data, 4,046 test data and 4,057 valid data were kept.

Baseline methods. We compared our method with various baselines and state-of-the-art model: **T-RNN** [38] uses equation normalization method to normalize the duplicated equations and applies seq2seq structure to generate equation expression. **GROUP-ATTENTION** [22] designs a multi-head attention module with different meanings referring to the transformer mechanism. **GTS** [41] decomposes the problem into a binary tree composed of subgoals. **Graph2Tree** [44] adopts single layer of graph encoder to enrich the number features. **MEMD** [32] proposes a model with multi-encoders and multi-decoders, and designs a new graph form for math word problem. **FECA** [45] enhances seq2seq model with external features and copy mechanism. **NUMS2T** [40] treats all numbers with explicit numerical values and adds external knowledge into encoder model.

Implementation. We utilize PyTorch [26] to implement our method. Specifically, question is first tokenized by *Hanlp* [12] for English datasets and *LTP* [3] for Chinese datasets. For the input representation, We initialize the word embedding with the pretrained 300-dimension word vectors. The number of heads M in HLGT is set to 4, and the number of HLGT layer is 2. The hidden size is 512 and the batch size is 64. For optimizer, we use Adam [17] optimizer to minimize loss and set the beginning learning rate as 1e-3. In the training process, the learning rate is halved every 20 epochs for Math23K and 10 for APE210K/MAWPS. The numerical comparison loss coefficient β^{com} is set to 0.1. Models are trained in 80 epochs for Math23K, 50 epochs for APE210K, and 30 epochs for MAWPS. During testing, the beam size is set as 5.

4.2 Main Results

The main results are provided in Table 2. Our method achieves excellent expression accuracy of 79.0% for Math23K, 84.8% for MAWPS and 69.8% for APE210K.

From the experimental results: 1) Performance of the models that further process natural language (i.e., Transforming natural language into graph (Graph2Tree, MEMD, ours), introducing external knowledge and dealing numerical token with explicit Values (NUMS2T)) is better compared with the models that simply treat natural language (FECA, GTS) as sequence. This indicates that there is indeed a gap between natural language and machine-readable forms. 2) In addition, Graph2Tree outperforms GTS model, which

Table 2: Answer accuracy on three test datasets.

| | Math23K | MAWPS | APE210K |
|-------------|---------|-------|---------|
| T-RNN[38] | 66.9 | 66.8 | - |
| GATT [22] | 66.9 | 76.1 | - |
| GTS [41] | 75.6 | 82.6 | 67.7 |
| G2Tree [44] | 77.4 | 83.7 | 68.2 |
| MEMD [32] | 78.4 | - | - |
| FECA [45] | 77.5 | - | 70.2 |
| NUMS2T [40] | 78.1 | 83.8 | 70.5 |
| HLGT (ours) | 79.0 | 84.8 | 69.8 |

 Table 3: Comparison among graph construction methods

 (NC: Numerical Comparison).

| | Math23K | MAWPS |
|-------------------------|---------|-------|
| Parse graph + NC [32] | 76.5 | 82.9 |
| Quantity cell + NC [44] | 77.4 | 83.7 |
| SRL + NC + line graph | 79.0 | 84.8 |

proves that graph inputs promote the model to learn implicit structure information and improve the model accuracy. 3) Compared with NUMS2T, Our model still shows advantages on Math23K and MAWPS datasets. NUMS2T uses the external knowledge base to extract nodes and edges from problem statements and construct a input graph. However, our model learns hidden meta relationships from SRL graphs automatically. This illustrates that HLGT model could learn meta relations between words without external knowledge.

Although APE210k is the largest dataset, they contains either some unlabeled problems or unexecutable equation expressions. It requires to clean the dataset before training. Due to different processing methods, FECA, NUMS2T and HLGT retain valid set with different number of items.

4.3 Ablation Study

In this section, we investigate the contribution and effectiveness of each components.

Effect of Graph Construction Method. We firstly tested the proposed model on three different heterogeneous graphs:

- Parse Graph + Numerical Comparison Graph [32]: If a word pair has dependency connection, there is an undirected edge between these two words. In addition, for two number tokens q_i, q_j , there are two directed edges that represent the quantity comparison relationship in both direction.
- Quantity Cell Graph + Quantity Comparison Graph [44]: This construction uses pre-processing tools to extract verbs, nouns, adjectives and units related to the numbers. Undirected edges are added to the extracted words and the corresponding numerals. Quantity comparison graph is similar to numerical comparison graph, where only a single directed edge stands for the > relationship are retained.

As shown in Table 3, the expression accuracy of the heterogeneous line graph is obviously better than the other two graph construction methods. It may be caused by the following reasons: a) The first construction method lacks the direct connection between Heterogeneous Line Graph Transformer for Math Word Problems

Table 4: Effectiveness of different model components.

| | Math23K | MAWPS |
|-------------------------|---------|-------|
| HLGT w/o node type | 78.2 | 83.4 |
| HLGT w/o line graph | 77.8 | 83.2 |
| HLGT w/o auxiliary task | 78.5 | 84.0 |
| RGAT[37] | 77.0 | 82.9 |
| HGT[14] | 77.4 | 82.7 |
| HLGT | 79.0 | 84.8 |

numeral and other word tokens, so the model can not learn the implicit meta relationships between them. b) The second graph construction method only connects numerals with their related words, which leads to the lack of the global context for number representation.

Effect of Different Components. We verified the overall performance improvement brought by each module. Here, "HLGT w/o node type" means that the node type matrix were removed from the model. "HLGT w/o line graph" means that we delete line graph edge updating module. "HLGT w/o auxiliary task" means that the final loss function excludes Numerical comparison loss. In addition, we compare HLGT with other graph neural network modules that are good at dealing with the relationship between nodes: 1) *Relational-aware schema graph attention network (RGAT)* [37] adds edge feature to the formula as an additional term when calculating self-attention; 2) *Heterogeneous Graph Transformer (HGT)* [14] designs node- and edge-type dependent parameters for model graph heterogeneity.

From Table 4, we could found that: 1) if node-type or line graph are removed, the performance decreases. This consolidates our two motivations that by exploiting the structure of problems and subgraph connections, the model can capturing implicit meta relationships between tokens. 2) Without auxiliary task, the expression accuracy are reduced to 78.5% and 84.0% for Math23K and MAWPS datasets respectively, which may be caused by the lack of the ability to compare the numerals. 3) The performance of HGT and RGAT is relatively weak without dynamic edge features captured by line graph module. This verifies that the line graph is helpful for the model to learn the implicit meta relationships. 4) The model with node-type (HLGT, HGT) information performs better than that without node-type (RGAT). It consolidates that node type can be used as a prior knowledge to help the model distinguish different types of nodes.

Effect of Problem Complexity. Table 5 shows how well HLGT model performs with the increasing question complexity as compared to best-performing NUMS2T. Follow the experiment in [40], we choose the number of numerals to distinguish questions difficulty. The result demonstrates that our proposed HLGT outperforms the baseline at all levels of difficulty. This is because HLGT could learn the meta relations in problems automatically, which could better understand the structure information between word tokens. In addition, HLGT brings more enhancements in complex cases. This may be due to the subgraph connectivity in HLGT model, which provides supplementary information for the inference.

| Table 5: Model performance on different difficulty of prob- |
|---|
| lems. Num.: numbers of numerical tokens in the problem. |

| Math23K | | | | |
|---------|-------------|--------|----------------|--|
| Num. | Proportion. | NUMS2T | HLGT | |
| <=1 | 2.8% | 83.0% | 84.5% (+1.5%) | |
| 2 | 36.2% | 85.1% | 85.3% (+0.2%) | |
| 3 | 45.3% | 78.4% | 79.2% (+1.8%) | |
| 4 | 12.3% | 60.6% | 67.0% (+6.4%) | |
| 5 | 2.0% | 54.9% | 55.3% (+0.4%) | |
| 6 | 0.7% | 46.7% | 56.2% (+9.5%) | |
| >=7 | 0.8% | 37.5% | 52.6% (+15.1%) | |

Dad saved education savings last year and received $3116.1 \neq$ of principal and interest when it expired this year. The bank clerk told him that the annual interest rate of education savings was 3.87%. Do you know how much was saved in the bank? Level: Easy

- ✓ HLGT: 3116.1 / (1+3.87%)
- X HGT: 3116.1 / (1*3.87%)

For a piece of wood, the full length (3/8) is used for the first time, 2.2 m is used for the second time, and the full length (5/6) is shared for the second time. How many meters are used for the first time? Level: Medium

- \checkmark HLGT: 2.2 / ((5/6) (3/8)) * (3/8)
- X HGT: 2.2 / ((5/6) + (3/8)) * (5/6)

When worker builds a road, the length ratio between repaired and unrepaired is 5: 10. if another 390 meter is built, the length ratio between repaired and unrepaired is 2: 3. how long is the road? Level: Hard \checkmark HLGT: 390 / [(2 / (2 + 3) - 5 / (5 + 10))] X HGT: 390 / [(5 / (5 + 10) - 2 / (2 + 3))]

Figure 4: Case study: Three examples of generated expression by HGT[14] and the proposed HLGT model.

4.4 Case Study

To further evaluate the HLGT's advantage of capturing the meta relations between numbers, we conduct a case study on three samples. And we select HGT model as our control system without line graph. From Figure 4, we found that HLGT performs better than baseline system, especially on examples with multi-type of numbers and complex meta path. In case 1, 3116.1 is the sum of principal and interest after one year, so the operator between 1 and 3.87% should be +. However, HGT fails to capture the meta-relations between 3116.1 and 3.87%. For the second case, HLGT could discover that 2.2 is the reason for the difference between (5/6) and (3/8) from meta path <2.2, second time, (5/6)> and <first time, (3/8)>. However, HGT cannot find the relationship between (5/6) and (3/8) which leads to the error. For last case, this MWP requires models to learn that the numbers in the question has similar context. So the key point is to learn that 2:3 is the ratio after another 390 meter was repaired, while 5:10 is the ratio before the repair.

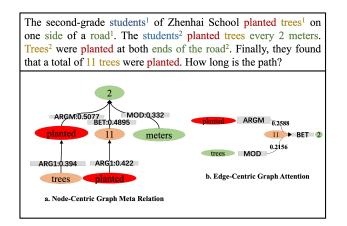


Figure 5: Visualization of meta-relation attention that is trained on node-centric and edge-centric graphs.

4.5 Visualize Graph Attention

To prove that the HLGT model can learn the implicit meta relationship between different nodes automatically, we pick the neighbors that have the largest attention value and plot the meta relation attention in Figure 5. In this example, we choose number 2 as the target. Among all meta relations, <trees, *ARG1*, planted, *ARGM*, 2>, <planted, *ARG1*, 11, *BET*, 2> are the two most important meta relation tracks. At the same time, edge *BET* aggregates information from neighbor edges in different proportions in line graph module. This proves that HLGT model can automatically learn the metarelationship between neighbor nodes and then decide how much information should be aggregated from others.

5 RELATED WORK

5.1 Math Word Problem

MWP solutions could be categorized into three stages. In the first pioneering stage, The idea of rule-based matching is adopted [25, 34], in which manually-crafted rules plays an important role in the whole system. As a result, these solvers rely heavily on the predefinition of mathematical expressions template. In the second stage, semantic parsing [11, 18, 21, 29, 33] attracted a lot of research interest. This method focuses on feature engineering, that is, in addition to the original input, the problem statements are transformed into structured input to help the model perform better. Recently, with the increase of training items number, the deep learning method has achieved absolute advantages in Math Word Problem [39]. Since the mathematical expression can be transformed into a symmetric binary tree, The idea of tree-based approaches was proved better performance among deep learning based methods. Seq2SeqET [38] use seq2seq model to directly generate the equivalent expression tree. In addition, equality normalization is adopted to shrink the template space. T-RNN [38] has similar ideas with Seq2SeqET while further improves the method of equality normalization. GTS [41] replaces the sequence decoding model with goal driven decoding, which decomposes the problem into a binary tree composed of sub-goals.

In recent years, the advantages of graph neural network in processing graph structure data gradually appear. And it guides another branch line of MWP: the combination of semantic parsing and seq2seq method. This kind of method usually extracts the key information from problems to form a new graph, and add a graph neural network module on the encoding side. Graph2Tree [44] designs a quantity-centered graph for problem statements and adopts a single layer of graph encoder. MEMD [32] proposes a model with multi-encoders and multi-decoders, and designs a different graph form with Graph2Tree. NUMS2T [40] treats all numbers with explicit numerical values and adds external knowledge graph into encoder model.

5.2 Heterogeneous Graph Neural Networks

To mine relationship between nodes in a heterogeneous graph with multiple types of edges and nodes [36], models should have the ability to handle node- and edge-type information. To maintain nodetype spaces, [43] integrates the node-type into the encoder. RGCN [31] and RGAT [37] design edge-type specific linear projection for attention mechanism. HGT [14] fully utilizes the heterogeneity of graphs with node- and edge-type specific parameters matrix. Graph structure is another key point for heterogeneous graph. To address static edge embedding for different graph structure, GTN [2] use sequence model to generate different edge embeddings in different graph structure. Line Graph was adopted in [46] to effectively explore the edge relations in different graph structure.

6 CONCLUSIONS

In this paper, we designed a heterogeneous line graph transformer model to enrich the question representation for automated math word problem solver. To narrow the gap between the problem statements and the machine understandable form, we constructed a heterogeneous graph, over which model could learn meta-relations more directly than unprocessed natural language. We used line graph to discover the implicit meta relations paths between tokens. To help the model distinguish the features contained in different types of nodes, node type-specific linear projection was used in attention calculation. Comprehensive experiments on MWP datasets and showed that the proposed HLGT model captured meta relations in problem statements and achieves good performance.

REFERENCES

- Ashton Anderson, Daniel P. Huttenlocher, Jon M. Kleinberg, and Jure Leskovec. 2014. Engaging with massive online courses. In 23rd International World Wide Web Conference, WWW '14. 687–698.
- [2] Deng Cai and Wai Lam. 2020. Graph Transformer for Graph-to-Sequence Learning. In The Thirty-Fourth AAAI Conference on Artificial Intelligence, AAAI 2020. 7464–7471.
- [3] Wanxiang Che, Yunlong Feng, Libo Qin, and Ting Liu. 2020. N-LTP: A Opensource Neural Chinese Language Technology Platform with Pretrained Models. arXiv preprint arXiv:2009.11616 (2020).
- [4] Deli Chen, Yankai Lin, Wei Li, Peng Li, Jie Zhou, and Xu Sun. 2020. Measuring and Relieving the Over-Smoothing Problem for Graph Neural Networks from the Topological View. In The Thirty-Fourth AAAI Conference on Artificial Intelligence, AAAI 2020. 3438–3445.
- [5] Kunlong Chen, Weidi Xu, Xingyi Cheng, Zou Xiaochuan, Yuyu Zhang, Le Song, Taifeng Wang, Yuan Qi, and Wei Chu. 2020. Question Directed Graph Attention Network for Numerical Reasoning over Text. In Proceedings of the 2020 Conference on Empirical Methods in Natural Language Processing, EMNLP 2020. 6759–6768.
- [6] Zhengdao Chen, Lisha Li, and Joan Bruna. 2019. Supervised Community Detection with Line Graph Neural Networks. In 7th International Conference on

Heterogeneous Line Graph Transformer for Math Word Problems

Learning Representations, ICLR 2019.

- [7] Ting-Rui Chiang and Yun-Nung Chen. 2019. Semantically-Aligned Equation Generation for Solving and Reasoning Math Word Problems. In Proceedings of the 2019 Conference of the North American Chapter of the Association for Computational Linguistics: Human Language Technologies, NAACL-HLT 2019. 2656–2668.
- [8] Kyunghyun Cho, Bart van Merrienboer, Çaglar Gülçehre, Dzmitry Bahdanau, Fethi Bougares, Holger Schwenk, and Yoshua Bengio. 2014. Learning Phrase Representations using RNN Encoder-Decoder for Statistical Machine Translation. In Proceedings of the 2014 Conference on Empirical Methods in Natural Language Processing, EMNLP 2014. 1724–1734.
- [9] Timothy Dozat and Christopher D. Manning. 2017. Deep Biaffine Attention for Neural Dependency Parsing. In 5th International Conference on Learning Representations, ICLR 2017.
- [10] Dheeru Dua, Yizhong Wang, Pradeep Dasigi, Gabriel Stanovsky, Sameer Singh, and Matt Gardner. 2019. DROP: A Reading Comprehension Benchmark Requiring Discrete Reasoning Over Paragraphs. In Proceedings of the 2019 Conference of the North American Chapter of the Association for Computational Linguistics: Human Language Technologies. 2368–2378.
- [11] Dan Goldwasser and Dan Roth. 2014. Learning from natural instructions. Mach. Learn. 94, 2 (2014), 205–232.
- [12] Han He. 2020. HanLP: Han Language Processing. https://github.com/hankcs/ HanLP
- [13] Mohammad Javad Hosseini, Hannaneh Hajishirzi, Oren Etzioni, and Nate Kushman. 2014. Learning to Solve Arithmetic Word Problems with Verb Categorization. In Proceedings of the 2014 Conference on Empirical Methods in Natural Language Processing, EMNLP 2014. 523–533.
- [14] Ziniu Hu, Yuxiao Dong, Kuansan Wang, and Yizhou Sun. 2020. Heterogeneous Graph Transformer. In WWW '20: The Web Conference 2020. 2704–2710.
- [15] Danqing Huang, Jing Liu, Chin-Yew Lin, and Jian Yin. 2018. Neural Math Word Problem Solver with Reinforcement Learning. In Proceedings of the 27th International Conference on Computational Linguistics, COLING 2018. 213–223.
- [16] Danqing Huang, Shuming Shi, Chin-Yew Lin, and Jian Yin. 2017. Learning Fine-Grained Expressions to Solve Math Word Problems. In Proceedings of the 2017 Conference on Empirical Methods in Natural Language Processing, EMNLP 2017. 805–814.
- [17] Diederik P. Kingma and Jimmy Ba. 2015. Adam: A Method for Stochastic Optimization. In 3rd International Conference on Learning Representations, ICLR 2015.
- [18] Rik Koncel-Kedziorski, Hannaneh Hajishirzi, Ashish Sabharwal, Oren Etzioni, and Siena Dumas Ang. 2015. Parsing Algebraic Word Problems into Equations. *Trans. Assoc. Comput. Linguistics* 3 (2015), 585–597.
- [19] Rik Koncel-Kedziorski, Subhro Roy, Aida Amini, Nate Kushman, and Hannaneh Hajishirzi. 2016. MAWPS: A Math Word Problem Repository. In NAACL HLT 2016, The 2016 Conference of the North American Chapter of the Association for Computational Linguistics: Human Language Technologies. 1152–1157.
- [20] Nate Kushman, Luke Zettlemoyer, Regina Barzilay, and Yoav Artzi. 2014. Learning to Automatically Solve Algebra Word Problems. In Proceedings of the 52nd Annual Meeting of the Association for Computational Linguistics, ACL 2014. 271–281.
- [21] Tom Kwiatkowski, Eunsol Choi, Yoav Artzi, and Luke S. Zettlemoyer. 2013. Scaling Semantic Parsers with On-the-Fly Ontology Matching. In Proceedings of the 2013 Conference on Empirical Methods in Natural Language Processing, EMNLP 2013, 1545–1556.
- [22] Jierui Li, Lei Wang, Jipeng Zhang, Yan Wang, Bing Tian Dai, and Dongxiang Zhang. 2019. Modeling Intra-Relation in Math Word Problems with Different Functional Multi-Head Attentions. In Proceedings of the 57th Conference of the Association for Computational Linguistics, ACL 2019. 6162–6167.
- [23] Xin Lin, Zhenya Huang, Hongke Zhao, Enhong Chen, Qi Liu, Hao Wang, and Shijin Wang. 2021. HMS: A Hierarchical Solver with Dependency-Enhanced Understanding for Math Word Problem. In *Thirty-Fifth AAAI Conference on Artificial Intelligence, AAAI 2021.* 4232–4240.
- [24] Qi Liu, Zai Huang, Zhenya Huang, Chuanren Liu, Enhong Chen, Yu Su, and Guoping Hu. 2018. Finding Similar Exercises in Online Education Systems. In Proceedings of the 24th ACM SIGKDD International Conference on Knowledge Discovery & Data Mining, KDD 2018. 1821–1830.
- [25] Anirban Mukherjee and Utpal Garain. 2008. A review of methods for automatic understanding of natural language mathematical problems. *Artif. Intell. Rev.* 29, 2 (2008), 93–122.
- [26] Adam Paszke, Sam Gross, Francisco Massa, Adam Lerer, James Bradbury, Gregory Chanan, Trevor Killeen, Zeming Lin, Natalia Gimelshein, Luca Antiga, Alban Desmaison, Andreas Köpf, Edward Z. Yang, Zachary DeVito, Martin Raison, Alykhan Tejani, Sasank Chilamkurthy, Benoit Steiner, Lu Fang, Junjie Bai, and Soumith Chintala. 2019. PyTorch: An Imperative Style, High-Performance Deep Learning Library. In Advances in Neural Information Processing Systems 32: Annual Conference on Neural Information Processing Systems 2019, NeurIPS 2019. 8024– 8035.
- [27] Zhaopeng Qiu, Xian Wu, and Wei Fan. 2019. Question Difficulty Prediction for Multiple Choice Problems in Medical Exams. In Proceedings of the 28th ACM International Conference on Information and Knowledge Management, CIKM 2019.

139-148.

- [28] Pranav Rajpurkar, Robin Jia, and Percy Liang. 2018. Know What You Don't Know: Unanswerable Questions for SQuAD. In Proceedings of the 56th Annual Meeting of the Association for Computational Linguistics. 784–789.
- [29] Subhro Roy and Dan Roth. 2015. Solving General Arithmetic Word Problems. In Proceedings of the 2015 Conference on Empirical Methods in Natural Language Processing, EMNLP 2015. 1743–1752.
- [30] Subhro Roy and Dan Roth. 2018. Mapping to Declarative Knowledge for Word Problem Solving. Trans. Assoc. Comput. Linguistics 6 (2018), 159–172.
- [31] Michael Sejr Schlichtkrull, Thomas N. Kipf, Peter Bloem, Rianne van den Berg, Ivan Titov, and Max Welling. 2018. Modeling Relational Data with Graph Convolutional Networks. In The Semantic Web - 15th International Conference, ESWC 2018 (Lecture Notes in Computer Science, Vol. 10843). 593–607.
- [32] Yibin Shen and Cheqing Jin. 2020. Solving Math Word Problems with Multi-Encoders and Multi-Decoders. In Proceedings of the 28th International Conference on Computational Linguistics, COLING 2020. 2924–2934.
- [33] Shuming Shi, Yuehui Wang, Chin-Yew Lin, Xiaojiang Liu, and Yong Rui. 2015. Automatically Solving Number Word Problems by Semantic Parsing and Reasoning. In Proceedings of the 2015 Conference on Empirical Methods in Natural Language Processing, EMNLP 2015. 1132–1142.
- [34] James R. Slagle. 1965. Experiments with a deductive question-answering program. Commun. ACM 8, 12 (1965), 792–798.
- [35] Weiwei Sun, Zhifang Sui, Meng Wang, and Xin Wang. 2009. Chinese Semantic Role Labeling with Shallow Parsing. In Proceedings of the 2009 Conference on Empirical Methods in Natural Language Processing, EMNLP 2009. 1475–1483.
- [36] Yizhou Sun and Jiawei Han. 2012. Mining Heterogeneous Information Networks: Principles and Methodologies.
- [37] Bailin Wang, Richard Shin, Xiaodong Liu, Oleksandr Polozov, and Matthew Richardson. 2020. RAT-SQL: Relation-Aware Schema Encoding and Linking for Text-to-SQL Parsers. In Proceedings of the 58th Annual Meeting of the Association for Computational Linguistics, ACL 2020. 7567–7578.
- [38] Lei Wang, Yan Wang, Deng Cai, Dongxiang Zhang, and Xiaojiang Liu. 2018. Translating Math Word Problem to Expression Tree. In Proceedings of the 2018 Conference on Empirical Methods in Natural Language Processing, EMNLP 2018. 1064–1069.
- [39] Yan Wang, Xiaojiang Liu, and Shuming Shi. 2017. Deep Neural Solver for Math Word Problems. In Proceedings of the 2017 Conference on Empirical Methods in Natural Language Processing, EMNLP 2017. 845–854.
- [40] Qinzhuo Wu, Qi Zhang, Zhongyu Wei, and Xuanjing Huang. 2021. Math Word Problem Solving with Explicit Numerical Values. In Proceedings of the 59th Annual Meeting of the Association for Computational Linguistics and the 11th International Joint Conference on Natural Language Processing, ACL/IJCNLP 2021. 5859–5869.
- [41] Zhipeng Xie and Shichao Sun. 2019. A Goal-Driven Tree-Structured Neural Model for Math Word Problems. In Proceedings of the Twenty-Eighth International Joint Conference on Artificial Intelligence, IJCAI 2019. 5299–5305.
- [42] Adams Wei Yu, David Dohan, Minh-Thang Luong, Rui Zhao, Kai Chen, Mohammad Norouzi, and Quoc V. Le. 2018. QANet: Combining Local Convolution with Global Self-Attention for Reading Comprehension. In 6th International Conference on Learning Representations, ICLR 2018.
- [43] Chuxu Zhang, Dongjin Song, Chao Huang, Ananthram Swami, and Nitesh V. Chawla. 2019. Heterogeneous Graph Neural Network. In Proceedings of the 25th ACM SIGKDD International Conference on Knowledge Discovery & Data Mining, KDD 2019, 793–803.
- [44] Jipeng Zhang, Lei Wang, Roy Ka-Wei Lee, Yi Bin, Yan Wang, Jie Shao, and Ee-Peng Lim. 2020. Graph-to-Tree Learning for Solving Math Word Problems. In Proceedings of the 58th Annual Meeting of the Association for Computational Linguistics, ACL 2020. 3928–3937.
- [45] Wei Zhao, Mingyue Shang, Yang Liu, Liang Wang, and Jingming Liu. 2020. Ape210K: A Large-Scale and Template-Rich Dataset of Math Word Problems. *CoRR* abs/2009.11506 (2020).
- [46] Yanbin Zhao, Lu Chen, Zhi Chen, Ruisheng Cao, Su Zhu, and Kai Yu. 2020. Line Graph Enhanced AMR-to-Text Generation with Mix-Order Graph Attention Networks. In Proceedings of the 58th Annual Meeting of the Association for Computational Linguistics, ACL 2020. 732–741.