Global Hierarchical Attention for 3D Point Cloud Analysis

Dan Jia^[0000-0002-1174-7164], Alexander Hermans^[0000-0003-2127-0782], and Bastian Leibe^[0000-0003-4225-0051]

Visual Computing Institute RWTH Aachen University {jia,hermans,leibe}@vision.rwth-aachen.de

Abstract. We propose a new attention mechanism, called Global Hierarchical Attention (GHA), for 3D point cloud analysis. GHA approximates the regular global dot-product attention via a series of coarsening and interpolation operations over multiple hierarchy levels. The advantage of GHA is two-fold. First, it has linear complexity with respect to the number of points, enabling the processing of large point clouds. Second, GHA inherently possesses the inductive bias to focus on spatially close points, while retaining the global connectivity among all points. Combined with a feedforward network, GHA can be inserted into many existing network architectures. We experiment with multiple baseline networks and show that adding GHA consistently improves performance across different tasks and datasets. For the task of semantic segmentation, GHA gives a +1.7% mIoU increase to the MinkowskiEngine baseline on ScanNet. For the 3D object detection task, GHA improves the CenterPoint baseline by +0.5% mAP on the nuScenes dataset, and the 3DETR baseline by +2.1% mAP₂₅ and +1.5% mAP₅₀ on ScanNet.

1 Introduction

Recent years have witnessed a significant increase in interest for point cloud analysis [38,8,51], which is fundamental in many applications. Due to the lack of an inherent order in the point cloud representation, methods that aim to directly process a point cloud need to have permutation invariance [38]. Attention mechanisms, being a set to set operation (which is permutation invariant), are an interesting candidate for this task. Originally introduced for language tasks, attention-based transformers have recently shown great success in a range of computer vision tasks [12,3,27,4]. Several recent works have applied transformer models to 3D tasks, including classification [17], detection [34,28,32,31], and segmentation [73,35], and have obtained promising results.

There are two major challenges when applying attention to point clouds. Firstly, the required memory quickly grows out of bounds for large point clouds, due to the quadratic space complexity of the attention matrix. Secondly, the global receptive field of an attention layer allows the network to easily overfit

to distracting long range information, instead of focusing on local neighborhoods, which provide important geometric information [41,9,68]. To solve these two problems, existing point cloud methods often resort to computing attention only within a local neighborhood (*local attention*), and channel global information either through customized multi-scale architectures [73,34] or via modeling interactions between point clusters [34].

In this work we propose a novel attention mechanism, called *Global Hierarchical Attention* (GHA), which natively addresses the aforementioned two challenges. The memory consumption of GHA scales linearly with respect to the number of points, a significant reduction to the regular quadratic attention. In addition, GHA by design embodies the inductive bias that encourages the network to focus more on local neighbors, while retaining a global receptive field.

The core of GHA is a series of hierarchical levels, connected using *coarsening* and *interpolation* operations. Given an input point cloud, the coarsening operation is used to construct hierarchies with different levels of details. Within each hierarchy level, local attention is computed, and the results from all levels are collated via the interpolation operation. The output of GHA can be computed without needing to reconstruct the memory-intensive attention matrix, and it approximates the output of regular attention, while giving more emphasis to the nearby points. Our method is inspired by the recent H-Transformer-1D [76], which produces an efficient hierarchical approximation of the attention matrix for 1D (language) sequences, but due to its reliance on the existence of a 1D order, it cannot be directly applied to point clouds.

We propose two realizations of GHA, compatible with either raw or voxelized point clouds. We design an add-on module based on GHA that can be easily inserted into an existing network. We experiment with various baseline networks on both 3D object detection and segmentation tasks. Our experiments show that GHA brings a consistent improvement to a range of point cloud networks and tasks, including +1.7% mIoU on ScanNet segmentation for the MinkowskiEngine [8], +0.5% mAP on nuScenes detection for CenterPoint [66], and +2.1% mAP₂₅ and +1.5% mAP₅₀ on ScanNet detection for 3DETR.

2 Related Work

Point Cloud Analysis. Existing architectures for analyzing point clouds fall into several categories. Projection-based methods [21,24,47,49] process the point clouds by projecting them onto 2D grids and applying 2D CNNs to the obtained image. Voxel-based approaches [16,25,75,42,8] use 3D (sparse) CNNs on the voxelized point cloud. In addition, there are methods that do not rely on discretization and operate directly on point clouds, via PointNet [39], continuous convolutions [60,51,57,30], or graph neural networks [26,53,56,72,23,22,20]. Recent works [28,34,17,73,13,35,32] have attempted to adapt transformers and attention mechanisms [52] for point cloud processing, encouraged by their recent success in language and vision tasks.

Attention for Point Clouds. Several works have used attention mechanisms for point clouds. Group-free Transformer [28] is an object detection framework that uses a PointNet++ [39] backbone to generate initial bounding box proposals, and a stack of self and cross-attention layers for proposal refinement. Pointformer [34] is another detection network which builds a multi-scale backbone network via a series of customized local and global attention mechanisms. VoTr [31] proposed to replace the sparse voxel convolution in the SECOND detector [62] with local and dilated attention and obtained good detection results. These works rely on specially crafted attention mechanisms and network architectures. 3DETR [32] is the first work that uses a standard end-to-end transformer architecture for object detector [3]. In addition to detection, attention mechanisms have also been used on tasks like analyzing point cloud videos [13], registration [55], or normal estimation [17].

Two works have aimed at designing attention-based networks specifically for different point cloud tasks. Zhao *et al.* [73] proposed Point Transformer, a multi-scale U-net architecture with local attention computed among k-nearestneighbors. It was shown to perform well for shape classification on Model-Net40 [58], object part segmentation on ShapeNet [65], and semantic segmentation on S3DIS [1]. Fast Point Transformer [35] modified the Point Transformer architecture to operate on voxels for improved speed and performance.

Similar to these ([73,35]), GHA is intended as a general-purpose method that can be applied to a wide range of tasks. However, our focus lies on the attention mechanism itself, rather than the network architecture. We conduct experiments by augmenting existing well-known networks with several attention layers, and compare the performance between networks using different types of attention (*e.g.* GHA, local, or regular). Excluding architecture design enables us to draw conclusions on the attention mechanism itself from comparative experiments.

Efficient Transformers. A large body of works exists in the NLP community that aims to reduce the memory consumption of the attention mechanism (e.g. [67,7,76,54,50]). The most relevant to our work is that of Zhu and Soricut [76], which proposed a hierarchical attention mechanism to approximate the full attention matrix with linear space complexity. As they exploit the fixed order of a 1D sequence to represent the attention matrix in a matrix block hierarchy, their exact formulation does not readily generalize to higher dimensions. In this work, we extend this idea to point cloud analysis and propose the GHA mechanism that can work with both 3D point clouds and voxels.

In the vision community, most methods resort to computing attention only within local windows [27,73] to reduce the memory consumption and rely on architectural level design to channel long-range information. Compared to these methods, GHA has the advantage of having a global field of view, without imposing additional constraints on the network architecture. As such, GHA can easily be integrated into a whole range of existing networks.

4 D. Jia et al.

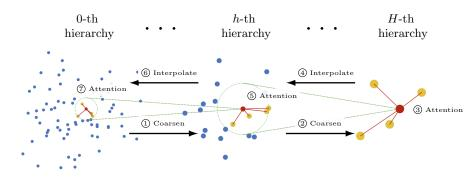


Fig. 1: The operations of **one GHA layer** (not a complete network). The operation order is shown with circled numbers. See Sec. 3.2 for a detailed explanation.

3 Global Hierarchical Attention (GHA)

3.1 Background: Dot-product Attention

Given the query, key, and value matrices $Q, K, V \in \mathbb{R}^{N \times d}$, the output $Z \in \mathbb{R}^{N \times d}$ of a regular scaled dot-product attention [52] is defined as: $Z = \operatorname{softmax}(\frac{QK^T}{\sqrt{d}})V$, where Q, K, V represents the token queries, keys, values stacked as rows of the matrices, N is the number of tokens, and d is the dimension of the embedding space. This equation can be expressed in a more compact matrix form:

 $Z = D^{-1}AV$ with $A = e^S$, $S_{ij} = \frac{Q_i K_j^T}{\sqrt{d}}$, $D = \text{diag}(A \cdot \mathbf{1}_N)$, $\mathbf{1}_N = [1, 1, \dots, 1]^T$. $S_{i,j}$ represents the unnormalized cosine similarity between the *i*-th query and the *j*-th key embedding. The normalized attention matrix $D^{-1}A$ has $O(n^2)$ space complexity, making it memory intensive for large numbers of tokens.

3.2 GHA for Point Cloud Analysis

Computing full attention on the raw point cloud is in general not feasible, due to the large number of points in a scene. We propose a global hierarchical attention mechanism, which approximates the full attention while significantly reducing the memory consumption. The core of GHA is a series of hierarchical levels, augmented with three key ingredients: the *coarsening* operation and the *interpolation* operation that connect tokens between two hierarchies, and the *neighborhood topology* that connects tokens within a single hierarchy (Fig. 1).

Specifically, starting from $\tilde{Q}^{(0)} = Q$ (and identically for K and V), the coarsening operation

$$\tilde{Q}^{(h+1)} = \text{Coarsen}(\tilde{Q}^{(h)}, \mathcal{T}^{(h)}) \tag{1}$$

recursively computes a (down-sampled) representation for each hierarchy level by averaging points via a defined neighborhood topology $\mathcal{T}^{(h)}$ (until all remaining points belong to a single neighborhood), and the interpolation operation

$$\tilde{Y}^{(h)} = \text{Interp}(\tilde{Y}^{(h+1)}) \tag{2}$$

expands the coarsened representation to the spatial resolution of the level above (here $Y^{(h)}$ represents any arbitrary embedding). With these two operation, one can first compute the coarsened $\tilde{Q}^{(h)}$, $\tilde{K}^{(h)}$, $\tilde{V}^{(h)}$ for all hierarchy levels h and approximate the attention weighted output Z via the recursion

$$\tilde{A}_{ij}^{(h)} = e^{\tilde{S}_{ij}^{(h)}} = e^{\frac{\tilde{Q}_{i}^{(h)}(\tilde{K}_{i}^{(h)})^{T}}{\sqrt{d}}} \\
\tilde{Y}_{i}^{(h)} = \sum_{j \in \mathcal{T}_{i}^{(h)}} \tilde{A}_{ij}^{(h)} \tilde{Y}_{j}^{(h)} + \text{Interp}(\tilde{Y}^{(h+1)})_{i} \\
\tilde{D}_{i}^{(h)} = \sum_{j \in \mathcal{T}_{i}^{(h)}} \tilde{A}_{ij}^{(h)} + \text{Interp}(\tilde{D}^{(h+1)})_{i} \\
Z \approx \tilde{Z} = \text{diag}(\tilde{D}^{(0)})^{-1} \tilde{Y}^{(0)}.$$
(3)

This procedure is summarized in Algorithm 1. Note that here, the attention at each level is only computed within the local neighborhood \mathcal{T} . For N points, the memory cost is proportional to $\sum_{h=0}^{H} \frac{1}{k^h} Nk = \frac{1-k^{-(H+1)}}{1-k^{-1}} Nk = \frac{k^{H+1}-1}{k^{H-1}(k-1)} N$ with $H = \log_k N$ level of hierarchies. The sum of this series approaches $\frac{k^2}{k-1}N$ with $H \to \infty$, showing the complexity of GHA is upper bounded by a linear function. This linear complexity makes it possible to process large-scale point clouds.

The procedure outlined in Eqn. 1-3 assigns higher attention weights for closer points (see supplementary for an example). Thus, GHA natively embodies the inductive bias to focus more on local neighborhoods while retaining the global connectivity. In this light, local attention as in [73,35] can be viewed as a special case of GHA which truncates all hierarchy below the initial input level.

Algorithm 1 GHA for Point Cloud Analysis

In order to apply GHA to both point-based and voxel-based methods, we propose two flavors of GHA. Taking a voxelized point cloud as input, **Voxel-GHA** uses average pooling as the coarsen operation, unpooling as the interpolation operation, and the local kernel window as the neighborhood topology \mathcal{T} . These operations can be efficiently accomplished using existing sparse convolution libraries [8,61]. **Point-GHA** operates directly on the raw point clouds instead. It uses kNN as the neighborhood topology, and conducts coarsening via farthest point sampling $\tilde{Q}^{(h+1)} = \text{Sample}_{(h)}(\frac{1}{K}\sum_{j\in\mathcal{T}_i^{(h)}}\tilde{Q}^{(h)})$, and interpolation based on nearest neighbor interpolation $\tilde{Y}^{(h)} = \text{NN}(\tilde{Y}^{(h+1)})$. Having to compute kNN neighborhoods and perform sampling means Point-GHA has some computational overhead compared to its voxel-based counterpart. In a block composed of multiple GHA layers, the sampling and kNN neighborhood computation only needs to be done once and can be shared between all layers, amortizing this overhead.

3.3 GHA Block

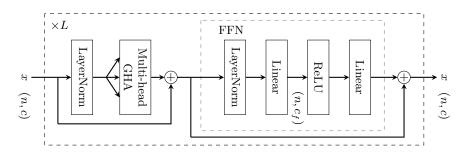


Fig. 2: In our GHA block the attention and FFN are repeated L times. n is the number of points/voxels and c/c_f are the feature dimensionalities. (Position embeddings are omitted.)

Following Vaswani *et al.* [52], we combine GHA with a feedforward network (FFN) into a GHA layer and stack a total of L layers within a GHA Block as shown in Fig. 2. The input to a block consists of n tokens with a dimensionality of c, which we keep throughout the block, apart from the dimensionality c_f that is used between the two linear layers of the FFN. We apply dropout during training, with probability 0.1 in the attention layer, and 0.3 in the FFN layers.

In order to give the network spatial information, we compute random Fourier mappings [48] $\gamma(\mathbf{p}) = [\cos(2\pi \mathbf{b}_1^T \mathbf{p}), \sin(2\pi \mathbf{b}_1^T \mathbf{p}), \cdots, \cos(2\pi \mathbf{b}_m^T \mathbf{p}), \sin(2\pi \mathbf{b}_m^T \mathbf{p})]^T$ and use them as positional embedding when computing attention $(\mathbf{p} \in \mathbb{R}^3$ and $\mathbf{b}_i \sim \mathcal{N}(0, 1)$ are sampled at initialization). Our method uses positional embeddings based on relative positions $\mathbf{y}_i = \sum_j \mathbf{q}_i^T (\mathbf{k}_j + \gamma(\mathbf{p}_i - \mathbf{p}_j)) \mathbf{v}_j$, but we also conduct ablation on using absolute positions $\mathbf{y}_i = \sum_j (\mathbf{q}_i + \gamma(\mathbf{p}_i))^T (\mathbf{k}_j + \gamma(\mathbf{p}_j)) \mathbf{v}_j$.

4 Evaluation

Our evaluation can be split into three main parts. We first evaluate Voxel-GHA for the task of 3D semantic segmentation and secondly for 3D object detection. In

	Orig	ginal	Clean [64]			
Method	$5\mathrm{cm}$	$2\mathrm{cm}$	$5\mathrm{cm}$	$2\mathrm{cm}$		
ME-UNet18	67.8	72.6	68.4	73.2		
+ local attention	69.0	73.3	69.6	73.8		
+ local attention $(L = 8)$	68.8	_	69.3	_		
+ GHA	69.6	72.8	70.2	73.4		
ME-UNet34	68.3	72.9	69.0	73.7		
+ local attention	68.6	73.6	69.0	74.6		
+ local attention ($L = 8$)	69.1	_	69.7	-		
+ GHA	70.0	73.5	70.3	74.1		

Table 1: 3D semantic segmentation performance (mIoU) on ScanNet validation set using original or cleaned labels.

both cases we extend different sparse CNN based approaches with a GHA block and evaluate how this affects their performance. In the third part we evaluate how Point-GHA can serve as a replacement for vanilla global attention in the recent 3DETR object detection approach [32].

4.1 Voxel-GHA: 3D Semantic Segmentation

Dataset. We conduct our experiment on the challenging ScanNet dataset [11]. It contains 3D reconstructions of indoor rooms collected using RGB-D scanners and points are labeled with 20 semantic classes. We follow the official training, validation, and test split (1201, 312, and 100 scans).

Setting. We use two MinkUNet [8] architectures as baselines, the smaller ME-UNet18 and the bigger ME-UNet34, and test them on two voxel sizes, 2 cm and 5 cm. Both networks are based on ResNet encoders (18 and 34 layers, respectively) and a symmetric decoder. We insert L = 6 GHA layers (c = 256, $c_f = 128$, 8 heads) to the decoder branch after the convolution block at 2× voxel stride (at 4× voxel stride for 2 cm experiments, in order to roughly match the number of voxels in the attention layer). On average, this resulted in 5-12k voxels per frame as input for the attention, a number for which computing multiple layers of full global attention is generally infeasible. We use a $3 \times 3 \times 3$ local window for the neighborhood in GHA (which we apply for all of our experiments). See supplementary for details on the training.

Main results. In Table 1 we present the mean intersection-over-union (mIoU) between the predicted and labeled masks on the ScanNet validation set (see supplementary for per-class performance). In addition to the official annotation, we also report an evaluation done using the cleaned validation labels from [64]. Compared to the CNN only baseline, GHA gives a clear improvement across all network models and voxel sizes. The performance gap is especially visible for the coarser 5 cm voxels, where GHA improves the baseline by 1.7% mIoU. At finer voxel sizes, however, we see that the improvement of GHA is small, only 0.2% mIoU, for the weaker ME-UNet18 backbone. We speculate that, at this fine scale, a smaller backbone may not be strong enough to extract rich features

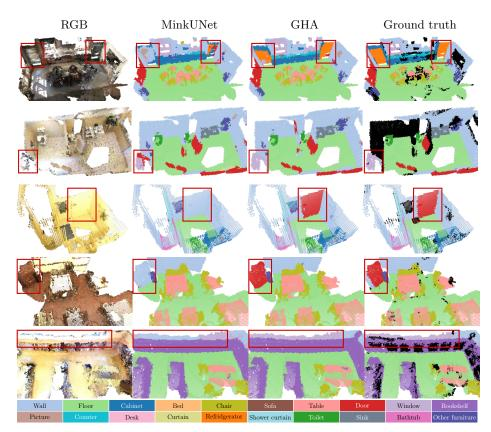


Fig. 3: Qualitative semantic segmentation results on the ScanNet validation set. Predictions with GHA show clear improvement in the marked regions, where semantic labels are ambiguous judging from local geometry and color information alone. This improvement highlights the benefit of long-range information.

that can support the global fitting of GHA. The results using cleaned validation labels are in general higher, but the trend matches that observed using original labels, suggesting that the networks do not have special behavior with respect to labeling noise.

In addition, we conduct ablation studies by replacing GHA with local attention. Since local attention consumes less memory than GHA, to have a fair comparison, we also experiment with a bigger model composed of eight layers, which surpasses memory consumption of GHA. With 5 cm voxels, using the same memory, GHA outperforms local attention by 0.8% mIoU. This shows the benefit of having a global field of view. However, with 2 cm voxels, local attention outperforms GHA. This may suggest that, depending on the resolution and the capacity of the feature extractor, limiting field of view can be beneficial to the overall performance, and prompts further architecture level investigation. Fig. 3 shows some qualitative results. The predictions of GHA are significantly better on the regions where the semantic labels are ambiguous based on local geome-

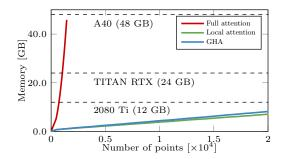


Fig. 4: Training memory measured for 6 attention layers.

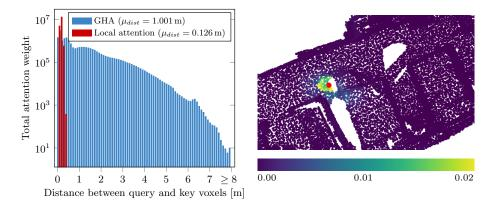


Fig. 5: Left: The distribution of attention distances for both the GHA and local attention. Local attention is incapable of attending to voxels beyond a fixed threshold, whereas GHA can and does indeed attend globally. Notice, however, the logarithmic y-axis. **Right:** The attention heatmap of a **randomly initial-ized** GHA layer (source point marked with •). Closer points tend to have higher weights. Both figures show the locality bias of GHA.

try and color information alone, showing the advantage of including non-local information for inference. Fig. 4 shows the memory consumption of one forward and backward pass for different attention types. GHA has linear space complexity, similar to that of local attention, while having a global field of view. The memory consumption of full attention is prohibitively expensive. Training the ME-18 network (5 cm) takes 34 hours for GHA and 27.5 hours for local attention, both using a single A40 GPU. For inference on ScanNet, GHA averaged 5.6 and 3.7 FPS for 5 and 2 cm voxels (local attention has 12.9 and 6.5 FPS). The inference speed can be improved with a cuda-optimized indexing implementation and in-place aggregation.

Fig. 5 (Left) shows the distribution of attention at different distances. While local attention only attends within a local neighborhood, GHA has a global receptive field, and can attend to all regions in the scene. In addition, GHA has the inductive bias to place an emphasis on nearby points, leading to the

9

Table 2: Influence of different factors on the ScanNet validation set performance.

# Lay	ers mIoU	Embedding	Relative	mIoU	Attention type	mIoU
2 4	68.3 68.6	None Learnable	×	69.0 69.3	Cosine [35]	68.8
6	70.0	Fourier	×	69.4	Vector [73]	71.2
8	69.5	Fourier	1	70.0	Dot-product [52]	70.0

skewed pattern in the attention histogram. Fig. 5 (Right) shows the attention of a randomly initialized GHA layer as a heatmap. Its inductive bias can clearly be seen, as close points tend to receive higher weights, even without being trained. Additional experiments. We conduct experiments evaluating several design choices. These experiments are done on ScanNet using the ME-UNet34 model with 5 cm voxels, and the results are presented in Table 2.

Number of layers. Experiments on different numbers of layers show that, with sufficient network depth, GHA outperforms the baseline or the local attention variants. We attribute this superior performance to its global receptive field, which channels information beyond a local neighborhood.

Positional embedding. We experiment with different types of positional embedding, including the learned embedding via a two-layer MLP. Results show that random Fourier mapping with relative positions gives the best performance while requiring no additional parameters.

Attention type. In addition to the standard scaled dot-product attention [52], cosine-similarity-based attention [35] and full vector attention [71] have also been used in transformer architectures for point clouds. The full vector attention gives a 1.2% mIoU performance increase, at the cost of increased memory requirements and parameter counts (training batch size needs to be halved). We use the regular dot-product attention to stay consistent with most existing research.

Local window vs. kNN neighbors. Our method uses $3 \times 3 \times 3$ local windows as the neighborhood \mathcal{T} in Eqn. 3. As an alternative, we can use a kNN-neighborhood (k = 27), resulting in on-par performance (69.9% mIoU). We opt for the faster local window-based neighborhood, which in addition has the advantage of being robust against varying point densities.

4.2 Voxel-GHA: 3D Object Detection

Dataset. We conduct our experiments using the *KITTI* [14] and the *nuScenes* dataset [2], both are collected using cars equipped with LiDAR sensors driving on the city streets. The KITTI dataset contains 7,481 LiDAR scans for training and 7,518 for testing. We follow prior work [75] and divide the training split into 3,712 samples for training and 3,769 for validation. The nuScenes dataset is bigger and more challenging, containing 1,000 sequences (380,000 scans), divided into 700/150/150 sequences for training, validation, and testing. The KITTI dataset is annotated with bounding boxes for three classes, whereas the nuScenes dataset is annotated with ten classes.

Setting. We use implementations from the MMDetection3D library [10] for the next set of our experiments. For the KITTI dataset, we experiment with

Table 3: 3D object detection performance (mAP) on Table 4: 3D object dethe KITTI validation set for (E)asy, (M)oderate, and tection performance on (H)ard objects. [†]: numbers taken from [10]. Table 4: 3D object detection performance on nuScenes validation set.

		Car			Cyclist			edestria	n	Method	mAP	NDS
Method	Е	М	Η	Е	Μ	Н	Е	М	Н	PointPillars [24]	28.2	46.8
VoxelNet [75]	82.0	65.5	62.9	67.2	47.7	45.1	57.9	53.4	48.9	3DSSD [63]	42.6	56.4
SECOND [62]	87.4	76.5	69.1	-	_	-	-	-	-	CenterPoint [66]	56.4	64.8
F-PointNet [37]	83.8	70.9	63.7	-	_	-	_	-	-	SASA [5]	45.0	61.0
PointRCNN [44]	89.1	78.7	78.2	93.5	74.2	70.7	65.8	59.6	52.8	CenterPoint (10 cm)	56.2	64.4
MVF [†] [74]	88.6	77.7	75.1	80.9	61.9	59.5	61.3	55.7	50.9	()	56.2 56.8	64.4 64.8
Part- A^{2} [45]	89.5	79.5	78.5	88.3	73.1	70.2	70.4	63.9	57.5	+ LA		
PV-RCNN [43]	92.6	84.8	82.7	_	_	_	_	_	_	+ LA $(L = 6)$	56.8	64.7
3DSSD [63]	89.7	79.5	78.7	-	-	-	-	-	-	+ GHA	56.7	64.7
SECOND	88.6	77.6	74.8	80.4	66.7	63.1	61.5	55.5	50.1	CenterPoint (7.5 cm)	57.3	65.2
+ LA	89.0	77.8	74.5	76.8	61.7	59.7	60.2	53.2	49.2	+ LA	57.7	65.6
+ LA (L = 6)	88.0	77.5	74.4	77.7	64.2	60.1	63.5	55.8	51.2	+ LA (L = 6)	00	DМ
+ GHA	88.8	77.8	74.6	81.7	67.8	63.9	64.0	56.1	51.2	+ GHA	57.9	65.7

augmenting the SECOND detector [62] with GHA. The SECOND detector uses a sparse voxel-based backbone to encode point cloud features, which are then flattened into a dense 2D feature map and passed into a standard detection head for bounding box regression. We add L = 4 GHA layers ($c = 64, c_f = 128, 4$ heads) at the end of the sparse voxel encoder and leave the rest of the network unchanged (the dimension of GHA layers is chosen to match the encoder output).

For the nuScenes dataset, we experiment with the state-of-the-art Center-Point detector [66] which combines a VoxelNet [75] backbone and a center-based object detection head. Similar to the KITTI experiment, we add L = 4 GHA layers ($c = 128, c_f = 256, 8$ heads) at the end of the backbone. We experiment with two voxel sizes, 10 cm and 7.5 cm. To reduce the training time, we load a pre-trained model from [10], and fine-tune the network end-to-end for three epochs (the pre-trained model was trained for 20 epochs).

Results. In Table 3 we report the performance of the retrained SECOND detector with and without GHA, along with several other methods for comparison, and in Table 4 we report detection mAP and NDS (nuScenes detection score) on nuScene dataset. In all experiment cases, GHA matches or outperforms the baseline results. On the KITTI dataset, the benefit is especially visible on the smaller cyclist and pedestrian classes (1.1% and 0.6% mAP increase respectively for the moderate setting). On the nuScenes dataset, fine-tuning with GHA for only 3 epochs consistently brings a 0.5% mAP and 0.3% NDS improvement for both voxel sizes. See supplementary for qualitative results.

4.3 Point-GHA: 3D Object Detection

Dataset. To evaluate point-based GHA for object detection, we experiment on ScanNet detection dataset [11], which contains 1,513 indoor scans with annotated bounding boxes, split into 1,201 scenes for training and 312 for validation. Following prior works [36,6,70,59], we report the mean average precision, specifically mAP₂₅ and mAP₅₀, computed at a 0.25 and 0.5 IoU threshold respectively. **Setting.** We experiment with the 3DETR network proposed by Misra *et al.* [32]. 3DETR follows a transformer encoder-decoder architecture. From the input

Table 5: 3D object detection performance on the ScanNet validation set.

Method	mAP_{25}	mAP_{50}	kN	ood sizes	d sizes.		
VoteNet [36]	60.4	37.5		Attention	mAP_{25}	mAP_{50}	
MLCVNet [40] BRNet [6]	64.7 66.1	$42.1 \\ 50.9$	-	Regular Local	$62.7 \\ 63.1 \\ 63.4$	37.5 43.9	
H3DNet [70] VENet [59]	$67.2 \\ 67.7$	48.1	-	BigBird [67] GHA	64.3	43.4 45.6	
GroupFree3D [27]	69.1	52.8	-	kNN size	mAP_{25}	mAP_{50}	
3DETR [32] 3DETR-m [32]	62.7 65.0	37.5 47.0		k = 2 $k = 4$	$\begin{array}{c} 64.1 \\ 64.1 \end{array}$	$42.9 \\ 43.6$	
GHA-3DETR GHA-3DETR-p GHA-3DETR-p (4096)	64.3 65.4 67.1	45.6 46.1 48.5		k = 6 k = 8 k = 10 k = 20	64.3 63.4 62.6 61.7	45.6 43.2 44.3 41.1	
			-				

Table 6: 3DETR performance with

different encoder self-attention or

point cloud, 3DETR first samples 2048 points and extracts their neighboring features via a single set aggregation operation, as introduced by Qi *et al.* in their PointNet++ [39]. These points are then processed with a transformer encoder composed of multiple self-attention layers. During the decoding stage, 3DETR samples a set of query points and projects them into the embedding space (*object queries*), and through a stack of self and cross-attention, decodes each of the object queries into bounding boxes.

To evaluate Point-GHA, we replace 3DETR's encoder self-attention with Point-GHA (k = 6 for the kNN neighborhood), leaving all other network components unchanged. We refer to this network as 3DETR-GHA. In addition, Misra *et al.* experimented with masking of attention between points further than a threshold, and obtained improved results. This version, called 3DETR-m, also includes an intermediate pooling layer. Since GHA inherently has the inductive bias to focus on local neighborhoods, we do not need to apply distance-based masking. Rather, we experiment with adding the intermediate pooling layer, and refer to this version as 3DETR-GHA-p. Finally, with the benefit of the reduced memory consumption of GHA, we experiment with a bigger model by including more points (4096) into the encoder.

Results. In Table 5 we present the main experiment result. Compared to the 3DETR baseline, our GHA-3DETR obtains an improvement of 1.6% on mAP₂₅ and 8.1% on mAP₅₀. Compared to the masking 3DETR-m, our GHA-3DETR-p achieves similar performance. When including more points, GHA-3DETR-p gives an mAP₂₅ and mAP₅₀ improvement of 2.1% and 1.5% respectively, coming closer to state-of-the-art performance.

In Table 6 we present an ablation study, where we replace the self-attention in 3DETR with different attention mechanisms. Compared to the regular attention (used in 3DETR), local attention achieved improved results, especially for mAP₅₀, despite not having a global field of view. This demonstrates the value of focusing on local neighbors. GHA outperforms local attention, thanks to the additional access to global information acquired from its hierarchical design. We additionally implement a variant of BigBird [67] to work with point clouds (it was originally proposed for language tasks), which augments local attention with several tokens that have global connectivity (global attention), and randomly activate a small number of non-local attentions (random sparse attention). GHA outperforms our BigBird implementation. Even though both methods have global connectivity and have linear memory complexity, GHA additionally embodies the inductive bias to focus on local information, to which we attribute its better performance. In Table 6 we also present a study on the effect of the kNN neighborhood size, and the result shows that GHA is robust to a wide range k, consistently outperforming its counterpart using regular attention.

5 Conclusion

In this paper we have proposed Global Hierarchical Attention (GHA) for point cloud analysis. Its inductive bias towards nearby points, its global field of view, as well as its linear space complexity, make it a promising mechanism for processing large point clouds. Extensive experiments on both detection and segmentation show that adding GHA to an existing network gives consistent improvements over the baseline network. Moreover, ablation studies replacing GHA with other types of attention have demonstrated its advantage.

The overall positive results point to future research directions. The GHA mechanism can in principle be applied to image-domain tasks as well, which we have not experimented with so far. In addition, it would be interesting to explore new architectures with GHA, beyond plugging it into existing networks.

Acknowledgements. This project was funded by the BMBF project 6GEM (16KISK036K) and the ERC Consolidator Grant DeeVise (ERC-2017-COG-773161). We thank Jonas Schult, Markus Knoche, Ali Athar, and Christian Schmidt for helpful discussions.

6 Supplementary Material

We provides an illustration of GHA using an example (Sec. 6.1), training details for all experiments (Sec. 6.2), per-class semantic segmentation performance on ScanNet (Sec. 6.3), and qualitative detection results (Sec. 6.4) of GHAaugmented networks.

6.1 GHA with an example



Fig. 6: An example of four points with two hierarchy levels. The kNN neighborhood (k = 2) for each point is marked with colored edges.

Consider the example shown in Fig. 6, where there are four points. We use kNN neighborhood with k = 2, and farthest point sampling with a factor of two, resulting in two hierarchies in total. For this configuration, the GHA output for the point P_0 is given by

$$\tilde{Z}_{0} = \frac{1}{\tilde{D}_{0}} \underbrace{(\underbrace{w_{0}^{(0)}V_{0} + w_{1}^{(0)}V_{1}}_{\text{from 0th hierarchy}} + \underbrace{w_{0}^{(1)}\frac{V_{0} + V_{1}}{2} + w_{2}^{(1)}\frac{V_{2} + V_{3}}{2})}_{\text{from 1st hierarchy}} \\
= \frac{1}{\tilde{D}_{0}} ((w_{0}^{(0)} + \frac{w_{0}^{(1)}}{2})V_{0} + (w_{1}^{(0)} + \frac{w_{0}^{(1)}}{2})V_{1} + \frac{w_{2}^{(1)}}{2}V_{2} + \frac{w_{2}^{(1)}}{2}V_{3}) \tag{4}$$

with attention weights w and normalization factor D_1

$$\tilde{D}_{0} = w_{0}^{(0)} + w_{1}^{(0)} + w_{0}^{(1)} + w_{2}^{(1)}
w_{0}^{(0)} = e^{\frac{Q_{0}\kappa_{0}^{T}}{\sqrt{d}}}, \quad w_{1}^{(0)} = e^{\frac{Q_{0}\kappa_{1}^{T}}{\sqrt{d}}}
w_{0}^{(1)} = e^{\frac{(Q_{0}+Q_{1})(K_{0}+K_{1})^{T}}{4\sqrt{d}}}
w_{2}^{(1)} = e^{\frac{(Q_{0}+Q_{1})(K_{2}+K_{3})^{T}}{4\sqrt{d}}}.$$
(5)

The effect of GHA is clearly illustrated: neighboring points (P_0, P_1) are assigned with higher weights, while the interaction with far points (P_2, P_3) are only approximated with a single attention weight, reducing the overall memory footprint.

6.2 Training settings

ScanNet semantic segmentation. We train all networks using the AdamW optimizer [29] and a one-cycle policy [46] for 600 epochs with batch size 8. For the MinkowskiEngine baseline, we use a learning rate of 1e-2 with 0.01 weight decay, and for the GHA-augmented network, we use a learning rate of 1e-3 with 0.05 weight decay, which performed better in the respective settings. For augmentation, we use random rotation, scaling, and random cropping [69].

KITTI object detection. We use the original setting from [10], namely, we train the network for 40 epochs, with batch size 6, AdamW optimizer [29], 0.018 learning rate, and a one cycle learning rate policy [46].

nuScenes object detection. We use a batch size of 8 for 10 cm voxels, and 6 for 7.5 cm voxels, the AdamW optimizer [29], and a learning rate of 1e - 5 with a one-cycle policy [46] with 0.05 weight decay.

ScanNet object detection (Point-GHA). Following [32], we train our network for 1080 epochs, with the AdamW optimizer [29], a cosine learning rate schedule, with a final learning rate of 1*e*-6, weight decay 0.1, and 0.1 *L*2-norm gradient clipping.

6.3 Per-class performance on ScanNet semantic segmentation

Table 7 shows the per-class performance of the 2 cm experiments, along with several state-of-the-art methods. Compared to the baseline, GHA performs particularly well on the "fridge" class, which has very few training samples, but under-performs on the "shower" class. This behavior may be caused by the global field of view of GHA, which brought in supportive (in the "fridge" case) or distracting (in the "shower" case) long range information.

Table 7: Per-class semantic segmentation score on ScanNet validation set. [†]: numbers taken from [33].

Method	mIoU	wall	floor	cabinet	\mathbf{bed}	chair	sofa	table	door	wndw	books.	pic	counter	desk	curtain	fridge	shower	toilet	$_{\rm sink}$	bathtub	otherf.
KPConv [†] [51]	69.3	82.4	94.4	64.5	79.2	88.5	77.2	73.0	60.5	59.1	79.8	28.4	59.9	63.7	71.6	53.1	54.1	91.5	63.3	86.0	56.4
MinkNet [†] [8]	72.4	85.6	96.5	64.7	82.1	91.0	84.4	74.5	65.0	62.8	79.5	32.4	64.4	63.7	75.5	51.6	69.0	93.0	67.6	87.6	56.3
BPNet [18]			-	-	-	-	-	-	-	-	-	-	-	-	-	-	-	-	-	-	-
VMNet [19]	73.3	-	-	-	-	-	-	-	-	-	-	-	-	-	-	-	-	-	-	-	-
ME-UNet18	72.6	85.1	95.2	65.2	79.0	91.7	84.1	73.8	63.2	64.6	80.4	32.2	62.1	63.9	75.2	55.9	70.8	92.8	67.3	86.4	62.3
+ local	73.3	85.6	95.4	66.7	79.6	91.2	83.7	74.8	66.1	65.4	80.2	33.5	65.8	66.3	77.0	55.4	69.3	93.6	66.9	86.1	62.8
+ GHA	72.8	85.9	95.1	69.4	79.9	91.0	83.6	75.3	63.6	65.3	80.4	30.8	61.1	67.6	76.0	62.0	60.6	92.6	66.9	87.0	61.1
ME-UNet34	72.9	85.1	95.2	65.6	78.6	91.5	84.1	73.9	62.2	64.7	79.4	33.0	64.9	65.1	76.3	60.0	71.7	93.3	65.7	86.4	61.1
+ local	73.6	86.1	95.4	66.4	79.1	91.7	83.7	74.3	64.5	64.9	80.3	33.2	63.6	64.2	77.4	62.6	73.8	93.7	68.3	86.1	63.7
+ GHA	73.5	85.7	95.3	67.0	79.9	91.0	85.1	77.5	61.7	64.9	81.8	31.0	63.7	68.9	76.0	65.3	63.2	93.0	68.7	87.6	61.9

6.4 Qualitative results for object detection

In Fig. 7 and 8 we show qualitative detection results of GHA-augmented SEC-OND [62] on the KITTI validation set. Fig. 9 and 10 shows the results for the GHA-augmented CenterPoint [66] on the nuScenes validation set. Both detectors give good detection results even for small object classes.

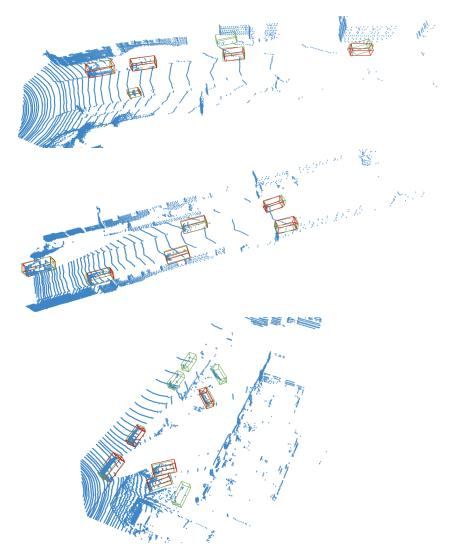


Fig. 7: Qualitative detection results of SECOND [62] with GHA on the KITTI [15] validation set. Predictions and groundtruth are shown as green and red bounding boxes.

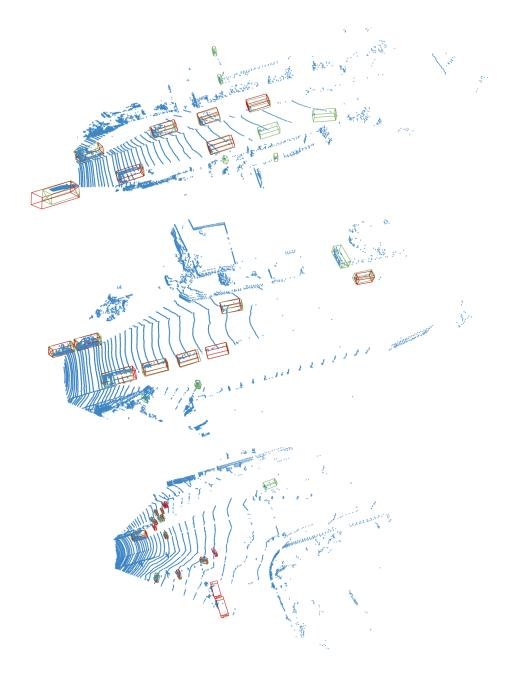


Fig. 8: Qualitative detection results of SECOND [62] with GHA on the KITTI [15] validation set. Predictions and groundtruth are shown as green and red bounding boxes.

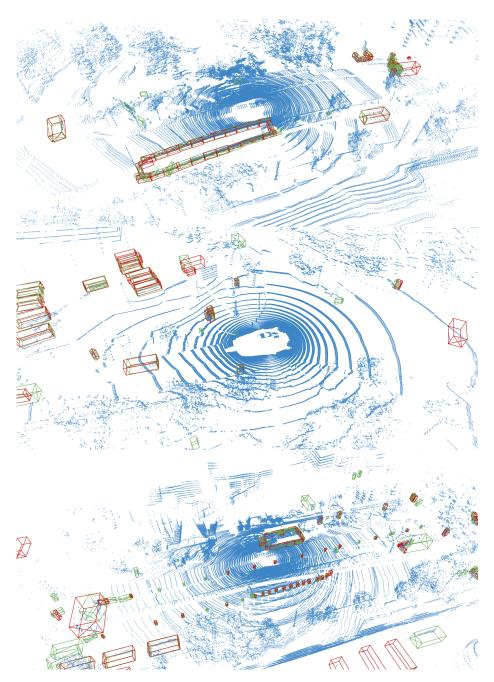


Fig. 9: Qualitative detection results of CenterPoint [66] with GHA (7.5 cm voxels) on the nuScenes [2] validation set. Predictions and groundtruth are shown as green and red bounding boxes. Per convention, each LiDAR scan is an accumulation of five consecutive sweeps [2].

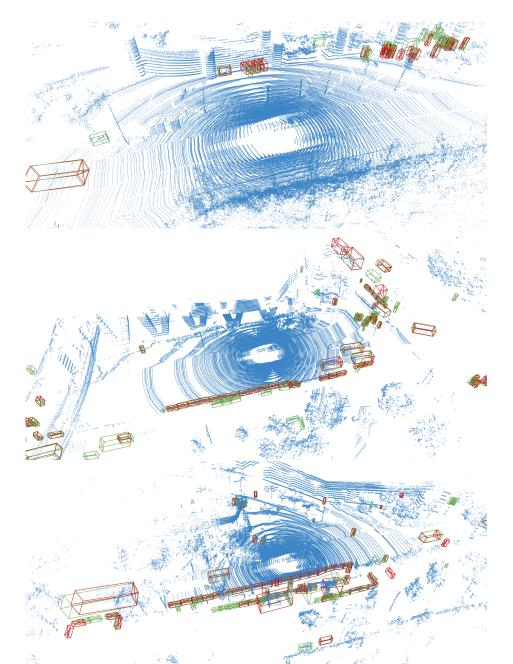


Fig. 10: Qualitative detection results of CenterPoint [66] with GHA (7.5 cm voxels) on the nuScenes [2] validation set. Predictions and groundtruth are shown as green and red bounding boxes. Per convention, each LiDAR scan is an accumulation of five consecutive sweeps [2].

References

- Armeni, Iro and Sener, Ozan and Zamir, Amir R. and Jiang, Helen and Brilakis, Ioannis and Fischer, Martin and Savarese, Silvio: 3d semantic parsing of large-scale indoor spaces. In: CVPR (2016)
- Caesar, H., Bankiti, V., Lang, A.H., Vora, S., Liong, V.E., Xu, Q., Krishnan, A., Pan, Y., Baldan, G., Beijbom, O.: nuScenes: A multimodal dataset for autonomous driving. In: CVPR (2020)
- Carion, N., Massa, F., Synnaeve, G., Usunier, N., Kirillov, A., Zagoruyko, S.: Endto-End Object Detection with Transformers. In: ECCV (2020)
- Caron, Mathilde and Touvron, Hugo and Misra, Ishan and Jégou, Hervé and Mairal, Julien and Bojanowski, Piotr and Joulin, Armand: Emerging Properties in Self-Supervised Vision Transformers. In: ICCV (2021)
- Chen, C., Chen, Z., Zhang, J., Tao, D.: SASA: Semantics-Augmented Set Abstraction for Point-based 3D Object Detection. In: AAAI (2022)
- Cheng, B., Sheng, L., Shi, S., Yang, M., Xu, D.: Back-tracing Representative Points for Voting-based 3D Object Detection in Point Clouds. In: CVPR (2021)
- Choromanski, K., Likhosherstov, V., Dohan, D., Song, X., Gane, A., Sarlos, T., Hawkins, P., Davis, J., Mohiuddin, A., Kaiser, L., Belanger, D., Colwell, L., Weller, A.: Rethinking Attention with Performers. In: ICLR (2020)
- Choy, C., Gwak, J., Savarese, S.: 4D Spatio-Temporal ConvNets: Minkowski Convolutional Neural Networks. In: CVPR (2019)
- Choy, C., Park, J., Koltun, V.: Fully Convolutional Geometric Features. In: ICCV (2019)
- Contributors, M.: MMDetection3D: OpenMMLab next-generation platform for general 3D object detection. https://github.com/open-mmlab/mmdetection3d (2020)
- Dai, A., Chang, A.X., Savva, M., Halber, M., Funkhouser, T., Nie
 ßner, M.: Scan-Net: Richly-annotated 3D Reconstructions of Indoor Scenes. In: CVPR (2017)
- Dosovitskiy, A., Beyer, L., Kolesnikov, A., Weissenborn, D., Zhai, X., Unterthiner, T., Dehghani, M., Minderer, M., Heigold, G., Gelly, S., Uszkoreit, J., Houlsby, N.: An Image is Worth 16x16 Words: Transformers for Image Recognition at Scale. In: ICLR (2021)
- Fan, H., Yang, L., Kankanhalli, M.: Point 4D Transformer Networks for Spatio-Temporal Modeling in Point Cloud Videos. In: CVPR (2021)
- Geiger, A., Lenz, P., Stiller, C., Urtasun, R.: Vision meets robotics: The KITTI dataset. IJRR 32(11), 1231–1237 (2013)
- 15. Geiger, A., Lenz, P., Urtasun, R.: Are we ready for Autonomous Driving? The KITTI Vision Benchmark Suite. In: CVPR (2012)
- Graham, B., Engelcke, M., van der Maaten, L.: 3D Semantic Segmentation with Submanifold Sparse Convolutional Networks. In: CVPR (2018)
- Guo, M.H., Cai, J.X., Liu, Z.N., Mu, T.J., Martin, R.R., Hu, S.M.: PCT: Point cloud transformer. Computational Visual Media 7, 187–199 (2021)
- Hu, W., Zhao, H., Jiang, L., Jia, J., Wong, T.T.: Bidirectional Projection Network for Cross Dimensional Scene Understanding. In: CVPR (2021)
- Hu, Z., Bai, X., Shang, J., Zhang, R., Dong, J., Wang, X., Sun, G., Fu, H., Tai, C.L.: VMNet: Voxel-Mesh Network for Geodesic-Aware 3D Semantic Segmentation. In: ICCV (2021)
- Jiang, L., Zhao, H., Liu, S., Shen, X., Fu, C.W., Jia, J.: Hierarchical Point-Edge Interaction Network for Point Cloud Semantic Segmentation. In: ICCV (2019)

- Kanezaki, A., Matsushita, Y., Nishida, Y.: RotationNet for Joint Object Categorization and Unsupervised Pose Estimation from Multi-View Images. PAMI 43 (2021)
- 22. Landrieu, L., Boussaha, M.: Point Cloud Oversegmentation with Graph-Structured Deep Metric Learning. In: CVPR (2019)
- 23. Landrieu, L., Simonovsky, M.: Large-scale Point Cloud Semantic Segmentation with Superpoint Graphs. In: CVPR (2018)
- 24. Lang, A.H., Vora, S., Caesar, H., Zhou, L., Yang, J., Beijbom, O.: PointPillars: Fast Encoders for Object Detection From Point Clouds. In: CVPR (2019)
- Li, Y., Bu, R., Sun, M., Wu, W., Di, X., Chen, B.: PointCNN: Convolution On X-Transformed Points. In: NeurIPS (2018)
- 26. Li, Guohao and Müller, Matthias and Qian, Guocheng and Perez, Itzel Carolina Delgadillo and Abualshour, Abdulellah and Thabet, Ali Kassem and Ghanem, Bernard: Deepgcns: Making gcns go as deep as cnns. PAMI (2021)
- Liu, Z., Lin, Y., Cao, Y., Hu, H., Wei, Y., Zhang, Z., Lin, S., Guo, B.: Swin Transformer: Hierarchical Vision Transformer using Shifted Windows. In: ICCV (2021)
- Liu, Z., Zhang, Z., Cao, Y., Hu, H., Tong, X.: Group-Free 3D Object Detection via Transformers. In: ICCV (2021)
- Loshchilov, I., Hutter, F.: Decoupled Weight Decay Regularization. In: ICLR (2019)
- Mao, J., Wang, X., Li, H.: Interpolated Convolutional Networks for 3D Point Cloud Understanding. In: ICCV (2019)
- 31. Mao, J., Xue, Y., Niu, M., Bai, H., Feng, J., Liang, X., Xu, H., Xu, C.: Voxel Transformer for 3D Object Detection. In: ICCV (2021)
- 32. Misra, I., Girdhar, R., Joulin, A.: An End-to-End Transformer Model for 3D Object Detection. In: ICCV (2021)
- Nekrasov, A., Schult, J., Litany, O., Leibe, B., Engelmann, F.: Mix3D: Out-of-Context Data Augmentation for 3D Scenes. In: 3DV (2021)
- Pan, X., Xia, Z., Song, S., Li, L.E., Huang, G.: 3D Object Detection With Pointformer. In: CVPR (2021)
- Park, C., Jeong, Y., Cho, M., Park, J.: Fast Point Transformer. arXiv:2112.04702 (2021)
- Qi, C.R., Litany, O., He, K., Guibas, L.J.: Deep Hough Voting for 3D Object Detection in Point Clouds. In: ICCV (2019)
- Qi, C.R., Liu, W., Wu, C., Su, H., Guibas, L.J.: Frustum PointNets for 3D Object Detection from RGB-D Data. In: CVPR (2018)
- Qi, C.R., Su, H., Mo, K., Guibas, L.J.: PointNet: Deep Learning on Point Sets for 3D Classification and Segmentation. In: CVPR (2017)
- Qi, C.R., Yi, L., Su, H., Guibas, L.J.: PointNet++: Deep Hierarchical Feature Learning on Point Sets in a Metric Space. In: NeurIPS (2017)
- Qian, X., Yu-kun, L., Jing, W., Zhoutao, W., Yiming, Z., Kai, X., Jun, W.: ML-CVNet: Multi-Level Context VoteNet for 3D Object Detection. In: CVPR (2020)
- 41. Raghu, M., Unterthiner, T., Kornblith, S., Zhang, C., Dosovitskiy, A.: Do Vision Transformers See Like Convolutional Neural Networks? arXiv:2108.08810 (2021)
- Riegler, G., Ulusoy, A.O., Geiger, A.: OctNet: Learning Deep 3D Representations at High Resolutions. In: CVPR (2017)
- 43. Shi, S., Guo, C., Jiang, L., Wang, Z., Shi, J., Wang, X., Li, H.: PV-RCNN: Point-Voxel Feature Set Abstraction for 3D Object Detection. In: CVPR (2020)
- 44. Shi, S., Wang, X., Li, H.: PointRCNN: 3D Object Proposal Generation and Detection From Point Cloud. In: CVPR (2019)

- D. Jia et al.
- Shi, S., Wang, Z., Shi, J., Wang, X., Li, H.: From Points to Parts: 3D Object Detection from Point Cloud with Part-aware and Part-aggregation Network. PAMI (2020)
- 46. Smith, L.N., Topin, N.: Super-Convergence: Very Fast Training of Neural Networks Using Large Learning Rates. In: Artificial intelligence and machine learning for multi-domain operations applications (2019)
- 47. Su, H., Jampani, V., Sun, D., Maji, S., Kalogerakis, E., Yang, M.H., Kautz, J.: SPLATNet: Sparse Lattice Networks for Point Cloud Processing. In: CVPR (2018)
- Tancik, M., Srinivasan, P., Mildenhall, B., Fridovich-Keil, S., Raghavan, N., Singhal, U., Ramamoorthi, R., Barron, J., Ng, R.: Fourier Features Let Networks Learn High Frequency Functions in Low Dimensional Domains. In: NeurIPS (2020)
- Tatarchenko, M., Park, J., Koltun, V., Zhou, Q.Y.: Tangent Convolutions for Dense Prediction in 3D. In: CVPR (2018)
- Tay, Y., Dehghani, M., Bahri, D., Metzler, D.: Efficient Transformers: A Survey. arXiv:2009.06732 (2020)
- 51. Thomas, H., Qi, C., Deschaud, J.E., Marcotegui, B., Goulette, F., Guibas, L.: KPConv: Flexible and Deformable Convolution for Point Clouds. In: ICCV (2019)
- Vaswani, A., Shazeer, N., Parmar, N., Uszkoreit, J., Jones, L., Gomez, A.N., Kaiser, L., Polosukhin, I.: Attention is All You Need. In: NeurIPS (2017)
- Wang, L., Huang, Y., Hou, Y., Zhang, S., Shan, J.: Graph Attention Convolution for Point Cloud Semantic Segmentation. In: CVPR (2019)
- 54. Wang, S., Li, B.Z., Khabsa, M., Fang, H., Ma, H.: Linformer: Self-Attention with Linear Complexity. arXiv:2006.04768 (2020)
- Wang, Y., Solomon, J.M.: Deep Closest Point: Learning Representations for Point Cloud Registration. In: ICCV (2019)
- Wang, Y., Sun, Y., Liu, Z., Sarma, S.E., Bronstein, M.M., Solomon, J.M.: Dynamic Graph CNN for Learning on Point Clouds. ACM Trans. Graphics 38(5) (2019). https://doi.org/10.1145/3326362
- Wu, W., Qi, Z., Fuxin, L.: PointConv: Deep Convolutional Networks on 3D Point Clouds. In: CVPR (2019)
- Wu, Z., Song, S., Khosla, A., Yu, F., Zhang, L., Tang, X., Xiao, J.: 3D ShapeNets: A Deep Representation for Volumetric Shapes. In: CVPR (2015)
- 59. Xie, Q., Lai, Y.K., Wu, J., Wang, Z., Lu, D., Wei, M., Wang, J.: VENet: Voting Enhancement Network for 3D Object Detection. In: ICCV (2021)
- Xu, Y., Fan, T., Xu, M., Zeng, L., Qiao, Y.: SpiderCNN: Deep Learning on Point Sets with Parameterized Convolutional Filters. In: ECCV (2018)
- Yan, Y.: SpConv: Spatially Sparse Convolution Library. https://github.com/ traveller59/spconv, accessed: 2022-03-04
- Yan Yan, Yuxing Mao, B.L.: SECOND: Sparsely Embedded Convolutional Detection. Sensors (2018)
- Yang, Z., Sun, Y., Liu, S., Jia, J.: 3DSSD: Point-based 3D Single Stage Object Detector. In: CVPR (2020)
- 64. Ye, Shuquan and Chen, Dongdong and Han, Songfang and Liao, Jing: Learning with noisy labels for robust point cloud segmentation. In: ICCV (2021)
- 65. Yi, L., Kim, V.G., Ceylan, D., Shen, I.C., Yan, M., Su, H., Lu, C., Huang, Q., Sheffer, A., Guibas, L.J.: A Scalable Active Framework for Region Annotation in 3D Shape Collections. ACM Trans. Graphics **35** (2016)
- Yin, T., Zhou, X., Krähenbühl, P.: Center-based 3D Object Detection and Tracking. In: CVPR (2021)

- 67. Zaheer, M., Guruganesh, G., Dubey, K.A., Ainslie, J., Alberti, C., Ontanon, S., Pham, P., Ravula, A., Wang, Q., Yang, L., et al.: Big bird: Transformers for longer sequences. In: NeurIPS (2020)
- Zeng, A., Song, S., Nießner, M., Fisher, M., Xiao, J., Funkhouser, T.: 3DMatch: Learning Local Geometric Descriptors from RGB-D Reconstructions. In: CVPR (2017)
- Zhang, Z., Girdhar, R., Joulin, A., Misra, I.: Self-Supervised Pretraining of 3D Features on any Point-Cloud. In: ICCV (2021)
- Zhang, Z., Sun, B., Yang, H., Huang, Q.: H3DNet: 3D Object Detection Using Hybrid Geometric Primitives. In: ECCV (2020)
- Zhao, H., Jia, J., Koltun, V.: Exploring Self-attention for Image Recognition. In: CVPR (2020)
- Zhao, H., Jiang, L., Fu, C.W., Jia, J.: PointWeb: Enhancing Local Neighborhood Features for Point Cloud Processing. In: CVPR (2019)
- Zhao, H., Jiang, L., Jia, J., Torr, P.H., Koltun, V.: Point transformer. In: ICCV (2021)
- 74. Zhou, Y., Sun, P., Zhang, Y., Anguelov, D., Gao, J., Ouyang, T., Guo, J., Ngiam, J., Vasudevan, V.: End-to-End Multi-View Fusion for 3D Object Detection in LiDAR Point Clouds. In: CoRL (2019)
- 75. Zhou, Y., Tuzel, O.: VoxelNet: End-to-End Learning for Point Cloud Based 3D Object Detection. In: CVPR (2017)
- 76. Zhu, Z., Soricut, R.: H-Transformer-1D: Fast One-Dimensional Hierarchical Attention for Sequences. In: ACL (2021)