Leveraging Distributional Bias For Reactive Collision Avoidance under Uncertainty: A Kernel Embedding Approach

Anish Gupta¹, Arun Kumar Singh², and K. Madhava Krishna¹

Abstract—Many commodity sensors that measure the robot and dynamic obstacle's state have non-Gaussian noise characteristics. Yet, many current approaches treat the underlying uncertainty in motion and perception as Gaussian, primarily to ensure computational tractability. On the other hand, existing planners working with non-Gaussian uncertainty do not shed light on leveraging distributional characteristics of motion and perception noise, such as bias for efficient collision avoidance.

This paper fills this gap by interpreting reactive collision avoidance as a distribution matching problem between the collision constraint violations and Dirac Delta distribution. To ensure fast reactivity in the planner, we embed each distribution in Reproducing Kernel Hilbert Space and reformulate the distribution matching as minimizing the Maximum Mean Discrepancy (MMD) between the two distributions. We show that evaluating the MMD for a given control input boils down to just matrix-matrix products. We leverage this insight to develop a simple control sampling approach for reactive collision avoidance with dynamic and uncertain obstacles.

We advance the state-of-the-art in two respects. First, we conduct an extensive empirical study to show that our planner can infer distributional bias from sample-level information. Consequently, it uses this insight to guide the robot to good homotopy. We also highlight how a Gaussian approximation of the underlying uncertainty can lose the bias estimate and guide the robot to unfavorable states with a high collision probability. Second, we show tangible comparative advantages of the proposed distribution matching approach for collision avoidance with previous non-parametric and Gaussian approximated methods of reactive collision avoidance.

I. INTRODUCTION

Collision avoidance under uncertainty has been well studied in existing literature [1], [2], [3]. Most of them assume Gaussian perturbation in estimating robot and obstacles' state and motion commands executed by the robot for collision avoidance. The primary motivation for Gaussian approximation is that in many cases, this leads to efficient convex structures in the problem [4]. However, when the underlying uncertainty is very far from Gaussian, such approximations adversely affect planning efficiency by providing a conservative estimate of the feasible space.

Recent works like [5], [6] are capable of planning and control under non-Gaussian noise motion and perception noise. Some recent approaches like [7], [8], [2] specifically deal with reactive collision avoidance in a similar vein to our current work. These methods highlight the reduction in

Noise Characterization Noise Characterization

Fig. 1: Examples of Non-Gaussian distribution and their Gaussian approximations. The majority of the mass of the true distribution is shifted with respect to the mean of the Gaussian approximation. We refer to it as the distribution bias.

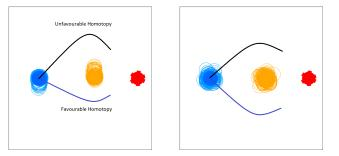


Fig. 2: Left figure shows collision avoidance under non-Gaussian motion and perception noise. The goal position is shown in red. The robot (blue) can choose to avoid the obstacle (orange) from either left or right. However, due to the presence of bias in the motion and perception noise, one of the homotopies shown in blue becomes more favorable. Our objective in this paper is to develop reactive planners than can guide the robots towards favorable homotopies. The right figure presents the situation under Gaussian approximation of the noise. In this case, either homotopy erroneously appear equally good (or worse). Thus, it is quite likely that Gaussian approximation will lead the robot unfavorable positions with high collision probability

collision probability and control effort achieved by adopting a more sophisticated vies of the underlying uncertainty. However, they do not provide a fine-grained analysis of how distributional characteristics like bias affect collision avoidance and how we can leverage it to reduce collision probabilities. The bias we refer to can be described through figure 1 wherein a bi-modal distribution obtained from a commodity GPS is not mean-centered. In other words, the presence of the second mode provides for an unequal spread on either side of the mean, unlike its Gaussian approximation. As shown in Fig.2, the unequal spread of distribution mass naturally creates a notion of favorable and unfavorable homotopies. The former corresponds to the side where there would be less overlap between robot and obstacles uncertainty. To the best of our knowledge, no existing approaches can ensure that the robot chooses the

^{1.} Robotics Research Center, IIIT Hyderabad, India 2. University of Tartu, Estonia. This work was supported in part by the European Social Fund via ICT programme measure, Estonian Center of Excellence in IT (EXCITE) funded by the European Regional Development Fund, grant PSG753 from Estonian Research Council, and Artificial Intelligence & Robotics Estonia (AIRE), the Estonian candidate for European Digital Innovation Hub, funded by the Ministry of Economic Affairs and Communications in Estonia.

favorable homotopies with high probability while avoiding obstacles. In this paper, we fill this current knowledge gap by analyzing in diverse ways why a particular control action is chosen for a given obstacle configuration and how they depend on the nature of the underlying uncertainty and any approximation we make on it. Our work uses the template of chance-constrained optimization (CCO) and its core novelties can be summarized as follows.

Algorithmic Contribution: Our main hypothesis in this work is that bias in the motion and perception noise can actually be leveraged for efficient planning. However, this requires reactive planners capable of operating under nonparametric uncertainty. To this end, we follow our prior work [7], [8], [9] which interprets CCO as a distribution matching problem. Specifically, we reformulate CCO as the problem of finding the appropriate control inputs that minimizes the deviation between the violation of velocity obstacle (VO) constraints and Dirac-Delta distributions. We show how we can leverage distribution embedding in Reproducing Kernel Hilbert Space (RKHS) to formulate distribution matching cost as Maximum Mean Discrepancy (MMD) measure. Moreover, we use the so-called kernel-trick to reduce MMD evaluation for a given control input to computing a few matrix-matrix products. This allows us to adopt a simple control sampling approach for real-time reactive navigation. Empirical Contribution: For the first time, we show the importance of retaining the true non-parametric nature of the distribution while computing motion plans. In particular, we show that given an appropriate planner (e.g the current proposed one), the distributional bias can be leveraged for drastically improving collision probability and control effort by guiding robots towards favorable homotopies. In contrast, when we approximate the uncertainty as Gaussian, the planner's choice of homotopy is completely random leading to higher collision probabilities.

Benchmarking Contribution: We compare our planner to a diverse set of baselines and show significant improvement in collision probabilities and control costs. Our first baseline is [10] that uses Gaussian approximation of motion and perception uncertainty to obtain tractable reformulation of the chance constraints. Our second baseline follows the same distribution matching interpretation of CCO as ours but fits Gaussian Mixture Model to the uncertainty and uses Kullback Liebler Divergence (KLD) to construct distribution matching cost. Our final baseline is infact, an ablation where we use our MMD based approach but with Gaussian approximation of the uncertainty.

II. RELATED WORK

Chance constrained optimization has emerged as the popular paradigm and framework for collision avoidance under uncertainty [1], [2]. While there are many variants of this problem typical formulations recast the original intractable chance constraints into surrogate forms. In special cases such as in [11] closed form solutions are possible. Most such formulations model the original distribution to be a Gaussian and resort to linearization [1] or manage closed

TABLE I

| Symbol | Description | |
|--|---|--|
| $(\mathbf{x}_t, \mathbf{v}_t)$ | Position and linear velocity of the robot at time t | |
| $(heta_t, \omega_t)$ | Heading and angular velocity of the robot at time t | |
| $\overline{(\mathbf{x}_{o,t},\mathbf{v}_{o,t})}$ | Position and velocity of the obstacle at time t | |
| u _t | Control input to the robot at time t | |
| $f(\cdot) \le 0$ | VO constraints for j^{th} obstacle | |
| $\overline{p_f}$ | Distribution of $f(.)$ under perception and ego uncertainty | |
| $\overline{\eta}$ | Probability of collision avoidance | |

form solutions when the collision avoidance constraints can be posed as convex or affine constraints [12], [13]. Methods such as [14], [15], [16] have formulated surrogates that give tight approximations to these chance constraints defined over non-linear inequalities(could be non-convex also), whereas in [3] a Bayesian Decomposition framework is proposed in a multi-robotic setting. However, all these algorithms require a fundamental assumption on the nature of uncertainty of the random variables (state and actuation of the robot) involved . In general closed-form, surrogates can only be derived if the random variables belong to a Gaussian distribution.

Recently there has been a growing trend towards nonparametric chance constraints [7], [8], [2] acknowledging that most sensor noise are more often non-parametric [7], [6]. These methods typically pose chance constraint optimization as one of distribution matching either through the popular KL distance or by computing distance between distributions in their Hilbert Space embedding. While showcasing efficacious outcomes in terms of various metrics and rubrics these methods have not indulged in an analysis that pinpoints how and why non parametric modeling actually is beneficial and why Gaussian approximations can provide for inaccurate control actions and outcomes.

In this paper we try to close this gap by providing detailed empirical analysis as to how the inherent bias prevalent in non-parametric distribution can pose a challenge when approximated by parametric Gaussian noise. We also contribute over prior works [7], [17] by circumventing the need for estimating the desired distribution in the distributon matching interpretation of CCO. To this end, we also extend [9] to reactive navigation in dynamic environments.

III. PRELIMINARIES AND PROBLEM FORMULATION

Symbols and Notations: We represent scalars as normal case small font letters and use the bold font variant for vectors. We use bold-font upper case letters to denote matrices. We use subscript t to denote the time-stamp of a variable. The notation $\|\cdot\|$ denotes the Euclidean norm of vector/matrices. We use \overline{c} to denote some nominal/noise-free value of a random variable c. The symbol $Pr(\cdot)$ denotes the probability of an event, while p(.) represents the probability distribution function. Some of the commonly used symbols and notations are summarized in the table II while some are also defined in their first place of use.

A. Motion and Perception Model

We assume that the robot has the following discrete time stochastic motion model, wherein Δt represents the time duration between two consecutive steps.

$$\mathbf{x}_{t+1} = \mathbf{x}_t + \mathbf{v}_t \Delta t, \, \theta_{t+1} = \theta_t + \omega_t \Delta t, \tag{1}$$

$$\mathbf{v}_t = \begin{bmatrix} v_t \cos(\theta_t + \omega_t \Delta t) \\ v_t \sin(\theta_t + \omega_t \Delta t) \end{bmatrix}, \quad (2)$$

$$\begin{bmatrix} v_t \\ \omega_t \end{bmatrix} = \overleftarrow{\begin{bmatrix} \overline{v}_t \\ \overline{\omega}_t \end{bmatrix}} + \boldsymbol{\epsilon}$$
(3)

In the stochastic setting, \mathbf{x}_t , θ_t , v_t , ω_t are all random variables with unknown probability distribution. To simplify the technical exposition, we assume that these variables have a nominal noise-free value corrupted by an additive disturbance. For example, as shown in (3), the control consists of deterministic command of linear (\overline{v}_t) and angular $(\overline{\omega}_t)$ velocity corrupted by ϵ . Although, the probability distribution of the disturbance is not known, we assume to have access to the samples drawn from it. We also assume that a Particle filter like set-up is in place that bounds the uncertainty in position at each time step.

We represent obstacles' motions through the following piece-wise straight line trajectory. Similar to robot motion model, we treat $\mathbf{x}_{oj,t}$, $\mathbf{v}_{oj,t}$ as random variables and we have access to only small number of sample realizations of these random variables.

$$\mathbf{x}_{o,t+1} = \mathbf{x}_{o,t} + \mathbf{v}_{o,t}\Delta t \tag{4}$$

B. Velocity Obstacle Constraints

In deterministic noise-less setting, reactive collision avoidance between disk shaped robots and obstacles is often formulated in terms of velocity obstacle (VO) [18] constraints defined in the following manner:

$$f(\cdot) \le 0: \frac{(\mathbf{r}^T \mathbf{v})^2}{\|\mathbf{v}\|^2} - \|\mathbf{r}\|^2 + R^2 \le 0, \forall j$$
 (5a)

$$\mathbf{r} = \mathbf{x}_t - \mathbf{x}_{o,t}, \quad \mathbf{v} = \mathbf{v}_t - \mathbf{v}_{o,t} \tag{5b}$$

where, R represents the combined radii of the robot and the obstacle. For the ease of exposition in the latter sections, we formulate the VO constraints for a single obstacle. Extension to multiple obstacles is trivial.

In the stochastic setting where the robot and obstacle's position and velocities are all random variables, the function f(.) actually characterizes a distribution. Thus, we need to suitably modify our use of VO constraints. This is discussed next.

C. Reactive Navigation Through CCO

We formulate one-step reactive navigation in uncertain environment as the following CCO:

$$\min_{\mathbf{u}_t} w_1 \|\overline{\mathbf{v}}_t - \mathbf{v}_d\|_2^2 + w_2 \|\overline{\mathbf{u}}_t\|^2$$
(6a)

$$\Pr(f(\mathbf{x}_t, \theta_t, \mathbf{u}_t, \mathbf{x}_{o,t}, \mathbf{v}_{o,t}) \le 0) \ge \eta, \ \forall j, \ \mathbf{u}_t \in \mathcal{C}$$
(6b)

$$\overline{\mathbf{v}}_t = \begin{bmatrix} \overline{v}_t \cos(\overline{\theta}_t + \overline{\omega}_t \Delta t) \\ \overline{v}_t \sin(\overline{\theta}_t + \overline{\omega}_t \Delta t) \end{bmatrix},\tag{7}$$

The first term in the cost function (6a) ensures that the nominal velocity is aligned with some desired velocity vector \mathbf{v}_d , which is often constructed in a way to induce movement towards the goal [19]. We also have a regularizer on the control input in the cost function (6a). The weights w_1 and w_2 are user defined and used to balance the trade-off between each cost term. The C represents the set of feasible control inputs and we assume that it is convex formed by affine constraints on $\overline{v}_t, \overline{\omega}_t$. The set of inequalities (6b) represent the so-called chance constraints [8] and ensures that the probability of satisfaction of VO constraints is greater than or equal to some threshold η .

The main computational challenge in solving (6a)-(6b) stems from the chance constraints. Thus, existing works heavily focus on replacing (6b) with more computationally tractable options. We discuss one of them in the Section V. However, most of the existing reformulations assume that the underlying uncertainty is Gaussian [4]. Since our aim in this paper is to analyze the effect of Gaussian approximation, we next present our reactive planner that can work with arbitrary uncertainty distribution.

IV. METHODS

A. Reformulation as a Distribution Matching Problem

At an intuitive level CCO (6a)-(6b) has the following interpretation [8]. We seek to compute a nominal control $\overline{\mathbf{u}}_t$ that modifies the shape of the distribution of f(.) in a way that most of its mass lies on the left of the line $f_j(.) = 0$. An alternate interpretation can be derived by defining a function h in the following manner.

$$h(\mathbf{x}_t, \theta_t, \mathbf{u}_t, \mathbf{x}_{o,t}, \mathbf{v}_{o,t}) = \max(0, f(\mathbf{x}_t, \theta_t, \mathbf{u}_t, \mathbf{x}_{o,t}, \mathbf{v}_{o,t}))$$
(8)

As clear, h(.) measures constraint violation. It is zero if the VO constraints are satisfied and equal to f(.) otherwise. In the stochastic setting where $\mathbf{x}_t, \mathbf{u}_t, \mathbf{x}_{oj,t}, \mathbf{v}_{oj,t}$ are random variables, h(.) defines the distribution of constraint violations.

With respect to (8), we can interpret CCO as the problem of finding an appropriate control input $\overline{\mathbf{u}}_t$ such that the distribution of h(.) becomes similar to that of a Dirac-Delta. Using this interpretation, we can reformulate (6a)-(6b) in the following manner:

$$\min_{\overline{\mathbf{u}}_t} l_{dist}(p_h, p_\delta) + w_1 \|\overline{\mathbf{v}}_t - \mathbf{v}_d\|_2^2 + w_2 \|\overline{\mathbf{u}}_t\|^2$$
(9)

$$\mathbf{u}_t \in \mathcal{C},$$
 (10)

where p_h, p_δ represents the probability distribution of h(.)and Dirac-Delta respectively. The function l_{dist} measures the similarity between p_h, p_δ and it decreases as the distribution becomes similar. One possible option for l_{dist} is the KL divergence. However, it cannot operate at purely sample level and requires the parametric form of the distributions to be known. Thus, we define l_{dist} as MMD between p_h and p_δ defined in the following manner.

$$l_{dist}(\mathbf{u}_t) = \overbrace{\|\boldsymbol{\mu}_{p_h}(\mathbf{u}_t) - \boldsymbol{\mu}_{p_\delta}\|_2^2}^{MMD}, \quad (11)$$

where, μ_{p_h} and $\mu_{p_{\delta}}$ represent the RKHS embedding of p_h and p_{δ} respectively.

We solve (9)-10 through a simple control sampling approach. We draw several samples of \mathbf{u}_t from a uniform distribution and then evaluate the cost (9) on them. Subsequently, we choose the sample corresponding to the lowest cost. Our control sampling relies on efficient evaluation of MMD term to retain online performance. Thus, in the next section, we show how MMD evaluation for a given \mathbf{u}_t can be reduced to computing matrix-matrix products.

B. Matrix Representation for MMD

The algebraic expression for μ_{p_h} can be derived in the following manner

$$\mu_{p_h} = \sum_{i=0}^{i=N} \sum_{j=0}^{j=N} \alpha_i \beta_j k(\mathbf{h}_{ij}, .)$$
(12)

where

$$h_{ij} = h(\mathbf{x}_t^i, \theta_t^i, \mathbf{u}_t, \mathbf{x}_{o,t}^j, \mathbf{v}_{o,t}^j)$$
(13)

and α_i, β_j are constants. Typically, if we draw I.I.D samples, then we have $\alpha_i = \beta_j = \frac{1}{n}$. However, as shown in [8], [7], these constants can be chosen in a clever way to re-weight the importance of each samples leading to sample efficiency. The function k(.,.) is the so-called kernel operator, which in our implementation as Radial Basis Function. That is, $k(\mathbf{c}_1, \mathbf{c}_2) = exp(-\gamma \|\mathbf{c}_1 - \mathbf{c}_2\|_2^2)$ for some arbitrary vectors $\mathbf{c}_1, \mathbf{c}_2$.

As clear, μ_{p_h} is formed by first drawing *n* samples each of robot position/heading $(\mathbf{x}_t^i, \theta_t^i)$ and obstacle position/velocity $((\mathbf{x}_{o,t}^j, \mathbf{v}_{o,t}^j))$ distribution and then evaluating h(.) over all the possible sample pairs. The function k(.) represents the feature map associated with the RBF kernel. We can represent (12) in the following more compact form, wherein a_p denotes the p^{th} element of the vector \mathbf{a}

$$\mu_{p_h} = \sum_{p=1}^{p=N^2} a_p k(\mathbf{h}_p, .), \mathbf{h}_p = \begin{bmatrix} h_{11} \\ h_{12} \\ \vdots \\ h_{nn} \end{bmatrix}, \mathbf{a} = \begin{bmatrix} \alpha_1 \beta_1 \\ \alpha_1 \beta_2 \\ \vdots \\ \alpha_n \beta_n \end{bmatrix}$$
(14)

Following a similar approach, we can define $\mu_{p_{\delta}}$ as

$$\mu_{p_{\delta}} = \sum_{q=1}^{q=N^2} b_q k(0,.) \tag{15}$$

for some constant vector **b**. Note that (15) exploits the fact that the samples from a Dirac-Delta distribution are all zeros.

With respect to the above definition, we can expand (11) as

$$|\mu_{p_h} - \mu_{P_\delta}||_2^2 = \mathbf{M}_{cc} - 2\mathbf{M}_{c0} + \mathbf{M}_{00}$$
(16a)

where,
$$\mathbf{M}_{cc} = \langle \mu_{p_h}, \mu_{p_h} \rangle$$
 (16b)

$$\mathbf{M}_{c0} = \langle \mu_{p_h}, \mu_{P_\delta} \rangle \tag{16c}$$

$$\mathbf{M}_{00} = \langle \mu_{P_{\delta}}, \mu_{P_{\delta}} \rangle \tag{16d}$$

From equation 14 and 15, we get the following

A 72

$$\mathbf{M}_{cc} = \langle \sum_{p=1}^{p=N^2} \mathbf{a}_p k(\mathbf{h}_p, .), \sum_{p=1}^{p=N^2} \mathbf{a}_p k(\mathbf{h}_p, .) \rangle$$
(17a)

$$\mathbf{M}_{c0} = \langle \sum_{p=1}^{p=N^2} \mathbf{a}_p k(\mathbf{h}_p, .) \sum_{q=1}^{q=N^2} \mathbf{b}_q k(0, .) \rangle$$
(17b)

$$\mathbf{M}_{00} = \langle \sum_{q=1}^{q=N^2} \mathbf{b}_q k(0,.), \sum_{q=1}^{q=N^2} \mathbf{b}_q k(0,.) \rangle$$
(17c)

Applying kernel trick on the above equations, we get

$$\mathbf{M}_{cc} = \mathbf{a}_k^T \mathbf{K}_{cc} \mathbf{a}_k \tag{18a}$$

$$\mathbf{M}_{c0} = \mathbf{a}_k^T \mathbf{K}_{c0} \mathbf{b}_k \tag{18b}$$

$$\mathbf{M}_{00} = \mathbf{b}_k^T \mathbf{K}_{00} \mathbf{b}_k \tag{18c}$$

$$l_{dist}(p_h, p_\delta) = \mathbf{a}_k^T \mathbf{K}_{cc} \mathbf{a}_k + \mathbf{a}_k^T \mathbf{K}_{c0} \mathbf{b}_k + \mathbf{b}_k^T \mathbf{K}_{00} \mathbf{b}_k^T \quad (18d)$$

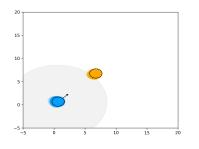
 \mathbf{K}_{cc} , \mathbf{K}_{c0} and \mathbf{K}_{00} are the kernel matrices and are defined as:

$$\mathbf{K}_{cc} = \begin{bmatrix} k(h_{11}, h_{11}) & k(h_{11}, h_{12}) & \dots & k(h_{11}, h_{nn}) \\ k(h_{12}, h_{11}) & k(h_{12}, h_{12}) & \dots & k(h_{12}, h_{nn}) \\ \vdots & \vdots & \vdots & \vdots \\ k(h_{nn}, h_{11}) & k(h_{nn}, h_{12}) & \dots & k(h_{nn}, h_{nn}) \end{bmatrix}$$
(19a)
$$\mathbf{K}_{c0} = \begin{bmatrix} k(h_{11}, 0) & k(h_{11}, 0) & \dots & k(h_{11}, 0) \\ k(h_{12}, 0) & k(h_{12}, 0) & \dots & k(h_{12}, 0) \\ \vdots & \vdots & \vdots & \vdots \\ k(h_{nn}, 0) & k(h_{nn}, 0) & \dots & k(h_{nn}, 0) \end{bmatrix}$$
(19b)
$$\mathbf{K}_{00} = \mathbf{1}_{N^2 x N^2}$$
(19c)

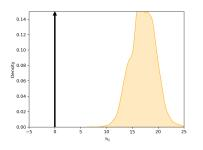
The computation time of evaluating MMD or l_{dist} depends mainly on the computation time of the upper triangle of the symmetric matrix \mathbf{K}_{cc} as the matrix \mathbf{K}_{00} is a set of ones, and \mathbf{K}_{c0} is a column matrix.

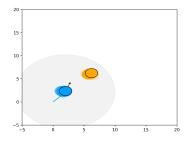
V. RESULTS AND DISCUSSION

Implementation Details: All the simulations were carried out on a desktop in Python. The CPU and GPU used were AMD Ryzen 5 3500 and NVIDIA 1660 Super respectively. We queried 100 samples each of robot and obstacle's position and velocity from their distribution to construct the MMD l_{dist} term in optimization (9)-(10). We reiterate that we

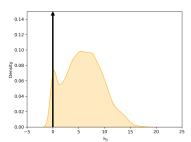


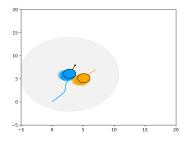
(a) Beginning of collision avoidance. The VO constraint violation distribution is very far from Dira-Delta.





(b) As avoidance maneuver begins, some part of the VO constraint violation distribution coincides with the Dirac Delta Distribution





(c) Towards the end of the collision avoidance maneuver, the distribution of the VO constraint violations becomes close to that of the Dirac-Delta

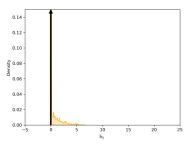
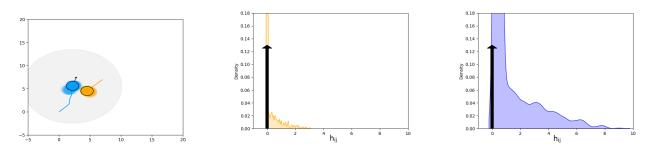
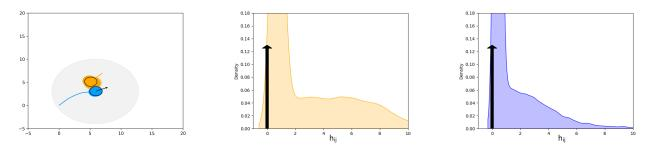


Fig. 3: Validation of distribution matching interpretation of CCO.



(a) Favorable homotopy chosen by the robot (b) Corresponding VO constraint violation (c) Corresponding VO constraint violation distribution under Gaussian approximation



(d) Un-favorable homotopy chosen by the (e) Corresponding VO constraint violation (f) Corresponding VO constraint violation distribution under Gaussian approximation

Fig. 4: These figures illustrate how better favourable homotopy selection will lead to better distribution matching and hence, larger number of samples will be avoided

don't assume any knowledge on the parametric form for the underlying distribution. We used a fixed set of 625 discrete control inputs to compute the one that led to the lowest value for the cost (9). We used $\gamma = 0.1$ in RBF kernel definition. In all the plots demonstrating qualitative results in the form of robot and obstacle trajectories, the blue circle represents the robot's actual position, the yellow circle represents the obstacles' position, and the lighter shade circles surrounding both of them represent the underlying uncertainty in position. Extensive qualitative results and the code can be found at https://github.com/anishgupta31296/MMD-with-Dirac-Delta-Distribution.

Baselines: We call our approach MMD Non-Gaussian when comparing against the following baselines:

- **MMD-Gaussian**: This baseline follows the same approach of distribution matching in RKHS through MMD. The only difference with our approach is that it computes a Gaussian approximation of the motion and perception noise.
- **KLD**: This baseline from [7] also follows the interpretation of CCO as a distribution matching problem. But it differs from our approach in the following respects. First, it fits a Gaussian Mixture Model to the noise distribution. Second, it works with the distribution of VO constraints, while our approach uses the distribution of violations.
- **PVO** : This baseline from [20] proposed a deterministic reformulation of the chance constraints over VO presented in (6b). However, it requires computing the Gaussian approximation of motion and perception noise.

A. Validating Distribution Matching Interpretation

Fig.3 shows a simple scenario where a robot has an imminent head-on collision with an obstacle. Fig.3a shows at the start of the collision avoidance maneuver, the distribution of VO constraint violation is entirely on the right of zero. As the robot computes collision avoidance maneuver by solving (9)-10, the constraint violations (almost) converge to the Dirac-Delta distribution.

B. Analyzing the Choice of Homotopies

This section presents the most important empirical result of our paper. We consider a benchmark with a single obstacle as shown in Fig.4 to analyze two key questions. First, how is the choice of homotopy related to the distribution of constraint violations for a biased non-Gaussian distribution and its Gaussian approximation. Second, we intend to study the effectiveness of our MMD Non-Gaussian approach in ensuring the selection of favorable homotopies during collision avoidance. To these ends, we sampled two control actions for the scenario shown in Fig.4 which results in the robot passing the obstacle from different sides. Clearly, Fig.4a is the favorable homotopy in this scenario while that shown in Fig.4d leads to a large overlap between the robot and obstacle position uncertainty. Fig.4b shows the distribution of constraint violations for the control input that

TABLE II

| Method | Computation Time(s) | Success-Rate(%) |
|------------------|---------------------|-----------------|
| MMD Non-Gaussian | 0.06 | 95.5 |
| MMD Gaussian | 0.07 | 72 |
| PVO | 0.03 | 89 |
| KLD(GMM-fit) | 0.06(1.44) | 82 |

leads to the favorable homotopy for the true non-Gaussian distribution. It can be seen that the distribution of violation is very close to the ideal Dirac-Delta distribution. Now, contrast this with Fig.4e that recreates the constraint violation distribution for the control input leading to unfavorable homotopy. We can clearly see a stark difference between Fig.4b and 4e. Now, we hypothesize that any planner that can capture the true distribution of constrint violation for a given control input can easily distinguish between a favorable and unfavorable homotopy. We will soon discuss how our MMD Non-Gaussian planner in fact fits this description. But before that, we turn our attention to Fig4c and 4f that presents the distribution of constraint violations under Gaussian approximation of the noise. As it can be seen, both favorable and un-favorable homotopy shows similar spread of the distribution mass to the right of zero. In other words, the Gaussian approximation erroneously has made both homotopies equally bad/good. As a result, it is not possible to reliably distinguish between favorable and unfavorable homotopies.

To further strengthen our claims, we design one more experiment. In Fig.5, we take a Gaussian distribution and then gradually make it more and more biased and multimodal. We simulate the single obstacle avoidance benchmark of Fig.4 for all these noise distributions added to motion and perception. We perform 100 Monte-Carlo runs for each noise distribution using our MMD Non-Gaussian planner. Fig.6a shows the percentage of times the robot chooses homotopy of Fig.4a over that of Fig.4d. When the actual noise is Gaussian, the robot randomly chooses either homotopy. In fact for Gaussian noise, there is no real benefit provided by one homotopy over another. But as the noise becomes more and more non-Gaussian, we can clearly see a pattern emerge where the favorable homotopy is overly preferred by our planner. In contrast when we make a Gaussian approximation of the true uncertainty, this pattern is lost, as shown in Fig.6b. Under Gaussian approximation, the robot always chooses the homotopies randomly.

Fig.6c and 6d co-relates the right choice of homotopy to collision percentages and control cost. When the underlying noise is Gaussian, both MMD Non-Gaussian and MMD Gaussian performs similar. But as the distribution departs from Gaussian assumptions, the former outperforms the latter in both collision-rate and control costs.

C. Quantitative Comparisons

In this section, we compare our MMD Non-Gaussian formulation with MMD Gaussian, KLD and PVO baselines defined in the beginning of section V. The comparisons

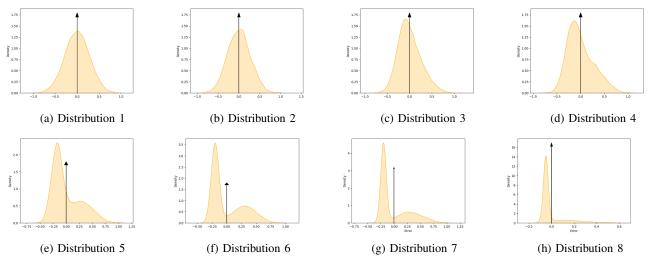




Fig. 5: Gaussian to Multimodel Transition of Distributions




(a) This bar plot depicts the

tributions

Gaussian to Non-Gaussian (b) This bar plot depicts the frehomotopy with our approach homotopy avoid a provide the field of the second sec MMD Non-Gaussian in a single in case of single obstacle benchmark shown in Fig.4b,4c using (c) Effect of non-gaussian na-Fig.4b,4c under the noise dis-tributions from Figure 5. We use 5. We can see the prob can observe the increasing like-lihood of choosing the favor-able benefit able homotopy as we move to-wards non-Gaussian noise dis-tributions





(d) Effect of non-gaussian nature on control costs. The x-axis shows the distribution number from Fig.5

Fig. 6: Quantitative Analysis on non-gaussian nature of distribution. The x-axis shows the distribution number from Fig.5

are shown in the bar plots of Figure 8. Fig.7 presents the trajectories observed in a 5 obstacle benchmark for all the approaches. Our MMD Non-Gaussian is able to leverage the bias of the distribution and guide the robot towards homotopies that goes between the obstacles but vet has minimal overlap of robot and obstacle position uncertainty. In contrast, both MMD Gaussian and PVO that works with Gaussian approximation of noise forces the robot to take a larger detour. This is because the Gaussian approximation over-approximates the spread of the uncertainty on either side of the robot mean position. The KLD method shows a very similar approach since it can fits a complicated a GMM to the motion and perception noise.

Figure 8a compares over L_2 norm of control change over two consecutive instances $\|\mathbf{u}_t - \mathbf{u}_{t-1}\|_2^2$ which can be used to infer the smoothness of a collision avoidance maneuver. Our approach has the lowest change while all other baselines have similar trends. Fig.8b shows the comparison between the deviation that the robot exhibits from an optimal straight line

path to the goal. On an average our approach is 72.84% better than all the other baselines. Finally, we compare how many of the drawn position samples from the robot uncertainty collide with that of the obstacles for all the baselines. This metric serves as a proxy of collision probability. Our approach consistently maintains the percentage value at 5 or less. All other baselines performance varies over the benchmarks and lies between 11 - 28%. This is further reiterated in Table II

Table II compares the computation time for our approach and all the baselines. The PVO approach is the fastest while the rest of the approaches have comparable run-times.

VI. CONCLUSION

The paper used the distribution matching interpretation of CCO to formulate reactive dynamic obstacle avoidance as minimizing the deviation of the distribution of constraint violations from Dirac-Delta. We used this paradigm to analyze how bias in the non-Gaussian motion and perception

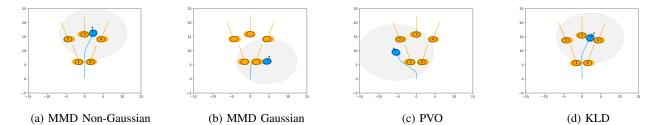


Fig. 7: Collision avoidance using MMD Non-Gaussian and various baselines for 5 obstacle case

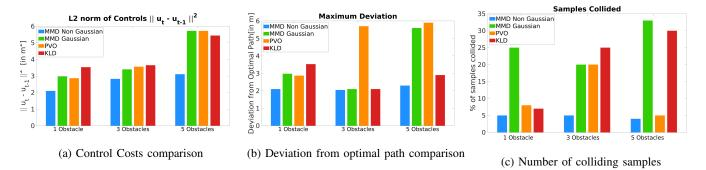


Fig. 8: Quantitative comparison with baselines. Our approach MMD Non-Gaussian outperforms other approaches in smoothness (a), deviation from straight-line path (b) and collision probability (c) metric.

noise can be leveraged to choose favorable homotopies for collision avoidance. We also showed how Gaussian approximation of the uncertainty erroneously makes all homotopies equally bad/good, thus forcing the planner to choose suboptimal motions. We plan to extend our method to an Model Predictive Control setting in future.

REFERENCES

- H. Zhu and J. Alonso-Mora, "Chance-constrained collision avoidance for mavs in dynamic environments," *IEEE Robotics and Automation Letters*, vol. 4, no. 2, pp. 776–783, 2019.
- [2] J. S. Park and D. Manocha, "Efficient probabilistic collision detection for non-gaussian noise distributions," *IEEE Robotics and Automation Letters*, vol. 5, no. 2, pp. 1024–1031, 2020.
- [3] B. Kluge and E. Prassler, "Recursive agent modeling with probabilistic velocity obstacles for mobile robot navigation among humans," in *Autonomous Navigation in Dynamic Environments*. Springer, 2007, pp. 121–134.
- [4] H. Zhu and J. Alonso-Mora, "Chance-constrained collision avoidance for mavs in dynamic environments," *IEEE Robotics and Automation Letters*, vol. 4, no. 2, pp. 776–783, 2019.
- [5] D. M. Rosen and J. J. Leonard, "Nonparametric density estimation for learning noise distributions in mobile robotics," in *1st Workshop on Robust and Multimodal Inference in Factor Graphs, ICRA*, 2013.
- [6] A. Majumdar and V. Pacelli, "Fundamental performance limits for sensor-based robot control and policy learning," *arXiv preprint* arXiv:2202.00129, 2022.
- [7] S. N. J. Poonganam, B. Gopalakrishnan, V. S. S. B. K. Avula, A. K. Singh, K. M. Krishna, and D. Manocha, "Reactive navigation under non-parametric uncertainty through hilbert space embedding of probabilistic velocity obstacles," *IEEE Robotics and Automation Letters*, vol. 5, no. 2, pp. 2690–2697, 2020.
- [8] B. Gopalakrishnan, A. K. Singh, K. M. Krishna, and D. Manocha, "Solving chance-constrained optimization under nonparametric uncertainty through hilbert space embedding," *IEEE Transactions on Control Systems Technology*, 2021.
- [9] S. S. Harithas, R. D. Yadav, D. Singh, A. K. Singh, and K. M. Krishna, "Cco-voxel: Chance constrained optimization over uncertain voxel-grid representation for safe trajectory planning," *arXiv preprint arXiv:2110.02904*, 2021.

- [10] B. Gopalakrishnan, A. K. Singh, M. Kaushik, K. M. Krishna, and D. Manocha, "Prvo: Probabilistic reciprocal velocity obstacle for multi robot navigation under uncertainty," in *Intelligent Robots and Systems* (*IROS*), 2017 IEEE/RSJ International Conference on. IEEE, 2017, pp. 1089–1096.
- [11] B. Gopalakrishnan, A. K. Singh, and K. Krishna, "Closed form characterization of collision free velocities and confidence bounds for non-holonomic robots in uncertain dynamic environments," in 2015 IEEE/RSJ International Conference on Intelligent Robots and Systems (IROS), 2015, pp. 4961–4968.
- [12] S. Boyd and A. Mutapcic, "Stochastic subgradient methods," *Lecture Notes for EE364b, Stanford University*, 2008.
- [13] L. Blackmore, M. Ono, A. Bektassov, and B. C. Williams, "A probabilistic particle-control approximation of chance-constrained stochastic predictive control," *IEEE transactions on Robotics*, vol. 26, no. 3, pp. 502–517, 2010.
- [14] A. Mesbah, S. Streif, R. Findeisen, and R. D. Braatz, "Stochastic nonlinear model predictive control with probabilistic constraints," in 2014 American control conference. IEEE, 2014, pp. 2413–2419.
- [15] B. Luders, M. Kothari, and J. How, "Chance constrained rrt for probabilistic robustness to environmental uncertainty," in AIAA guidance, navigation, and control conference, 2010, p. 8160.
- [16] B. G. Lindsay and P. Basak, "Moments determine the tail of a distribution (but not much else)," *The American Statistician*, vol. 54, no. 4, pp. 248–251, 2000.
- [17] U. K. R. Nair, A. Gupta, D. A. S. Kiran, A. Shrihari, V. Shah, A. K. Singh, and K. M. Krishna, "Non holonomic collision avoidance under non-parametric uncertainty: A hilbert space approach," in 2021 European Control Conference (ECC), 2021, pp. 675–681.
- [18] P. Fiorini and Z. Shiller, "Motion planning in dynamic environments using velocity obstacles," *The International Journal of Robotics Research*, vol. 17, no. 7, pp. 760–772, 1998.
- [19] J. van den Berg, Ming Lin, and D. Manocha, "Reciprocal velocity obstacles for real-time multi-agent navigation," in 2008 IEEE International Conference on Robotics and Automation, May 2008, pp. 1928– 1935.
- [20] B. Gopalakrishnan, A. K. Singh, and K. M. Krishna, "Closed form characterization of collision free velocities and confidence bounds for non-holonomic robots in uncertain dynamic environments," in *Intelligent Robots and Systems (IROS), 2015 IEEE/RSJ International Conference on.* IEEE, 2015, pp. 4961–4968.