Semantic Data Augmentation based Distance Metric Learning for Domain Generalization

Mengzhu Wang* Alibaba Group Beijing, China wangmengzhu.wmz@alibabainc.com

Jianlong Yuan*
Alibaba Group
Beijing, China
gongyuan.yjl@alibaba-inc.com

Qi Qian Alibaba Group Beijing, China qi.qian@alibaba-inc.com

Zhibin Wang[†]
Alibaba Group
Beijing, China
zhibin.waz@alibaba-inc.com

Hao Li Alibaba Group Beijing, China lihao.lh@alibaba-inc.com

ABSTRACT

Domain generalization (DG) aims to learn a model on one or more different but related source domains that could be generalized into an unseen target domain. Existing DG methods try to prompt the diversity of source domains for the model's generalization ability, while they may have to introduce auxiliary networks or striking computational costs. On the contrary, this work applies the implicit semantic augmentation in feature space to capture the diversity of source domains. Concretely, an additional loss function of distance metric learning (DML) is included to optimize the local geometry of data distribution. Besides, the logits from cross entropy loss with infinite augmentations is adopted as input features for the DML loss in lieu of the deep features. We also provide a theoretical analysis to show that the logits can approximate the distances defined on original features well. Further, we provide an in-depth analysis of the mechanism and rational behind our approach, which gives us a better understanding of why leverage logits in lieu of features can help domain generalization. The proposed DML loss with the implicit augmentation is incorporated into a recent DG method, that is, Fourier Augmented Co-Teacher framework (FACT). Meanwhile, our method also can be easily plugged into various DG methods. Extensive experiments on three benchmarks (Digits-DG, PACS and Office-Home) have demonstrated that the proposed method is able to achieve the state-of-the-art performance.

CCS CONCEPTS

• Networks → Network architectures; Network design principles.

Permission to make digital or hard copies of all or part of this work for personal or classroom use is granted without fee provided that copies are not made or distributed for profit or commercial advantage and that copies bear this notice and the full citation on the first page. Copyrights for components of this work owned by others than ACM must be honored. Abstracting with credit is permitted. To copy otherwise, or republish, to post on servers or to redistribute to lists, requires prior specific permission and/or a fee. Request permissions from permissions@acm.org.

MM '22, October 10–14, 2022, Lisboa, Portugal © 2022 Association for Computing Machinery. ACM ISBN 978-1-4503-9203-7/22/10...\$15.00 https://doi.org/10.1145/3503161.3547866

KEYWORDS

domain generalization; semantic augmentation; distance metric learning; FACT

ACM Reference Format:

Mengzhu Wang*, Jianlong Yuan*, Qi Qian, Zhibin Wang[†], and Hao Li. 2022. Semantic Data Augmentation based Distance Metric Learning for Domain Generalization. In *Proceedings of the 30th ACM International Conference on Multimedia (MM '22), October 10–14, 2022, Lisboa, Portugal.* ACM, New York, NY, USA, 9 pages. https://doi.org/10.1145/3503161.3547866

1 INTRODUCTION

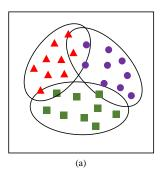
With the rapid development of deep neural networks [22, 39, 53], the performance of many essential tasks in multimedia [51, 52, 54, 55] has been dramatically improved. However, the domain shift problem [46?], where the training (source domain) and test (target domain) datasets follow different distributions, is still challenging for deep learning. It is due to the fact that deep learning is easy to fit the training set with an over-parameterization neural network. The overfitting phenomenon makes the generalization to the test set from a different distribution intractable. For example, a model trained on a dataset collected from clear weather may perform poorly and unexpectedly on another dataset collected from foggy or snowy weather.

To address the domain shift problem, domain adaptation [5, 28, 38, 42] commits to bridging the difference between the source domain and target domain with the assistance of labeled source samples but unlabeled target ones. However, in many practical applications, the unlabeled target samples are unavailable or unseen. A more realistic research topic, domain generalization (DG), is therefore intensively studied [16, 19, 43, 59]. DG aims to leverage one or more different but related source domains to obtain an applicable model that could be generalized into an unseen target domain.

Recent studies on DG [26, 33, 49] indicate that the performance mainly depends on the number of diverse source samples. To this end, existing DG approaches usually utilize generative adversarial networks (GANs) [59] or adaptive instance normalization (AdaIN) [59] to synthesize unseen samples and improve the diversity of source domains accordingly. However, GANs-based DG models are difficult to be optimized. Besides, the discrimination

 $^{^*}$ Equal Contribution.

[†]Corresponding author.



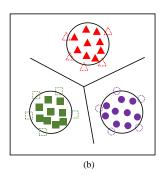


Figure 1: (a) Data distribution by CE loss; (b) Our method, where the dashed samples represent our augmented samples.

ability of augmented samples generated by AdaIN-based DG methods is poor for instance normalization procedure throws away discriminative information.

Besides, many DG methods have variants of cross entropy (CE) loss for optimization, which is hard to capture the intra-class variance [31]. Therefore, some method proposes to include an additional loss from distance metric learning (DML) to learn fine-grained patterns within each class [7]. Compared with the CE loss, that of DML focuses on optimizing the local geometry of data distribution, which can obtain informative representations to model the variance in each class. The DML loss can improve the performance of DG substantially [7] while the augmentation strategy has less been investigated for DML in DG.

Inspired by recent study on data augmentation [45], this paper utilizes the semantic direction based data augmentation in feature space for DG to improve the diversity of source domains. Specifically, there are many semantic directions in the deep feature space based on the intriguing observation that the features are usually linearized [17, 45]. Therefore, we translate a sample in source domain (s) along these semantic directions to produce more augmented samples with the same class label but different semantics as in ISDA [45]. For example, we use the semantic direction corresponding to the semantic translation of "lipstick", to realize data augmentation for the feature of a person without "lipstick", then the produced samples belong to the same person but with lipstick. Compared with the conventional augmentation in input space, the semantic augmentation in feature space is more effective to generate diverse examples with the large variance for DG.

However, feature augmentation strategy of ISDA [45] is only for CE loss on classification. It perturbs the logits defined by deep features and a decoupled fully-connected (FC) layer with the semantic directions from the corresponding covariance matrix. Considering that the distance in DML is defined on pairs of original examples, the coupled variables make applying the semantic augmentation for a DML loss in DG challenging. By further investigating the structure of CE loss, our analysis shows that the distance between pairs of examples with deep features can be approximated well by that with logits from CE loss. Therefore, we propose to apply the logits with semantic augmentation as input features for an arbitrary DML loss in DG. This strategy is simple yet effective to augment

deep features sufficiently with semantic direction for DML and improve the generalization of DG accordingly. Fig. 1 (b) illustrates the proposed method. With the implicit augmentation for DML, the learned model can capture the intra-class variance better.

To verify the effectiveness of the proposed method, we apply a recent work Fourier Augmented Co-Teacher (FACT) [48] as a baseline DG method and include an additional DML loss with the proposed semantic augmentation strategy for it. Our experimental results have demonstrated that DML with semantic augmentation can effectively improve the domain generalization ability. In a nutshell, our main contributions are summarized as follows:

- A novel implicit semantic augmentation strategy is proposed for DML in DG. Concretely, the logits with semantic augmentation is applied as input features for the DML loss in lieu of the original deep features. The theoretical analysis shows that the logits can approximate the distances defined on original features well but is much easier to be augmented by infinite augmentations in feature space.
- It is noteworthy that our method relies entirely on the backbone network for its implementation and computation, which makes it easy to implement, as well as computationally efficient.
- Extensive empirical evaluations on several competitive benchmarks including Digits-DG, PACS and Office-Home demonstrate that our method improves the baseline model by significant margins.

2 RELATED WORK

2.1 Domain Adaptation

Semi-supervised domain adaptation methods work by imposing constraints on unlabeled or lightly labeled target domains. For instance, Ao *et al.* [1] align source and target domains by generating pseudo-labels on the unlabeled data of the target domain. Donahue *et al.* [6] transferred knowledge by establishing similarity graph constraints on partial data of unlabeled target domain and using a projected model transfer method. Satio *et al.* [34] estimated class-specific prototypes with sparsely labeled examples of the target domain through an adversarial learning method. Yao *et al.* [56] combine subspace learning and semi-supervised learning into the domain adaptation problem to learn a subspace so that the data distribution of different domains is basically matched after mapping to this subspace.

In unsupervised domain adaptation, most methods perform feature alignment between source and target domains. To this end, PFAN [4] aligns discriminative features across domains by exploiting the intra-class discriminative feature of the target domain efficiently. CORAL [38] minimizes the distance between the two domains by the covariance matrices. CyCADA [10] adapts the domains by specifying the transfer between domains through a specific discriminative training task and avoiding divergence by enforcing coherence of relevant semantics before and after adaptation, resulting in spatial alignment of generated images and spatial alignment of latent representations. Recently, data augmentation [12, 18] is another generative stream that can enhance the diversity of the source domain. Inspired by data augmentation, TSA [18] augment

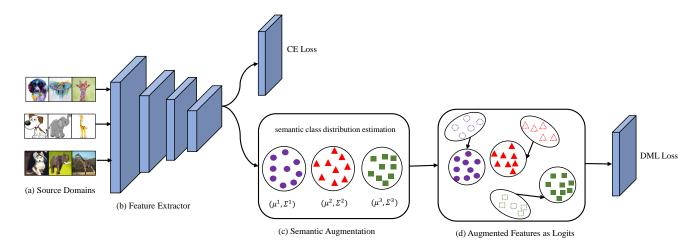


Figure 2: We augment the source features based on the mean and covariance of the intra-class features. We can also replace the original features with the logits from the semantic augmentation instead of explicitly generating augmented features. Our methods can achieve meaningful semantic transformation as shown by the augmented source features with different shapes, colors, and backgrounds.

source features with random directions sampled from the distribution class-wisely. LTIR [12] uses a style transfer algorithm to diversity the textures of the synthesized images. Our method is related to domain randomization which tries to generate diverse source domains. However, they are not suitable for domain generalization as the target domain is not available. On contrary, our method is able to leverage domain randomization to solve the problem of DML and improve the diversity of the features.

2.2 Domain Generalization

Domain Generalization (DG) [9, 19, 24, 32, 36, 59] aims to extract knowledge from multiple source domains so that it can generalize well to unseen target domains. Unlike UDA, target domain data is not accessible during training, which makes the task more challenging than UDA. Moreover, the conditional distributions of multiple source domains are not the same. Early DG research mainly exploits the idea of distribution alignment in domain adaptation to learn domain-invariant features through kernel methods [9, 24] or domain adversarial learning [16, 19, 36]. Later on, most DG methods try to learn the domain invariant representation and leverage data augmentation to expand the diversity of the source domain. The key idea behind the former category is to learn a domain-invariant feature by reducing the difference between representations from multiple source domains. Different from these methods, we strive to explore the class distribution as a composite representation to expand the diversity of the class. We propose to leverage the implicit semantic augmentation strategy for DML in DG.

3 THE PROPOSED METHOD

3.1 Domain Generalization with Distance Metric Learning

For the domain generalization (DG) task, there are multiple datasets of K source domains $\mathcal{D} = \{\mathcal{D}_1, \mathcal{D}_2, \dots, \mathcal{D}_K\}$ for training. Each

dataset \mathcal{D}_i contains a set of images $X^i = \{x_1^i, x_2^i, \dots, x_{n_i}^i\}$ with the corresponding set of class labels $Y^i = \{y_1^i, y_2^i, \dots, y_{n_i}^i\}$, where n_i is the number of images in the i^{th} dataset, and $y_{n_i}^i \in \{1, \dots, C\}$, where all the datasets share the same label space. DG aims to train a network that can generalize to the unseen target domain well. Many sophisticated methods [48] have been developed for DG task and the optimization problem can be written as

$$\min_{\theta} \sum_{i} \mathcal{L}_{DG} \left(X^{i}, Y^{i}; \theta \right) \tag{1}$$

Cross entropy (CE) loss is widely applied in \mathcal{L}_{DG} to obtain discriminative models as

$$\mathcal{L}_{CE}(\boldsymbol{W}, \boldsymbol{b}) = -\log \frac{e^{\boldsymbol{w}_{y_i}^{\mathrm{T}} f_i + b_{y_i}}}{\sum_{i=1}^{C} e^{\boldsymbol{w}_{j}^{\mathrm{T}} f_i + b_{j}}}$$
(2)

where $b = [b_1, ..., b_C]^T \in \mathcal{R}^C$ and $W = [w_1, ..., w_C]^T \in \mathcal{R}^{C \times d}$ are the biases and weight matrix corresponding to the final connected layer, respectively.

However, cross entropy loss is hard to capture the intra-class variance [31], which is important for generalizing learned models to the unseen domain. To preserve the diversity within each class, a loss function for distance metric learning (DML) can be included for DG [7] and the problem can be cast as

$$\min_{\theta} \sum_{i} \mathcal{L}_{DG}(X^{i}, Y^{i}; \theta) + \alpha \mathcal{L}_{DML}(X^{i}, Y^{i}; \theta)$$
 (3)

Unlike cross entropy loss which pulls all examples from the same class together, DML optimizes the distribution of nearest neighbors for an anchor example, which is flexible to model the intra-class variance.

Despite the success of DML in DG, augmentation, especially the augmentation in semantic space, has been less investigated for DML. Different from cross entropy loss, many DML losses are defined on triples consisting of original examples, which makes the semantic augmentation challenging. Inspired by the augmentation for classification, we develop a novel strategy for implicit data augmentation in DML to improve the performance of DG.

3.2 Semantic Data Augmentation for Classification

First, we briefly review the semantic augmentation for classification [45]. Compared with augmentation in the original input space, that in feature space can be more effective. The main challenge is to obtain appropriate translation directions in the feature space. To alleviate the challenge, In the proposed algorithm, ISDA [45] samples random vectors from a multivariate normal distribution, using the eigenmeans of the source domain as the mean and the covariance matrix for each class conditioned by the source domain. It is possible to discover a wide range of meaningful semantic translation directions by doing so.

Concretely, we begin the analysis by explicitly augmenting each f_i at M times to form an augmented feature set $\left\{\left(f_i^1,y_i\right),\ldots,\left(f_i^M,y_i\right)\right\}_{i=1}^N$ of size MN, where f_i^m is the m^{th} sample of augmented features for sample x_i . With the multi-augmentation, the network for discrimination can be optimized by minimizing the cross-entropy loss as

$$\mathcal{L}_{M}(\theta) = \frac{1}{N} \sum_{i=1}^{N} \frac{1}{M} \sum_{n=1}^{M} -\log \left(\frac{e^{\mathbf{w}_{ij}^{\mathrm{T}} f_{i}^{m} + b_{y_{i}}}}{\sum_{i=1}^{C} e^{\mathbf{w}_{i}^{\mathrm{T}} f_{i}^{m} + b_{j}}} \right)$$
(4)

Then, when $M \to \infty$, the CE loss under all possible augmented features can be obtained by the following formulation:

$$\mathcal{L}_{\infty}(\theta \mid \Sigma) = \frac{1}{N} \sum_{i=1}^{N} \mathrm{E}_{f_i} \left[-\log \left(\frac{e^{\mathbf{w}_{J_i}^{\mathrm{T}}} f_i + b_{y_i}}{\sum_{i=1}^{C} e^{\mathbf{w}_{J}^{\mathrm{T}}} f_i + b_{j}} \right) \right]$$
 (5)

Then, according to the Jensen's inequality $E[\log X] \le \log E[X]$, as the logarithmic function $\log(\cdot)$, the Eqn. 5 can be written as

$$\mathcal{L}_{\infty}(\theta \mid \Sigma) = \frac{1}{N} \sum_{i=1}^{N} \log \left(\sum_{j=1}^{C} \mathbf{E}_{f_{i}} \left[e^{\boldsymbol{v}_{jy_{i}}^{\mathrm{T}} f_{i} + (b_{j} - b_{y_{i}})} \right] \right)$$

$$\leq \frac{1}{N} \sum_{i=1}^{N} \log \left(\sum_{j=1}^{C} \mathbf{E}_{f_{i}} \left[e^{\boldsymbol{v}_{jy_{i}}^{\mathrm{T}} f_{i} + (b_{j} - b_{y_{i}})} \right] \right)$$

$$= \frac{1}{N} \sum_{i=1}^{N} \log \left(\sum_{j=1}^{C} e^{\boldsymbol{v}_{jy_{i}}^{\mathrm{T}} f_{i} + (b_{j} - b_{y_{i}}) + \frac{\lambda}{2} \boldsymbol{v}_{jy_{i}}^{\mathrm{T}} \Sigma_{y_{i}} \boldsymbol{v}_{jy_{i}}} \right).$$
(6)

where $v_{jy_i}^{\mathrm{T}} = \mathbf{w}_{j}^{\mathrm{T}} - \mathbf{w}_{y_i}^{\mathrm{T}}, v_{jy_i}^{\mathrm{T}} f_i + (b_j - b_{y_i}) \sim N(v_{jy_i}^{\mathrm{T}} f_i + (b_j - b_{y_i}), \lambda v_{jy_i}^{\mathrm{T}} \Sigma_{y_i} v_{jy_i})$, and Σ_{y_i} comes from ISDA [45].

The feature augmentation strategy is effective for classification with cross entropy loss. However, the semantic augmentation for DML is more challenging and we will elaborate the strategy to augment features implicitly in the next subsection.

3.3 Semantic Data Augmentation for DML

According to the analysis above, the decoupled FC layer makes the semantic augmentation from infinite augmentations feasible. However, many DML losses optimize triplets that only contain original examples. Given a triplet (x_i, x_j, x_k) , where x_i and x_j share

the same label and x_k is from a different class, DML aims to refine representations such that

$$||f(x_i) - f(x_k)||_2^2 - ||f(x_i) - f(x_j)||_2^2 \ge \delta$$
 (7)

where δ is a pre-defined margin. Given a set of triplets $\{(x_i^t, x_j^t, x_k^t)\}$, the corresponding loss can be written as

$$\mathcal{L}_{DML}(\theta) = \sum_{t} [\|f(x_i^t) - f(x_j^t)\|_2^2 - \|f(x_i^t) - f(x_k^t)\|_2^2 + \delta]_+$$
(8)

where []+ denotes the hinge loss.

Compared with the cross entropy loss in Eqn. 5, the coupled features of examples make it hard to apply ISDA for DML directly. To incorporate the semantic augmentation for DML, we first analyze the structure of CE loss. Given the representation of the i-th example, the similarity to the j-th class is computed as logits in CE loss

$$s_{i,j} = \mathbf{w}_i^{\mathrm{T}} f_i + b_j \tag{9}$$

and the vector $s_i = [s_{i,1}, \dots, s_{i,C}]^{\top}$ denotes the similarity to different classes. According to the analysis in [30], the similarity vector also demonstrates a good approximation for the full pairwise similarity matrix from the perspective of Nyström method [47]. Inspired by the previous work, we propose to apply logits as features for DML. The distance between pairs of examples can be well bounded by logits as illustrated in the following theorem.

THEOREM 1. Let f_i and s_i denote the deep features and similarity vector generated from deep features as in Eqn. 9 for the *i*-th example, respectively. Assuming the norm of representations is bounded as $||f_i||_2 \le c$, we have

$$||s_{i} - s_{j}||_{2}^{2} - 4c^{2}||UU^{\top} - WW^{\top}||_{2} \le ||f_{i} - f_{j}||_{2} \le ||s_{i} - s_{j}||_{2}^{2} + 4c^{2}||UU^{\top} - WW^{\top}||_{2}$$
(10)

where $U \in \mathbb{R}^{d \times k}$ denotes the SVD decomposition for the feature matrix $[f_1, \dots, f_N] = U \Sigma V^{\top}$.

PROOF. We omit the bias term for brevity. First, with the definition of SVD decomposition, we have

$$||f_i - f_j||_2^2 = f_i^{\top} f_i - 2f_i^{\top} f_j + f_j^{\top} f_j$$

$$= f_i^\top (UU^\top - \boldsymbol{W}\boldsymbol{W}^\top) f_i - 2 f_i^\top (UU^\top - \boldsymbol{W}\boldsymbol{W}^\top) f_j$$

$$+ f_j^\top (UU^\top - \boldsymbol{W}\boldsymbol{W}^\top) f_j + f_i^\top \boldsymbol{W} \boldsymbol{W}^\top f_i - 2 f_i^\top \boldsymbol{W} \boldsymbol{W}^\top f_j + f_j^\top \boldsymbol{W} \boldsymbol{W}^\top f_j$$

$$= \|s_i - s_j\|_2^2 + f_i^\top (UU^\top - \boldsymbol{W}\boldsymbol{W}^\top) f_i - 2f_i^\top (UU^\top - \boldsymbol{W}\boldsymbol{W}^\top) f_j$$

$$+ f_j^{\mathsf{T}} (UU^{\mathsf{T}} - WW^{\mathsf{T}}) f_j \tag{11}$$

With the bounded norm for f_i and f_j , the desired result can be obtained by Cauchy–Schwarz inequality

$$||f_i - f_j||_2^2 \ge ||s_i - s_j||_2^2 - 4c^2 ||UU^\top - WW^\top||_2$$
 (12)

and

$$||f_i - f_j||_2^2 \le ||s_i - s_j||_2^2 + 4c^2 ||UU^\top - WW^\top||_2$$
 (13)

Remark. Note that W denotes the FC layer and contains proxies for different classes. Therefore, an ideal network can have orthogonal class proxies and representations of examples such as the rank k = C and $||UU^{\top} - WW^{\top}||_2 = 0$ when w_j has the unit norm. Theorem 1 implies that the logits s_i can be a good substitute for deep features if the model is optimized appropriately.

With the logits as features, the loss function for DML can be defined as

$$\mathcal{L}_{DML}(\theta) = \sum_{t} [\|s_i^t - s_j^t\|_2^2 - \|s_i^t - s_k^t\|_2^2 + \delta]_+ \tag{14}$$

Now, we investigate the cross entropy loss with ISDA. By augmenting examples in feature space, CE loss with ISDA can be written as

$$\mathcal{L}_{CE}^{ISDA} = -\log \frac{e^{\boldsymbol{w}_{ij}^{\mathrm{T}} f_i + b_{y_i}}}{\sum_{i=1}^{C} e^{\boldsymbol{w}_{ij}^{\mathrm{T}} f_i + b_j + \frac{\lambda}{2} \boldsymbol{v}_{jy_i}^{\mathrm{T}} \sum_{y_i} \boldsymbol{v}_{jy_i}}}$$
(15)

Compared with the conventional CE loss, the logits for the negative class is augmented in the feature space with the covariance matrix. Hence, we have the logits as

$$s_{i,j}^{ISDA} = \begin{cases} \mathbf{w}_{y_i}^{\mathrm{T}} f_i + b_{y_i} & j = i \\ \mathbf{w}_{j}^{\mathrm{T}} f_i + b_j + \frac{\lambda}{2} \mathbf{v}_{jy_i}^{\mathrm{T}} \Sigma_{y_i} \mathbf{v}_{jy_i} & o.w. \end{cases}$$
(16)

By applying the logits $s_i^{ISDA} = [s_{i,1}^{ISDA}, \dots, s_{i,C}^{ISDA}]^{\top}$ as input features for a DML loss, the examples are augmented with semantic directions for DML implicitly.

3.4 Final Objective

With the augmented features, we can define our final objective for effective domain generalization. First, a recent work of Fourier Augmented Co-Teacher (FACT) [48], which leverages fourier phase information and amplitude spectrums to improve the generalization ability, is adapted for the DG loss. FACT consists of three-loss including classification loss, Fourier augmented loss and co-teacher regularization loss. Combining all these losses function together, we can get the objective of FACT as

$$\mathcal{L}_{FACT} = \mathcal{L}_{cls}^{ori} + \mathcal{L}_{cls}^{aug} + \beta \left(\mathcal{L}_{cot}^{a2o} + \mathcal{L}_{cot}^{o2a} \right)$$
 (17)

where β is a trade-off parameter and we set β to 2 for Digits-DG and PACS, and 200 for Office-Home which is the same as the original paper FACT.

Then, the lifted structure loss [27] is applied for DML. Given logits with ISDA $\{s_i\}$ as features, it can be defined as

$$\mathcal{J}_{ij} = \sum_{y_{ij}=1} [\|s_i - s_j\|_2 + \log(\sum_{y_{ik=0}} exp(m - \|s_i - s_k\|_2)) + \log(\sum_{y_{jl}=0} exp(m - \|s_j - s_l\|_2))]_+$$
(18)

$$\mathcal{L}_{DML} = \frac{1}{2|\mathcal{P}|} \sum_{(i,j) \in \mathcal{P}} \mathcal{J}_{i,j}^2 \tag{19}$$

where $y_{ij} = 1$ denotes s_i and s_j are from the same class while $y_{ik} = 0$ shows that s_k has a different label.

By combining the classification loss and DML loss, our final objective becomes

$$\min_{\theta} \mathcal{L}_{FACT} + \alpha \mathcal{L}_{DML} \tag{20}$$

where is α is constant controlling the strength of corresponding loss. Note that the logits for DML are defined with a FC layer and we have an additional FC layer for \mathcal{L}_{DML} to model intra-class variance better. By optimizing Eqn. 20, clusters of samples belonging to the same category are pulled together in the feature space while synchronously pushing apart from other categories. In this way, our method can simultaneously minimize the domain gap across domains as well as enhance the intra-class compactness and interclass separability in a unified framework as can be seen in Fig. 2.

4 EXPERIMENTS

Our method is compared to three benchmarks for DG in this section. Additionally, we conduct detailed ablation studies to examine how different components affect the results.

4.1 Data Description

Digits-DG [58] is a digit recognition benchmark which consists of four digit datasets: MNIST [13],MNIST-M [8],SVHN [25] and SYN [8]. The four datasets mainly contain four different image quality, font style and background. MNIST [13] contains 10 categories of handwritten digits dataset. MNIST-M [8] is a variant of MNIST [13] by blending the image with random color patches. SVHN [25] contains street view house number images. SYN [8] consists of synthetic digital images with different fonts, backgrounds and stroke colors.

PACS [14] is consisted of four domains, namely Photo (1,670 images), Art(2,048 images) Cartoon(2,344 images) and Sketch(3,929 images). Each domain contains seven categories. Following the previous work [14], we choose one domain as the test domain and use the remaining three domains as the source domains. For a fair comparison with the published methods, our model is trained using only data from the training split.

Office-Home [41] is a more complex dataset than PACS [14], which contains a total of 15,500 images in 65 categories. There exist four extremely different domains in the Office-Home dataset: Artistic images, Product images, Clipart images and Real-World images.

4.2 Implementation Details

We leverage a popular model (FACT) as our baseline to test the effectiveness of our method. We also compare our proposed method with a variety of state-of-the-art domain generalization methods, including DeepAll [58], Jigen [3], CCSA [23], MMD-AAE [16], CrossGrad [35], DDAIG [59], L2A-OT [58], ATSRL [50], MetaReg [2], Epi-FCR [15], MMLD [21], CSD [29], InfoDrop [37], MASF [7], Mixstyle [60], EISNet [44], MDGH [20], RSC [11] and FACT [48]. The results of baselines are cited from the original papers.

4.3 Results on Digits-DG

The results are presented in Table. 1. Our method is the best among all competitors, beating the second-best method FACT [48] on average by 2%. Our method outperforms FACT with a large margin

П

Table 1: Digits-DG results with a domain left out. We have bolded and underlined the best and second-best results.

Methods	MNIST	MNIST-M	SVHN	SYN	Avg.
DeepAll [58]	95.8	58.8	61.7	78.6	73.7
Jigen [3]	96.5	61.4	63.7	74.0	73.9
CCSA [23]	95.2	58.2	65.5	79.1	74.5
MMD-AAE [16]	96.5	58.4	65.0	78.4	74.6
CrossGrad [35]	96.7	61.1	65.3	80.2	75.8
DDAIG [59]	96.6	64.1	68.6	81.0	77.6
L2A-OT [58]	96.7	63.9	68.6	83.2	78.1
ATSRL [50]	97.9	62.7	69.3	83.7	78.4
FACT (baseline) [48]	97.9	65.6	72.4	90.3	81.5
Ours	98.9	68.2	74.3	92.5	83.5

of 1.9% and 2.2%, respectively, on the hardest target domains SVHN and SYN, where cluttered digits and poor image quality are involved. According to the results of our method, logits with semantic augmentation can improve the DML loss' performance when used as the input features for replace the original deep features on leave-one-domain-out images.

4.4 Results on PACS

The results of PACS are shown in Table. 2. It can be seen that our method achieves the best results and outperforms the existing methods by a large margin. Meanwhile, we notice that our method also performs well on the large domain discrepancy task cartoon and sketch domains. We also notice that our method lifts a tremendous margin of 4.06% on ResNet-18 and 3.83% on ResNet-50, respectively. Meanwhile, the performance of our method on the photo domain improved performance is also better than other domains. We believe our method captures meaningful information in domains like Photo, since these details are redundant and complex. The current state-ofthe-art methods clearly outperform ours, which is a result of the GAN-based augmentation method and meta-learning. Furthermore, our method does not require additional adversarial training due to its efficient training process. We have shown through all these comparisons how effective our method is, and that it is simpler and more efficient than other methods.

4.5 Results on Office-Home

Our method acts as a good baseline for Table 3 due to its relatively smaller domain discrepancy and similarity to ImageNet's pretrained dataset. Many previous DG methods, such as CCSA [23], MMD-AAE [16], CrossGrad [35] and Jigen [58], can not improve much over the tasks. Nevertheless, our method achieves a consistent improvement over all the leave-one-domain-out domains. Further, we achieve better average performance than the latest versions of RSC [11] and L2A-OT [58].Hence, our method is superior.

5 ANALYSIS

Ablation Study. The ablation study in Table. 4 investigates the role of the various components in our method. FACT (*baseline*) denotes that we only use FACT without any other strategy. Based on FACT (*baseline*), we add a DML loss [27] to obtain FACT

Table 2: PACS results with a domain left out. We have bolded and underlined the best and second-best results.

	l .				I .			
Methods	Art	Cartoon	Photo	Sketch	Avg.			
ResNet18								
DeepAll [58]	77.63	76.77	95.85	69.50	79.94			
MetaReg [2]	83.70	77.20	95.50	70.30	81.70			
CrossGrad [35]	79.8	76.8	96.0	70.2	80.70			
JiGen [3]	79.42	75.25	96.03	71.35	80.51			
Epi-FCR [15]	82.10	77.00	93.90	73.00	81.50			
MMLD [21]	81.28	77.16	96.09	72.29	81.83			
DDAIG [59]	84.20	78.10	95.30	74.70	83.10			
CSD [29]	78.90	75.80	94.10	76.70	81.40			
InfoDrop [37]	80.27	76.54	96.11	76.38	82.33			
MASF [7]	80.29	77.17	94.99	71.69	81.04			
L2A-OT [58]	83.30	78.20	96.20	73.60	82.80			
MixStyle [60]	84.1	78.8	96.1	75.9	83.7			
EISNet [44]	81.89	76.44	95.93	74.33	82.15			
FACT (baseline) [48]	85.37	78.38	95.15	79.15	84.51			
Ours	87.96	82.41	98.85	83.21	88.08			
ResNet50								
DeepAll [58]	84.94	76.98	97.64	76.75	84.08			
MetaReg [2]	87.20	79.20	97.60	70.30	83.60			
DDAIG [59]	85.4	78.5	95.7	80.0	84.9			
CrossGrad [35]	87.5	80.7	97.8	73.9	85.7			
MASF [7]	82.89	80.49	95.01	72.29	82.67			
EISNet [44]	86.64	81.53	97.11	78.07	85.84			
RSC [11]	87.89	82.16	97.92	83.35	87.83			
ATSRL [50]	90.0	83.5	98.9	80.0	88.1			
MDGH [20]	86.7	82.3	98.4	82.7	87.5			
FACT (baseline) [48]	89.63	81.77	96.75	84.46	88.15			
Ours	92.43	84.94	99.13	88.29	91.20			

Table 3: Office-Home results with a domain left out. We have bolded and underlined the best and second-best results.

Methods	Art	Clipart	Product	Real	Avg.
DeepAll [58]	57.88	52.72	73.50	74.80	64.72
CCSA [23]	59.90	49.90	74.10	75.70	64.90
MMD-AAE [16]	56.50	47.30	72.10	74.80	62.70
CrossGrad [35]	58.40	49.40	73.90	75.80	64.40
DDAIG [59]	59.20	52.30	74.60	76.00	65.50
L2A-OT [58]	60.60	50.10	74.80	77.00	65.60
Jigen [3]	53.04	47.51	71.47	72.79	61.20
RSC [11]	58.42	47.90	71.63	74.54	63.12
FACT (baseline) [48]	60.34	54.85	74.48	76.55	66.56
Ours	68.29	57.63	76.21	80.69	70.71

(+DML) [27] (here we leverage original features and logits as the inputs, which denotes FACT (+ DML (features)) and FACT (+DML (logits))), which improves over FACT (baseline) slightly. Further incorporating the implicit semantic data augmentation (ISDA), which perform better than FACT (+DML) [27]. This indicates



Figure 3: Visualization of the semantically augmented images. Images that do not pertain to the identity of the class can be re-semantized by our method, such as backgrounds, animal actions, visual angles, etc.

Table 4: The Office-Home dataset was used for ablation studies of different elements of our method.

Methods	Art	Clipart	Product	Real	Avg.
FACT (baseline) [48]	60.34	54.85	74.48	76.55	66.56
FACT (+DML (features)) [27]	63.58	55.61	74.73	78.02	67.99
FACT (+DML (logits)) [27]	64.28	56.21	75.39	78.94	68.71
FACT (+ISDA) [45]	63.27	55.31	75.67	77.77	68.00
Ours	68.29	57.63	76.21	80.69	70.71

Table 5: Results of our method combine other baselines with ResNet18.

Methods	Art	Cartoon	Photo	Sketch	Avg.
DG_via_ER [57]	80.70	76.40	96.65	71.77	81.38
DG_via_ER+Ours	83.14	80.07	98.35	74.30	83.96
JiGen [3]	79.42	75.25	96.03	71.35	80.51
JiGen+Ours	82.37	76.94	97.84	73.39	82.64
EISNet [44]	81.89	76.44	75.93	74.33	82.15
EISNet+Ours	83.33	78.69	76.48	76.38	83.72

that leverage logits to replace features can provide better domain generalization ability.

Effectiveness of our method. To verify the effectiveness of our proposed method, we tested it on three other baselines including DG_via_ER [57], JiGen [3] and EISNet [44] in Table. 5, we find that

JiGen+Ours, DG_via_ER+Ours, EISNet+Ours improve the baseline 2.13%, 2.58% and 1.57%, respectively. This not only demonstrates the effectiveness of our proposed method, but also shows that our method is a plug-and-play method.

Visualization of augmented images. We present an approach to map the augmented features back to the original images in order to illustrate that our method can generate meaningful semantically augmented samples. Figure. 3 shows the results of the visualization. Original images are displayed in the first column. The other columns present the images augmented by our method. With the use of our technique, we were able to alter the semantics of images, for example, backgrounds, visual angles, the actions of dogs, and skin colors, which is not possible with traditional data augmentation techniques.

Visualization of Deep Features. We visualize the learned deep features on PACS using the t-SNE algorithm [40] in Fig. 4. We use "Photo" as the target domain and "Art-Cartoon-Sketch" as the source domain. From the t-SNE [40] analysis, we can observe that previous FACT category alignment method could produce separated features, yet it may be hard for dense prediction since the margins between different category features are not obvious and the distribution is still dispersed. When we use our method, features among different categories are better separated, demonstrating that the semantic distributions can provide correct supervision signal for unknown target domain. In comparison, the embedded representations of our our method exhibit the clearest clusters compared with other state-of-the-arts, revealing the discriminative capability of the domain generalization.

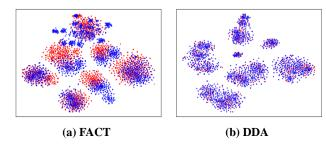


Figure 4: FACT and Ours' deep features visualized on PACS. (Target: Photo)

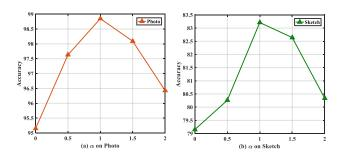


Figure 5: Sensitivity analysis of our method.

Parameter Sensitivity. To study how the hyper-parameter α affects the performance of our method, sensitivity tests are conducted for PACS on task Photo and Sketch. The results are shown in Fig.5. When $\alpha=0$, there is only the baseline of FACT. From Fig.5, we can see that when $\alpha=1$, the results for the datasets of PACS are the best.

6 CONCLUSION

In this paper, we propose a semantic data augmentation based distance metric learning for domain generalization. We leverage a novel implicit semantic augmentation strategy for DML loss in domain generalization. We find that the logits with the semantic augmentation to replace the input features for DML loss is more suitable for domain generalization. We also provide a theoretical analysis to show that the logits can approximate the distances defined on original features well. Lastly, we provide an in-depth analysis of the rationale and mechanism behind our approach, enabling us to better understand why using logits instead of features can help generalize domains. The results of extensive experiments on three benchmarks demonstrate our method achieves world-class performance in domain generalization. In light of the fact that domain-adversarial learning still dominates the field, we hope our work can provide some inspiration for the community.

REFERENCES

- Shuang Ao, Xiang Li, and Charles Ling. 2017. Fast generalized distillation for semi-supervised domain adaptation. In Proceedings of the AAAI Conference on Artificial Intelligence, Vol. 31.
- [2] Yogesh Balaji, Swami Sankaranarayanan, and Rama Chellappa. 2018. Metareg: Towards domain generalization using meta-regularization. Advances in neural information processing systems 31 (2018).

- [3] Fabio M Carlucci, Antonio D'Innocente, Silvia Bucci, Barbara Caputo, and Tatiana Tommasi. 2019. Domain generalization by solving jigsaw puzzles. In Proceedings of the IEEE/CVF Conference on Computer Vision and Pattern Recognition. 2229– 2238.
- [4] Chaoqi Chen, Weiping Xie, Wenbing Huang, Yu Rong, Xinghao Ding, Yue Huang, Tingyang Xu, and Junzhou Huang. 2019. Progressive feature alignment for unsupervised domain adaptation. In Proceedings of the IEEE/CVF Conference on Computer Vision and Pattern Recognition. 627–636.
- [5] Shuhao Cui, Shuhui Wang, Junbao Zhuo, Liang Li, Qingming Huang, and Qi Tian. 2020. Towards discriminability and diversity: Batch nuclear-norm maximization under label insufficient situations. In Proceedings of the IEEE/CVF Conference on Computer Vision and Pattern Recognition. 3941–3950.
- [6] Jeff Donahue, Judy Hoffman, Erik Rodner, Kate Saenko, and Trevor Darrell. 2013. Semi-supervised domain adaptation with instance constraints. In Proceedings of the IEEE conference on computer vision and pattern recognition. 668–675.
- [7] Qi Dou, Daniel Coelho de Castro, Konstantinos Kamnitsas, and Ben Glocker. 2019. Domain generalization via model-agnostic learning of semantic features. Advances in Neural Information Processing Systems 32 (2019).
- [8] Yaroslav Ganin and Victor Lempitsky. 2015. Unsupervised domain adaptation by backpropagation. In International conference on machine learning. 1180–1189.
- [9] Muhammad Ghifary, David Balduzzi, W Bastiaan Kleijn, and Mengjie Zhang. 2016. Scatter component analysis: A unified framework for domain adaptation and domain generalization. *IEEE transactions on pattern analysis and machine* intelligence (2016), 1414–1430.
- [10] Judy Hoffman, Eric Tzeng, Taesung Park, Jun-Yan Zhu, Phillip Isola, Kate Saenko, Alexei Efros, and Trevor Darrell. 2018. Cycada: Cycle-consistent adversarial domain adaptation. In *International conference on machine learning*. 1989–1998.
- [11] Zeyi Huang, Haohan Wang, Eric P Xing, and Dong Huang. 2020. Self-challenging improves cross-domain generalization. In European Conference on Computer Vision. 124–140.
- [12] Myeongjin Kim and Hyeran Byun. 2020. Learning texture invariant representation for domain adaptation of semantic segmentation. In Proceedings of the IEEE/CVF conference on computer vision and pattern recognition. 12975–12984.
- [13] Yann LeCun, Léon Bottou, Yoshua Bengio, and Patrick Haffner. 1998. Gradient-based learning applied to document recognition. Proc. IEEE (1998), 2278–2324.
- [14] Da Li, Yongxin Yang, Yi-Zhe Song, and Timothy M Hospedales. 2017. Deeper, broader and artier domain generalization. In Proceedings of the IEEE international conference on computer vision. 5542–5550.
- [15] Da Li, Jianshu Zhang, Yongxin Yang, Cong Liu, Yi-Zhe Song, and Timothy M Hospedales. 2019. Episodic training for domain generalization. In Proceedings of the IEEE/CVF International Conference on Computer Vision. 1446–1455.
- [16] Haoliang Li, Sinno Jialin Pan, Shiqi Wang, and Alex C Kot. 2018. Domain generalization with adversarial feature learning. In Proceedings of the IEEE conference on computer vision and pattern recognition. 5400–5409.
- [17] Shuang Li, Binhui Xie, Bin Zang, Chi Harold Liu, Xinjing Cheng, Ruigang Yang, and Guoren Wang. 2021. Semantic distribution-aware contrastive adaptation for semantic segmentation. arXiv preprint arXiv:2105.05013 (2021).
- [18] Shuang Li, Mixue Xie, Kaixiong Gong, Chi Harold Liu, Yulin Wang, and Wei Li. 2021. Transferable semantic augmentation for domain adaptation. In Proceedings of the IEEE/CVF Conference on Computer Vision and Pattern Recognition. 11516– 11525
- [19] Ya Li, Xinmei Tian, Mingming Gong, Yajing Liu, Tongliang Liu, Kun Zhang, and Dacheng Tao. 2018. Deep domain generalization via conditional invariant adversarial networks. In Proceedings of the European Conference on Computer Vision (ECCV). 624–639.
- [20] Divyat Mahajan, Shruti Tople, and Amit Sharma. 2021. Domain generalization using causal matching. In *International Conference on Machine Learning*. 7313– 7324
- [21] Toshihiko Matsuura and Tatsuya Harada. 2020. Domain generalization using a mixture of multiple latent domains. In Proceedings of the AAAI Conference on Artificial Intelligence. 11749–11756.
- [22] Grégoire Montavon, Wojciech Samek, and Klaus-Robert Müller. 2018. Methods for interpreting and understanding deep neural networks. *Digital Signal Processing* (2018), 1–15.
- [23] Saeid Motiian, Marco Piccirilli, Donald A Adjeroh, and Gianfranco Doretto. 2017. Unified deep supervised domain adaptation and generalization. In Proceedings of the IEEE international conference on computer vision. 5715–5725.
- [24] Krikamol Muandet, David Balduzzi, and Bernhard Schölkopf. 2013. Domain generalization via invariant feature representation. In *International Conference* on Machine Learning. 10–18.
- [25] Yuval Netzer, Tao Wang, Adam Coates, Alessandro Bissacco, Bo Wu, and Andrew Y Ng. 2011. Reading digits in natural images with unsupervised feature learning. (2011).
- [26] Oren Nuriel, Sagie Benaim, and Lior Wolf. 2020. Permuted adain: Enhancing the representation of local cues in image classifiers. (2020).
- [27] Hyun Oh Song, Yu Xiang, Stefanie Jegelka, and Silvio Savarese. 2016. Deep metric learning via lifted structured feature embedding. In Proceedings of the IEEE conference on computer vision and pattern recognition. 4004–4012.

- [28] Sinno Jialin Pan, Ivor W Tsang, James T Kwok, and Qiang Yang. 2010. Domain adaptation via transfer component analysis. *IEEE transactions on neural networks* (2010), 199–210.
- [29] Vihari Piratla, Praneeth Netrapalli, and Sunita Sarawagi. 2020. Efficient domain generalization via common-specific low-rank decomposition. In *International Conference on Machine Learning*. 7728–7738.
- [30] Qi Qian, Hao Li, and Juhua Hu. 2022. Improved Knowledge Distillation via Full Kernel Matrix Transfer. In SIAM International Conference on Data Mining, SDM 2022
- [31] Qi Qian, Lei Shang, Baigui Sun, Juhua Hu, Tacoma Tacoma, Hao Li, and Rong Jin. 2019. SoftTriple Loss: Deep Metric Learning Without Triplet Sampling. In International Conference on Computer Vision. IEEE, 6449–6457. https://doi.org/ 10.1109/ICCV.2019.00655
- [32] Qi Qian, Shenghuo Zhu, Jiasheng Tang, Rong Jin, Baigui Sun, and Hao Li. 2019. Robust Optimization over Multiple Domains. In *The Thirty-Third AAAI Conference on Artificial Intelligence*. AAAI Press, 4739–4746. https://doi.org/10.1609/aaai. v33i01.33014739
- [33] Fengchun Qiao, Long Zhao, and Xi Peng. 2020. Learning to learn single domain generalization. In Proceedings of the IEEE/CVF Conference on Computer Vision and Pattern Recognition. 12556–12565.
- [34] Kuniaki Saito, Donghyun Kim, Stan Sclaroff, Trevor Darrell, and Kate Saenko. 2019. Semi-supervised domain adaptation via minimax entropy. In Proceedings of the IEEE/CVF International Conference on Computer Vision. 8050–8058.
- [35] Shiv Shankar, Vihari Piratla, Soumen Chakrabarti, Siddhartha Chaudhuri, Preethi Jyothi, and Sunita Sarawagi. 2018. Generalizing across domains via cross-gradient training. arXiv preprint arXiv:1804.10745 (2018).
- [36] Rui Shao, Xiangyuan Lan, Jiawei Li, and Pong C Yuen. 2019. Multi-adversarial discriminative deep domain generalization for face presentation attack detection. In Proceedings of the IEEE/CVF Conference on Computer Vision and Pattern Recognition. 10023–10031.
- [37] Baifeng Shi, Dinghuai Zhang, Qi Dai, Zhanxing Zhu, Yadong Mu, and Jingdong Wang. 2020. Informative dropout for robust representation learning: A shape-bias perspective. In *International Conference on Machine Learning*. 8828–8839.
- [38] Baochen Sun, Jiashi Feng, and Kate Saenko. 2016. Return of frustratingly easy domain adaptation. In Proceedings of the AAAI Conference on Artificial Intelligence, Vol. 30.
- [39] Vivienne Sze, Yu-Hsin Chen, Tien-Ju Yang, and Joel S Emer. 2017. Efficient processing of deep neural networks: A tutorial and survey. Proc. IEEE (2017), 2295–2329.
- [40] Laurens Van der Maaten and Geoffrey Hinton. 2008. Visualizing data using t-SNE. Journal of machine learning research 9, 11 (2008).
- [41] Hemanth Venkateswara, Jose Eusebio, Shayok Chakraborty, and Sethuraman Panchanathan. 2017. Deep hashing network for unsupervised domain adaptation. In Proceedings of the IEEE conference on computer vision and pattern recognition. 5018–5027.
- [42] Mengzhu Wang, Shan An, Xiao Luo, Xiong Peng, Wei Yu, Junyang Chen, and Zhigang Luo. 2022. Attention-based Adversarial Partial Domain Adaptation. In ICASSP 2022-2022 IEEE International Conference on Acoustics, Speech and Signal Processing (ICASSP). IEEE, 3144–3148.
- [43] Mengzhu Wang, Wei Wang, Baopu Li, Xiang Zhang, Long Lan, Huibin Tan, Tianyi Liang, Wei Yu, and Zhigang Luo. 2021. Interbn: Channel fusion for adversarial unsupervised domain adaptation. In Proceedings of the 29th ACM international conference on multimedia. 3691–3700.

- [44] Shujun Wang, Lequan Yu, Caizi Li, Chi-Wing Fu, and Pheng-Ann Heng. 2020. Learning from extrinsic and intrinsic supervisions for domain generalization. In European Conference on Computer Vision. 159–176.
- [45] Yulin Wang, Gao Huang, Shiji Song, Xuran Pan, Yitong Xia, and Cheng Wu. 2021. Regularizing deep networks with semantic data augmentation. IEEE Transactions on Pattern Analysis and Machine Intelligence (2021).
- [46] Karl Weiss, Taghi M Khoshgoftaar, and DingDing Wang. 2016. A survey of transfer learning. Journal of Big data (2016), 1–40.
- [47] Christopher K. I. Williams and Matthias W. Seeger. 2000. Using the Nyström Method to Speed Up Kernel Machines. In Advances in Neural Information Processing Systems, Todd K. Leen, Thomas G. Dietterich, and Volker Tresp (Eds.). MIT Press, 682–688. https://proceedings.neurips.cc/paper/2000/hash/19de10adbaa1b2ee13f77f679fa1483a-Abstract.html
- [48] Qinwei Xu, Ruipeng Zhang, Ya Zhang, Yanfeng Wang, and Qi Tian. 2021. A fourier-based framework for domain generalization. In Proceedings of the IEEE/CVF Conference on Computer Vision and Pattern Recognition. 14383–14392.
- [49] Zhenlin Xu, Deyi Liu, Junlin Yang, Colin Raffel, and Marc Niethammer. 2020. Robust and generalizable visual representation learning via random convolutions. arXiv preprint arXiv:2007.13003 (2020).
- [50] Fu-En Yang, Yuan-Chia Cheng, Zu-Yun Shiau, and Yu-Chiang Frank Wang. 2021. Adversarial Teacher-Student Representation Learning for Domain Generalization. Advances in Neural Information Processing Systems 34 (2021).
- [51] Xun Yang, Jianfeng Dong, Yixin Cao, Xun Wang, Meng Wang, and Tat-Seng Chua. 2020. Tree-augmented cross-modal encoding for complex-query video retrieval. In Proceedings of the 43rd international ACM SIGIR conference on research and development in information retrieval. 1339–1348.
- [52] Xun Yang, Xiaoyu Du, and Meng Wang. 2020. Learning to match on graph for fashion compatibility modeling. In Proceedings of the AAAI Conference on Artificial Intelligence, Vol. 34. 287–294.
- [53] Xun Yang, Fuli Feng, Wei Ji, Meng Wang, and Tat-Seng Chua. 2021. Deconfounded video moment retrieval with causal intervention. In Proceedings of the 44th International ACM SIGIR Conference on Research and Development in Information Retrieval. 1–10.
- [54] Xun Yang, Xueliang Liu, Meng Jian, Xinjian Gao, and Meng Wang. 2020. Weakly-supervised video object grounding by exploring spatio-temporal contexts. In Proceedings of the 28th ACM international conference on multimedia. 1939–1947.
- [55] Xun Yang, Peicheng Zhou, and Meng Wang. 2018. Person reidentification via structural deep metric learning. IEEE transactions on neural networks and learning systems 30, 10 (2018), 2987–2998.
- [56] Ting Yao, Yingwei Pan, Chong-Wah Ngo, Houqiang Li, and Tao Mei. 2015. Semisupervised domain adaptation with subspace learning for visual recognition. In Proceedings of the IEEE conference on Computer Vision and Pattern Recognition. 2142–2150.
- [57] Shanshan Zhao, Mingming Gong, Tongliang Liu, Huan Fu, and Dacheng Tao. 2020. Domain generalization via entropy regularization. Advances in Neural Information Processing Systems (2020), 16096–16107.
- [58] Kaiyang Zhou, Yongxin Yang, Timothy Hospedales, and Tao Xiang. 2020. Deep domain-adversarial image generation for domain generalisation. In Proceedings of the AAAI Conference on Artificial Intelligence. 13025–13032.
- [59] Kaiyang Zhou, Yongxin Yang, Timothy Hospedales, and Tao Xiang. 2020. Learning to generate novel domains for domain generalization. In European conference on computer vision. Springer, 561–578.
- [60] Kaiyang Zhou, Yongxin Yang, Yu Qiao, and Tao Xiang. 2021. Domain generalization with mixstyle. arXiv preprint arXiv:2104.02008 (2021).