Integrating Knowledge Graph Embeddings and Pre-trained Language Models in Hypercomplex Spaces

Mojtaba Nayyeri^{1*}, Zihao Wang^{1*}, Mst. Mahfuja Akter^{2*}, Mirza Mohtashim Alam³, Md Rashad Al Hasan Rony², Jens Lehmann⁴, and Steffen Staab^{1,5}

¹ University of Stuttgart, Stuttgart, Germany {mojtaba.nayyer, zihao.wang, steffen.staab}@ipvs.uni-stuttgart.de ² University of Bonn, Bonn, Germany mahfuja.ruby850gmail.com ³ Karlsruhe Institute of Technology, Karlsruhe, Germany turzo.mohtasim0gmail.com ⁴ TU Dresden, Amazon (work done outside of Amazon), jlehmnn@amazon.com ⁵ University of Southampton, UK

Abstract. Knowledge graphs comprise structural and textual information to represent knowledge. To predict new structural knowledge, current approaches learn representations using both types of information through knowledge graph embeddings and language models. These approaches commit to a single pre-trained language model. We hypothesize that heterogeneous language models may provide complementary information not exploited by current approaches. To investigate this hypothesis, we propose a unified framework that integrates multiple representations of structural knowledge and textual information. Our approach leverages hypercomplex algebra to model the interactions between (i) graph structural information and (ii) multiple text representations. Specifically, we utilize Dihedron models with 4*D dimensional hypercomplex numbers to integrate four different representations: structural knowledge graph embeddings, word-level representations (e.g., Word2vec and Fast-Text), sentence-level representations (using a sentence transformer), and document-level representations (using FastText or Doc2vec). Our unified framework score the plausibility of labeled edges via Dihedron products, thus modeling pairwise interactions between the four representations. Extensive experimental evaluations on standard benchmark datasets confirm our hypothesis showing the superiority of our two new frameworks for link prediction tasks.

Keywords: Knowledge Graph Embedding \cdot Pre-trained Language Model \cdot Textual Information.

^t These authors contributed equally to this work.

1 Introduction

Knowledge Graphs (KGs) have become an integral part of many AI systems, ranging from question answering and named entity recognition to recommendation systems [12,8,22]. KGs represent knowledge in the form of multi-relational directed labeled graphs, where nodes with labels can represent entities (e.g., "Q5220733"), and labeled edges represent relations between entities (e.g., P19). Therefore, a fact can be represented as a triple, (node, edge label, node), such as (Q5220733, P19, Q621549) in Wikidata.

In order to enable machine learning to act on KGs with symbolic information [34], Knowledge Graph embeddings (KGE) map nodes and edge labels to a lowdimensional vector space. These embeddings are assumed to capture semantic and structural knowledge and can support machine learning tasks such as link prediction, entity linking, and question answering. However, despite the large number of facts contained in KGs, they are still incomplete compared to the facts that exist in the world, which can have a negative impact on downstream tasks. Consider Figure 1 and assume that the purple dashed edge (Q5220733, P19, Q621549) is unknown because the entity "Q5220733" is only connected to one other entity, "Q193592". Although structural graph information alone cannot help bridge the gap between "Q5220733" and "Q621549", a second textual representation, such as additional information from a source like Wikipedia⁶, could be used to provide a solution.

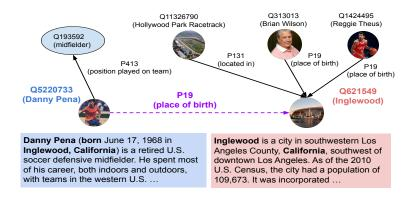


Fig. 1. Knowledge Graph with textual descriptions of entities. The entity "Q5220733" lacks proper structural information, but it comes with a rich textual description, which may help to predict the place of birth.

Early approaches such as DKRL [37] and ConMask [27], have gone beyond structural graph knowledge and incorporated textual information for link prediction using deep learning methods, such as convolutional neural networks (CNNs) and attention mechanisms to transform textual information into joint latent

² Authors Suppressed Due to Excessive Length

⁶ https://en.wikipedia.org/wiki/Danny_Pena

representations with structure-based KGEs. More recent approaches [39,41,18,35] have incorporated pre-trained language models into KGE models by unifying their two loss functions. However, these approaches only represent texts with a single pre-trained language model, which may lead to inferior performance when encoding textual information in certain KGs. For example, while BERT is employed in [39,41,35], evaluations [11,33] demonstrate that fastText [2], Glove [23] or their combination outperform BERT on some datasets.

In this paper, we contend that relying on a single pre-trained language model is inadequate for KGE models for two main reasons. Firstly, the textual information available in different knowledge graphs can vary significantly, which can lead to varying performance of pre-trained language models. For example, entity descriptions in Freebase may consist of multiple sentences, whereas in Wikidata, they may be just a short sentence. Secondly, different pre-trained language models excel in different levels of information. For example, while BERT excels in extracting word and sentence-level information, Doc2Vec [17] captures the document-level information. As a result, the use of multiple pretrained language models is crucial in improving the performance of KGE models. Therefore, we extend previous KGE models that integrate textual information by incorporating multiple textual representations. These representations capture different levels of semantics through the use of different pre-trained language models for word, sentence, and document embeddings. In order to integrate these various representations efficiently, we employ a 4*D dimensional space of hypercomplex numbers to represent structured and textual knowledge of KGs in a unified representation. We utilize Dihedrons as 4*D dimensional hypercomplex spaces, where each textual representation is a basis and the link prediction process can be modeled by a rotation (from source entity to target entity) in various geometric subspaces induced by Dihedron numbers. This allows us to model interactions between different textual representations jointly in our KGE model.

Our contributions can be summarized as follows:

- 1. To our knowledge, we are the first work to incorporate multiple textual representations from pre-trained language models into a KGE model.
- 2. We develop a novel KGE model with Dihedron algebra, which is more versatile in representing interactions between textual representations from pre-trained language models.
- 3. We conduct informative experiments, ablation studies, and analyses on various datasets to investigate the impact of incorporating different pre-trained language models into KGE models.

2 Related Work

2.1 Structural Knowledge Graph Embedding Models

We will begin by introducing KGE models that consider only structural information from knowledge graphs. TransE [3] and TransH [36] are early KGE models that score triples using different distance-based scoring functions. These models minimize the distance between the tail entity and the query, which is formulated

by adding the head entity and the relation (edge) label. TransH [36] further improves on TransE by projecting entities onto relation-specific hyperplanes, resulting in different representations of an entity with respect to different relation labels. ComplEx [31] uses the Hermitian dot product in complex space to model the scoring function, which characterizes the asymmetric relations in knowledge graphs. RotatE [28] is more expressive than previous approaches, as it can represent a relation composed of the natural join between two other relations. To achieve this, it models relations using rotations in the complex space. AttE and AttH [7] incorporate an attention mechanism on rotation and reflection in hyperbolic space. QuatE [40] and Dihedral [38,20] model KGEs using Quaternions and Dihedrons, respectively. While these models rely on structural knowledge in knowledge graphs, they do not exploit the advantages of complementary knowledge such as text. On the contrary, our method jointly utilizes both structural and textual information of KGs. As a result, we are better equipped to tackle the incompleteness of KGs.

2.2 Text-enhanced Knowledge Graph Embedding Models

Several KGE approaches have been proposed that integrate textual information, such as textual descriptions and names of entities, along with the structural information of KGs. As an early work, DKRL [37] extends TransE by considering entity descriptions. Entity descriptions are encoded by a Convolutional Neural Network (CNN) and jointly optimized together with the TransE scoring function. ConMask [27] claims that an entity may involve multiple relations. It extracts relation-specific information from the entity description by training a network that computes attention over entity descriptions. However, these approaches were proposed before the emergence of large-scale pre-trained language models like BERT, and as a result, their performance is limited.

Recent approaches have exploited large-scale pre-trained language models to enhance the performance of KGE models. KG-BERT [39] and LAnguage Model Analysis (LAMA) [24] demonstrate that structural knowledge in KGs can be stored in pre-trained language models. They treat triples in the KG as a sequence of text and obtain the representation of triplets with BERT. PretrainKGE [41] extracts knowledge from BERT by representing entity descriptions and relation names with BERT embeddings, which can be utilized to enhance different KGE algorithms. MLMLM [9] claims that KG-BERT cannot generalize well on unseen entities. This work proposes a novel masked language model that yields strong results with unseen entities of arbitrary length in the link prediction task. StAR [32] argues that previous work such as KG-BERT may not be effective in learning the structural knowledge in KGs well, and the evidence is that KG-BERT can achieve good results on Top-K recall when K is relatively large (Top-10) but performs poorly when K is small (Top-1). To address this issue, StAR proposes a hybrid framework that combines pre-trained language models with KGE methods such as RotatE, which aims to obtain the benefits of both approaches. More recent approaches [18,26,5] also explore different methods to combine pre-trained language models and KGE to improve the performance of link prediction tasks in KGs. However, all the KGE approaches mentioned above only incorporate one

pre-trained language model, which may not be optimal for all KGs. Evaluations [11,33] have shown that pre-trained language models perform differently on different datasets, indicating that there is no single optimal pre-trained language model for all KGs. In contrast, our approach incorporates multiple pre-trained language models. This allows us to not only capture different levels of information (word/sentence/document) in a single text but also better fit the different textual information present in various KGs.

3 Preliminaries

In this section, we introduce the preliminaries necessary to understand our proposed models.

Knowledge Graph: A knowledge graph is a collection of triples $\mathcal{K} = \{(h, r, t) | h, t \in \mathcal{E}, r \in \mathcal{R}\} \subset \mathcal{E} \times \mathcal{R} \times \mathcal{E}$, where \mathcal{E} and \mathcal{R} are the sets of all entities and relation labels in the KG, respectively.

Textual Knowledge Graph: For a given KG \mathcal{K} , we can collect words, sentences, or documents associated with each node or relation label to construct a textual KG $\mathcal{T}\mathcal{K}$ defined as $\mathcal{T}\mathcal{K} = \{(h^T, r^T, t^T) | h^T, t^T \in \mathcal{E}^T, r^T \in \mathcal{R}^T\} \subset \mathcal{E}^T \times \mathcal{R}^T \times \mathcal{E}^T$, where h^T, r^T, t^T denote the word (T = W), sentence (T = S), or document (T = D) representations of entities and relation labels. For instance, consider an entity h = "Berlin" in the KG that has the word representation $h^W =$ "Berlin", sentence representation $h^S =$ "Berlin is the capital and largest city of Germany by both area and population", and document representation. Its 3.7 million inhabitants make it the most populous city in the European Union...".

Knowledge Graph Embedding: A knowledge graph \mathcal{K} can be represented by a low-dimensional vector embedding, denoted as $\mathcal{KGE} = \{(\mathbf{h}, \mathbf{r}, \mathbf{t}) | \mathbf{h}, \mathbf{t} \in \mathbf{E}, \mathbf{r} \in \mathbf{R}\} \subset \mathbf{E} \times \mathbf{R} \times \mathbf{E}$, where \mathbf{E}, \mathbf{R} are the sets of entity and relation label embeddings in the KG, respectively. These embeddings are $n_e \times D$ and $n_r \times D$ dimensional, respectively, where n_e and n_r are the number of entities and relation labels, and D is the embedding dimension.

Pre-trained Language Model KG Embedding: The word, sentence, and document representations of triples can be vectorized using pre-trained language models. Thus, we represent the embedding of \mathcal{TK} as a set $\mathcal{TKE} = \{(\mathbf{h}^T, \mathbf{r}, \mathbf{t}^T) | \mathbf{h}^T, \mathbf{t}^T \in \mathbf{E}^T, \mathbf{r} \in \mathbf{R}\} \subset \mathbf{E}^T \times \mathbf{R} \times \mathbf{E}^T$, where \mathbf{E}^T represents the embeddings of all word/sentence/document representations of entities in the KG. These embeddings are generated by feeding the word/sentence/document representation of an entity into the corresponding pre-trained language model.

Quaternion and Dihedron Algebra: To integrate the structural, word, sentence, and document representations of an entity or a relation label into a unified representation, we utilize a 4*D dimensional algebra, which has been extensively

6

studied in the field of hypercomplex numbers. Specifically, we employ Quaternion \mathcal{Q} [40] and Dihedron \mathcal{D} [38,29,20] algebra as 4*D dimensional hypercomplex numbers, which are defined as u = s + xi + yj + zk, where i, j, and k are the three imaginary parts. In Quaternion and Dihedron representations, we have, respectively, $i^2 = j^2 = k^2 = ijk = \overline{1}, ij = k, jk = i, ki = j, ji = \overline{k}, kj = \overline{i}, ik = \overline{j}$, and $i^2 = \overline{1}, j^2 = k^2 = 1, ij = k, jk = \overline{i}, ki = j, ji = \overline{k}, kj = i, ik = \overline{j}$, where $\overline{a} = -a, a \in i, j, k$. The prime operators of Quaternion and Dihedron are defined in the following paragraphs.

Quaternion Product: This product is also known as the Hamilton product. Let $u = s_u + x_u \mathbf{i} + y_u \mathbf{j} + z_u \mathbf{k}$, $v = s_v + x_v \mathbf{i} + y_v \mathbf{j} + z_v \mathbf{k}$ be two Quaternion numbers. The Hamilton product between u, v is defined as follows:

$$u \otimes_{\mathcal{Q}} v := (s_u s_v - x_u x_v - y_u y_v - z_u z_v) + (s_u x_v + x_u s_v + y_u z_v - z_u y_v) \mathbf{i} + (s_u y_v - x_u z_v + y_u s_v + z_u x_v) \mathbf{j} + (s_u z_v + x_u y_v - y_u x_v + z_u s_v) \mathbf{k}.$$
(1)

Dihedron Product: Let u, v be two Dihedron numbers. The Dihedron product is defined as

Inner Product: In both the Dihedron and the Quaternion spaces, the inner product is defined as $\langle u, v \rangle = u \cdot v := s_u s_v + x_u x_v + y_u y_v + z_u z_v$.

Conjugate: The conjugate in both representations is $\bar{u} = s - xi - yj - zk$. **Norm:** The norm in the representations of the Quaternions and Dihedrons is defined as $||u|| = \langle u, \bar{u} \rangle$ which are $\sqrt{s_u^2 + x_u^2 + y_u^2 + z_u^2}$ and $\sqrt{s_u^2 + x_u^2 - y_u^2 - z_u^2}$,

respectively.

Previous approaches [40,6] employed Quaternion as another algebra in the hypercomplex space. Both the Quaternion and Dihedron spaces offer various geometric representations. Quaternion numbers of equal length represent hyperspheres, while Dihedron numbers of equal length can represent various shapes, including spheres, one-sheets, two-sheets, and conical surfaces. Therefore, the Dihedron space is more expressive than the Quaternion space in terms of geometric representation.

4 Our Method

In this section, we introduce a family of embedding models based on the Quaternion or Dihedron algebra that operate in 4*D dimensional spaces. These spaces capture the four types of entity representations, namely graph, word, sentence, and document embeddings, and allow for modeling the interactions between different elements, resulting in a comprehensive feature representation that can be used to assess the plausibility score of links. As shown in Figure 2, our framework involves splitting a triple, such as (Q5220733, P19, Q621549), into a triple pattern, e.g., (Q5220733, P19, ?), and a tail, e.g., Q621549, which corresponds to a query such as "Where was Danny Pena born?". We then compute embeddings for the query and the tail using both textual and structural information, and

7

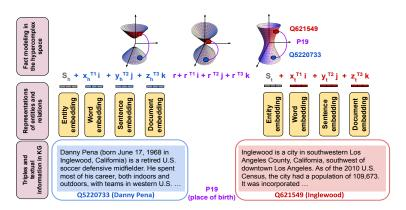


Fig. 2. The proposed model's overall architecture considers various entity representations, such as word, sentence, and document levels, and maps them into a joint geometric space using the Quaternion or Dihedron algebra. This joint space can be either spherical or hyperbolic.

calculate the plausibility score by measuring the distance between them in the embedding space.

In the rest of this section, we will present our embedding model and provide technical details on the dimension adjustment that aligns the different representations of entities in the same geometric space. This process is accomplished through the following order: a) Entity, Relation, and Query Representation, b) Dimension Adjustment and c) Triple Plausibility Score and Training. The purpose of b) is to match the dimensions of the KGE model with the pre-trained vectors from language models in cases where the dimensions do not match.

4.1 Entity, Relation, and Query Representation

We represent each entity e as a Quaternion or Dihedron vector with dimensions 4 * D, which captures its structural and textual information at different levels of granularity, as follows:

$$\mathbf{e} = \mathbf{s}_e + \mathbf{x}_e^{\mathcal{T}_1} \mathbf{i} + \mathbf{y}_e^{\mathcal{T}_2} \mathbf{j} + \mathbf{z}_e^{\mathcal{T}_3} \mathbf{k},\tag{3}$$

where \mathbf{s}_e is the node representation in the graph embedding of the KG and $\mathcal{T}_i, i = 1, 2, 3$ are pre-trained language models. For one entity description, we feed the text into a set of pre-trained language models \mathcal{T}_i and initialize corresponding embeddings $\mathbf{x}_e^{\mathcal{T}_1}, \mathbf{y}_e^{\mathcal{T}_2}, \mathbf{z}_e^{\mathcal{T}_3}$.

In Figure 1, the entities "Q5220733" and "Q621549" both possess textual descriptions. To extract word, sentence, and document representations from these descriptions, we use a variety of pre-trained language models. By doing so, we obtain a comprehensive representation of the entities.

Each relation is represented as a rotation in the hypercomplex space, which is

$$\mathbf{r} = \frac{\mathbf{s}_r + \mathbf{x}_r^{\mathcal{T}_1} \mathbf{i} + \mathbf{y}_r^{\mathcal{T}_2} \mathbf{j} + \mathbf{z}_r^{\mathcal{T}_3} \mathbf{k}}{\sqrt{\mathbf{s}_r^2 + (\mathbf{x}_r^{\mathcal{T}_1})^2 + (\mathbf{y}_r^{\mathcal{T}_2})^2 + (\mathbf{z}_r^{\mathcal{T}_3})^2}}.$$
(4)

To calculate the plausibility score of a triple (h, r, t), we divide it into a triple pattern (h, r, ?) and a tail entity t. Both the triple pattern and the tail entity are represented in a 4*D dimensional space. Table 1 presents three different approaches for representing the triple pattern (h, r, ?) in our model. The following methods are proposed for the representation of the query:

Name	query $(h, r, ?)$	$\text{embedding } \mathbf{h}, \mathbf{r} \in \mathcal{D}^d$
Tetra	$\mathbf{q} = \mathbf{h} \otimes \mathbf{r}^{\triangleleft}$	$\mathbf{h} = \mathbf{s}_h + \mathbf{x}_h^{\mathcal{T}_1} oldsymbol{i} + \mathbf{y}_h^{\mathcal{T}_2} oldsymbol{j} + \mathbf{z}_h^{\mathcal{T}_3} oldsymbol{k}, \mathbf{r}^{\triangleleft} = rac{\mathbf{r}}{ \mathbf{r} }$
Robin	$\mathbf{q} = \mathbf{h} \otimes oldsymbol{h}_{lt}^{\triangleleft^{\mathcal{T}_1}} + oldsymbol{h}_l^{\mathcal{T}_0} + oldsymbol{h}_t^{\mathcal{T}_1} + \mathbf{r}^{\triangleleft^2}$	$egin{aligned} m{h}_{lt}^{\mathcal{T}_1} = \mathbf{s}_h^{l^{\mathcal{T}_0}} + \mathbf{x}_h^{l^{\mathcal{T}_0}} m{i} + \mathbf{y}_h^{t^{\mathcal{T}_1}} m{j} + \mathbf{z}_h^{t^{\mathcal{T}_1}} m{k}, m{h}_{lt}^{\triangleleft^{\mathcal{T}_1}} = rac{m{h}_{lt}^{\mathcal{T}_1}}{ m{h}_{lt}^{\mathcal{T}_1} } \end{aligned}$
Lion		$egin{aligned} &m{h}_t^{\mathcal{T}_1\mathcal{T}_2} = {f s}_h^{t^{\mathcal{T}_1}} + {f x}_h^{t^{\mathcal{T}_1}} m{i} + {f y}_h^{t^{\mathcal{T}_2}} m{j} + {f z}_h^{t^{\mathcal{T}_2}} m{k}, m{h}_t^{\triangleleft^{\mathcal{T}_1\mathcal{T}_2}} = rac{m{h}_t^{\mathcal{T}_1\mathcal{T}_2}}{ m{h}_t^{\intercal_1\mathcal{T}_2} } \end{aligned}$
	Table 1. Query repr	esentations derived by our models.

Text-enhanced relaTional RotAtion (Tetra): This model comprises four parts for representing each entity. For each head entity, node representation \mathbf{s}_h is learned from a graph embedding of the KG structure, and the components $(\mathbf{x}_h^{\tau_1}, \mathbf{y}_h^{\tau_2}, \mathbf{z}_h^{\tau_3})$ are learned from textual embeddings (word, sentence, and document) of the entities using three pre-trained language models. Likewise, for each tail entity, \mathbf{s}_t and $(\mathbf{x}_t^{\tau_1}, \mathbf{y}_t^{\tau_2}, \mathbf{z}_t^{\tau_3})$ are also learned. The Tetra model represents the query by learning relation-specific rotations of the head in Quaternion or Dihedron space, and \otimes refers to the Quaternion or Dihedron products (see equation 1, 2) in Quaternion or Dihedron space. The resulting query inherently contains pairwise correlations between each of $\mathbf{s}_h, \mathbf{x}_h^{\tau_1}, \mathbf{y}_h^{\tau_2}, \mathbf{z}_h^{\tau_3}$, thus providing a rich feature representation for the corresponding query.

Multi-texts RelatiOn-Based rotatIon and translatioN (Robin): In this model, we incorporate both the vector of the entity name (e.g., "Berlin") indexed by l (i.e., $h_l^{\mathcal{T}_0}$) and the vector of the textual description indexed by t (i.e., $h_t^{\mathcal{T}_1}$). We perform a rotation of the form $\boldsymbol{h} \otimes \boldsymbol{h}_{l_t}^{\triangleleft^{\tau_1}}$ and a translation of the form $\boldsymbol{h}_l^{\mathcal{T}_0} + \boldsymbol{h}_t^{\mathcal{T}_1} + \boldsymbol{r}^{\triangleleft}$ derived from these two sources of information. Specifically, $\boldsymbol{h}_{lt}^{\triangleleft^{\mathcal{T}_1}}$ is obtained by normalizing $h_{lt}^{\mathcal{T}1}$. We always use Word2Vec (\mathcal{T}_0) to embed entity names, but we use a different pre-trained language model for embedding entity descriptions, which is selected based on performance in experiments (details provided in the experimental section). We utilize two distinct neural networks (details in Section 4.2) to generate distinct representations $\mathbf{s}_{h}^{l^{\tau_{0}}}$ and $\mathbf{x}_{h}^{l^{\tau_{0}}}$ given the same embedding from Word2Vec \mathcal{T}_{0} . Similarly, $\mathbf{y}_{h}^{t^{\tau_{1}}}$ and $\mathbf{z}_{h}^{t^{\tau_{1}}}$ are distinct representations given the same embedding from another pre-trained language model \mathcal{T}_1 . Consequently, the query is computed by combining the head entity embedding from the KG, relation label embedding, entity name, and entity description through translation and rotation in Quaternion or Dihedron space: $\mathbf{q} = \mathbf{h} \otimes \mathbf{h}_{lt}^{\triangleleft \mathcal{T}_1} + \mathbf{h}_l^{\mathcal{T}_0} + \mathbf{h}_t^{\mathcal{T}_1} + \mathbf{r}^{\triangleleft}$, where h is the graph embedding of the head entity. Incorporating both translation and rotation improves the model's expressiveness compared to utilize only a single rotation [21,7].

Multi-Language models relation rOtation and translation (Lion): In this model, we utilize two pre-trained language models $(\mathcal{T}_1, \mathcal{T}_2)$ to embed the same entity description and adjust their dimensions using NNs (detailed in Section 4.2). We then construct a vector for rotation as follows: $\mathbf{h}^{\mathcal{T}_1\mathcal{T}_2} = \mathbf{s}_h^{t^{\mathcal{T}_1}} + \mathbf{x}_h^{t^{\mathcal{T}_1}} \mathbf{i} + \mathbf{y}_h^{t^{\mathcal{T}_2}} \mathbf{j} + \mathbf{z}_h^{t^{\mathcal{T}_2}} \mathbf{k}, \mathbf{h}^{\mathcal{T}_1\mathcal{T}_2}^{\mathcal{T}_2} = \frac{\mathbf{h}^{\mathcal{T}_1\mathcal{T}_2}}{|\mathbf{h}^{\mathcal{T}_1\mathcal{T}_2}|}$. Together with the rotation $\mathbf{h} \otimes \mathbf{h}_t^{\mathcal{T}^{\mathcal{T}_2}}$, we use the embedding of the entity description $\mathbf{h}_t^{\mathcal{T}_1}, \mathbf{h}_t^{\mathcal{T}_2}$ to represent a translation for query representation in Quaternion or Dihedron spaces: $\mathbf{q} = \mathbf{h} \otimes \mathbf{h}_t^{\mathcal{T}^{\mathcal{T}_2}} + \mathbf{h}_t^{\mathcal{T}_1} + \mathbf{h}_t^{\mathcal{T}_2} + \mathbf{r}^{\triangleleft}$. The query representations mentioned above are related to the triple pattern

The query representations mentioned above are related to the triple pattern (h, r, ?). For the triple pattern (?, r, t), we adopt the approach of using $(t, r^{-1}, ?)$ for query representation, where r^{-1} is a reverse relation label corresponding to the relation label r. To create a set of |R| embeddings of reverse relation labels R^{-1} , we add an additional triple (t, r^{-1}, h) to the training set for each embedding of the reverse relation label $r^{-1} \in R^{-1}$, following the approach used in previous works [13,15]. When representing queries for these triples, we use the equations presented in Table 1, but with h replaced by t and r replaced by r^{-1} . It is worth noting that the choice of the appropriate model from Table 1 may depend on various characteristics of the KG, such as sparsity and density, quality of textual description, etc. For instance, if the KG has a complex structure, a more expressive model like the Robin and Lion may be required, because they mix both the translation and the rotation, which could be preferred over the Tetra relying solely on the rotation.

4.2 Dimension Adjustment

The underlying assumption of Equation 3 is that the vectors $\mathbf{s}_e, \mathbf{x}_e^{\mathcal{T}_1}, \mathbf{y}_e^{\mathcal{T}_2}$, and $\mathbf{z}_e^{\mathcal{T}_3}$ have the same dimension D. However, since pre-trained language models may produce vectors of different dimensions, we use a neural network to adjust their dimensions. Thus, we can rewrite Equation 3 as follows:

$$\mathbf{e} = \mathbf{s}_e + NN(\mathbf{x}_e^{\mathcal{T}_1})\mathbf{i} + NN(\mathbf{y}_e^{\mathcal{T}_2})\mathbf{j} + NN(\mathbf{z}_e^{\mathcal{T}_3})\mathbf{k},\tag{5}$$

where NN is a multilayer perceptron whose input and output dimensions are $D_{\mathcal{T}_i}$ and D, respectively.

In our dimension-adjustment module, we use an individual multi-layer network NN for each embedding from pre-trained language models. The input and output dimension of each NN are $D_{\mathcal{T}_i}$ and D, respectively. Among all embeddings, the largest embedding from BERT has size of 512, so we always adapt all embedding dimension D to 512. Our NN has two layers, each layer consists of a linear transformation and then a non-linear transformation. For the activation function in the non-linear transformation, we simply use hyperbolic tangent function.

4.3 Triple Plausibility Score and Training

To measure the plausibility score of a triple (h, r, t), we calculate the distance between the query **q** and the corresponding tail **t** as follows:

$$f(h, r, t) = -d(\boldsymbol{q}, \boldsymbol{t}) + b_h + b_t, \tag{6}$$

where b_h, b_t are entity-specific biases proposed in [1].

In Figure 1, a series of geometric representations are presented (located on top of the figure) in which the query and corresponding tail are matched (from the blue dot to the red dot). The textual description of "Q5220733" mentions the entity "Q621549" and the term "born", which is closely related to the "P19" relation label. Similarly, the textual description of "Q621549" includes the entities "Inglewood". These descriptions are strongly correlated and effectively cover the mention of the triple elements (head, relation label, tail). Consequently, based on the textual descriptions of these entities, it can be inferred that "Q5220733" was born in "Inglewood".

During the training phase, we minimize the cross-entropy loss function with uniform negative sampling as described in [7]. In particular, for a positive triple (h, r, t), we obtain negative triples by uniformly sampling negative tail entities $t' \in E$ such that $(h, r, t') \notin \mathcal{K}$. Besides, for any positive triple, we always train another triple involving inverse relation (t, r^{-1}, h') , where we similarly perform negative sampling to obtain negative head entities h'. This is based on previous work [16] that suggests the inclusion of triples with inverse relations can improve model performance.

Given positive and negative triples, the loss function can be defined as follows:

$$\mathcal{L} = -\sum_{h,r,t;t'} y^{t;t'} logf(h,r,t;t') - \sum_{t,r^{-1},h;h'} y^{h;h'} logf(t,r^{-1},h;h')$$
(7)

where $y^{t;t'} = \pm 1$ is the label for positive or negative triples when sampling tail entities, and $y^{h;h'}$ is similarly for head entities. During the training process, we employ the Adagrad optimizer [10] to optimize the model parameters. Furthermore, we utilize early stopping on the validation dataset to prevent overfitting.

5 Experiments

5.1 Experimental Setup

Datasets, Environments and Hyperparameters: We evaluate our proposed models on two domain-specific KG datasets: **NATIONS** [14], **Diabetes** [42], and two commonsense KG datasets: **FB15k-237** [30], and **YAGO-10**. Table 2 provides a summary of types and other statistic details of each dataset. Other details of datasets can be found in Appendix A. Besides, the details of our environments and hyperparameters can be found in Appendix B.

Dataset	J I .		#rel	#train	#val	#test
NATIONS	domain specific	14	55	1,592	199	201
Diabetes	domain specific	$7,\!886$		$56,\!830$		
FB15k-237	commonsense	14,904	237	271,431	17,503	20,427
YAGO-10	commonsense	$103,\!222$	30	490,214	$2,\!295$	2,292

 Table 2. The statistics of our datasets.

Evaluation Metrics: We evaluated our models using the link prediction task and the following standard evaluation metrics: Mean Reciprocal Rank (MRR) and Hits@K, where K is set to 1, 3, and 10. MRR calculates the mean reciprocal rank of the correct tail entity across all queries, while Hits@K measures the proportion of correct tail entities that rank in the top K positions. In accordance with prior work, we also employed the filtering setup [4] during evaluation to remove existing triples in the dataset from the ranking process.

Baselines and Our Ablation Models: We compare our proposed models against four baselines that do not consider textual information: TransE [3], ComplEx [31], AttE, and AttH [7]. We also compare against baselines that incorporate textual information: DKRL [37], ConMask [27], PretrainKGE [41], KG-BERT [39], and StAR [32]. We reimplemented ConMask and PretrainKGE and obtained the codes for DKRL, KG-BERT and StAR online.

We conducted an ablation study to evaluate different variants of our model with different combinations of pre-trained language models. To simplify, we use the abbreviations $\{W, F, D, S\}$ to represent the pre-trained language models Word2Vec, FastText, Doc2Vec, SentenceTransformer, respectively. We compared four variants of Robin that utilize one of $\{W, F, S, D\}$ individually for modeling the entity descriptions and always use W for modeling the entity names, namely, Robin_W, Robin_F, Robin_S and Robin_D. We further compared two variants of Lion that use $\{S, D\}$ or $\{F, S\}$, namely, Lion_SD and Lion_SF. We also compare three variants of Tetra that use only $\{S, F\}$ for Tetra_SF and use $\{W, S, F\}$ for Tetra_WSF. Besides, we do not incorporate any pre-trained language model into Tetra_zero. All our variants employ the Dihedron representation for better performance. By comparing the performance of our ablation models, we evaluated different aspects of our model, as shown in Table 3:

Ablation models to compare	Purpose of evaluation
different variants of Robin	difference from each individual pre-trained language model
different variants of Lion	different combinations of two pre-trained language models
different variants of Tetra	difference from numbers of incorporated pre-trained language models
Robins and Lions	different numbers of texts (name, description) utilized in our model

 Table 3. The design of our ablation models.

5.2 Link Prediction results and analysis

Table 4 presents the results of the link prediction task for the embedding dimensions D = 32 and D = 500, respectively. Our proposed models consistently outperform all baselines on all datasets.

However, the performance of our ablation variants varies across different datasets. In the small NATIONS dataset, Tetra outperforms Robin and Lion by a significant margin. This is due to the fact that on smaller datasets, the amount of structural information from the KG is limited, and the incorporation

of additional textual information becomes more crucial. Tetra performs better in this scenario because it incorporates three different pre-trained language models, allowing for a more comprehensive exploitation of textual information. The results on the three KGs suggest that Lion generally outperforms Robin, with the most significant improvement of a 3% higher MRR observed on YAGO-10 in the low-dimensional setting. These results demonstrate that incorporating more pre-trained language models to extract information from the same text is more effective than incorporating more types of text, such as entity names and descriptions. Additionally, Tetra's performance is comparable to Lion in the high-dimensional setting on FB15k-237, with Tetra_SF even achieving the best performance among all ablation variants on YAGO-10 in the high-dimensional setting. Since the primary difference between the Tetra and Lion variants is the mixture of translation and rotation, these results suggest that this mixture is more suitable in the low-dimensional setting.

We also compared all the different variants of Robin and Lion models together since they all use two pre-trained language models. We observed that their performances on smaller datasets such as NATIONS and Diabetes were quite similar, but on larger datasets, there were more noticeable differences. For instance, on the YAGO-10 dataset, Lion_SD outperformed Robin_S by 3.4% in terms of MRR in the low dimensional setting, and Lion_SF had 9% higher MRR than Robin_D in the high dimensional setting. These results suggest that the selection of the incorporated pre-trained language models is more critical on larger datasets.

For various Tetra variants, our findings indicate that Tetra_zero consistently underperforms, which highlights the significance of incorporating pre-trained language models. Comparing Tetra_SF and Tetra_WSF, we observe that the former generally exhibits superior performance on smaller datasets, while the latter performs better on larger datasets. This evidence suggests that incorporating more pre-trained language models is more appropriate when the structural information is insufficient, such as on smaller datasets.

Results of models purely based on pre-trained language models: We also conduct a comparison of the results obtained by KG-BERT [39] and StAR [32] in Tables 5. Please note that these approaches do not explicitly provide embeddings for entities and relation labels, and thus the embedding dimension D is not applicable. We obtained these results by replicating their experiments on the other three datasets, while their results on FB15k-237 were obtained from the original papers. The KG-BERT takes too much time running on the YAGO-10, so we can only report its intermediate testing result of Hits@10. These results from both baselines are lower than our best results. The reason for this is that approaches such as KG-BERT and StAR model triples as sequences of text using pre-trained language models, disregarding the structural information in KGs. As a result, they encounter entity ambiguity problems on larger datasets. Unlike these approaches, KGE models that explicitly model entity embeddings naturally possess a unique representation for each entity. In contrast, models like KG-BERT and StAR only have a unique representation for each word, and

Elt	M- J-1		Nat	ions			Diał	oetes			FB15	k-237			YAG	O-10	
Elements	Model	MRR	H@1	H@3	H@10												
	TransE	0.684	0.542	0.779	0.990	0.166	0.089	0.182	0.322	0.274	0.197	0.298	0.428	0.368	0.284	0.403	0.534
	ComplEx	0.610	0.460	0.697	0.978	0.136	0.069	0.144	0.273	0.250	0.178	0.275	0.395	0.344	0.277	0.365	0.480
Baselines	AttE	0.648	0.488	0.741	0.980	0.125	0.060	0.135	0.259	0.283	0.205	0.307	0.436	0.364	0.289	0.394	0.518
D=32	AttH	0.728	0.610	0.804	0.990	0.120	0.058	0.124	0.247	0.280	0.200	0.307	0.443	0.380	0.300	0.415	0.538
D=32	DKRL	0.660	0.505	0.774	0.998	0.158	0.085	0.171	0.310	0.230	0.159	0.250	0.368	0.339	0.255	0.373	0.509
	ConMask	0.662	0.505	0.761	0.988	0.155	0.083	0.169	0.305	0.245	0.171	0.268	0.390	0.362	0.294	0.389	0.504
	PretrainKGE	0.674	0.540	0.756	0.985	0.151	0.078	0.164	0.300	0.251	0.175	0.276	0.397	0.349	0.274	0.380	0.502
	Robin_W	0.730	0.610	0.801	0.990	0.173	0.096	0.188	0.333	0.290	0.208	0.317	0.449	0.363	0.281	0.396	0.528
	Robin_F	0.732	0.609	0.811	0.993	0.173	0.095	0.186	0.338	0.300	0.213	0.329	0.471	0.365	0.285	0.397	0.524
	Robin_S	0.732	0.612	0.799	0.980	0.173	0.095	0.188	0.333	0.304	0.222	0.331	0.465	0.363	0.282	0.398	0.528
Ours	Robin_D	0.728	0.610	0.789	0.993	0.173	0.097	0.187	0.333	0.294	0.213	0.321	0.452	0.366	0.286	0.401	0.528
D=32	Lion_SD	0.736	0.624	0.801	0.988	0.167	0.090	0.180	0.330	0.304	0.217	0.333	0.478	0.397	0.314	0.441	0.554
D=32	Lion_SF	0.727	0.605	0.801	0.993	0.175	0.097	0.190	0.340	0.301	0.214	0.330	0.475	0.395	0.314	0.439	0.548
	Tetra_zero	0.547	0.356	0.647	0.978	0.134	0.069	0.141	0.266	0.264	0.187	0.288	0.414	0.330	0.274	0.349	0.451
	Tetra_SF	0.773	0.652	0.856	0.990	0.157	0.086	0.166	0.299	0.278	0.196	0.304	0.439	0.255	0.178	0.274	0.421
	Tetra_WSF	0.780	0.669	0.858	0.995	0.155	0.084	0.169	0.302	0.266	0.188	0.289	0.421	0.169	0.113	0.180	0.288
	TransE	0.712	0.590	0.789	0.990	0.178	0.100	0.194	0.341	0.318	0.231	0.350	0.492	0.421	0.351	0.461	0.556
	ComplEx	0.626	0.483	0.699	0.978	0.144	0.077	0.155	0.283	0.308	0.223	0.337	0.482	0.410	0.341	0.443	0.550
Baselines	AttE	0.795	0.699	0.858	0.993	0.187	0.105	0.205	0.355	0.272	0.195	0.295	0.429	0.356	0.294	0.389	0.471
D=500	AttH	0.789	0.684	0.861	0.995	0.185	0.102	0.202	0.354	0.265	0.188	0.287	0.420	0.313	0.256	0.336	0.431
D=300	DKRL	0.706	0.582	0.786	0.990	0.162	0.083	0.176	0.328	0.239	0.169	0.260	0.375	0.333	0.239	0.371	0.520
	ConMask	0.713	0.587	0.808	0.993	0.165	0.086	0.180	0.335	0.258	0.183	0.284	0.405	0.381	0.306	0.421	0.519
	PretrainKGE	0.718	0.592	0.803	0.993	0.159	0.082	0.172	0.323	0.262	0.187	0.287	0.407	0.320	0.231	0.353	0.495
	Robin_W	0.731	0.614	0.796	0.993	0.192	0.111	0.207	0.363	0.328	0.235	0.362	0.514	0.402	0.327	0.442	0.541
	Robin_F	0.721	0.597		0.995	0.192	0.110	0.208	0.366	0.331	000		0.520	0.402	0.327	0.442	0.541
	Robin_S	0.730	0.614	0.786	0.993	0.192	0.109		0.368	0.325	0.231	0.360	0.512	0.436	0.365	0.471	0.571
Ours	Robin_D	0.729	0.612	0.801	0.995	0.191	0.107	0.208	0.368	0.332	0.237	0.370	0.522	0.35	0.272	0.395	0.500
D=500	Lion_SD	0.726	0.605	0.801	0.993	0.193	0.110	0.209	0.369			0.366	0.519	0.433	0.363	0.471	0.562
D=300	Lion_SF	0.725	0.602	0.801	0.993	0.194	0.111	0.209		0.332	0.237	0.367	0.521	0.440	0.366	0.478	0.577
	Tetra_zero	0.787	0.689	0.851		0.179	0.099	0.196	0.343				0.503	0.356	0.279	0.384	0.516
	Tetra_SF	0.816	0.709	0.884	0.995	0.181				0.336							0.593
	Tetra_WSF	0.822	0.731	0.893	0.993	0.186	0.102	0.204	0.360	0.323	0.233	0.353	0.501	0.443	0.365	0.482	0.588

Table 4. Link prediction results for both low (D=32) and high (D=500) dimensional settings. In each dimensional setting, **numbers** are the best results for each dataset.

Model	Nations						oetes			FB15k-237 YAGO-1						
widdei	MRR H@1 H@:			H@10	MRR	H@1	H@3	H@10	MRR	H@1	H@3	H@10	MRR	H@1	H@3	H@10
KG-BERT	0.592 0	0.420	0.716	0.982	0.063	0.022	0.057	0.143	-	-	-	0.420	-	-	-	0.292
StAR	0.545 0	0.348	0.677	0.950	0.102	0.033	0.103	0.229	0.296	0.205	0.322	0.482	0.254	0.169	0.271	0.426
Our best	0.822 0	0.731	0.893	0.995	0.194	0.111	0.209	0.369	0.336	0.245	0.370	0.522	0.445	0.367	0.489	0.593
•		CT	3.5	1	1 1		1.		1		1			1.	т	1

Table 5. Comparison of LM-based baselines and our best results. In each dimensionalsetting,numbersare the best results for each dataset.

entities are represented as a sequence of words. This become noisy with long entity descriptions, leading to noisy entity representations.

The importance of integration in the hypercomplex space To demonstrate the significance of integrating different features from texts in the hypercomplex space, we construct an ablation model, $TransE_Concat$, by concatenating four representations $\{W, F, D, S\}$ and treating it as the input for TransE. The purpose of $TransE_Concat$ is to assess whether the performance gain truly arises from the integration of the hypercomplex space or not. We reused the low-dimensional results of TransE and the Dihedron version of our models from Tables 4. Simultaneously, we re-run the $TransE_Concat$ model, and the results are presented in Table 6. We observe that $TransE_Concat$ outperforms TransE on the smallest dataset, Nations, but it falls short in comparison to our best model, Tetra_WSF. For the other larger datasets, $TransE_Concat$ yield inferior results compared to Lion and even TransE. These findings suggest that the simple concatenation strategy fails to efficiently capture the interaction between different features.

In contrast, our approach inherently accounts for such interactions due to the essence of the Dihedron product in Equation 2, along with various geometric perspectives illustrated in Figure 2.

Model		Nat	ions		Diabetes					FB15k-237 YAGO-10					O-10	
Model	MRR	H@1	H@3	H@10	MRR	H@1	H@3	H@10	MRR	H@1	H@3	H@10	MRR	H@1	H@3	H@10
TransE	0.684	0.542	0.779	0.990	0.166	0.089	0.182	0.322	0.274	0.197	0.298	0.428	0.368	0.284	0.403	0.534
TransE_Concat	0.726	0.612	0.786	0.983	0.161	0.088	0.174	0.312	0.257	0.182	0.278	0.406	0.149	0.087	0.160	0.272
												0.478				
Lion_SF	0.727	0.605	0.801	0.993	0.175	0.097	0.190	0.340	0.301	0.214	0.330	0.475	0.395	0.314	0.439	0.548
Tetra_WSF	0.780	0.669	0.858	0.995	0.155	0.084	0.169	0.302	0.266	0.188	0.289	0.421	0.169	0.113	0.180	0.288
Table 6. A	Table 6. Ablation study results of concatenating representations for the low (D=32)															

dimensional setting, where **numbers** are the best results for each dataset.

Comparison of Quaternion and Dihedron: We conducted a comparison of the query representation using Quaternion and Dihedron on three variants of our model (Robin_S, Lion_SF, and Tetra_WSF) by performing link prediction experiments on FB15k-237. We reused the results of the Dihedron version of each model from Tables 4, while rerunning the Quaternion version. The results, as shown in Table 7, indicate that Dihedron generally outperforms Quaternion, which is in line with our earlier claim in the Preliminary that Dihedron is a more expressive representation than Quaternion.

				=32)				
Model				H@10				
Robin_S (Quaternion)	0.290	0.205	0.317	0.459	0.322	0.229	0.355	0.505
Robin_S (Dihedron)	0.304	0.222	0.331	0.465	0.325	0.231	0.360	0.512
Lion_SF (Quaternion)	0.295	0.208	0.322	0.465	0.320	0.228	0.353	0.505
Lion_SF (Dihedron)	0.301	0.214	0.330	0.475	0.332	0.237	0.367	0.521
Tetra_WSF (Quaternion)	0.270	0.192	0.294	0.420	0.318	0.227	0.351	0.499
Tetra_WSF (Dihedron)	0.269	0.192	0.295	0.419	0.328	0.237	0.361	0.509

Table 7. Link prediction results on FB15k-237 with both dimensions. Each model use Quaternion product in Equation 1 or Dihedron product in Equation 2.

5.3 Effect Of Textual Information In Entity Representation

In this visualization, we demonstrate the impact of pre-trained language models on the Tetra_WSF model's performance. We selected two datasets, FB15k-237 and YAGO-10, and computed the average cosine similarities on all testing triples of each dataset. The heat maps in Figure 3 and 4 show the cosine similarities between the four parts of our 4*D dimensional representation: *entity embedding*, *word embedding*, *sentence embedding*, and *document embedding*. By examining the similarities on the diagonal of the heat maps, we can assess the contribution of each part when matching the query and the tail in the link prediction task.

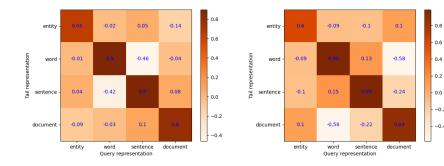


Fig. 3. Cosine similarities of the query and tail of triples on FB15k-237.

Fig. 4. Cosine similarities of the query and tail of triples on YAGO-10.

Among the four types of embeddings, the similarities between word-word, sentence-sentence, and document-document embeddings are higher than the similarity between entity-entity embeddings, indicating that semantic information at the word, sentence, and document levels are helpful in matching queries and tails. We conclude that all three levels of textual information from entity descriptions capture important semantic information during the matching between queries and tails.

5.4 Contribution of individual sentences

In this analysis, we aim to investigate how our Robin_S model leverages sentencelevel representations by selecting important sentences. Specifically, we evaluate the model's performance on the YAGO-10 dataset for link prediction and collect sentences from the descriptions of the head and tail entities for each triple. We then compute the importance of each sentence using the Shapley value method [25] and rank them in descending order of importance. Finally, we manually inspect the semantics of each highly ranked sentence, and conclude that our model effectively exploits sentence-level information for the corresponding triple if a semantically important sentence receives a high rank.

Table 8 presents the top-3 important sentences from the entity descriptions, as identified by the Shapley value, in the YAGO-10 dataset. For the first triple (MarsCallahan, created, Zigs(film)), the top-ranked sentence comes from the tail description and contains the keywords "directed by Mars Callahan," which is about the head entity. For the second triple (MargaretOfGeneva, isMarriedTo, ThomasCountOfSavoy), the top-1 and top-2 sentences refer to the definition of both entities. Notably, the keywords "escorting" and "carried her off" in the top-3 sentence provide information about the relation label "isMarriedTo." These examples demonstrate how our model effectively exploits sentence-level information from the entity descriptions for link prediction.

Triple	Sentence	Sentence	Sentence						
Tuble	rank	source	Sentence						
MarsCallahan.	1	tail	Zigs is a 2001 English language drama starring Jason Priestley Peter Dobson and Richard Portnow						
created.	1	tan	and directed by Mars Callahan.						
	2	tail	The film received an r rating by the MPAA.						
Zigs(film)	3	head	At the age of eleven Callahan toured with a children's musical group through thirty-seven states.						
MargaretOfGeneva,	1	tail	Thomas Tommaso I was count of savoy from 1189 to 1233 he is sometimes numbered Thomas I						
isMarriedTo.	1	tan	to distinguish him from his son of the same name who governed savoy but was not count.						
ThomasCountOfSavov	2	head	Margaret of Geneva 1180-1252 countess of savoy was the daughter of William I count of Geneva.						
1 nomasCountOrSavoy	3	head	When her father was escorting her to France in May 1195 Thomas I of savoy carried her off.						

Table 8. Examples about sentence contribution of our model, where a sentence with higher rank (smaller number) is more important. The source of the sentence indicates whether a sentence comes from the description of a head or tail entity.

6 Conclusion

In this study, we investigated the effectiveness of incorporating multi-level textual information by using multiple pre-trained language models in a KGE model. Our novel KGE model based on the Dihedron algebra captures the interactions between embeddings from pre-trained language models, resulting in better representations for incomplete KGs. Our experiments demonstrate that the incorporation of more pre-trained language models is beneficial for extracting information from text in KGs, particularly on small or sparse KGs. While other recent work [19] focuses on unifying information from multiple sources, our work is the first to explore the use of multiple pre-trained language models in the representation learning of KGs. In future work, we plan to investigate the incorporation of multi-source information in multi-hop KG completion scenarios. Beside the KG completion task, we also plan to apply our model to various other tasks. For instance, we can adapt it to predict entity types given a schema or to facilitate complex logical query answering.

Supplemental Material Statement: The datasets and our implementation are available at https://github.com/ZihaoWang/text_enhanced_KGE. The Appendix can be found in our full Arxiv version https://arxiv.org/abs/2208.02743.

Acknowledgement

The authors thank the International Max Planck Research School for Intelligent Systems (IMPRS-IS) for supporting Zihao Wang. Zihao Wang and Mojtaba Nayyeri have been funded by the German Federal Ministry for Economic Affairs and Climate Action under Grant Agreement Number 01MK20008F (Service-Meister) and ATLAS project funded by Bundesministerium für Bildung und Forschung (BMBF).

A Details of Datasets

The **NATIONS** dataset [14] is a small-scale KG that consists of relation labels between countries. In this KG, the entity names are provided, and we manually collect entity descriptions from Wikipedia. The **Diabetes** dataset is a medicaldomain KG [42], which contains both names and descriptions for entities. The **FB15k-237** [30] is a subset of the Freebase dataset FB15k [3] with data leakage caused by inverse relations resolved. We collect triples and entity descriptions from [37] and entity names from the dataset⁷. Lastly, the **YAGO-10** is a subset of the YAGO dataset [?]. We collect triples and entity names from the repository⁸ and entity descriptions from the repository⁹.

B Environment and Hyperparameters

Our models are implemented using PyTorch [?] and built on top of Chami's framework [7]. We utilize several pre-trained language models, namely *Word2Vec* [?] and *Doc2Vec* [17] from the Python Gensim library, *fastText*[2]¹⁰, and *Sentence Transformer* with the pre-trained model *distilbert-base-nli-mean-tokens*¹¹.

The hyperparameters we use for both low(D = 32) and high dimension(D = 500) setup are shown in Table 9, where b is the batch size, l_r is the learning rate and n is the negative sampling size. Specifically, n = -1 indicates that we use full cross-entropy loss that takes all other triples in the dataset as negative triples instead of performing negative sampling.

Dataset	D	b	l_r	n
NATIONS	32	400	0.01	100
INATIONS	500	400	0.01	10
Diabetes	32	100	0.25	-1
Diabetes			0.05	
FB15k-237			0.01	
I DI5K-257	500	100	0.01	100
YAGO-10	32	400	0.25	100
	500	100	0.01	-1

Table 9. Optimal hyperparameters for all models on each dataset.

C Semantic Clustering Of Entity Embedding

We present an analysis of the semantics of learned entity embeddings from our best-performing model, Robin_S, on the FB15k-237 dataset. The goal is

⁷ https://git.uwaterloo.ca/jimmylin/BuboQA-data/raw/master/FB5M.name.txt.bz2

⁸ https://github.com/TimDettmers/ConvE

⁹ https://github.com/pouyapez/mkbe

¹⁰ https://dl.fbaipublicfiles.com/fasttext/vectors-wiki/wiki.simple.zip

¹¹ https://huggingface.co/sentence-transformers

to determine if semantically similar entities also have similar representations in the learned embedding space. Specifically, we apply K-means clustering and t-SNE [?] dimension reduction to the learned entity embeddings, resulting in a 2-dimensional visualization shown in Figure 5. The results of the analysis show that semantically related entities are indeed clustered together in the learned embedding space. For instance, universities and languages are separated into distinct blue and red clusters, respectively. This suggests that our model is capable of capturing meaningful semantic relationships between entities in the KG.

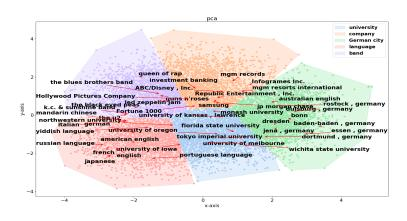


Fig. 5. The clustering of trained entity embeddings from our model Robin_S model on the FB15k-237 dataset where dimension D = 32. Each cluster in the figure represents a particular topic, each point corresponds to an entity in the dataset, and each red arrow points to the corresponding point of an entity name.

References

- 1. Balazevic, I., Allen, C., Hospedales, T.: Multi-relational poincaré graph embeddings. Advances in Neural Information Processing Systems **32** (2019)
- Bojanowski, P., Grave, E., Joulin, A., Mikolov, T.: Enriching word vectors with subword information. Transactions of the Association for Computational Linguistics 5, 135–146 (2017)
- Bordes, A., Usunier, N., Garcia-Duran, A., Weston, J., Yakhnenko, O.: Translating embeddings for modeling multi-relational data. Advances in neural information processing systems 26 (2013)
- 4. Bordes, A., Usunier, N., Garcia-Duran, A., Weston, J., Yakhnenko, O.: Translating embeddings for modeling multi-relational data. In: Burges, C.J.C., Bottou, L., Welling, M., Ghahramani, Z., Weinberger, K.Q. (eds.) Advances in Neural Information Processing Systems. vol. 26. Curran Associates, Inc. (2013), https://proceedings.neurips.cc/paper/2013/file/ 1cecc7a77928ca8133fa24680a88d2f9-Paper.pdf
- Brayne, A., Wiatrak, M., Corneil, D.: On masked language models for contextual link prediction. In: Agirre, E., Apidianaki, M., Vulic, I. (eds.) Proceedings of Deep Learning Inside Out: The 3rd Workshop on Knowledge Extraction and Integration for Deep Learning Architectures, DeeLIO@ACL 2022, Dublin, Ireland and Online, May 27, 2022. pp. 87–99. Association for Computational Linguistics (2022)
- Cao, Z., Xu, Q., Yang, Z., Cao, X., Huang, Q.: Dual quaternion knowledge graph embeddings. In: AAAI. pp. 6894–6902. AAAI Press (2021)
- Chami, I., Wolf, A., Juan, D., Sala, F., Ravi, S., Ré, C.: Low-dimensional hyperbolic knowledge graph embeddings. In: Jurafsky, D., Chai, J., Schluter, N., Tetreault, J.R. (eds.) Proceedings of the 58th Annual Meeting of the Association for Computational Linguistics, ACL 2020, Online, July 5-10, 2020. pp. 6901–6914. Association for Computational Linguistics (2020)
- 8. Choudhary, S., Luthra, T., Mittal, A., Singh, R.: A survey of knowledge graph embedding and their applications. arXiv preprint arXiv:2107.07842 (2021)
- Clouâtre, L., Trempe, P., Zouaq, A., Chandar, S.: MLMLM: link prediction with mean likelihood masked language model. In: Zong, C., Xia, F., Li, W., Navigli, R. (eds.) Findings of the Association for Computational Linguistics: ACL/IJCNLP 2021, Online Event, August 1-6, 2021. Findings of ACL, vol. ACL/IJCNLP 2021, pp. 4321–4331. Association for Computational Linguistics (2021)
- Duchi, J.C., Hazan, E., Singer, Y.: Adaptive subgradient methods for online learning and stochastic optimization. J. Mach. Learn. Res. 12, 2121–2159 (2011). https://doi.org/10.5555/1953048.2021068, https://dl.acm.org/doi/10. 5555/1953048.2021068
- 11. Ethayarajh, K.: How contextual are contextualized word representations? comparing the geometry of bert, elmo, and GPT-2 embeddings. In: EMNLP/IJCNLP (1). pp. 55–65. Association for Computational Linguistics (2019)
- Ji, S., Pan, S., Cambria, E., Marttinen, P., Philip, S.Y.: A survey on knowledge graphs: Representation, acquisition, and applications. IEEE Transactions on Neural Networks and Learning Systems (2021)
- Kazemi, S.M., Poole, D.: Simple embedding for link prediction in knowledge graphs. Advances in neural information processing systems **31** (2018)
- 14. Kok, S., Domingos, P.: Statistical predicate invention. In: Proceedings of the 24th international conference on Machine learning. pp. 433–440 (2007)
- Lacroix, T., Usunier, N., Obozinski, G.: Canonical tensor decomposition for knowledge base completion. In: International Conference on Machine Learning. pp. 2863–2872. PMLR (2018)

- 20 Authors Suppressed Due to Excessive Length
- Lacroix, T., Usunier, N., Obozinski, G.: Canonical tensor decomposition for knowledge base completion. In: Dy, J.G., Krause, A. (eds.) Proceedings of the 35th International Conference on Machine Learning, ICML 2018, Stockholmsmässan, Stockholm, Sweden, July 10-15, 2018. Proceedings of Machine Learning Research, vol. 80, pp. 2869–2878. PMLR (2018), http://proceedings.mlr.press/v80/lacroix18a. html
- Le, Q.V., Mikolov, T.: Distributed representations of sentences and documents. CoRR abs/1405.4053 (2014), http://arxiv.org/abs/1405.4053
- Li, M., Wang, B., Jiang, J.: Siamese pre-trained transformer encoder for knowledge base completion. Neural Processing Letters 53(6), 4143–4158 (2021)
- Li, X., Zhao, X., Xu, J., Zhang, Y., Xing, C.: IMF: interactive multimodal fusion model for link prediction. In: WWW. pp. 2572–2580. ACM (2023)
- Nayyeri, M., Vahdati, S., Khan, M.T., Alam, M.M., Wenige, L., Behrend, A., Lehmann, J.: Dihedron algebraic embeddings for spatio-temporal knowledge graph completion. In: European Semantic Web Conference. pp. 253–269. Springer (2022)
- Nayyeri, M., Xu, C., Vahdati, S., Vassilyeva, N., Sallinger, E., Yazdi, H.S., Lehmann, J.: Fantastic knowledge graph embeddings and how to find the right space for them. In: International Semantic Web Conference. pp. 438–455. Springer (2020)
- Nickel, M., Murphy, K., Tresp, V., Gabrilovich, E.: A review of relational machine learning for knowledge graphs. Proceedings of the IEEE 104(1), 11–33 (2015)
- Pennington, J., Socher, R., Manning, C.D.: Glove: Global vectors for word representation. In: EMNLP. pp. 1532–1543. ACL (2014)
- 24. Petroni, F., Rocktäschel, T., Riedel, S., Lewis, P., Bakhtin, A., Wu, Y., Miller, A.: Language models as knowledge bases? In: Proceedings of the 2019 Conference on Empirical Methods in Natural Language Processing and the 9th International Joint Conference on Natural Language Processing (EMNLP-IJCNLP). pp. 2463–2473. Association for Computational Linguistics, Hong Kong, China (2019)
- 25. Shapley, L.S.: 17. A value for n-person games. Princeton University Press (2016)
- 26. Shen, J., Wang, C., Gong, L., Song, D.: Joint language semantic and structure embedding for knowledge graph completion. In: Calzolari, N., Huang, C., Kim, H., Pustejovsky, J., Wanner, L., Choi, K., Ryu, P., Chen, H., Donatelli, L., Ji, H., Kurohashi, S., Paggio, P., Xue, N., Kim, S., Hahm, Y., He, Z., Lee, T.K., Santus, E., Bond, F., Na, S. (eds.) Proceedings of the 29th International Conference on Computational Linguistics, COLING 2022, Gyeongju, Republic of Korea, October 12-17, 2022. pp. 1965–1978. International Committee on Computational Linguistics (2022)
- 27. Shi, B., Weninger, T.: Open-world knowledge graph completion. arXiv preprint arXiv:1711.03438 (2017)
- Sun, Z., Deng, Z., Nie, J., Tang, J.: Rotate: Knowledge graph embedding by relational rotation in complex space. In: 7th International Conference on Learning Representations, ICLR 2019, New Orleans, LA, USA, May 6-9, 2019. OpenReview.net (2019)
- 29. Toth, G., Tâoth, G.: Glimpses of algebra and geometry, vol. 1810. Springer (2002)
- Toutanova, K., Chen, D.: Observed versus latent features for knowledge base and text inference. In: CVSC. pp. 57–66. Association for Computational Linguistics (2015)
- Trouillon, T., Welbl, J., Riedel, S., Gaussier, É., Bouchard, G.: Complex embeddings for simple link prediction. In: International Conference on Machine Learning. pp. 2071–2080 (2016)
- 32. Wang, B., Shen, T., Long, G., Zhou, T., Wang, Y., Chang, Y.: Structure-augmented text representation learning for efficient knowledge graph completion. In: Leskovec,

J., Grobelnik, M., Najork, M., Tang, J., Zia, L. (eds.) WWW '21: The Web Conference 2021, Virtual Event / Ljubljana, Slovenia, April 19-23, 2021. pp. 1737–1748. ACM / IW3C2 (2021)

- Wang, C., Nulty, P., Lillis, D.: A comparative study on word embeddings in deep learning for text classification. In: NLPIR. pp. 37–46. ACM (2020)
- Wang, Q., Mao, Z., Wang, B., Guo, L.: Knowledge graph embedding: A survey of approaches and applications. IEEE Transactions on Knowledge and Data Engineering 29(12), 2724–2743 (2017)
- Wang, X., Gao, T., Zhu, Z., Zhang, Z., Liu, Z., Li, J., Tang, J.: Kepler: A unified model for knowledge embedding and pre-trained language representation. Transactions of the Association for Computational Linguistics 9, 176–194 (2021)
- Wang, Z., Zhang, J., Feng, J., Chen, Z.: Knowledge graph embedding by translating on hyperplanes. In: AAAI. pp. 1112–1119. Citeseer (2014)
- Xie, R., Liu, Z., Jia, J., Luan, H., Sun, M.: Representation learning of knowledge graphs with entity descriptions. In: Proceedings of the AAAI Conference on Artificial Intelligence. vol. 30 (2016)
- 38. Xu, C., Li, R.: Relation embedding with dihedral group in knowledge graph. In: Korhonen, A., Traum, D.R., Màrquez, L. (eds.) Proceedings of the 57th Conference of the Association for Computational Linguistics, ACL 2019, Florence, Italy, July 28-August 2, 2019, Volume 1: Long Papers. pp. 263–272. Association for Computational Linguistics (2019)
- Yao, L., Mao, C., Luo, Y.: Kg-bert: Bert for knowledge graph completion. arXiv preprint arXiv:1909.03193 (2019)
- Zhang, S., Tay, Y., Yao, L., Liu, Q.: Quaternion knowledge graph embeddings. In: NeurIPS (2019)
- 41. Zhang, Z., Liu, X., Zhang, Y., Su, Q., Sun, X., He, B.: Pretrain-KGE: Learning knowledge representation from pretrained language models. In: Findings of the Association for Computational Linguistics: EMNLP 2020. pp. 259–266. Association for Computational Linguistics, Online (Nov 2020)
- Zhu, C., Yang, Z., Xia, X., Li, N., Zhong, F., Liu, L.: Multimodal reasoning based on knowledge graph embedding for specific diseases. Bioinformatics 38(8), 2235-2245 (02 2022). https://doi.org/10.1093/bioinformatics/btac085, https://doi.org/10. 1093/bioinformatics/btac085