# Template matching with white balance adjustment under multiple illuminants

1<sup>st</sup> Teruaki Akazawa Tokyo Metropolitan University Tokyo, Japan akazawa-teruaki@ed.tmu.ac.jp 2<sup>nd</sup> Yuma Kinoshita *Tokai University* Kanagawa, Japan ykinoshita@tsc.u-tokai.ac.jp 3<sup>rd</sup> Hitoshi Kiya Tokyo Metropolitan University Tokyo, Japan kiya@tmu.ac.jp

Abstract—In this paper, we propose a novel template matching method with a white balancing adjustment, called N-white balancing, which was proposed for multi-illuminant scenes. To reduce the influence of lighting effects, N-white balancing is applied to images for multi-illumination color constancy, and then a template matching method is carried out by using adjusted images. In experiments, the effectiveness of the proposed method is demonstrated to be effective in object detection tasks under various illumination conditions.

Index Terms—Color Image Processing, Color Constancy, White Balance Adjustment, Object Detection, Template Matching

# I. INTRODUCTION

White balancing (WB) is a technique that reduces color distortion caused by the difference between light sources (i.e., lighting effects). WB is also related to color constancy, so algorithms used to attain color constancy are frequently used for WB [1]-[16]. Typical algorithms are carried out by mapping a source white point (i.e., a set of tristimulus values calculated from pixels in a white region remaining lighting effects) into a ground truth white point, which is a set of tristimulus values that serves to define the color "white" in image capture [17]. However, most conventional white balance algorithms do not consider adjusting multi-illuminant scenes. Therefore, when applying color template matching [18] to a query image captured under multiple illuminants, the image cannot be correctly adjusted, so the accuracy of template matching may significantly decrease. Accordingly, in this paper, we propose a template matching scheme that uses N-white balancing, which was recently proposed for correcting images captured under various illumination conditions [19]. In experiments, the proposed method was demonstrated to be effective in color template matching under various illumination conditions.

#### II. PROPOSED METHOD

We propose a template matching scheme that uses N-white balancing.

#### A. Overview

Figure 1 shows an overview of the proposed method, where I with a size of  $W \times H$  and T with a size of  $w \times h$ 



Fig. 1: Overview of proposed method.

denote a query image and a template image, respectively. In the proposed method, color template matching [18] is carried out to distinguish the color difference of templates. We assume that I is captured under various illumination conditions including multiple illuminants. Hence, to efficiently reduce the influence of multiple illuminants, N-white balancing [19] is applied to I. Existing methods proposed for multi-illumination color constancy [20]–[23] are required to estimate the exact number of light sources. In contrast, N-white balancing can maintain a high accuracy even when we cannot estimate the exact number of light sources. Accordingly, we apply N-white balancing to I to reduce the influence of lighting effects for color template matching.

## B. N-white balancing

The procedure of N-white balancing [19] is given as follows.

- 1) Determine a ground truth white point  $G = (X_G, Y_G, Z_G)^{\top}$  by calculating from pixels in a white region under an ideal light source as in [24].
- 2) Determine the number of source white points N.
- 3) Divide I into N blocks.
- 4) Apply a source white point estimation algorithm [1]–[9] to each block to determine N source white points  $S_m = (X_{\text{S}m}, Y_{\text{S}m}, Z_{\text{S}m})^{\top}$   $(m \in \{1, 2, \cdots, N\}).$
- 5) Calculate the cosine similarity between  $S_m$  and every pixel in each block, and then decide the coordinates of the closest pixel to  $S_m$  as  $(x_{\text{Sm}}, y_{\text{Sm}})$ .
- 6) Adjust pixels in I by using  $G, S_m, (x_{Sm}, y_{Sm})$  in accordance with the method in [19].
- Also, N-white balancing has the following properties.
- (a) N-white balancing enables us to adjust multi-illuminant scenes in addition to single ones.

(b) N-white balancing can give a high accuracy even when the parameter N is larger than the exact number of light sources in a scene.

Because of property (b), we recommend setting N to between 4 and 10 in 2), which is sufficiently larger than the number of light sources in general scenes. Also, if N = 1 is chosen, N-white balancing is reduced to white balance adjustments for single illuminants.

C. Template matching with N-white balancing

The proposed method is carried out as follows.

(i) Prepare T captured under a single light source.

- (ii) Apply a conventional white balance adjustment to T to map a source white point into a ground truth one.
- (iii) Prepare I as a query image.
- (iv) Apply N-white balancing to I following 1)–6) in Section II-B.
- (v) Calculate normalized cross-correlation [25], given as

$$R(x,y) = \sum_{c} \frac{\sum_{i=1}^{w} \sum_{j=1}^{h} T(i,j,c) \cdot I(x+i,y+j,c)}{\sqrt{\sum_{i=1}^{w} \sum_{j=1}^{h} (T(i,j,c))^2} \sqrt{\sum_{i=1}^{w} \sum_{j=1}^{h} (I(x+i,y+j,c))^2}},$$
(1)

where (x, y) is the pixel coordinates of  $I, c \in \{R, G, B\}$ is the channels of I and T, T(i, j, c) is the pixel value in T with coordinates (i, j) and a channel c, and I(x + i, y + j, c) likewise.

(vi) Calculate

**D**/

$$(x', y') = \underset{(x', y')}{\arg \max} R(x', y'),$$
 (2)

where  $(x', y') \in \{(0, 0), (0, 1), \dots, (W, H)\}$ . (x', y') is the location of template *T*.

## **III. EXPERIMENTS**

We conducted experiments to confirm the effectiveness of the proposed method.

#### A. Experimental conditions

In the first experiment, we used two sets of images with a size of  $627 \times 418$  as query images for template matching, and the two sets were named "four stars" and "seven stars," respectively. In each set, the same scene was captured under two different illumination conditions: single and multiple illuminants (see Fig. 2). A template image with a size of  $81 \times 81$  was captured under a single light source (see Fig. 3). In the second experiment, we used the Robust pattern matching performance evaluation dataset (available online in [26]). This dataset includes three subsets named "Guitar dataset," "Mere Poulard A dataset," and "Mere Poulard B dataset." In this experiment, we used the Guitar dataset and the Mere Poulard A dataset. The Guitar dataset contains 7 templates with a size of  $63 \times 63$  and 10 query images with a size of  $640 \times 480$ . Also, the Mere Poulard B dataset includes a template with a size of  $85 \times 53$  and 12 query images with a size of  $640 \times 480$ .




Fig. 2: Two sets of query images used in first experiment. (a) "Four stars" captured under single light source, (b) "four stars" captured under multiple light sources, (c) "seven stars" captured under single light source, and (d) "seven stars" captured under multiple light sources.



Fig. 3: Template image used in first experiment.

The query images were captured under various illumination conditions, and the template images were captured under an ideal light source.

The proposed method was performed in accordance with Section II-C, where the D65 standard illuminant [24] was used for a ground truth white point. To compare N-white balancing with the conventional white balancing, a white balance adjustment [17] was also applied to I in (iv) in Section II-C. In this experiment, we set N to 9 for N-white balancing. The White-Patch algorithm [1] was applied to estimate a source white point for an image or a sub-image. We subjectively evaluated the accuracy of template matching with each adjustment. Additionally, the intersection over union (IoU) was used as a metric for evaluating the performance [27], [28]. The metric is given as

$$IoU = \frac{TP}{TP + FP + FN},\tag{3}$$

where TP, FP, and FN are true positive, false positive, and false negative values calculated from a detected matching region and a ground truth one, respectively. The metric ranges from 0 to 1, where a value of one indicates that a detected matching region is the same as a ground truth one, and a value of zero indicates that there is no overlap.

#### B. Experimental results

Figures 4–7 show experimental results of template matching in the first experiment. As shown in Figs. 4 and 6, the location of the template was correctly detected since both

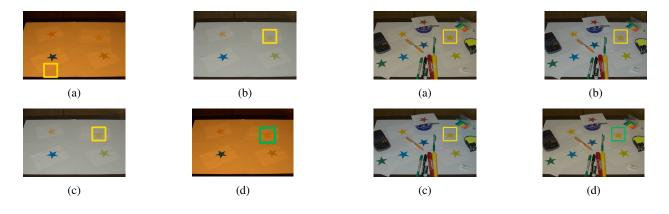


Fig. 4: Matching results for Fig. 2 (a). (a) No adjustment, (b) white balancing, (c) N-white balancing (proposed method), and (d) ground truth. Detected region is marked by yellow rectangle in (a)–(c), and location of template is marked by green rectangle in (d).

Fig. 6: Matching results for Fig. 2 (c). (a) No adjustment, (b) white balancing, (c) N-white balancing (proposed method), and (d) ground truth. Detected region is marked by yellow rectangle in (a)–(c), and location of template is marked by green rectangle in (d).




Fig. 5: Matching results for Fig. 2 (b). (a) No adjustment, (b) white balancing, (c) N-white balancing (proposed method), and (d) ground truth. Detected region is marked by yellow rectangle in (a)-(c), and location of template is marked by green rectangle in (d).

(a) (b)

Fig. 7: Matching results for Fig. 2 (d). (a) No adjustment, (b) white balancing, (c) N-white balancing (proposed method), and (d) ground truth. Detected region is marked by yellow rectangle in (a)–(c), and location of template is marked by green rectangle in (d).

the conventional white balancing and N-white balancing sufficiently reduced lighting effects for the single-illuminant scene.

In contrast, as shown in Figs. 5 and 7, the location of the template was correctly detected by the proposed method while it was not correctly detected by template matching with the conventional white balancing. This is because N-white balancing enables us to reduce lighting effects over the image captured under multiple illuminants, unlike the conventional white balancing. Tables I and II show the IoU value of template matching with each adjustment. From the tables, the proposed method outperformed the conventional white balancing under multi-illuminant scenes.

Figures 8 and 9 show two examples of experimental results on the Guitar dataset and the Mere Poulard A dataset [26]. As shown in Figs. 8 and 9, the proposed method maintained the accuracy of template matching especially under non-uniform illumination (e.g., the matching results in the second row of Fig. 8). Table III shows the mean value of IoU values of template matching with each adjustment. From the table, the proposed method had a higher mean value than the conventional white balancing in the Guitar dataset where many query images captured under complex and non-uniform illumination were presented. Therefore, we confirmed the effectiveness of the proposed method under single and multiple illuminants.

TABLE I: IoU of template matching with each adjustment for "four stars."

Adjustment	Fig. 4 (single-illuminant)	Fig. 5 (multi-illuminant)		
No adjustment	0.000	0.000		
White balancing	0.975	0.000		
N-white balancing	0.975	0.975		




Fig. 8: Two examples of matching results for images on the Guitar dataset [26]. (a) No adjustment, (b) white balancing, (c) N-white balancing (proposed method), (d) ground truth, and (e) template image. Detected region is marked by yellow rectangle in (a)–(c), and location of template is marked by green rectangle in (d).




Fig. 9: Two examples of matching results for images on the Mere Poulard A dataset [26]. (a) No adjustment, (b) white balancing, (c) N-white balancing (proposed method), (d) ground truth, and (e) template image. Detected region is marked by yellow rectangle in (a)–(c), and location of template is marked by green rectangle in (d).

TABLE II: IoU of	template	matching	with	each	adjustment
for "seven stars."					

Adjustment	Fig. 6 (single-illuminant)	Fig. 7 (multi-illuminant)
No adjustment	0.000	0.000
White balancing	0.975	0.000
N-white balancing	0.975	0.975

TABLE III: Mean IoU of template matching with each adjustment on the Robust pattern matching performance evaluation dataset [26].

Adjustment	Guitar dataset	Mere poulard A dataset
No adjustment	0.623	0.566
White balancing	0.753	0.887
N-white balancing	0.797	0.887

# IV. CONCLUSION

In this paper, we proposed a template matching scheme that uses N-white balancing proposed for adjusting images captured under various illumination conditions. In the scheme, N-white balancing is applied to query images, and then template matching is performed by using adjusted images. Because N-white balancing considers adjusting single- and multiilluminant scenes, the accuracy of template matching with Nwhite balancing can be maintained even when query images are captured under multiple illuminants. In experiments, the effectiveness of the proposed method was shown.

# REFERENCES

- E. H. Land and J. J. McCann, "Lightness and retinex theory," *Journal* of the Optical Society of America, vol. 61, no. 1, pp. 1–11, Jan. 1971.
- [2] G. Buchsbaum, "A spatial processor model for object colour perception," *Journal of the Franklin Institute*, vol. 310, no. 1, pp. 1–26, Jul. 1980.
  [3] G. D. Finlayson and E. Trezzi, "Shades of gray and colour constancy,"
- [3] G. D. Finlayson and E. Trezzi, "Shades of gray and colour constancy," in *Proceedings of the Color and Imaging Conference*, Jan. 2004, pp. 37–41.

- [4] J. van de Weijer, T. Gevers, and A. Gijsenij, "Edge-based color constancy," *IEEE Transactions on Image Processing*, vol. 16, no. 9, pp. 2207–2214, Aug. 2007.
- [5] D. Cheng, D. K. Prasad, and M. S. Brown, "Illuminant estimation for color constancy: why spatial-domain methods work and the role of the color distribution," *Journal of the Optical Society of America*, vol. 31, no. 5, pp. 1049–1058, May 2014.
- [6] K.-F. Yang, S.-B. Gao, and Y.-J. Li, "Efficient illuminant estimation for color constancy using grey pixels," in *Proceedings of the IEEE Conference on Computer Vision and Pattern Recognition (CVPR)*, Jun. 2015, pp. 2254–2263.
- [7] J. T. Barron and Y. Tsai, "Fast fourier color constancy," in *Proceedings* of the IEEE Conference on Computer Vision and Pattern Recognition (CVPR), July 2017, pp. 886–894.
- [8] Y. Qian, J.-K. Kämäräinen, J. Nikkanen, and J. Matas, "On finding gray pixels," in *Proceedings of the IEEE Conference on Computer Vision and Pattern Recognition (CVPR)*, Jun. 2019, pp. 8062–8070.
- [9] S. Bianco and C. Cusano, "Quasi-unsupervised color constancy," in Proceedings of the IEEE Conference on Computer Vision and Pattern Recognition (CVPR), Jun. 2019, pp. 12212–12221.
- [10] M. Afifi and M. S. Brown, "Deep white-balance editing," in *Proceedings* of the IEEE Conference on Computer Vision and Pattern Recognition (CVPR), Jun. 2020, pp. 1397–1406.
- [11] D. Cheng, B. Price, S. Cohen, and M. S. Brown, "Beyond white: Ground truth colors for color constancy correction," in *Proceedings of the IEEE Conference on Computer Vision (ICCV)*, Dec. 2015, pp. 298–306.
- [12] K. Seo, Y. Kinoshita, and H. Kiya, "Deep retinex network for estimating illumination colors with self-supervised learning," in *Proceedings of the IEEE 3rd Global Conference on Life Sciences and Technologies* (*LifeTech*), Mar. 2021, pp. 1–5.
- [13] T. Akazawa, Y. Kinoshita, and H. Kiya, "Multi-color balancing for correctly adjusting the intensity of target colors," in *Proceedings of the IEEE 3rd Global Conference on Life Sciences and Technologies* (*LifeTech*), Mar. 2021, pp. 8–12.
- [14] Y. Kinoshita and H. Kiya, "Separated-spectral-distribution estimation based on bayesian inference with single rgb camera," in *Proceedings* of the IEEE International Conference on Image Processing (ICIP), Sep. 2021, pp. 1379–1383.
- [15] T. Akazawa, Y. Kinoshita, and H. Kiya, "Multi-color balance for color constancy," in *Proceedings of the IEEE International Conference on Image Processing (ICIP)*, Sep. 2021, pp. 1369–1373.
- [16] T. Akazawa, Y. Kinoshita, S. Shiota, and H. Kiya, "Three-color balancing for color constancy correction," *Journal of Imaging*, vol. 7, no. 10, Oct. 2021.
- [17] "Chromatic adaptation.," [Online]. Available: http://www. brucelindbloom.com/index.html?Eqn\_ChromAdapt.html (accessed 11 Mar. 2022).
- [18] M. Stefano, T. Federico, and D.-S. Luigi, "Efficient template matching for multi-channel images," *Pattern Recognition Letters*, vol. 32, no. 5, pp. 694–700, Dec. 2011.
- [19] T. Akazawa, Y. Kinoshita, and H. Kiya, "Spatially varying white balancing for mixed and non-uniform illuminants," in *Proceedings of* the APSIPA Annual Summit and Conference, Dec. 2021, pp. 1571–1575.
- [20] A. Gijsenij, R. Lu, and T. Gevers, "Color constancy for multiple light sources," *IEEE Transactions on Image Processing*, vol. 21, no. 2, pp. 697–707, Feb. 2012.
- [21] S. Beigpour, C. Riess, J. van de Weijer, and E. Angelopoulou, "Multiilluminant estimation with conditional random fields," *IEEE Transactions on Image Processing*, vol. 23, no. 1, pp. 83–96, Jan. 2014.
- [22] D. Cheng, A. Kamel, B. Price, S. Cohen, and M. S. Brown, "Two illuminant estimation and user correction preference," in *Proceedings* of the IEEE Conference on Computer Vision and Pattern Recognition (CVPR), Jun. 2016, pp. 469–477.
- [23] M. A. Hussain and A. S. Akbari, "Color constancy algorithm for mixedilluminant scene images," *IEEE Access*, vol. 6, pp. 8964–8976, Feb. 2018.
- [24] ISO/CIE, "Iso 11664-2:2007 colorimetry-part 2: Cie standard illuminants," 2007.
- [25] D.-S. Luigi and M. Stefano, "Fast template matching using bounded partial correlation," *Machine Vision and Applications*, vol. 13, no. 4, pp. 213–221, Feb. 2003.
- [26] "Robust pattern matching performance evaluation dataset.," [Online]. Available: http://www.vision.deis.unibo.it/list-all-categories/78-cvlab/ 93-pm-eval (accessed 2 Aug. 2022).

- [27] T. Tanimoto, An Elementary Mathematical Theory of Classification and Prediction, International Business Machines Corporation, 1958.
- [28] H. Rezatofighi, N. Tsoi, J.-Y. Gwak, A. Sadeghian, I. Reid, and S. Savarese, "Generalized intersection over union: A metric and a loss for bounding box regression," in *Proceedings of the IEEE Conference* on Computer Vision and Pattern Recognition (CVPR), Jun. 2019, pp. 658–666.