On Selecting and Conditioning in Multiple Testing and Selective Inference

Jelle Goeman*

Aldo Solari†‡

July 2022

Abstract

We investigate a class of methods for selective inference that condition on a selection event. Such methods follow a two-stage process. First, a data-driven (sub)collection of hypotheses is chosen from some large universe of hypotheses. Subsequently, inference takes place within this data-driven collection, conditioned on the information that was used for the selection. Examples of such methods include basic data splitting, as well as modern data carving methods and post-selection inference methods for lasso coefficients based on the polyhedral lemma. In this paper, we adopt a holistic view on such methods, considering the selection, conditioning, and final error control steps together as a single method. From this perspective, we demonstrate that multiple testing methods defined directly on the full universe of hypotheses are always at least as powerful as selective inference methods based on selection and conditioning. This result holds true even when the universe is potentially infinite and only implicitly defined, such as in the case of data splitting. We provide a comprehensive theoretical framework, along with insights, and delve into several case studies to illustrate instances where a shift to a non-selective or unconditional perspective can yield a power gain.

1 Introduction

When many potential research questions are considered simultaneously, researchers often only report a subset of the findings, typically the most striking, interesting, or surprising ones. When interpreting results selected in this way, it is crucial to recognize that the evidence for the findings may be exaggerated due to the selection process. The field of selective inference, also known as multiple testing, strives to adjust inference for this data-driven selection of research questions. Selective inference methods ensure that the number or proportion of incorrect findings among the final reported findings remains small. The selective inference literature is large and well-established (Benjamini, 2010; Dickhaus, 2014; Taylor and Tibshirani, 2015; Taylor, 2018; Benjamini et al., 2019; Cui et al., 2021; Kuchibhotla et al., 2021; Zhang et al., 2022). Classic approaches in the field either control of the familywise error rate or the false discovery rate.

Recently, a two-step approach to selective inference has gained popularity (Fithian et al., 2014; Lee et al., 2016; Tibshirani et al., 2016; Charkhi and Claeskens, 2018; Bi et al., 2020). In this conditional approach, the data are first used to select a small set of hypotheses of interest from a large universe of hypotheses. Next, inference is conducted on the selected hypotheses using the same data, but conditional on the information used for the selection. The conditional approach can be seen as a sophisticated generalization of data splitting. In data splitting, part of the subjects are used to select hypotheses, and the rest for inference on them. Conditional

^{*}Leiden University Medical Center, Department of Biomedical Data Sciences.

[†]University of Milano-Bicocca, Department of Economics, Management and Statistics.

[‡]Ca' Foscari University of Venice, Department of Economics.

approaches similarly use part of the information in the data for selection, and the remainder for inference. Proponentes of conditional selective inference often contrast their approach to classical methods, suggesting that the conditional way of thinking represents the most fitting philosophy for selective inference, addressing the problem of selection in the most effective way. E.g., Kuffner and Young (2018) state "The appropriate conceptual framework for valid inference is that discussed in the statistical literature as 'post-selection inference', which [...] requires conditioning on the selection event and control of the error rate of the inference given it was actually performed."

Conditional selective inference methods return a selection-adjusted p-value for each of the selected hypotheses, or a selection-adjusted confidence interval for each of the selected parameters. The key property of these selection-adjusted measures, i.e., uniformity under the null for p-values, and coverage for confidence intervals, holds conditional on the selection event. In the situation that more than one such p-value or confidence interval is returned, some authors argue for a further round of adjustment for multiple testing (e.g. Benjamini et al., 2019), while others consider it as an option (e.g. Hyun et al., 2021) or do not perform any further correction (e.g. Lee et al., 2016). Even when further multiple testing is done, however, this is generally not considered part of the conditional selective inference method itself, but simply a post-processing of the selection-adjusted p-values or confidence intervals returned by the method. This detachment of the selection and inference steps has been criticized as circular, because the interpretation of selected but not significant hypotheses is not always clear(Weinstein and Ramdas, 2020, Section B.1, supplement).

In this paper we adopt an alternative, holistic perspective on conditional selective inference. We argue that any follow-up, in terms of multiple testing or lack thereof, on the selection-adjusted p-values should be regarded as an integral component of the selective inference method. From this point of view, conceptual differences between conditional selective inference and classical methods largely vanish. We argue that for every conditional selective inference method, there exists a method that is not selective and not conditional that always rejects all the hypotheses the original method rejects, and possibly more. We give several general conditions under which unconditional and non-selective methods are truly superior to selective conditional methods, and present several worked-out examples. Our results hold for methods returning selection-adjusted p-values or selection-adjusted confidence intervals, and apply to a variety of error rates.

2 Conditional selective inference: basics

Let $P \in M$ be a probability measure, where M, the model, is a collection of probability measures defined on a common outcome space Ω . We will first focus on hypothesis testing, addressing confidence intervals in Section 10. A hypothesis is a subset $H \subseteq M$, and H is true if $P \in H$, and false otherwise. We have data X, distributed according to P.

Conditional selective inference procedures consider a random collection of hypotheses. Sometimes we assume that we know the distribution of S, such as, for example, when S consists of the null hypotheses corresponding to the active set of a lasso regression. In other cases we may have only a realization of S without knowledge of its distribution, such as when S was chosen freely by a user on the basis of the first half of the data. In both cases, however, we will assume that we know what part of the information in S was used to select S. In the lasso example we know this information because we know how S was calculated. In the data-splitting example we know that the user only saw part of the data.

We will illustrate our general discussion with a recurring toy example. Assume that two p-values P_1, P_2 are independent, and that $P_1 \sim \mathcal{U}(0,1)$ under hypothesis H_1 and $P_2 \sim \mathcal{U}(0,1)$ under H_2 . A simple selective inference procedure could discard hypotheses for which the p-values are larger than some fixed λ . In this case we have $S = \{i \colon P_i \leq \lambda\}$. This a situation considered by Zhao et al. (2019) and Ellis et al. (2020). A similar selection set would arise when doing inference based on the polyhedral lemma if the design is orthogonal (Reid et al., 2017).

The collection S is drawn from a larger universe of hypotheses, which often remains implicit in the selective inference literature. Let $S = \{S(\omega) : \omega \in \Omega\}$ be the collection of all possible realizations of S. We define the universe U as all hypotheses that could have been in S. Formally,

$$U = \bigcup_{\omega \in \Omega} S(\omega).$$

Unlike S, the universe U is fixed. It can be huge, or even infinite. For example, when S are null hypotheses for the regression coefficients of the active set of a lasso regression, then U contains all null hypotheses for all regression coefficients for all covariates adjusted for all possible sets of other covariates (compare Berk et al., 2013; Bachoc et al., 2020). In other cases U is even unknown. For example, if S was chosen freely by the user using half of the data, then U contains all hypotheses the user would have chosen if the data would have been different. In this case we know nothing about U except that it is a superset of S. To avoid trivial problems, we assume that $U \neq \emptyset$. In the toy example we have $U = \{1, 2\}$.

Conditional selective inference methods define selection-adjusted p-values $p_{H|S}$ for $H \in S$. These have the property that, for every $\alpha \in [0,1]$,

$$\sup_{P \in H} P(p_{H|S} \le \alpha \mid S) \le \alpha. \tag{1}$$

The selection-adjusted p-value differs the usual definition of the p-value p_H , i.e., for every $\alpha \in [0,1]$, $\sup_{P \in H} P(p_H \le \alpha) \le \alpha$, because it conditions on S. By conditioning on the selection event S, the selection-adjusted p-value discards the information used for that selection. It uses as evidence against the selected hypothesis H only the remainder of the information in the data. Conditioning thus provides a neat separation between the information used for selecting S and for inferring on the hypotheses in S. Condition (1) remains valid if we condition on more than just S, but Fithian et al. (2014) argued that it is optimal to condition on the minimal amount of information under which S is measurable.

There are many methods for calculating selection-adjusted p-values. The most straightforward way to achieve (1) is to separate the data into two independent components, writing X=(X',X'') and making sure that S is a function of X' only, while $p_{H|S}$, for every $H \in S$, involves X'' only. This is the basic idea of data splitting (Moran, 1973; Cox, 1975; Rubin et al., 2006; Dahl et al., 2008; Wasserman and Roeder, 2009; Rinaldo et al., 2019). More sophisticated methods may use the data more efficiently by employing external randomization (Tian and Taylor, 2018; Rasines and Young, 2021; Leiner et al., 2023; Panigrahi and Taylor, 2022; Panigrahi et al., 2022; Dharamshi et al., 2023) or multiple data splits (Meinshausen et al., 2009; DiCiccio et al., 2020; Schultheiss et al., 2021). Some methods split the data adaptively, unmasking the data bit by bit until the user is ready to select the final set S and calculate the p-values conditional on that final S (Lei and Fithian, 2018; Duan et al., 2020). If an obvious split of the data is not available, the mathematics of the conditioning can become quite complex. The polyhedral lemma (Lee et al., 2016; Tibshirani et al., 2016), an important breakthrough, provides machinery to condition on selected sets arising in linear regression contexts, such as active sets from lasso regression. This result has been extended and applied in many contexts (Lee and Taylor, 2014; Yang et al., 2016; Tian and Taylor, 2017; Liu et al., 2018; Hyun et al., 2018; Taylor and Tibshirani, 2018; Heller et al., 2019; Panigrahi et al., 2021; Garcia-Angulo and Claeskens, 2022; Zhao et al., 2022).

In the toy example, we can calculate section-adjusted p-values by looking at the conditional distribution of the p-values under the null. If $i \in S$, we obtain $P_{i|S} = P_i/\lambda$. We will slightly abuse notation throughout the paper, writing $i \in S$ instead of $H_i \in S$ and $P_{i|S}$ for $P_{H_i|S}$; this should cause no confusion. To adjust for the selection, the p-value has been multiplied by a factor $1/\lambda$. It is easy to verify that, whenever $i \in S$, we have

$$P(P_{i|S} \le t \mid S) = P(P_i/\lambda \le t \mid P_i \le \lambda) = \lambda t/\lambda = t,$$

so that $P_{i|S}$ fulfils (1).

3 Multiple testing adjustment of selection-adjusted p-values

Having calculated selection-adjusted p-values, the usual next step is to decide which of the hypotheses in S can be rejected. A method must be decided for this, be it simply to reject all hypotheses with $p_{H|S} \leq \alpha$ for some α , or some more sophisticated multiple testing procedure. Whatever method was chosen, the end result is a random set $R \subseteq S$ of rejected hypotheses.

There are different views on the properties the set R should have, but generally the focus is on avoiding false discoveries. Let

$$T_{\mathbf{P}} = \{ H \in U \colon \mathbf{P} \in H \}$$

be the collection of all true hypotheses in U. Rejection of R induces $|R \cap T_P|$ false discoveries, giving a false discovery proportion of

$$f_{\mathrm{P}}(R) = \frac{|R \cap T_{\mathrm{P}}|}{|R| \vee 1}.$$

To keep false discoveries in check we can control the expectation of some error rate $e_P(R)$, for which there are many choices (Benjamini, 2010; Benjamini et al., 2019), e.g., $e_P(R) = f_P(R)$ to control FDR; $e_P(R) = 1_{f_P(R)>0}$ to control FWER; or $e_P(R) = 1_{f_P(R)>\gamma}$ to control FDX- γ . We assume that $0 \le e_P(R) \le 1$, and that $e_P(R) = 0$ whenever $R \cap T_P = \emptyset$.

To control a chosen error rate, we bound its expectation by α . There are two flavors here. We can control the error rate conditional on S, requiring that, for every $P \in M$ and every $S \in \mathcal{S}$,

$$E_P[e_P(R) \mid S] \leq \alpha$$
,

where $E_P(\cdot) = \int_{\Omega} \cdot dP$ is the expectation corresponding to P. Alternatively, we can aim for unconditional control, requiring that, for every $P \in M$,

$$E_{P}[e_{P}(R)] \leq \alpha.$$

Most authors in conditional selective inference advocate control of the conditional error rate (Fithian et al., 2014; Lee et al., 2016; Kuffner and Young, 2018), though it has been shown that conditioning can sometimes be problematic (Kivaranovic and Leeb, 2020, 2021). Other authors, however, have argued for the unconditional error rate, sometimes finding that it leads to more power (Wu et al., 2010; Andrews et al., 2019, 2022). Indeed, the conditional error rate is the more stringent one, since conditional control implies unconditional control.

In the toy example, multiple testing is an issue only if $S=\{1,2\}$. If we choose to control FWER at level α , we may use the methods of Hochberg (1988) or Hommel (1988), which are equivalent in the case of two hypotheses. This method rejects each H_i if $P_{i|S} \leq \alpha/2$, and rejects both hypotheses if $P_{1|S}$ and $P_{2|S}$ are both at most α . The resulting procedure is displayed graphically on the left-hand side of Figure 1. Alternatively, we may choose to control FDR. With two hypotheses, the procedure of Benjamini and Hochberg (1995) is equivalent to the Hommel/Hochberg-procedure just described, and controls FWER as well as FDR. For controlling FDR we can do uniformly better with the minimally adaptive Benjamini-Hochberg procedure (MABH, Solari and Goeman, 2017). In the case of two hypotheses, this procedure also uniformly improves the adaptive procedure of Benjamini et al. (2006). MABH rejects each H_i if $P_{i|S} \leq \alpha/2$; it rejects both hypotheses if either $P_{1|S}$ and $P_{2|S}$ are both at most α , or if the smallest is at most $\alpha/2$ and the largest at most 2α . It is displayed graphically in the middle part of Figure 1.

So far we have assumed that the error rate only depends on R, but not on S. This assumption excludes the rate

$$e_{\mathcal{P}}(R,S) = \frac{|R \cap T_{\mathcal{P}}|}{|S| \vee 1},\tag{2}$$

that is implied by inference based on confidence intervals controlling the False Coverage Rate (FCR, Benjamini and Yekutieli, 2005). This is also the rate that is controlled if we do no further multiple testing adjustment on the

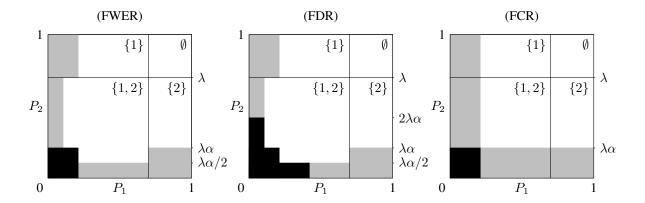


Figure 1: A simple conditional selective inference procedure for two hypotheses inspired by Zhao et al. (2019) and Ellis et al. (2020). The left-hand procedure controls FWER, the middle one FDR, and the right-hand side the FCR-inspired error rate (2). The sets displayed in the upper right corner of each quadrant are the realisation of S in that quadrant. Grey indicates areas in which one hypothesis is rejected; black indicates areas in which both are rejected. The plot uses $\lambda = 0.7$ and $\alpha = 0.3$.

selection-adjusted p-values, but simply reject $R = \{i : P_{i|S} \le \alpha\}$. This procedure is given on the right-hand side of Figure 1. In the next few sections we will assume that the error rate is a function of R only, but we return to S-dependent error rates in Section 12.

4 A holistic perspective and main observation

The approaches described in the previous two sections can be seen as two-stage methods. First, from a universe U of hypotheses a selection $S \subseteq U$ is made. Next, within that selection some hypotheses are rejected, while others are not, and we return $R \subseteq S$. The set R is the final result of any method; it is the set we make inferential claims about.

Rather than analyzing the two steps $U \to S$ and $S \to R$ separately, in this paper we will take a holistic perspective, viewing the two steps together as a single method $U \to S \to R$, or briefly $U \to R$. By viewing the two steps together we stress that the selection step $U \to S$ and the rejection step $S \to R$ are in the hands of the same analyst. The analyst chooses a method for the selection step $S \to R$ and a method for the inference step $S \to R$. The analyst also chooses what part of the information in the data to spend for the selection step, and what part of the data to reserve for the inference step.

In the holistic perspective, the choice of S, in a procedure $U \to S \to R$, is, therefore, part of the method, and this part may be optimized. The holistic perspective implies that such optimization should be focused on obtaining a larger or more useful set R, since R, not S, represents the final inference of the method. In general, we would like to have as many rejections as possible, while keeping the chosen error rate under control. Moreover, from the holistic perspective all rejections of hypotheses in U are welcome, since every hypothesis in U could have been in S.

In the toy example, we can visualize the holistic view of the three procedures simply by removing all reference to S in Figure 1, as shown in Figure 2. This now displays three single-step procedures, defined directly on the universe $U = \{1, 2\}$, and based on the non-selection-unadjusted P_1 and P_2 . The rejected sets R for the procedures in Figure 2 are trivially identical to those of their counterparts in Figure 1. However, in the holistic perspective of Figure 2, the λ that previously determined S now becomes a tuning parameter, freely to

be chosen by the analyst before seeing the data. The holistic perspective de-emphasizes the importance of S.

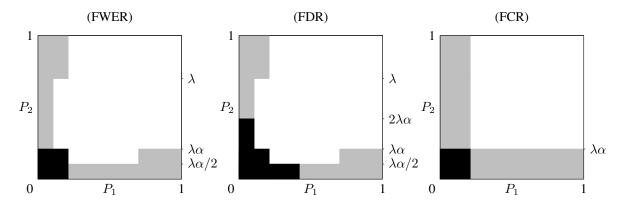


Figure 2: Holistic perspective on the procedures of Figure 1. Grey indicates areas in which one hypothesis is rejected; black indicates areas in which both are rejected.

Viewed from the holistic perspective, we see that S plays two distinct roles in conditional selective inference. In the first place, S focuses the attention of the multiple testing procedure to hypotheses in S, restricting R to be a subset of S. This is the selective property of the procedure. Secondly, by conditioning on S, the procedure ignores the information used to find S for the final inference. This is the conditional property of the procedure. We see both roles of S in the procedures of the toy example in Figure 1. The procedure never rejects hypotheses outside S, so it is selective. We can see that the procedures is conditional, because the procedure in each S-defined quadrant is a valid multiple testing procedure by itself: if we would stretch any quadrant to cover the entire unit square, we would obtain a method with valid FWER, FDR or FCR control, respectively.

The holistic perspective allows us to decouple the selective and conditional properties of conditional selective inference. We call a procedure $U \to R$ selective on S' if, surely for all $P \in M$, $R \subseteq S'$. We call $U \to R$ conditional on S'' if it controls its error rate conditionally on S'', i.e., if, surely, $E_P[e_P(R, S'') \mid S''] \le \alpha$. By design, a conditional selective procedure $U \to S \to R$ is selective on S and conditional on S. However, the same procedure may be selective or conditional on sets it was not constructed around. Procedures are always selective on sets that are surely larger than S, and every procedure is, trivially, selective on R. Every procedure that is conditional on S is also conditional on S is also conditional and selective on, for example, $S' = \{i : P_i \le (1+\lambda)/2\}$.

In an important special case, every procedure is selective on U, since $R \subseteq U$ by definition. Moreover, every procedure is conditional on U, since the conditional error rate for U is the unconditional error rate, and control of any conditional error rate implies control of the unconditional error rate. This brings us to our first main observation: For every conditional selective multiple testing procedure on S there exists a conditional selective procedure on U, i.e. an unconditional, non-selective procedure, that always rejects at least as many hypotheses.

Observation 1. Let $U \to S \to R$ be a conditional selective inference procedure with the property that $R \subseteq S$ surely, and that $\operatorname{E}_P[e_P(R) \mid S] \le \alpha$, surely, for all $P \in M$. Then there exists a procedure $U \to R'$ such that $R' \supseteq R$ surely, and $\operatorname{E}_P[e_P(R')] = \operatorname{E}_P[e_P(R') \mid U] \le \alpha$ for all $P \in M$.

To prove Observation 1, simply take R' = R and observe that $E_P[e_P(R)] = E_P[E_P\{e_P(R) \mid S\}]$. We call Observation 1 an observation rather than a theorem or proposition, because as a mathematical result it is completely trivial: if we do not restrict to $R \subseteq S$ but allow the method also to reject hypotheses in $U \setminus S$, it may achieve more rejections that way; if we do not condition on S, we retain more information for finding a possibly larger R. Observation 1 is merely an immediate consequence of the holistic perspective we have adopted.

However, Observation 1 answers the important question how much of the information in the data to allocate to the selection step $U \to S$ and how much to the rejection step $S \to R$. According to Observation 1, the optimal choice is always simply to take S = U. Without losing power, we can allocate zero information to the selection step, and retain all of our information for the rejection step. This is an important insight.

5 First example: the toy example

Observation 1 says that a holistic method $U \to R'$ always exists that is at least as powerful, in the sense that $R' \supseteq R$, as a conditional selective procedure $U \to S \to R$. However, it does not show that it is always possible to achieve a true improvement, nor does it show how to find such an improvement if it exists. However, there are many cases in which substantial improvement over a conditional selective procedure is possible.

In this section we will illustrate this with the toy example of Figure 1, focusing on its FDR-controlling variant. The toy example will help to build an intuition for the general case. As a preview, Figure 3 displays the FDR-controlling conditional selective procedure (top-left), with two uniform improvements top-right and bottom-left. The bottom-left procedure is not selective on S, sometimes rejecting hypotheses outside S, but still controls FDR conditional on S. The top-right procedure still selective on S, guaranteeing $R \subseteq S$, but only has unconditional FDR control. The standard MABH procedure is given at bottom right for comparison.

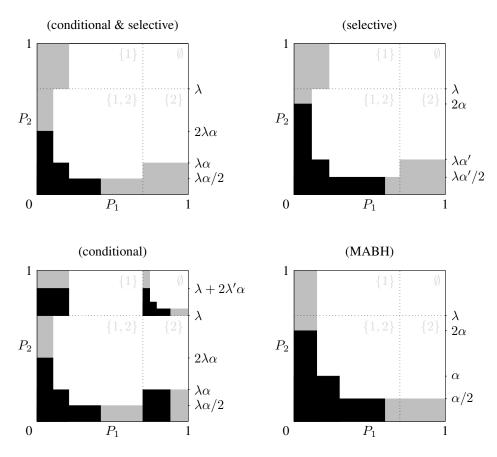


Figure 3: The conditional selective procedure of the toy example, controlling FDR, with its conditional and selective improvements. The MABH procedure is given as reference. Grey indicates areas in which one hypothesis is rejected; black indicates areas in which both are rejected. Here, $\lambda' = 1 - \lambda$, and $\alpha' = \alpha/(2\lambda - \lambda^2)$.

How did we arrive at these improvements? For the conditional improvement (bottom left), we keep aiming for control of FDR conditional on S, but we allow the procedure to reject hypotheses in $U \setminus S$. To do this, we also calculate selection-adjusted p-values $P_{i|S}$ for $i \notin S$. We obtain

$$P_{i|S} = \begin{cases} P_i/\lambda & \text{if } i \in S \\ (P_i - \lambda)/(1 - \lambda) & \text{if } i \notin S. \end{cases}$$
 (3)

While the selection-adjusted p-values are larger than the original ones for $i \in S$, the reverse is true when $i \notin S$. Next, we extend the procedure by continuing to test hypotheses in $U \setminus S$ after all hypotheses in S are rejected. If $S = \{1,2\}$ the procedure is not changed. If $S = \{1\}$ and H_1 was rejected, we may continue to test H_2 , rejecting when $P_{2|S=\{1\}} \leq 2\alpha$, and analogous for $S = \{2\}$. This fixed-sequence procedure (conditional on $S = \{1\}$) is easily seen to be valid for FDR control, and is related to fixed-sequence FDR-controlling procedures by Farcomeni and Finos (2013) and Lynch et al. (2017). If $S = \emptyset$, rather than rejecting nothing, we may use a MABH procedure on $P_{1|S=\emptyset}$ and $P_{2|S=\emptyset}$.

The resulting procedure, quite a strange one, is given at bottom-left in Figure 3. It consists of four miniature multiple testing procedures, applied to conditional p-values, and valid conditional on S for the four realizations of S. For $S = \{1,2\}$ and $S = \emptyset$ we have a conditional MABH; for $S = \{1\}$ and $S = \{2\}$ was have a fixed-sequence FDR-controlling procedure, prioritizing the hypothesis in S. The resulting procedure clearly uniformly improves the procedure of Figure 1. It does this by also considering hypotheses outside S for rejection. However, the improved procedure retains the property that it controls FDR conditional on S, since each of the miniature procedures is valid for FDR control.

A different type of improvement may be achieved if we are willing to give up on conditional FDR control. This is shown in the top-right of Figure 3. The improvement comes in two parts. First, we remark that the original procedure does not exhaust the α -level under the global null hypothesis: if $H_1 \cap H_2$ is true, FDR is controlled at level $(2\lambda - \lambda^2)\alpha$. We can therefore gain power by starting the procedure at level $\alpha' = \alpha/(2\lambda - \lambda^2)$ instead of at α . Secondly, after the original procedure has rejected H_1 , it rejects H_2 if $P_{2|S=\{1,2\}} \leq 2\alpha$, i.e., when $P_2 \leq 2\lambda\alpha$. If we are not doing conditional control, however, there is no need to use the conditional p-value, and we may alternatively reject H_2 , after we have rejected H_1 , simply if $P_2 \leq 2\alpha$. The procedure resulting from these two improvements is given at the top-right of Figure 3. The procedure's FDR control is not conditional on S anymore, but it remains selective on S, assuming $\lambda \geq 2\alpha$. The validity of this new procedure may not be immediately obvious; we prove it in in the following lemma.

Lemma 1. Suppose P_1 , P_2 are independent and standard uniform under H_1 , H_2 , respectively. Without loss of generality, assume that $P_1 \leq P_2$. Let $0 \leq \lambda \leq 1$ and $\alpha' = \alpha/(2\lambda - \lambda^2)$. Define a procedure that that rejects H_1 when $P_1 \leq \lambda \alpha'/2$, or when $P_1 \leq \lambda \alpha'$ and $P_2 \leq \lambda \alpha'$, or when $P_1 \leq \lambda \alpha'$ and $P_2 > \lambda$, and that rejects H_2 when H_1 is rejected and $P_2 \leq 2\alpha$. This procedure controls FDR at level α .

Proof. We prove FDR control separately the cases that 2, 1, or 0 null hypotheses are true. We remark that the procedure is visualized on the right-hand side of Figure 3.

Suppose H_1 and H_2 are true. Then the false discovery proportion is 1 whenever at least one rejection occurs. Since P_1 and P_2 are independent and standard uniform, this probability can be checked to be

$$2(1-\lambda)\lambda\alpha' + 2\lambda\lambda\alpha'/2 - (\lambda\alpha'/2)^2 + (\lambda\alpha'/2)^2 = \alpha.$$

so FDR is α .

Suppose H_1 is true, but H_2 is not. Then the false dicovery proportion is 1/2 in the black area of Figure 3, 0 in the upper left grey area, and 1 in the lower right grey area. If $P_2 \leq 2\alpha$, then $E_P(\text{FDP}|P_2 \leq 2\alpha) \leq 1/2P(P_1 \leq 2\alpha|P_2 \leq 2\alpha) = (1/2) \cdot 2\alpha = \alpha$. If $P_2 > 2\alpha$, then $E(\text{FDP}|P_2 > 2\alpha) \leq P(P_1 \leq \lambda\alpha'|P_2 > 2\alpha) = \lambda\alpha' = \lambda\alpha/(2\lambda - \lambda^2) \leq \alpha$. It follows that FDR is at most α . The case that H_2 is true, but H_1 is not is analogous.

If H_1 and H_2 are both false then FDP is always 0 and there is nothing to prove.

We have constructed two improvements of the conditional selective procedure we started with. One of the procedures retains the property of the original procedure that it controls FDR conditional on S, the second retains the property that it only rejects hypotheses in S. The holistic perspective, however, does not care about S or about properties relating to S. It sees these two new methods simply as uniform improvements of the original that never reject fewer hypotheses and sometimes more. One of these, the bottom-left one, is arguably somewhat weird and difficult to motivate from a holistic perspective (compare Berger (1989)'s tests improving the likelihood ratio test and Perlman and Wu's (1999) discussion); the top-right one seems more reasonable.

As a fourth procedure, bottom-right in Figure 3, we have given the regular MABH procedure, that does not attempt to be conditional or selective on S. This might be the procedure we would have chosen if we would have adopted a holistic perspective from the beginning. In this particular case, MABH actually happens to be selective on S (as long as $\lambda \geq 2\alpha$). Comparing the conditional procedure (bottom-left) to MABH, we see a massive shift of power away from $S = \{1,2\}$ towards $S = \{1\}$, $S = \{2\}$, and $S = \emptyset$. Comparing the selective procedure (top-right) to MABH, we see that, while both procedures are selective, the original MABH still focuses relatively more power on $S = \{1,2\}$; the top-right procedure still has a relatively large focus on small sets S. This focus actually chimes with the motivation of the procedure we started from: Zhao et al. (2019) and Ellis et al. (2020) advocated their method for an application context in which null p-values tend to be near 1, so that $S = \{1\}$ and $S = \{2\}$ are relatively likely.

The comparison with MABH also serves to illustrate that uniformly improving a method $U \to S \to R$ by $U \to U \to R'$, with the requirement that $R' \supseteq R$, is not usually a question of simply adjusting the tuning parameter λ in such a way that S becomes U. The MABH procedure (bottom-right), resulting from the choice $\lambda = 1$ in the conditional selective method (top-left), will be a more powerful method in many situations, but is not a uniform improvement of the original method unless $\lambda \le 1/2$. Generally, finding a true uniform improvement, in the sense that $R' \supseteq R$ surely for all $P \in M$, involves much more work than merely adjusting a tuning parameter.

Comparing the conditional selective procedure and its two improvements, we see that the conditional selective procedure is exactly the intersection of its conditional and its selective improvement: it rejects either of H_1, H_2 if and only if both the selective and the conditional improvements do. Compared to the conditional selective procedure, the selective improvement may have additional rejections if $S = \{1, 2\}$, while the conditional improvement may have more rejections if $S = \emptyset$, while the selective procedure remains powerless there. If $S = \{1\}$ or $S = \{2\}$, both procedures may have additional rejections compared to the conditional selective procedure. However, the selective procedure has more chance of rejecting the hypothesis in S, while the conditional procedure may additionally reject a hypothesis outside S. The two improvements are, in this sense, disjoint.

The two improvements in Figure 3 are easy to generalize to the case of more than two null hypotheses. They illustrate an important general principle about selection and conditioning in multiple testing. This principle says that selection and conditioning each pull a procedure in opposite directions. Conditioning forces a procedure to distribute its power evenly over the outcome space, since the procedure must have proper error control on all realizations of S, conditional on S. Selection, on the other hand, focuses the power of procedures away from hypotheses in $U \setminus S$, since it restricts rejections to S. A procedure that is both selective and conditional must therefore necessarily focus power both away from S and away from S. Since there is nowhere for the power to go, it vanishes. The conditional selective procedure at top left, being the intersection of a conditional and a selective procedure, is therefore sub-optimal as either. It is definitely sub-optimal from the holistic perspective.

6 (In)admissibility conditions

Having looked in detail at a small example, we will now come back to the general case. We will give some sufficient conditions under which uniform improvements exist.

We call a conditional selective inference procedure $U \to S \to R$ inadmissible if $U \to R'$ exists that uniformly improves upon $U \to S \to R$ in the sense that $R \subseteq R'$, surely for all $P \in M$, and $P(R \subset R') > 0$ for at least one $P \in M$, while still controlling the error rate, i.e., $E_P[e_P(R')] \le \alpha$. We will be a bit more precise and call $U \to S \to R$ inadmissable as a selective method on S if the uniform improvement still satisfies $R' \subseteq S$, surely. Similarly, we call $U \to S \to R$ inadmissable as a conditional method on S if the uniform improvement still controls its error rate conditional on S. Remember, however, that from the holistic perspective we do not care too much about S or about these sub-classes of inadmissibility.

Our definition of a uniform improvement is very strict (as in Goeman et al., 2021), requiring that $R' \subseteq R$ for every outcome $\omega \in \Omega$. A uniform improvement, therefore, can never fail to reject a hypothesis that the method it improves does reject. This requirement makes admissibility a very low bar to achieve. For example, a FWER-controlling method that rejects all hypotheses in U with probability α , independently of the data, and rejects nothing with probability $1-\alpha$, is admissible according to our definition. Since admissibility is so easy to achieve, inadmissibility is particularly bad news.

We will give several sufficient conditions for inadmissibility of conditional selective methods. Propositions 1, 2 and 3 apply to any error rate. Proposition 4 is only for FWER control.

Proposition 1. If $\delta > 0$ is known such that $P[S \cap T_P = \emptyset] \ge \delta$ for all $P \in M$, then $U \to S \to R$ is inadmissible as a selective procedure on S, unless R = S surely for all $P \in M$.

Proof. Let $q = (1 - \alpha - \delta)/(1 - \alpha)(1 - \delta)$ if $\delta < 1 - \alpha$ and q = 0 otherwise. Let R' = R with probability q, and R' = S otherwise. Then, since $e_P(S) = e_P(R) = 0$ if $S \cap T_P = \emptyset$, we have $E_P[e_P(R)] \le \alpha P[S \cap T_P \ne \emptyset] \le \alpha (1 - \delta)$, and $E_P[e_P(R)] \le P[S \cap T_P \ne \emptyset] \le (1 - \delta)$. Therefore,

$$E_{P}[e_{P}(R')] = qE_{P}[e_{P}(R)] + (1-q)E_{P}[e_{P}(S)] < q(1-\delta)\alpha + (1-q)(1-\delta) = \alpha.$$

It follows that R' controls the unconditional error rate.

Noting that q < 1, we have $P(R \subset R') = (1 - q)P(R \subset S) > 0$ for at least one $P \in M$ unless R = S surely for all $P \in M$, so R' uniformly improves over R.

Finally, we have trivially that $R \subseteq S$ surely for all $P \in M$.

It follows that $U \to S \to R$ is inadmissible as a selective procedure on S.

In words, Proposition 1 says that any conditional selective procedure is inadmissible if, with positive probability, the selection step results in a set S without true hypotheses (for examples, see Ellis et al., 2020; Al Mohamad et al., 2020; Heller and Solari, 2023). In this case, it is impossible to make false discoveries, and the α for such S can be better spent elsewhere. The condition of the proposition implies that S has FWER control at level δ , but allows $\delta > \alpha$. The proposition does not apply when R = S surely, but we come back to that case in Observation 4 in Section 12.

Proposition 2. If $P(S = \emptyset) > 0$ for some $P \in M$, then $U \to S \to R$ is inadmissible as a conditional procedure on S. It is inadmissible as a selective procedure on any S' for which $S' \supseteq S$ surely for all $P \in M$, and $S' \neq \emptyset$ surely for all $P \in M$.

Proof. Choose any S' that fulfils the assumptions, noting that S' = U always fits. Let R' = R if $S \neq \emptyset$, and if $S = \emptyset$, let R' = S' with ancillary probability α and $R' = \emptyset$ otherwise. Then by assumption there exists $P \in M$ such that $P(R \subset R') = \alpha P(S = \emptyset) > 0$. By conditional error control, we have $E_P[e_P(R') \mid S] = E_P[e_P(R) \mid S] \leq \alpha$ if $S \neq \emptyset$. If $S = \emptyset$, we have $E_P[e_P(R') \mid S] \leq \alpha$ by construction, since $e_P(\emptyset) = 0$. This proves inadmissibility as a conditional method on S. Noting that conditional control on S implies unconditional control, and that $R' \subset S'$ surely, we have inadmissibility as a selective method on S'.

Proposition 2 says that a conditional selective procedure may be improved if it sometimes selects $S = \emptyset$. There is a subtle but important difference with Proposition 1: if $P(S = \emptyset) > 0$ for all $P \in M$, then we would

fulfil the conditions for Proposition 1, but Proposition 2 only requires that this happens for at least one $P \in M$. Intuitively, if $S = \emptyset$ sometimes, we can make no errors in that case, and we can spend the α allocated to that case elsewhere.

Proposition 3. *If* α' *is known such that*

$$\alpha' = \sup_{P \in M} E_P[e_P(R)] < \sup_{P \in M} E_P\left[\sup_{P \in M} E_P[e_P(R) \mid S)]\right],\tag{4}$$

and P(R = S) < 1 for at least one $P \in M$, then $U \to S \to R$ is inadmissible as a selective method.

Proof. Note that $\sup_{P \in M} E_P[e_P(R) \mid S)] \leq \alpha$ for all S, since $U \to S \to R$ controls its error rate conditionally. Therefore, the right-hand side of (4) is at most α . Let $\alpha' = \sup_{P \in M} E_P[e_P(R)]$, so $\alpha' < \alpha$. Let R' = R with probability 1 - q, and R = S with probability q, where $q = (\alpha - \alpha')/(1 - \alpha')$. Then we have

$$\sup_{P \in M} E_P[e_P(R')] = (1 - \alpha + \alpha') \sup_{P \in M} E_P[e_P(R)] + (\alpha - \alpha') \sup_{P \in M} E_P[e_P(S)] \le (1 - q)\alpha' + q = \alpha,$$

so $U \to R'$ controls the error rate (unconditionally). Since $R' \subseteq S$ surely, $U \to R'$ is selective on S. By the condition of the proposition, there is a $P \in M$ such that $P(R' \supset R) = qP(R \neq S) > 0$. It follows that $U \to R'$ uniformly improves upon $U \to S \to R$ as a selective method, so $U \to S \to R$ is inadmissible. \square

To understand Proposition 3, note that the left-hand side of (4) is equal to

$$\sup_{P \in M} E_P \big[E_P [e_P(R) \mid S)] \big],$$

so that (4) holds with \leq by definition. Unconditional control bounds the left-hand side of (4) by α , while conditional control implies that the right-hand side of (4) is bounded by α . Any gap between the two can be exploited by an unconditional test to gain power. Such a gap may arise if the 'worst case' P, for which the conditional α -level is exhausted, depends on S. We give an example in Appendix A.

Proposition 4. If $U \to S \to R$ controls FWER conditional on S, and there exists $P \in M$ such that $P(R = S \mid S) > 0$ for some $S \subset U$, then $U \to S \to R$ is inadmissible as a conditional procedure on S.

Proof. With probability $1-\alpha$, let R'=R, and with probability α , let R'=U if R=S, and R'=R otherwise. We will prove that R' controls FWER conditional on S for every $P\in M$. We have either $T_P\cap S=\emptyset$ or $T_P\cap S\neq\emptyset$. In the former case, $P(R'\cap T_P\neq\emptyset\mid S)\leq P(R'\supseteq R)\leq \alpha$, since it is not possible to make a Type I error with $R\subseteq S$. In the latter case, $P(R'\cap T_P\neq\emptyset\mid S)=P(R\cap T_P\neq\emptyset\mid S)\leq \alpha$, since R controls FWER conditional on R. It follows that R' controls FWER conditional on R for every R0. According to the assumption, there exists R1 such that R2 conditional procedure on R3.

Proposition 4 exploits the Sequential Rejection Principle (Goeman and Solari, 2010), which says that if we reject all hypotheses under consideration, we may recycle the α and continue testing with a new batch. For a conditional selective procedure, this means that if we have exhausted all hypotheses in S, we may continue testing hypotheses in $U \setminus S$.

In the toy example, we see that the conditions of Propositions 1, 2 and 4 are all fulfilled, provided that $\lambda < 1$. The probability that we select only false null hypotheses is $(1 - \lambda)^2, 1 - \lambda$, or 1 respectively in the situation that 2, 1 or 0 hypotheses are true, so the condition of Proposition 1 is fulfilled with $\delta = (1 - \lambda)^2$. Under $P \in H_1 \cap H_2$ we have $P(S = \emptyset) = (1 - \lambda)^2 > 0$, so also the condition of Proposition 2 is fulfilled. Finally, if FWER was controlled, take $S = \emptyset$; then all hypotheses in S are rejected with positive probability for every $P \in M$, conditional on $S = \emptyset$. It may seem from this checking of the conditions that the crucial

characteristic that makes the procedure in the toy example inadmissible is the fact that it selects $S=\emptyset$ with positive probability. However, this is not the only driving factor. For example, perhaps the most important improvement of the top-left over the top-right procedure in Figure 3 is the increase of the critical value from $2\lambda\alpha$ to 2α for rejecting the second hypothesis after rejecting the first. This change is not tied to the selection of $S=\emptyset$ in any way. The propositions of this section are sufficient conditions for inadmissibility, but they are by no means necessary. We will see examples of improvements of procedures that never select $S=\emptyset$ in Sections 7 and 8.

The propositions in this section should be seen as examples of classes of procedures that might be improved by letting go of selection and conditioning. The emphasis was on uniform improvements. Often, procedures may be constructed that do not necessarily uniformly improve upon the original, but are substantially more powerful for relevant alternatives. An example is the standard MABH in the toy example, which, although not a uniform improvement over the original, has much larger rejection regions for both H_1 and H_2 .

7 Second example: conditioning on the winner

The toy example that we considered thus far may have seemed to hinge much on the property that it selected $S = \emptyset$ with positive probability. Here, we look at a situation in which $P(S = \emptyset) = 0$ for all $P \in M$.

The hypotheses that attract most attention in publications are generally those with smallest p-values. It is of interest, therefore, to consider selection rules based on ranks. Selective inference for such selections, "inference on winners", has been considered by Zhong and Prentice (2008); Reid et al. (2017); Fuentes et al. (2018); Zrnic and Jordan (2023); Andrews et al. (2022); Zrnic and Fithian (2022). We consider the simplest set-up here, where we select only a single "winner". In this set-up, we consider the question whether the winner is truly non-null.

Let P_1, \ldots, P_n be independent p-values, standard uniform under their respective null hypotheses H_1, \ldots, H_n , so that $U = \{1, \ldots, n\}$. We consider the selection rule that selects the single hypothesis for which the p-value is smallest, with ties broken arbitrarily, so that |S| = 1 always.

If we want to condition on the selection event $S = \{i\}$, we cannot simply reject for small values of P_i , adjusting the critical value for the selection event as we did in the toy example of Figure 1. To see why this would be problematic, consider a set-up with n = 2 in which H_1 is null, but H_2 is not. Then

$$P(P_1 \le t \mid S = \{1\}) = \frac{P(P_1 \le t, P_1 \le P_2)}{P(P_1 \le P_2)} = \frac{P(P_1 \le P_2 \land t)}{P(P_1 \le P_2)} = \frac{E_P(P_2 \land t)}{E_P(P_2)}.$$
 (5)

Since P_2 is under the alternative, its distribution is arbitrary, so it could be uniform on [0,t]. In that case, (5) evaluates to 1. Therefore, for every t>0, there exists a $P\in M$ such that $P(P_1\leq t\mid S=\{1\})=1$. Therefore, it is impossible to bound (5), in supremum over $P\in M$, by α . Consequently, it impossible to construct a conditional selective procedure that rejects for small values of P_i .

A way out of this conundrum was offered by Reid et al. (2017), who proposed to use as an alternative test statistic $P_{i|S=\{i\}}=P_i/\min_{j\neq i}P_j$. Conditional on $S=\{i\}$, we have that $P_i/\min_{j\neq i}P_j$ is standard uniform for all $P\in H_i$, as Lemma 2 states. Based on this lemma we can construct a conditional selective inference procedure. It rejects H_i , $i\in S$, when $P_i/\min_{j\neq i}P_j\leq \alpha$. We call this Procedure A.

Lemma 2. If $n \geq 2$, and $P \in H_i$, then $P_i / \min_{j \neq i} P_j \sim \mathcal{U}(0,1)$ given $S = \{i\}$.

Proof. Choose any $P \in H_i$. We have

$$P\left(\frac{P_i}{\min_{j\neq i} P_j} \le t \,\middle|\, S = \{i\}, \min_{j\neq i} P_j = q\right) = P\left(P_i \le qt \,\middle|\, P_i \le q, \min_{j\neq i} P_j = q\right) = t,$$

where we use that $\min_{j\neq i} P_j$ and P_i are independent. Taking expectations conditional on $S=\{i\}$ on both sides, the result follows.

What error rate does this conditional procedure on S control? On a family S of only one hypothesis, unadjusted testing, FCR, FWER and FDR control are all identical; Procedure A, therefore, controls all these error rates simultaneously. To construct potential improvements of the method, we must, therefore, decide which error rate to retain control of. We choose FDR for this example.

As in Section 5 we will construct three alternative procedures. The first, Procedure B, retains validity conditional on S, but possibly rejects hypotheses outside S. The second, Procedure C, will have unconditional FWER control, but still only rejects hypotheses within S. The third procedure, Procedure D, will be fully unconditional and defined on U.

To construct procedure B, we must extend the notion of conditional p-values for H_j , $j \notin S$. We need the following lemma.

Lemma 3. If $n \ge 2$, and $P \in H_j$, $j \ne i$, then $(P_j - P_i)/(1 - P_i) \sim \mathcal{U}(0, 1)$, independent of $(P_k)_{k \ne j}$, given $S = \{i\}$.

Proof. Choose any $P \in H_i$. We have

$$P(\frac{P_j - P_i}{1 - P_i} \le t \mid S = \{i\}, (P_k)_{k \ne j} = (q_k)_{k \ne j}) = P(\frac{P_j - q_i}{1 - q_i} \le t \mid P_j > q_i, (P_k)_{k \ne j} = (q_k)_{k \ne j}) = t,$$

where we use that $(P_k)_{k\neq j}$ and P_j are independent. Taking expectations on both sides, we have the required unconditional uniformity. Since the conditional probability does not depend on $(P_k)_{k\neq j}$, it follows that $(P_j - P_i)/(1 - P_i)$ is independent of these p-values.

We will use $P_{i|S}=(P_j-P_i)/(1-P_i)$ for $j\neq i$. As in Section 5, we see that adjustment for non-selection results in p-values that are smaller than their unadjusted counterparts, rather than larger. Procedure B will be a two-step method based on these selection-adjusted p-values. Let i be such that $S=\{i\}$. Then, first, the procedure tests H_i , rejecting if $P_i/\min_{j\neq i}P_j\leq \alpha$. If it fails to reject H_i , the procedure stops. Otherwise it continues with a BH-procedure at level $\alpha'=n\alpha/(n-1)$ on the n-1 hypotheses $H_j, j\neq i$, using $(P_j-P_i)/(1-P_i)$ as p-values. This procedure clearly uniformly improves upon Procedure A if n>1. The validity of this procedure is proved by Lemma 4 below.

Lemma 4. Procedure B controls FDR given $S = \{i\}$.

Proof. Let R denote the rejected set of Procedure B. We condition on $S=\{i\}$. Choose any $P\in M$. We either have $P\in H_i$, or $P\notin H_i$. If $P\in H_i$, then by Lemma 2 we have that $P(P_i/\min_{k\neq i}P_k\leq\alpha)\leq\alpha$, so $R=\emptyset$ with probability $1-\alpha$, so FWER is controlled given $S=\{i\}$, so FDR is controlled given $S=\{i\}$. If $P\notin H_i$, then let R' be the rejected set of the second step of the procedure. By Lemma 3, this step is applied on independent and uniform p-values, given $S=\{i\}$. By Benjamini and Hochberg (1995), therefore,

$$\operatorname{E}_{\operatorname{P}}\left(\frac{|R'\cap T_{\operatorname{P}}|}{|R'|\vee 1}\mid S=\{i\}\right)\leq \alpha'.$$

Since R is either the empty set or $R' \cup \{i\}$, we have, using that $i \notin T_P$ and $|R'| \le n - 1$,

$$\frac{|R \cap T_{\rm P}|}{|R| \vee 1} = \frac{|R' \cap T_{\rm P}|}{|R'| + 1} = \frac{|R'|}{|R'| + 1} \frac{|R' \cap T_{\rm P}|}{|R'| \vee 1} \le \frac{n - 1}{n} \frac{|R' \cap T_{\rm P}|}{|R'| \vee 1}.$$

It follows that

$$\operatorname{E}_{\operatorname{P}}\left(\frac{|R\cap T_{\operatorname{P}}|}{|R|\vee 1}\mid S=\{i\}\right)\leq \frac{n-1}{n}\operatorname{E}_{\operatorname{P}}\left(\frac{|R'\cap T_{\operatorname{P}}|}{|R'|\vee 1}\mid S=\{i\}\right)\leq \frac{n-1}{n}\alpha'=\alpha,$$

so Procedure B also controls FDR given $S = \{i\}$ when $P \notin H_i$.

For Procedure C, we ignore the conditioning on $S=\{i\}$, but still restrict rejection to S only. This means that we can simply reject H_i for small P_i . By independence of the p-values, we may reject H_i when $P_i \leq 1-(1-\alpha)^{1/n}$. This is Procedure C. For Procedure D, the fully unconditional procedure, we simply choose the familiar BH-procedure.

While Procedure B uniformly improves upon procedure A, the unconditional Procedures C and D do not. To see this, consider the situation that P_2,\ldots,P_n are always equal to 1 (which they could be under the alternative, or if null p-values are allowed to be stochastically larger than uniform). In that case, Procedures A and B reject H_1 if $P_1 \leq \alpha$, while Procedures C and D need $P_1 \leq 1 - (1-\alpha)^{1/n}$ and α/n , respectively.

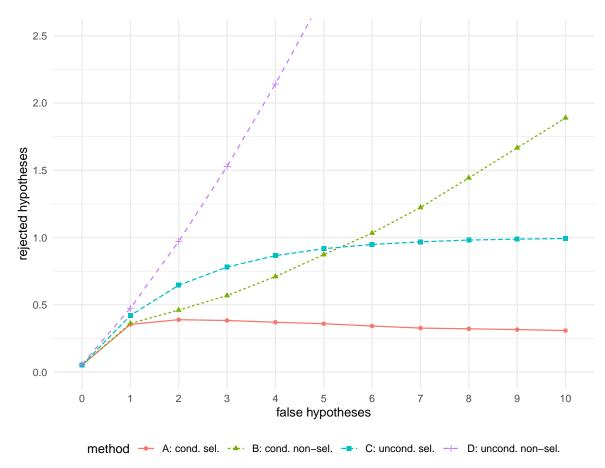


Figure 4: Expected number of rejections for four procedures defined in Section 7. Based on n = 100 hypotheses, $\alpha = 0.05$, and 10^4 simulations.

We compared the four procedures in a simple simulation. Out of 100 hypotheses, from 0 to 10 were considered to be under the alternative, getting a *p*-value based on a one-sided normal test with a mean shift of 3; the remaining *p*-values were standard uniform. Figure 4 reports the expected number of rejected hypotheses for each of the methods A, B C and D. We see that the original conditional Procedure A is very much directed toward sparse alternatives, even losing power as the density of the signal increases. In contrast, all other methods gain power with increasing signal. The unconditional Procedure C, which like Procedure A only ever rejects the winner, rejects it with larger probability than Procedure A for all scenarios. The fully unconditional BH method, although not a uniform improvement, is the clear overall winner, rejecting most hypotheses on average even in the sparse scenarios.

8 Data splitting and carving

Data splitting is perhaps the archetypal conditional selective inference method. It splits the data into two parts, using the first part for selecting S, and the second part for inference. Standard data splitting splits the data by subjects. Data carving is a more advanced version of data splitting (Fithian et al., 2014; Panigrahi, 2018; Schultheiss et al., 2021) that uses alternative ways of splitting the information in the data into independent parts, and use the data more efficiently that way. We show that data splitting and carving are inadmissible in general, at least for FWER control.

A special feature of data splitting is that the selection step that results in S is completely unconstrained, as long as the selection remains independent of the second part of the data. This implies that the universe U from which S was chosen is in principle infinite. The inadmissibility conditions of Section 4 still apply, however. We have a simple corollary to Proposition 4, due to the infinite nature of U. The inefficiency of data splitting has been noted by other authors. Jacobovic (2022) established inadmissibility of Moran's (1973) data-split test, and Fithian et al. (2014) have shown that data splitting yields inadmissible selective tests in exponential family models.

Proposition 5. Data splitting is inadmissible as a selective method for FWER control if U is infinite and S is almost surely finite.

Proof. By Proposition 4, since $S \neq U$ almost surely, it is sufficient to show that P(R = S) > 0 for some $P \in M$. Choose any $V \subseteq U$. We will show that P(R = S|S = V) > 0 for some $P \in M$. Conditional on S = V, the set R is the result of a procedure with conditional FWER control on V. We write the procedure as a sequential rejection procedure (Goeman and Solari, 2010). Let \mathcal{N} be the next function in that formulation. Suppose that the procedure is admissible, and that P(R = V|S = V) = 0 for all $P \in M$. We will derive a contradiction. Let $W \subset V$ be the largest set such that P(R = W|S = V) > 0 for at least one $P \in M$. Then the procedure is equivalent to a procedure that has $\mathcal{N}(W) = \emptyset$ almost surely. A uniform improvement is, therefore, a procedure that has $\mathcal{N}'(W) = \{i\}$ with probability α , where i is the smallest element of $S \setminus W$. This is a uniform improvement, since the probability that the new procedure rejects more is $\alpha P(R = W|S = V) > 0$. To check that the new procedure retains FWER control given S = V, we need to check the monotonicity and single step conditions of (Goeman and Solari, 2010, Theorem 1), both of which are trivial. It follows that the procedure we started with is inadmissible, and we have the contradiction we need.

Proposition 5 says that a data splitting procedure is inadmissible because the analyst always runs the risk of selecting too few hypotheses for S. If all hypotheses in S are rejected, the classic data splitting procedure must stop, and loses out on some rejections it could have made. A uniform improvement would be a procedure that selects not just S, but an infinite sequence of pairwise disjoint continuations S_1, S_2, \ldots This procedure would always continue testing the next selected set after the previous one has been completely rejected. All of S_1, S_2, \ldots must still be chosen using the first part of the data only. Control is, therefore, still conditional on the first part of the data.

Proposition 5 speaks about FWER control only. We conjecture that the same result holds for FDR, since FDR by its nature is more lenient than FWER for making further rejections (in S_2, S_3, \ldots) if has already made many rejections (all of S_1). We do not have a general proof for this, but, as an example, consider FDR-controlling methods of the type discussed by Li and Barber (2017). These estimate FDR along an incremental sequence of potential rejection sets, rejecting the largest set for which the FDR estimate is less than α . Such procedures would gain power if the sequence is continued beyond S into S_1, S_2, \ldots

With data splitting, the split of the data in two parts is arbitrary by nature, and the question how much of the data to use for the selection and inference steps arises naturally. Some authors have proposed repeated splitting (Meinshausen et al., 2009; DiCiccio et al., 2020). Such methods are unconditional: while inference in each

random split is conditional on the S from that split, control in the final analysis unconditional. Multiple data splitting can, therefore, also be seen as an unconditional improvement of a conditional method.

9 Third example: data splitting

In Section 8, we showed that data splitting is inadmissible as a conditional method for FWER control. If we are prepared to move away from conditional control, we can often improve methods further, although not always uniformly. We investigate a specific simple case in more detail.

Let $U=\{1,\ldots,n\}$ be finite, and suppose the analysis on the two parts of the data results in pairs of independent p-values $P_{1,i}, P_{2,i}$, for H_i , for $i=1,\ldots,n$. A natural choice for S is $S=\{i\colon P_{1,i}\leq \lambda\}$ for some fixed $0\leq \lambda\leq 1$. With this choice, a conditional Bonferroni procedure would reject

$$R = \{ i \in S : P_{2,i} \le \alpha / |S| \}. \tag{6}$$

We can rewrite this as $R=\{i\in U\colon Q_i\leq \lambda\alpha/|S|\}$, with $Q_i=\lambda P_{2,i}$, if $P_{1,i}\leq \lambda$, and $Q_i=1$, otherwise. Here, Q_i is a valid unconditional p-value, since $\mathrm{P}(Q_i\leq t)=\mathrm{P}(P_{1,i}\leq \lambda)\mathrm{P}(\lambda P_{2,i}\leq t)=\lambda\min(t/\lambda,1)\leq t$. We could also have constructed an unconditional procedure on U based on the same Q_i . This would reject

$$R' = \{ i \in U : Q_i \le \alpha/n \}. \tag{7}$$

Comparing the conditional and unconditional procedures (6) and (7), we see that $R' \subseteq R$ whenever $|S| \le \lambda n$, and $R' \supseteq R$ otherwise. The conditional procedure, seemingly, only has a chance to reject more than the unconditional if |S| is smaller than its expectation under the complete null hypothesis with uniform p-values. The more signal in the data, the larger we would expect S to be, and the smaller the conditional R becomes relative to the unconditional R'. The conditional procedure only has a chance to be better only if null p-values are stochastically larger than uniform. This argument generalizes immediately beyond Bonferroni to other symmetric monotone procedures. E.g., the unconditional procedure of Benjamini and Hochberg (1995) on Q_i , $i \in U$ dominates its conditional equivalent on Q_i , $i \in S$ if $|S| > \lambda n$.

In the example just discussed, with $S=\{i\colon P_{1,i}\leq \lambda\}$, if λ was fixed a priori and $P_{1,1},\ldots,P_{1,n}$ are independent, then we are not using all the information remaining after selecting S. Rather than splitting the data into $P_{1,1},\ldots,P_{1,n}$ used for finding S and $P_{2,1},\ldots,P_{2,n}$ used for testing, the data can be split into $1_{\{P_{1,1}\leq \lambda\}},\ldots,1_{\{P_{1,n}\leq \lambda\}}$ used for finding S and $P_{1,1|S},\ldots,P_{1,n|S}$ and $P_{2,1},\ldots,P_{2,n}$ used for testing. Such an alternative splits are known as data carving. They tune the amount of information that is allocated to the selection and testing steps more efficiently. However, from the perspective of unconditional procedures, this still seems a rather convoluted way of combining the information from $P_{1,i}$ and $P_{2,i}$. A natural and more powerful choice would be, e.g., a Fisher combination, equivalent to rejecting for low values of $P_{1,i}\times P_{2,i}$, or, even more naturally, a single p-value calculated form a direct analysis of the combined data. Such analyses also obviate the need for choosing λ .

10 Selective confidence intervals and the False Coverage Rate

So far we have focused mostly on rejection of hypotheses based on p-values. However, a large part of the selective inference literature focuses on selection-adjusted confidence intervals, controlling the (conditional) FCR. In this section we will apply the holistic perspective to selective inference based on confidence intervals.

A confidence interval is a random subset $C \subseteq M$ of the model space M. A confidence interval is said to have $(1 - \alpha)$ -coverage if, for all $P \in M$,

$$P(P \in C) \ge 1 - \alpha$$
.

We define confidence intervals always as a subset of the full parameter space. We can do this without loss of generality. For example, if our parameter space for $\theta = (\theta_1, \theta_2)$ is \mathbb{R}^2 , we can write the confidence interval [a, b] for θ_1 as the "interval" $C = [a, b] \times \mathbb{R}$ for θ . This greatly simplifies notation. We keep using the word interval, though C can be any region.

In the selective inference context, we have $S \subseteq U$ be a random set of confidence intervals of interest, where U, as before, is the universe from which we are selecting. The collection of confidence intervals depends on S, and we write $C_{i|S}$, $i \in S$. The confidence intervals should have conditional $(1 - \alpha)$ -coverage if, for all $P \in M$, and for $i \in S$,

$$P(P \in C_{i|S} \mid S) \ge 1 - \alpha. \tag{8}$$

If we report more than one confidence interval we must account for multiplicity. We can demand that the confidence intervals are (conditionally) *simultaneous over the selected*, i.e., surely for all $P \in M$,

$$P\left(P \in \bigcap_{i \in S} C_{i|S} \mid S\right) \ge 1 - \alpha,\tag{9}$$

where the unconditional variant drops the conditioning on S. Similarly, we can control FCR. The unconditional variant demands that, for all $P \in M$,

$$E_P\left[\frac{|\{i \in S \colon P \in C_{i|S}\}|}{|S| \lor 1}\right] \ge 1 - \alpha. \tag{10}$$

Conditional on S, this simplifies to the demand that, surely for all $P \in M$,

$$\frac{1}{|S| \vee 1} \sum_{i \in S} P\left(P \in C_{i|S} \mid S\right) \ge 1 - \alpha. \tag{11}$$

It is one of the attractive properties of selection-adjusted confidence intervals that they control FCR without further adjustment, since (8) implies (11); see also Weinstein et al. (2013), Theorem 2; Lee et al. (2016), Lemma 2.1; Fithian et al. (2014), Proposition 11.

For confidence intervals we have the following analogue of Observation 1.

Observation 2. If C_i , $i \in S$, control (9) or (11) conditionally on S, then there exist C'_i , $i \in U$, such that $C'_i \subseteq C_i$ for $i \in S$ surely, that control (9) or (11), respectively, with S = U.

This observation is, again, trivial. We simply take $C'_i = C_i$ if $i \in S$ and $C'_i = M$ otherwise. Like Observation 1, Observation 2 answers the question what the optimal choice of S is, if we are interested in confidence intervals that are as narrow as possible. The answer is that S = U is the optimal choice.

Like Observation 1, Observation 2 does not say whether taking S=U can actually help to shorten the confidence intervals. However, it is easy to find examples in which this is possible, certainly for FCR control. Take, for example, the original FCR-controlling method of Benjamini and Yekutieli (2005), which constructs marginal confidence intervals of level $1-|S|\alpha/|U|$. For this method, taking S=U clearly results in the narrowest confidence intervals. This observation holds generally for FCR control: as confidence intervals tends to become narrower as S becomes larger, there is every incentive for the analyst to choose S as large as possible, since they will obtain both more and narrower confidence intervals. In the extreme case that S=U, FCR control reduces to average marginal coverage, an even weaker criterion than marginal coverage, which is achieved by uncorrected confidence intervals.

Specifically for the property of simultaneous over the selected, we have the following additional observation.

Observation 3. If C_i , $i \in S$, are unconditionally simultaneous over the selected S, then for every $S' \subseteq U$, there exists C'_i , $i \in S'$, which are unconditionally simultaneous over the selected S', such that $C'_i \subseteq C_i$ surely for all $i \in S \cap S'$.

To see that this observation is true, simply take $C'_i = C_i$ for $i \in S \cap S'$, and $C'_i = M$ for $i \in S' \setminus S$.

The observation says that any unconditional method that is simultaneous on the selected for some $S \subseteq U$, is also simultaneous on the selected on any other $S' \subseteq U$. This suggests, at least for unconditional methods, that simultaneous on the selected is not a different concept from just simultaneous over U, i.e., simultaneous.

11 Fourth example: post-selection inference for the lasso

One of the major application areas of conditional selective inference is post-selection inference on the parameters of a lasso model. A major breakthrough here has been the polyhedral lemma (Lee et al., 2016), which allows calculation of p-values and confidence intervals for regression coefficients, conditional on their selection by a lasso algorithm. The toy example of Section 5 is in fact a special case of the approach of Lee et al. (2016), and we will not discuss that again. In this section we consider a variant due to Liu et al. (2018) of lasso-based selective inference, in which additional interesting issues arise.

The set-up is as follows. We assume the usual linear model setting, in which we have a fixed $n \times m$ design matrix X, and assume that $Y = X\beta + \epsilon$, where β (an m-vector) is unknown, and $\epsilon \sim \mathcal{N}(0, \sigma^2 I_n)$, where σ^2 is assumed known. In this model we fit a lasso regression with a fixed penalty parameter λ . Let $\tilde{\beta}_i$, $i = 1, \ldots, m$, be the resulting coefficient estimates. We define the selected set as $S = \{i : \tilde{\beta}_i \neq 0\}$.

Liu et al. (2018) define selection-adjusted confidence intervals by not conditioning on the full selected set S, but only on the selection of the confidence interval of interest. They require that, for all $P \in M$, and for $i \in S$,

$$P(P \in C_{i|i \in S} \mid i \in S) \ge 1 - \alpha. \tag{12}$$

Condition (12), while implied by (8), is substantially weaker, because it conditions on less information. In a part of their paper Fithian et al. (2014) considered conditioning on $i \in S$, rather than on the full S for testing, recognizing that less conditioning leads to more information for inference. Liu et al. (2018) adopted this viewpoint for confidence intervals, arguing that by conditioning on this minimal event, more variation remains in the data for determining the precise value of β_i . The methodology of Jewell et al. (2022) and Neufeld et al. (2022) shares the 'general recipe' of Liu et al. (2018), stating that the ultimate goal is to fulfill equation (12) rather than (8) when it comes to selective inference.

Indeed, the conceptual difference between the two properties (12) and (8) is huge, but there is a steep price to pay for conditioning only on $i \in S$. Complications arise in subsequent error rate control because the coverage of each $C_{i|i \in S}$ is conditional on a different event for every $i \in S$. Because of this, the property, mentioned in Section 10, that selection-adjusted coverage (8) implies FCR control (11), is lost: (12) does not imply (11) or even (10). Without a common conditioning event, there is no hope for combining the confidence intervals into any combined conditional error rate. For example, making |S| confidence intervals, each conditional on $j \in S$, at level $1 - \alpha/|S|$ does not guarantee simultaneous coverage, even unconditionally; we need confidence intervals at level $1 - \alpha/m$ for that. In Appendix B we give a numerical example showing lack of conditional and unconditional FCR control of the confidence intervals of Liu et al. (2018) at confidence level $1 - \alpha$, and lack of conditional and unconditional simultaneous control at confidence level $1 - \alpha/|S|$. Lack of FCR control of the method of Liu et al. (2018) was also observed by Panigrahi and Taylor (2022, Table 1), but without explanation.

By Observation 2, there is no reason to be selective and report confidence intervals for $i \in S$ only. Indeed, the premise of restricting attention to the selection of S is often that variables not in S are not important for the outcome. Confidence intervals or p-values for non-selected variables are an important instrument to check this. It is straightforward to extend the theory of Liu et al. (2018) to calculate $C_{i|i\notin S}$, $i\notin S$, for the non-selected regression coefficients, and we give the mathematical details in Appendix B. Figure 5 display 90%-confidence intervals for all eight variables of the famous Prostate data set (Stamey et al., 1989) as a function of λ , with intervals for selected coefficients in black and for non-selected ones in grey. We see a similar paradoxical effect

as in the toy example: conditional intervals of selected variables tend to move towards 0, while confidence intervals for non-selected variables tend to move away from 0 (see also Figure 7 in Appendix B). Both are equal to the unconditional intervals for very large or small λ , when the probability of selection is close to 0 or 1, but tend to become longer close to the critical threshold for selection. Kivaranovic and Leeb (2020, 2021) provide conditions under which intervals obtained from the polyhedral lemma are either bounded or unbounded. The intervals constructed through the method of Liu et al. (2018) have bounded lengths when they are conditional on selection, whereas the intervals are potentially unbounded when they are conditional on non-selection.

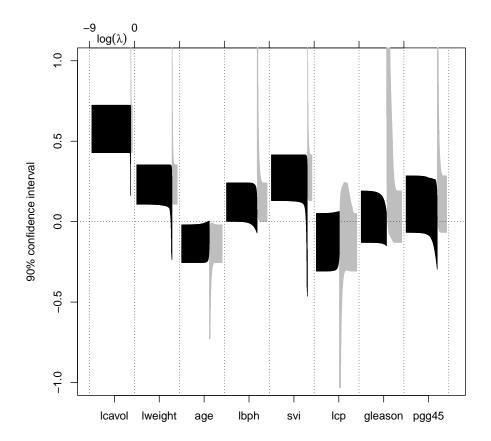


Figure 5: Selective conditional confidence intervals using the method of Liu et al. (2018) applied to the variables of the Prostate data, as a function of λ . Black intervals are conditional on selection by the lasso, grey ones are conditional on non-selection.

The intervals C_i , defined as $C_{i|i\in S}$, if $i\in S$, and $C_{i|i\notin S}$, if $i\notin S$, are unconditional intervals and, due to the absence of a common conditioning event, have no conditional interpretation as a collection. We may present them all as uncorrected intervals, but if we aim to present only a selection $V\subseteq\{1,\ldots,m\}$ from these intervals we must correct for this using methods to correct unconditional intervals. We may use level $1-\alpha/m$ to obtain simultaneous coverage over the selected intervals, or we may use the method of Benjamini and Yekutieli (2005) and use level $1-|V|\alpha/m$ to control FCR. This applies if V=S or for any other V. There is no way in which the conditioning of the intervals on $i\in S$ helped for this correction step; in fact, it merely discarded valuable information, lengthening the intervals and moving them towards zero. Arguably, the superior method is simply

to start from regular unconditional intervals. This does not provide a uniform improvement of the method of Liu et al. (2018), but it avoids the paradoxes associated with conditioning, and tends to produce more attractive intervals.

12 FCR for hypothesis testing

Confidence intervals can be used to test hypotheses, and the properties of confidence intervals imply error control guarantees on the hypotheses. Here, we look briefly into the error rate (2) implied by FCR control (11), which is used by some authors (Fithian et al., 2014). Assume that we have a collection H_i , $i \in S$, of hypotheses, one for every confidence interval.

If confidence intervals $C_{i|S}$, $i \in S$, have conditional FCR control, then $R = \{i : H_i \cap C_{i|S} = \emptyset\}$ controls the error rate (11). Observation 1 does not directly apply, since the error rate depends not just on R in S. However, that observation immediately generalizes.

Observation 1 (continued). Observation 1 also holds for error rates $e_P(R, S)$ that depend on S, if $S \subseteq S'$ implies that $e_P(R, S) \ge e_P(R, S')$.

The extra condition holds for the FCR rate (2). The condition implies that replacing S by U makes the error rate more lenient, so for controlling the error rate it helps to take S=U, and the result is still trivial. FCR is a paradoxical error rate from the holistic perspective, since it is decreasing in |S| for the same R. This gives an immediate incentive for an analyst to choose S as large as possible.

FCR is sometimes motivated (Zhao and Cui, 2020) by the property that FCR control reduces to FDR control when S=R. For this property to hold, we must have that S=R as random variables; it is not sufficient that the realised values are identical. About conditional control of FCR (or other error rates) when S=R as random variables we have the following observation. We call a testing problem trivial on S if $e_P(V) \le \alpha$ for all $P \in M$ and all $V \in S$, i.e., if the error rate is already bounded by α everywhere.

Observation 4. Suppose a conditional selective method $U \to S \to R$ has R = S surely. Then the testing problem is trivial on S.

To see that this observation is true, remark that conditional control requires that $E_P[e_P(R) \mid S] \leq \alpha$ for all $P \in M$ and all $S \in \mathcal{S}$. If R = S surely, the inequality reduces to $e_P(S) \leq \alpha$.

It follows from Observation 4 that only unconditional FCR controlling methods can be used as a means to construct FDR controlling methods; conditional FCR control has no relationship to FDR control.

13 Discussion

The literature on selective inference methods based on conditioning often takes the selected set of hypotheses S as given, and presents the analyst's task solely as providing confidence intervals or p-values that are valid despite the random nature of S. In this paper, we see this as only the middle step of a bigger procedure, that first selects S from a universe U, corrects for this selection, and finally uses the resulting p-values or confidence intervals to control an error rate of choice, resulting in a final rejected set R. This holistic perspective is perhaps the most important contribution of this paper. All the results in this paper are tied to this perspective.

If S is simply a step in a procedure that starts with a universe U and ends with a rejected set R, the question arises naturally what is the optimal amount of information to invest in choosing S. The simple answer is: none. For both primary roles of S, i.e. automatically accepting hypotheses not in S, and discarding all information used to select S, the optimal choice is to choose S as large as possible.

Selection-adjusted p-values of confidence intervals are sometimes presented as the end result of a conditional selective inference procedure, suggesting that selection-adjustment is sufficient to address the multiplicity problem. However, the error rate (2) thus controlled is equivalent to the per-comparison error rate (i.e unadjusted testing) on S. It does not correct for the multiplicity of S itself. The larger S, therefore, the more and the lower the selection-adjusted p-values will be. From the holistic perspective, there is every incentive for the analyst to choose S as large as possible, eventually reaching unadjusted testing when S = U. In our view, it is appropriate to present selection-adjusted p-values or confidence intervals without further multiple testing adjustment only if the choice of S not under the control of the analyst, and only if unadjusted methods would have been appropriate if S would have been non-random and given a priori.

We have given several examples of uniform improvements of conditional methods by unconditional ones, as well as general conditions under which such improvements are possible. Some of these improvements are useful and substantial; others are small or may appear artificial. We do not have a general recipe for such improvements, and we emphasize that improvements are generally not unique. In several case studies we have constructed improved procedures that were either still selective, i.e., focusing power on a small and promising set S of hypotheses, or still conditional, i.e., valid conditional on the information used to find this same S. Invariably, we found that good selective procedures were not conditional, and good conditional procedures were not selective. Apparently, prioritizing hypotheses in S and conditioning on this prioritization are conflicting goals. A multiple testing procedure that focuses its power on a promising set S should exploit the information that S is a promising set; a conditional procedure discards the same information by conditioning on it.

Choosing S=U, as we advocate, essentially means reverting to unconditional, as opposed to more stringent conditional error rates. In our view this is good enough: common unconditional error rates such as familywise error are seldom criticized for being too lenient. Some authors (e.g., Kuffner and Young, 2018) have argued that it is better to control conditional error rates because they avoid unwarranted use of ancillary information. We find this difficult to accept as a general argument, since in most procedures S is not ancillary in the usual sense, but based on a bonafide summary of the available evidence in part of the data.

Finally we remark that allowing looks at the data prior to making inferential decisions is not exclusively the domain of conditional methods. In fact, simultaneous methods allow users to postpone some inferential decisions until after seeing all of the data (Goeman and Solari, 2011), something conditional methods could never allow.

Supplemental Information

Appendices below will be Supplemental Information. Proofs will also be moved from the main text to the Supplemental information, but we left them in the main text for now for the benefit of the reviewing process.

All code to run the examples in this paper is available at https://aldosolari.github.io/selectingconditioning/.

A Fifth example: a uniform improvement related to Proposition 3

We give an example of a uniform improvement of a procedure that relates to Proposition 3.

Consider a simple hypothesis testing problem with two null hypotheses about the same parameter μ . Suppose that for some fixed $\delta \geq 0$ are interested in the following two hypotheses:

$$H_1: \mu \ge -\delta; \qquad H_2: \mu \le \delta.$$

Suppose X_1 and X_2 are independent $\mathcal{N}(\mu, 1)$. In the spirit of data splitting, we will use X_1 to decide which of the two hypotheses we will test using X_2 . Consider the following conditional procedure. Let $S = \{1\}$ if

 $X_1<0$ and $S=\{2\}$ if $X_1\geq 0$. This seems sensible, since we expect X_2 to have the same sign as X_1 with high probability if at least one of the null hypotheses is false. Therefore, S pre-selects the null hypothesis we are most likely to reject. Next we choose how to test the hypothesis in S. If $S=\{1\}$, we reject H_1 if $X_2<-\delta-z_\alpha$, where z_α is chosen such that $\Phi(-z_\alpha)=\alpha$, and Φ is the standard normal distribution function; If $S=\{2\}$, we reject H_2 when $X_2>\delta+z_\alpha$. It is easy to check that conditional on S, the probability of falsely rejecting the hypothesis in S is bounded by α , and that this probability is exactly α in the situation that $\mu=\delta$ if $S=\{2\}$ and if $\mu=-\delta$ if $S=\{1\}$. As a conditional selective procedure, this procedure can not be uniformly improved. Since we have |S|=1, as in Section 7, the procedure controls FWER as well as all less stringent error rates.

We can, however, improve the procedure uniformly as an unconditional procedure. The condition of Proposition 3 is fulfilled, since for this procedure the 'worst case' P, i.e. the distribution for which the α -level of the test is exhausted, depends on S. Let us aim to retain FWER control, and write down the closed testing procedure that is implied by the procedure we have just constructed. Write $H_{12} = H_1 \cap H_2 : -\delta \leq \mu \leq \delta$. This closed testing procedure rejects H_{12} if $s(X_1)X_2 > \delta + z_{\alpha}$, where $s(X_1)$ is the sign of X_1 , taken as 1 if $X_1 = 0$; it rejects H_1 if $-X_2 > \delta + z_{\alpha}$ and $X_1 < 0$, and H_2 if $X_2 > \delta + z_{\alpha}$ and $X_1 \geq 0$. We can check that this procedure rejects H_1 or H_2 exactly when the conditional procedure does.

Next, we check whether this procedure exhausts its α -level. The probability of rejecting H_{12} is

$$\begin{split} \mathrm{P}(s(X_1)X_2 > \delta + z_{\alpha}) &= \mathrm{P}_{\mu}(X_2 > \delta + z_{\alpha})\mathrm{P}_{\mu}(X_1 \geq 0) + \mathrm{P}_{\mu}(X_2 < -\delta - z_{\alpha})\mathrm{P}_{\mu}(X_1 < 0) \\ &= \Phi(\mu - \delta - z_{\alpha})\Phi(\mu) + \Phi(-\mu - \delta - z_{\alpha})\Phi(-\mu). \end{split}$$

Within $-\delta \le \mu \le \delta$, this is maximized when $\mu = \delta$ or $\mu = -\delta$, when we have a rejection probability of

$$P(s(X_1)X_2 > \delta + z_{\alpha}) = \alpha\Phi(\delta) + \Phi(-2\delta - z_{\alpha})(1 - \Phi(\delta)).$$

This probability is equal to α only if $\delta=0$, and strictly smaller than α otherwise. Reasoning similarly, we can calculate the probability of rejecting H_1 or H_2 as bounded by a smaller factor $\alpha\Phi(\delta)$. Since none of the local tests exhaust the α -level, we can uniformly improve the closed testing procedure by performing all tests at an increased nominal level α' such that

$$\alpha'\Phi(\delta) + \Phi(-2\delta - z_{\alpha'})(1 - \Phi(\delta)) = \alpha,$$

instead of α . Although the difference between α' and α vanishes as $\delta \to 0$ or $\delta \to \infty$, it can be substantial in between. For example, with $\alpha = 0.05$ and $\delta = 0.5$, we find $\alpha' = 0.0654$. We can increase the α -level of the local tests of H_1 and H_2 even further to $\alpha/\Phi(\delta)$, but doing so would not improve the closed testing procedure as a whole.

B Supplementary material to the Fourth Example

B.1 Mathematical details of Liu et al. (2018)

Let $\eta_i = X(X^\mathsf{T}X)^{-1}e_i$, where e_i is a vector with all components equal to 0, except the ith, which is 1, and write y as the sum of two orthogonal vectors $u_i + v_i$ with $u_i = P_{\eta_i} y$, $v_i = (I_n - P_{\eta_i})y$ and $P_{\eta_i} = \eta_i \eta_i^\mathsf{T}/\|\eta_i\|^2$. Proposition 1 of Liu et al. (2018) shows that the distribution of $\hat{\beta}_i = \eta_i^\mathsf{T} y$ conditional to $i \in S$ and v_i is the $N(\beta_i, \sigma^2 \|\eta_i\|^2)$ truncated to $(-\infty, a_i] \cup [b_i, \infty)$, where

$$a_i = \|\eta_i\|^2 (X_i^\mathsf{T} r_i - \lambda), \quad b_i = \|\eta_i\|^2 (X_i^\mathsf{T} r_i + \lambda)$$

with $r_i = X_{-i}\tilde{\beta}_{-i} - v_i$, X_i is the *i*th column of X, X_{-i} is the submatrix of X after removing the *i*th column, and $\tilde{\beta}_{-i}$ is the lasso fit of v_i to X_{-i} with penalty λ . Likewise, the distribution of $\hat{\beta}_i = \eta_i^\mathsf{T} y$ conditional to $i \notin S$ and v_i is the $N(\beta_i, \sigma^2 ||\eta_i||^2)$ truncated to (a_i, b_i) .

Probability of selection	Conditional coverage		
$P(S = \{i\}) = 0.0609065$	$P(P \in C_{i i \in S} \mid S = \{i\}) = 0.3878018$		
$P(S = \{1, 2\}) = 0.878187$	$P(P \in C_{i i \in S} \mid S = \{1, 2\}) = 0.935532$		

Table 1: The estimated probabilities of selection by the lasso algorithm and the estimated conditional coverage of Liu et al.'s 90% confidence intervals based on a Monte Carlo simulation with 10^6 repetitions. The upper bound for Monte Carlo error is $\sqrt{0.25/10^6} = 0.0005$.

B.2 Numerical example

In the following simulation, it is demonstrated numerically that there is a lack of FCR control at the α level and a lack of simultaneous control at the confidence level of $1-\alpha/|S|$. We have considered a setting that is similar to the one used in Appendix B of Liu et al. (2018), with n=m=2, $X_1=(\sqrt{(1+\rho)/2},-\sqrt{(1-\rho)/2})^{\rm T}$ and $X_2=(\sqrt{(1+\rho)/2},\sqrt{(1-\rho)/2})^{\rm T}$. Each column of X has unit norm and $X_1^{\rm T}X_2=\rho$. We set $\rho=0.95$ and we simulated 10^5 realizations of $Y\sim N(\mu,\sigma^2I)$ by choosing $\sigma^2=1$ and $\beta=(5,5)^{\rm T}$, which gives $\mu=X\beta=(10,0)^{\rm T}$. The penalty parameter for the lasso was set to $\lambda=0.2$ and the confidence level $(1-\alpha)$ of Liu et al.'s confidence intervals was set to 90%.

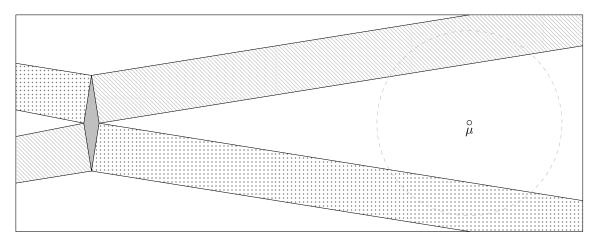


Figure 6: Plot of lasso selection regions in the Y space: grey, dotted, diagonal lines and white regions indicate $S = \emptyset$, $S = \{1\}$, $S = \{2\}$ and $S = \{1,2\}$, respectively. $Y \sim N(\mu,I_2)$ and the dashed circle corresponds to the 95% quantile.

Figure 6 shows the lasso selection regions in Y space, e.g. the parallelogram region corresponds to $X_i^{\mathsf{T}}Y=\pm\lambda$ for i=1,2. The simulation setting was chosen to ensure that the probability of selecting no feature is almost zero, i.e., $\mathrm{P}(S=\emptyset)\approx 0$, and that the probability of selecting the first feature is equal to that of selecting the second feature, i.e., $\mathrm{P}(S=\{1\})=\mathrm{P}(S=\{2\})$. Additionally, the conditional coverage is the same for both confidence intervals, i.e., $\mathrm{P}(\mathrm{P}\in C_{1|1\in S}\mid S=\{1\})=\mathrm{P}(\mathrm{P}\in C_{2|2\in S}\mid S=\{2\})$ and $\mathrm{P}(\mathrm{P}\in C_{1|1\in S}\mid S=\{1,2\})=\mathrm{P}(\mathrm{P}\in C_{2|2\in S}\mid S=\{1,2\})$. Table 1 reports the estimated probabilities of selection by the lasso algorithm and the estimated conditional coverage of Liu et al.'s 90% confidence intervals based on a Monte Carlo simulation with 10^6 repetitions.

According to the table, when one feature is selected, the confidence intervals have substantially less coverage than the desired level of 90%. However, when both features are selected, the confidence intervals have a slightly

higher coverage than the desired level. As expected,

$$\begin{split} \mathbf{P}(\mathbf{P} \in C_{i|i \in S} \mid i \in S) &= \mathbf{P}(\mathbf{P} \in C_{i|i \in S} \mid S = \{i\} \cup S = \{1, 2\}) \\ &= \frac{\mathbf{P}(\mathbf{P} \in C_{i|i \in S} \mid S = \{i\}) \mathbf{P}(S = \{i\}) + \mathbf{P}(\mathbf{P} \in C_{i|i \in S} \mid S = \{1, 2\}) \mathbf{P}(S = \{1, 2\})}{\mathbf{P}(S = \{i\}) + \mathbf{P}(S = \{1, 2\})} \\ &= 0.9 \end{split}$$

for i = 1, 2, i.e. condition (12) holds. However, the selective conditional confidence intervals of Liu et al. (2018) do not control the unconditional FCR:

$$\mathrm{E}_{P} \bigg[\frac{|\{i \in S \colon \mathrm{P} \notin C_{i|i \in S}\}|}{|S| \vee 1} \bigg] \quad = \quad 2\mathrm{P}(\mathrm{P} \notin C_{i|i \in S} \mid S = \{i\}) \\ \mathrm{P}(S = \{i\}) + \mathrm{P}(\mathrm{P} \notin C_{i|i \in S} \mid S = \{1, 2\}) \\ \mathrm{P}(S = \{1, 2\}) \\ = \quad 0.1312 > 0.1$$

Furthermore, adjusting the confidence level to $1-\alpha/|S|$ does not guarantee unconditional simultaneous control:

$$P(P \in \bigcap_{i \in S} C_{i|i \in S}) = 2P(P \in C_{i|i \in S} \mid S = \{i\})P(S = \{i\})$$

$$+ P(P \in \tilde{C}_{1|1 \in S} \cap \tilde{C}_{2|2 \in S} \mid S = \{1, 2\})P(S = \{1, 2\}) = 0.8777 < 0.9$$

where $\tilde{C}_{i|i\in S}$ is the ith interval at the adjusted confidence level $(1-\alpha/2)=95\%$ and $P(P\in \tilde{C}_{1|1\in S}\cap \tilde{C}_{2|2\in S}\mid S=\{1,2\})=0.9456836$ is the estimated simultaneous conditional coverage when two features are selected.

B.3 Prostate data set

Stamey et al. (1989) was interested in the relation between prostate specific antigen (PSA) and several clinical measures, including log cancer volume (lcavol), log prostate weight (lweight), age, log of benign prostatic hyperplasia amount (lbph), seminal vesicle invasion (svi), log of capsular penetration (lcp), the Gleason score (gleason), and percent of Gleason scores 4 or 5 (pgg45). The dataset consisted of information collected from n=97 men who were preparing to undergo a radial prostatectomy.

The estimate from the regression model with all variables was utilized as the true value of σ^2 . For this dataset, Liu et al. (2018) used $\lambda = 0.0324$ (chosen by 10-fold cross-validation), which resulted in the selection of 7 variables. The following table compares the unconditional p-values for the hypotheses $\beta_i = 0$ with the selective conditional p-values (the row corresponding to $\lambda = 0.0324$) for the selected features (in black) and the non-selected features (in gray).

λ	lcavol	lweight	age	lbph	svi	lcp	gleason	pgg45
0.0324	0.0000	0.0036	0.0915	0.1779	0.0031	0.4666	0.0073	0.7419
0	0.0000	0.0020	0.0552	0.0949	0.0016	0.2380	0.7513	0.3072

In Figure 7, the selective conditional p-values are shown as a function of λ . It is worth noting that the p-values for the selected features begin with unconditional values and tend to either increase or increase and then decrease as they approach the critical threshold for selection. In contrast, the p-values for non-selected features start at 0 and eventually converge to the unconditional p-values.

References

Al Mohamad, D., E. W. Van Zwet, E. Cator, and J. J. Goeman (2020). Adaptive critical value for constrained likelihood ratio testing. *Biometrika* 107(3), 677–688.

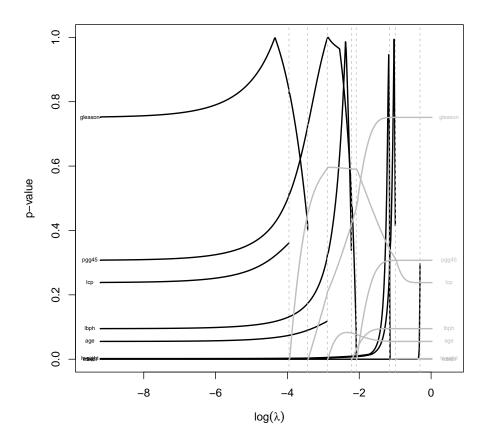


Figure 7: Selective conditional p-values as a function of λ . Black p-value curves are conditional on selection by the lasso, grey ones are conditional on non-selection. Vertical dashed lines indicate the values of λ at which the active set change.

Andrews, I., D. Bowen, T. Kitagawa, and A. McCloskey (2022). Inference for losers.

Andrews, I., T. Kitagawa, and A. McCloskey (2019). Inference on winners. Technical report, National Bureau of Economic Research.

Bachoc, F., D. Preinerstorfer, and L. Steinberger (2020). Uniformly valid confidence intervals post-model-selection. *The Annals of Statistics* 48(1), 440–463.

Benjamini, Y. (2010). Simultaneous and selective inference: Current successes and future challenges. *Biometrical Journal* 52, 708–721.

Benjamini, Y., Y. Hechtlinger, and P. B. Stark (2019). Confidence intervals for selected parameters. *arXiv* preprint arXiv:1906.00505.

Benjamini, Y. and Y. Hochberg (1995). Controlling the false discovery rate: a practical and powerful approach to multiple testing. *Journal of the Royal statistical society: series B (Methodological)* 57(1), 289–300.

- Benjamini, Y., A. M. Krieger, and D. Yekutieli (2006). Adaptive linear step-up procedures that control the false discovery rate. *Biometrika 93*(3), 491–507.
- Benjamini, Y., J. Taylor, and R. A. Irizarry (2019). Selection-corrected statistical inference for region detection with high-throughput assays. *Journal of the American Statistical Association* 114(527), 1351–1365.
- Benjamini, Y. and D. Yekutieli (2005). False discovery rate: Adjusted multiple confidence intervals for selected parameters. *Journal of the American Statistical Association 100*, 71–81.
- Berger, R. L. (1989). Uniformly more powerful tests for hypotheses concerning linear inequalities and normal means. *Journal of the American Statistical Association* 84(405), 192–199.
- Berk, R., L. Brown, A. Buja, K. Zhang, and L. Zhao (2013). Valid post-selection inference. *Annals of Statistics* 41(2), 802–837.
- Bi, N., J. Markovic, L. Xia, and J. Taylor (2020). Inferactive data analysis. *Scandinavian Journal of Statistics* 47(1), 212–249.
- Charkhi, A. and G. Claeskens (2018). Asymptotic post-selection inference for the Akaike information criterion. *Biometrika* 105(3), 645–664.
- Cox, D. R. (1975). A note on data-splitting for the evaluation of significance levels. Biometrika 62(2), 441–444.
- Cui, X., T. Dickhaus, Y. Ding, and J. C. Hsu (2021). Handbook of multiple comparisons. CRC Press.
- Dahl, F. A., M. Grotle, J. Šaltytė Benth, and B. Natvig (2008). Data splitting as a countermeasure against hypothesis fishing: with a case study of predictors for low back pain. *European journal of epidemiology* 23(4), 237–242.
- Dharamshi, A., A. Neufeld, K. Motwani, L. L. Gao, D. Witten, and J. Bien (2023). Generalized data thinning using sufficient statistics. *arXiv* preprint arXiv:2303.12931.
- DiCiccio, C. J., T. J. DiCiccio, and J. P. Romano (2020). Exact tests via multiple data splitting. *Statistics & Probability Letters* 166, 108865.
- Dickhaus, T. (2014). Simultaneous statistical inference with applications in the life sciences. Springer.
- Duan, B., A. Ramdas, and L. Wasserman (2020). Familywise error rate control by interactive unmasking. In *International Conference on Machine Learning*, pp. 2720–2729. PMLR.
- Ellis, J. L., J. Pecanka, and J. J. Goeman (2020). Gaining power in multiple testing of interval hypotheses via conditionalization. *Biostatistics* 21(2), e65–e79.
- Farcomeni, A. and L. Finos (2013). Fdr control with pseudo-gatekeeping based on a possibly data driven order of the hypotheses. *Biometrics* 69(3), 606–613.
- Fithian, W., D. Sun, and J. Taylor (2014). Optimal inference after model selection. *arXiv preprint* arXiv:1410.2597.
- Fuentes, C., G. Casella, and M. T. Wells (2018). Confidence intervals for the means of the selected populations. *Electronic Journal of Statistics* 12(1), 58–79.
- Garcia-Angulo, A. C. and G. Claeskens (2022). Exact uniformly most powerful postselection confidence distributions. *Scandinavian Journal of Statistics*.

- Goeman, J. J., J. Hemerik, and A. Solari (2021). Only closed testing procedures are admissible for controlling false discovery proportions. *The Annals of Statistics* 49(2), 1218–1238.
- Goeman, J. J. and A. Solari (2010). The sequential rejection principle of familywise error control. *The Annals of Statistics*, 3782–3810.
- Goeman, J. J. and A. Solari (2011). Multiple testing for exploratory research. *Statistical Science* 26(4), 584–597.
- Heller, R., A. Meir, and N. Chatterjee (2019). Post-selection estimation and testing following aggregate association tests. *Journal of the Royal Statistical Society: Series B (Statistical Methodology)* 81(3), 547–573.
- Heller, R. and A. Solari (2023). Simultaneous directional inference. arXiv preprint arXiv:2301.01653.
- Hochberg, Y. (1988). A sharper Bonferroni procedure for multiple tests of significance. *Biometrika* 75(4), 800–802.
- Hommel, G. (1988). A stagewise rejective multiple test procedure based on a modified Bonferroni test. *Biometrika* 75(2), 383–386.
- Hyun, S., M. G'Sell, and R. J. Tibshirani (2018). Exact post-selection inference for the generalized lasso path. *Electronic Journal of Statistics* 12(1), 1053–1097.
- Hyun, S., K. Z. Lin, M. G'Sell, and R. J. Tibshirani (2021). Post-selection inference for changepoint detection algorithms with application to copy number variation data. *Biometrics* 77(3), 1037–1049.
- Jacobovic, R. (2022). Simple sufficient condition for inadmissibility of Moran's single-split test. *Electronic Journal of Statistics 16*(1), 3036–3059.
- Jewell, S., P. Fearnhead, and D. Witten (2022). Testing for a change in mean after changepoint detection. Journal of the Royal Statistical Society Series B: Statistical Methodology 84(4), 1082–1104.
- Kivaranovic, D. and H. Leeb (2020). A (tight) upper bound for the length of confidence intervals with conditional coverage. *arXiv preprint arXiv:2007.12448*.
- Kivaranovic, D. and H. Leeb (2021). On the length of post-model-selection confidence intervals conditional on polyhedral constraints. *Journal of the American Statistical Association* 116(534), 845–857.
- Kuchibhotla, A. K., J. E. Kolassa, and T. A. Kuffner (2021). Post-selection inference. *Annual Review of Statistics and Its Application 9*.
- Kuffner, T. A. and G. A. Young (2018). Principled statistical inference in data science. In *Statistical Data Science*, pp. 21–36. World Scientific.
- Lee, J. D., D. L. Sun, Y. Sun, and J. E. Taylor (2016). Exact post-selection inference, with application to the lasso. *The Annals of Statistics* 44(3), 907–927.
- Lee, J. D. and J. E. Taylor (2014). Exact post model selection inference for marginal screening. *Advances in neural information processing systems* 27.
- Lei, L. and W. Fithian (2018). Adapt: an interactive procedure for multiple testing with side information. *Journal of the Royal Statistical Society: Series B (Statistical Methodology) 80*(4), 649–679.
- Leiner, J., B. Duan, L. Wasserman, and A. Ramdas (2023). Data fission: splitting a single data point. *Journal of the American Statistical Association* (just-accepted), 1–22.

- Li, A. and R. F. Barber (2017). Accumulation tests for fdr control in ordered hypothesis testing. *Journal of the American Statistical Association* 112(518), 837–849.
- Liu, K., J. Markovic, and R. Tibshirani (2018). More powerful post-selection inference, with application to the lasso. *arXiv preprint arXiv:1801.09037*.
- Lynch, G., W. Guo, S. K. Sarkar, and H. Finner (2017). The control of the false discovery rate in fixed sequence multiple testing. *Electronic Journal of Statistics* 11(2), 4649–4673.
- Meinshausen, N., L. Meier, and P. Bühlmann (2009). P-values for high-dimensional regression. *Journal of the American Statistical Association* 104(488), 1671–1681.
- Moran, P. A. (1973). Dividing a sample into two parts a statistical dilemma. *Sankhyā: The Indian Journal of Statistics, Series A*, 329–333.
- Neufeld, A. C., L. L. Gao, and D. M. Witten (2022). Tree-values: selective inference for regression trees. *Journal of Machine Learning Research* 23(305), 1–43.
- Panigrahi, S. (2018). Carving model-free inference. arXiv preprint arXiv:1811.03142.
- Panigrahi, S., K. Fry, and J. Taylor (2022). Exact selective inference with randomization. *arXiv preprint* arXiv:2212.12940.
- Panigrahi, S. and J. Taylor (2022). Approximate selective inference via maximum likelihood. *Journal of the American Statistical Association*, 1–11.
- Panigrahi, S., J. Zhu, and C. Sabatti (2021). Selection-adjusted inference: an application to confidence intervals for cis-eQTL effect sizes. *Biostatistics* 22(1), 181–197.
- Perlman, M. D. and L. Wu (1999). The emperor's new tests. Statistical Science 14(4), 355-369.
- Rasines, D. G. and G. A. Young (2021). Splitting strategies for post-selection inference. *arXiv* preprint *arXiv*:2102.02159.
- Reid, S., J. Taylor, and R. Tibshirani (2017). Post-selection point and interval estimation of signal sizes in gaussian samples. *Canadian Journal of Statistics* 45(2), 128–148.
- Rinaldo, A., L. Wasserman, and M. G'Sell (2019). Bootstrapping and sample splitting for high-dimensional, assumption-lean inference. *The Annals of Statistics* 47(6), 3438–3469.
- Rubin, D., S. Dudoit, and M. Van der Laan (2006). A method to increase the power of multiple testing procedures through sample splitting. *Statistical Applications in Genetics and Molecular Biology* 5(1).
- Schultheiss, C., C. Renaux, and P. Bühlmann (2021). Multicarving for high-dimensional post-selection inference. *Electronic Journal of Statistics* 15(1), 1695–1742.
- Solari, A. and J. J. Goeman (2017). Minimally adaptive BH: A tiny but uniform improvement of the procedure of Benjamini and Hochberg. *Biometrical Journal* 59(4), 776–780.
- Stamey, T. A., J. N. Kabalin, J. E. McNeal, I. M. Johnstone, F. Freiha, E. A. Redwine, and N. Yang (1989). Prostate specific antigen in the diagnosis and treatment of adenocarcinoma of the prostate. II. Radical prostatectomy treated patients. *The Journal of urology 141*(5), 1076–1083.
- Taylor, J. and R. Tibshirani (2018). Post-selection inference for-penalized likelihood models. *Canadian Journal of Statistics* 46(1), 41–61.

- Taylor, J. and R. J. Tibshirani (2015). Statistical learning and selective inference. PNAS 1122, 7629–7634.
- Taylor, J. E. (2018). A selective survey of selective inference. In *Proceedings of the International Congress of Mathematicians: Rio de Janeiro 2018*, pp. 3019–3038. World Scientific.
- Tian, X. and J. Taylor (2017). Asymptotics of selective inference. *Scandinavian Journal of Statistics* 44(2), 480–499.
- Tian, X. and J. Taylor (2018). Selective inference with a randomized response. *The Annals of Statistics* 46(2), 679–710.
- Tibshirani, R. J., J. Taylor, R. Lockhart, and R. Tibshirani (2016). Exact post-selection inference for sequential regression procedures. *Journal of the American Statistical Association* 111(514), 600–620.
- Wasserman, L. and K. Roeder (2009). High dimensional variable selection. *Annals of statistics* 37(5A), 2178.
- Weinstein, A., W. Fithian, and Y. Benjamini (2013). Selection adjusted confidence intervals with more power to determine the sign. *Journal of the American Statistical Association* 108(501), 165–176.
- Weinstein, A. and A. Ramdas (2020). Online control of the false coverage rate and false sign rate. In *International Conference on Machine Learning*, pp. 10193–10202. PMLR.
- Wu, S. S., W. Wang, and M. C. Yang (2010). Interval estimation for drop-the-losers designs. *Biometrika* 97(2), 405–418.
- Yang, F., R. Foygel Barber, P. Jain, and J. Lafferty (2016). Selective inference for group-sparse linear models. *Advances in neural information processing systems* 29.
- Zhang, D., A. Khalili, and M. Asgharian (2022). Post-model-selection inference in linear regression models: An integrated review. *Statistics Surveys 16*, 86–136.
- Zhao, H. and X. Cui (2020). Constructing confidence intervals for selected parameters. *Biometrics* 76(4), 1098–1108.
- Zhao, Q., D. S. Small, and A. Ertefaie (2022). Selective inference for effect modification via the lasso. *Journal of the Royal Statistical Society Series B: Statistical Methodology* 84(2), 382–413.
- Zhao, Q., D. S. Small, and W. Su (2019). Multiple testing when many p-values are uniformly conservative, with application to testing qualitative interaction in educational interventions. *Journal of the American Statistical Association* 114(527), 1291–1304.
- Zhong, H. and R. L. Prentice (2008). Bias-reduced estimators and confidence intervals for odds ratios in genome-wide association studies. *Biostatistics* 9(4), 621–634.
- Zrnic, T. and W. Fithian (2022). Locally simultaneous inference. arXiv preprint arXiv:2212.09009.
- Zrnic, T. and M. I. Jordan (2023). Post-selection inference via algorithmic stability. *The Annals of Statistics* 51(4), 1666–1691.