MULTI-SCALE RAFT: COMBINING HIERARCHICAL CONCEPTS FOR LEARNING-BASED OPTICAL FLOW ESTIMATION

 $Azin Jahedi^1$ Lukas $Mehl^1$ Marc Rivinius² Andrés Bruhn¹

¹ Institute for Visualization and Interactive Systems, University of Stuttgart, Germany ² Institute of Information Security, University of Stuttgart, Germany

ABSTRACT

Many classical and learning-based optical flow methods rely on hierarchical concepts to improve both accuracy and robustness. However, one of the currently most successful approaches - RAFT - hardly exploits such concepts. In this work, we show that multi-scale ideas are still valuable. More precisely, using RAFT as a baseline, we propose a novel multi-scale neural network that combines several hierarchical concepts within a single estimation framework. These concepts include (i) a partially shared coarse-to-fine architecture, (ii) multi-scale features, (iii) a hierarchical cost volume and (iv) a multi-scale multi-iteration loss. Experiments on MPI Sintel and KITTI clearly demonstrate the benefits of our approach. They show not only substantial improvements compared to RAFT, but also state-of-the-art results - in particular in non-occluded regions. Code will be available at https://github.com/cv-stuttgart/MS_RAFT.

Index Terms— Optical flow, Neural networks, Coarseto-fine estimation, Multi-scale features, Multi-scale loss

1. INTRODUCTION

The estimation of the optical flow is one of the key problems in computer vision. To solve this task many approaches rely on matching characteristic image features by minimizing some local or global cost. In this context, hierarchical matching schemes have a long tradition, since they address both accuracy and robustness [1, 2, 3, 4, 5, 6]. By considering flow initializations from coarser scales, they not only enable the estimation of larger motion but also render the underlying minimization more robust w.r.t. local minima.

Meanwhile, hierarchical schemes also became popular in the context of neural networks. For instance, SpyNet [7] proposes to use a spatial pyramid network, where the downsampled input frames are warped by the current estimate and iterative updates proceed in a coarse-to-fine manner [4]. PWC-Net [8] improved this idea by warping image features instead of input frames and by a joint training of the individual scales using a multi-scale loss. Finally, IRR [9] suggests to share the estimation network across all scales, leading to a more compact architecture which can be trained more efficiently.

In contrast, RAFT [10] follows a completely different approach. It performs recurrent updates on a single scale with spatial size $\frac{1}{8} \times (h, w)$ finally interpolating the results. When performing the updates, however, it relies on a sampling-based hierarchical cost volume, i.e. a correlation pyramid with multiple lookup levels. While the correlation pyramid adds non-local cost information to the matching process, the sampling allows to overcome some problems of warping [11].

Given the orthogonal hierarchical concepts considered in PWC-Net / IRR and RAFT, it seems desirable to combine them within a single architecture. Moreover, in this context, it seems also desirable to integrate other hierarchical concepts, e.g. regarding the features and regarding the loss.

Contributions. Hence, in this work, we propose a multi-scale neural network that builds upon RAFT and combines several established hierarchical concepts within a single approach. In this context, our contributions are fourfold: (i) We embed the recurrent estimation in a coarse-to-fine architecture - using a shared sub-network - which enables us to build upon results from coarser scales. (ii) Besides, similar to feature pyramid networks (FPNs) [12], we propose to use U-Net-style features that allow to exploit multi-scale information also during matching. (iii) Moreover, when combining our coarse-to-fine architecture with our multi-scale features, we suggest to still use RAFT's correlation pyramid as third hierarchical concept on top, since it provides additional information in terms of non-local costs. (iv) Finally, we propose a multi-scale multiiteration loss that relies on a novel sample-wise robustification and hence allows for a more robust training. Experiments on Sintel [13] and KITTI [14] demonstrate that our multi-scale efforts pay off. They show clear improvements compared to RAFT and state-of-the-art results on both benchmarks - with a particularly high accuracy in non-occluded regions.

Related Work. To the best of our knowledge, there is only the report of Wan *et al.* [15] that seeks to extend RAFT to more than one scale. However, in their approach only two scales are investigated, features are limited to a bottom-up approach (cf. [12]) and the actual loss is not specified. Regarding the use of

The authors thank the Deutsche Forschungsgemeinschaft (DFG, German Research Foundation) – Project-ID 251654672 – TRR 161 (B04) for funding and the state of Baden-Württemberg for their support through bwHPC. Moreover, they thank the International Max Planck Research School for Intelligent Systems (IMPRS-IS) for supporting Azin Jahedi.

[©] IEEE 2022. Personal use of this material is permitted. Permission from IEEE must be obtained for all other uses, in any current or future media, including reprinting/republishing this material for advertising or promotional purposes, creating new collective works, for resale or redistribution to servers or lists, or reuse of any copyrighted component of this work in other works.

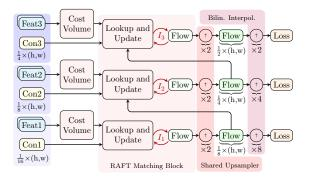


Fig. 1. Our coarse-to-fine architecture for 3 scales.

multi-scale features, the methods of Saxena *et al.* [16], Rishav *et al.* [17] and Long and Lang [18] have to be mentioned. While [16, 17] are also based on FPN ideas to integrate semantically important information from other scales, they rely on PWC-Net [8] and hence neither exploit recurrent updates nor a non-local lookup in the cost volume. On the other hand, while [18] is based on RAFT, it estimates the flow on a single scale thereby using a feature extractor that aims at preserving fine-scale details via residual downsampling.

2. APPROACH

Let us now discuss the details of our multi-scale method. In the following, we explain the coarse-to-fine architecture, the U-Net-style feature extractor, the integration of RAFT's correlation pyramid and our multi-scale multi-iteration loss.

Coarse-to-fine Architecture. Fig. 1 makes the coarse-to-fine architecture of our method explicit. Inputs at different scales are image features from both frames (cyan) and context features from the first frame (yellow); see next section. Starting from the coarsest scale, a cost volume is built from the image features and from it a correlation pyramid is constructed. Based on the current estimate - which is zero at the beginning - candidate correlations are selected from the correlation pyramid and processed together with the context features and the current flow estimate via a recurrent unit that computes the update; see RAFT [10] for details. After performing several updates, the flow is upsampled via a $\times 2$ learned convex mask - similar to the $\times 8$ convex upsampling in [10] - to the next finer scale, where it serves as initialization. This procedure is repeated until the flow is updated at the finest scale $\frac{1}{4} \times (h, w)$, i.e. twice the resolution of RAFT. Finally, the result is interpolated to the original resolution ($\times 2$ convex upsampling followed by $\times 2$ bilinear interpolation). Note that the matching block and the upsampling mask are shared among scales.

U-Net-style Features. The architecture of our feature extractor is illustrated in Fig. 2. Its left hand-side shows the encoder of RAFT that is extended such that residual units – one in our example with 3 scales – have been added to introduce features at coarser scales. Also, features at scale $\frac{1}{4} \times (h, w)$ are con-

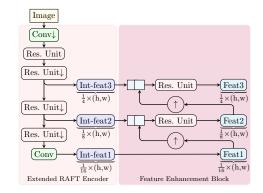


Fig. 2. Our U-net-style feature extractor for 3 scales.

sidered compared to RAFT. Unlike [8, 9, 15] we do not use the direct outputs of such an encoder, except for the coarsest scale. Instead, in the feature enhancement block – similar to [16] – we semantically enrich our features by gathering information from the previous coarser scale. To this end, we follow a U-Net-like strategy [19] and concatenate the upsampled features of the previous coarser scale (Feat k-1) and the better localized intermediate features of the current scale (Int-feat k). The resulting volume is further processed via a residual unit to aggregate relevant information. Note that the same architecture is used to compute the context features. However, while in case of image features, the number of output channels may vary per scale, in case of context features it must be identical – to allow the matching block in Fig. 1 to be shared.

Integration of the Correlation Pyramid. While our coarseto-fine architecture provides flow initializations from coarser scales, originally it does not consider non-local cost information during the actual matching at the current scale. Such information, however, may help to escape local minima when performing the recurrent updates. Thus, RAFT's correlation pyramid complements our coarse-to-fine strategy. When combining both concepts, we adjust the number of lookup levels of the correlation pyramid such that, at coarser scales, not too many looked-up candidates lie outside the image domain. This is required, since our method starts from a coarser scale than RAFT and moreover uses a shared update block.

Multi-scale Multi-iteration Loss. Since in each iteration of each scale, the current flow estimate plays a pivotal role in estimating the flow update, we consider a multi-scale multi-iteration loss combining ideas from [8] and [10]. Let N_{scales} be the number of resolution scales and $N_{\text{iters}}(s)$ the number of iterations at scale s. Then our overall loss is given by

$$\mathcal{L} = \sum_{s=1}^{N_{\text{scales}}} \sum_{i=1}^{N_{\text{iters}}(s)} \gamma_{s,i} \cdot L_{s,i} \tag{1}$$

where the loss at resolution scale s and iteration i reads

$$L_{s,i} = \frac{1}{N_{\rm spb}} \sum_{\rm m=1}^{N_{\rm spb}} \frac{1}{N_{\rm px}} \sum_{p=1}^{N_{\rm px}} ||\mathbf{f}_p^{s,i} - \mathbf{f}_p^{\rm gt}||_{\epsilon} .$$
(2)

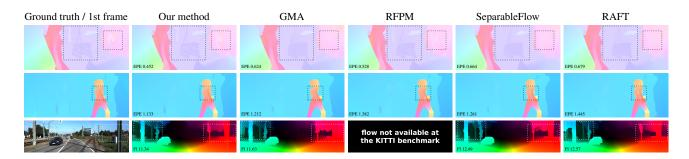


Fig. 3. Computed optical flow for the test set of Sintel Clean and Final (top, middle) and KITTI (bottom), best viewed as PDF.

Here, $\mathbf{f}_p^{s,i}$ denotes the flow estimate at scale s and iteration i upsampled to the original resolution and \mathbf{f}_p^{gt} denotes the ground truth flow – both at pixel p. Furthermore, $\|\cdot\|_{\epsilon} = \sqrt{\|\cdot\|_2^2 + \epsilon}$ stands for the regularised L_2 -norm with $\epsilon = 1\text{e}-5$, N_{spb} represents the number of samples per batch and N_{px} indicates the number of pixels in each sample.

Generalizing the original weighting scheme of of RAFT to multiple scales, we propose to compute the corresponding weights at scale s and iteration i as $\gamma_{s,i} = \gamma^{I_{\text{tot}}-I_{s,i}}$ where the total number of iterations across all scales is given by $I_{\text{tot}} = \sum_{s=1}^{N_{\text{scales}}} N_{\text{iters}}(s)$ and the current iteration number w.r.t. all scales can be computed as $I_{s,i} = \sum_{k=1}^{s-1} N_{\text{iters}}(k) + i$. By choosing $\gamma = 0.8$ this ensures not only exponentially increasing weights for later iterations but also for finer scales.

Similar to [8], we apply a different loss for fine-tuning. However, we do not further increase the pixel-wise robustness as in [8], but propose a novel sample-wise robust loss via (2)

$$L_{s,i}^{\text{fine}} = \frac{1}{N_{\text{spb}}} \sum_{m=1}^{N_{\text{spb}}} \left(\frac{1}{N_{\text{px}}} \sum_{p=1}^{N_{\text{px}}} \|\mathbf{f}_{p}^{s,i} - \mathbf{f}_{p}^{\text{gt}}\|_{\epsilon} + \epsilon' \right)^{q}$$
(3)

where q = 0.7 and $\epsilon' = 0.01$. While penalizing per-pixel deviations from the ground truth linearly already ensures pixelwise robustness by down-weighting outlier pixels [20], our modification additionally allows to down-weight the impact of an entire sample in the batch, if the sample contains too many outliers. In that sense it is similar to [8, 21] where difficult samples were explicitly excluded from training.

3. EXPERIMENTS

Training. We trained our method using two NVIDIA A100 GPUs. To this end, we followed a procedure similar to RAFT. First, we pre-trained the model on FlyingChairs [22] (Chairs) for 100K iterations with batch size of 10 and on FlyingThings3D [23] (Things) for 100K with a batch size of 6. Then we fine-tuned our model for 100K using a batch size of 6 in a mixed setting on MPI Sintel [13], KITTI 2015 [14], HD1K [24] and Things with the same proportions suggested by RAFT. We also used the same patch size, optimizer and learning rate schedule as RAFT with maximum step size of 0.0004 (Chairs), 0.0002 (Things) and 0.0002 (mixed). However, note that unlike RAFT and [18, 25, 26, 27, 28] we do not fine-tune additionally on individual datasets afterwards.

Our Setting. Our final model has about 13.5M parameters and consists of 3 scales each using a correlation pyramid with 2 lookup levels. The overhead compared to the 5.3M parameters of RAFT is due to our multi-scale U-Net-style feature extractor. For image features, the number of channels from coarsest to finest scale reads 256, 128 and 96, respectively. For context features, this number is 256 for all scales. Regarding training, we set the number of recurrent iterations from coarsest to finest scale to 4, 6 and 8 iterations, respectively. For evaluation, we used 10, 15 and 20 iterations for Sintel and 4, 8 and 24 iterations for KITTI. These numbers were found empirically by evaluating our pre-trained model on the respective training datasets. Moreover, similar to RAFT, we considered a warm start approach. The resulting inference time for Sintel and KITTI is about 0.3 seconds each.

Results. To compare our method to the literature, we evaluated it on the MPI Sintel and the KITTI 2015 benchmark. The results are listed in Tab. 1, where boldfaced and underlined entries indicate best and second-best results, respectively. As one can see, our method shows excellent generalization capabilities across both benchmarks. On the one hand, its consistently outperforms RAFT with accuracy gains up to 14.6%. On the other hand, with R1 on Sintel Clean, R2 on Sintel Final and R3 on KITTI, it is always among the top 3 methods. Moreover, it is particularly accurate in non-occluded regions: R1 on Sintel Clean and Final, R2 on KITTI. This observation is confirmed by the computed flow fields in Fig. 3 that show comparably more structural details. Finally, we also evaluated results without considering our sample-wise robust loss during fine-tuning. Not only the results for KITTI show that this loss plays a fundamental role in our mixed training that allows a good generalization without individual fine-tuning, but also applying it clearly improves the results for Sintel Final.

Ablations: We discuss different aspects of our architecture showing warm start results on Sintel (train) with models pretrained on Chairs and Things; see Tab. 2. The first ablation shows that simply considering single-scale RAFT on a finer resolution of $\frac{1}{4} \times (h, w)$ does not improve results, although we

		Sintel Clean (test)			Sintel Final (test)			KITTI (test)	
Method		All	Mat	Unmat	All	Mat	Unmat	Fl-all	Fl-noc
Flow1D [25]	ICCV'21	2.24	0.97	12.59	3.81	1.95	18.95	6.27	-
DICL-Flow+ [29]	NeurIPS'20	1.86	0.74	11.01	3.32	1.59	15.76	6.31	-
SCV [28]	CVPR'21	1.72	0.57	11.08	3.60	1.70	19.14	6.17	
RAFT [10]	ECCV'20	1.61	0.62	9.65	2.86	1.41	14.68	5.10	3.07
Separable Flow [26]	ICCV'21	1.50	0.57	9.08	2.67	1.28	14.01	4.64	2.78
RFPM [18]	WACV'22	1.41	0.49	8.88	2.90	1.33	15.69	<u>4.79</u>	-
GMA [27]	ICCV'21	<u>1.39</u>	0.58	7.96	2.47	<u>1.24</u>	12.50	4.93	2.90
MS-RAFT, w/o rob. (ours)		1.39	0.46	8.89	2.79	1.25	15.36	5.35	2.98
MS-RAFT (ours)		1.37	<u>0.48</u>	<u>8.67</u>	<u>2.67</u>	1.20	14.70	4.88	<u>2.80</u>
Improvement over RAFT		+14.6%	+23.1%	+10.1%	+6.6%	6 +14.6%	-0.1%	+4.3%	+8.8%

Table 1. Results on Sintel (test) and KITTI (test) using AEPE (Sintel) and Fl (KITTI). Mat = matched. Unmat = unmatched.

increased the number of lookup levels in the correlation pyramid accordingly from 4 to 5 – to have a comparable non-local lookup. The ablation also shows that increasing the number of recurrent iterations for single-scale RAFT from 12 to 18 – which is the overall number of iterations of our multi-scale method – hardly changes the results for both the original and the finer resolution. Evidently, without a proper initialization and without the use of multi-scale features it seems difficult to obtain improvements. For the single-scale variants we followed the same training and evaluation procedure as RAFT.

The remaining three ablations address aspects of our multi-scale method with finest scale $\frac{1}{4} \times (h, w)$. In our second ablation, we investigate the interplay between the number of coarse-to-fine scales and the number of lookup levels in the correlation pyramid. Thereby we chose the number of recurrent iterations during training such that the sum is always equal to 18 (2 scales: 8+10, 3 scales: 4+6+8, 4 scales: 3+3+5+7) and increased this number during evaluation according to RAFT. The results show that our 3 scale approach using 2 lookup levels is the best compromise between Sintel Clean and Sintel Final. In our third ablation, we analyze the impact of our U-Net-style features compared to standard features (intermediate features in Fig. 2 without enhancement). While our U-Net-style features show slightly worse results for Sintel Clean, they allow larger improvements for the more challenging final pass. Finally, we compare our multi-scale multi-iteration loss to the same loss only applied to the finest scale. From the results the clear advantage becomes explicit.

4. CONCLUSION

By combining different hierarchical concepts within a single architecture, we showed that multi-scale ideas are still valuable in optical flow estimation. While coarse-to-fine schemes enabled the use of finer scales by providing helpful initializations, correlation pyramids introduced non-local cost information at each scale. Moreover, semantically enhanced

Table 2. Ablation study. Warm start results on Sintel (train).

Due trained on Chains & Things	ained on Chairs & Things Sintel (train)						
Pre-trained on Chairs & Things		. ,					
	Clean	Final					
1. Single-Scale RAFT: Finest Scale / Recurrent Iterations							
$\frac{1}{8}$ ×(h,w), 12 iter (RAFT warm)	1.40	2.67					
$\frac{1}{8}$ ×(h,w), 18 iter	<u>1.45</u>	<u>2.70</u>					
$\frac{1}{4}$ × (h,w), 12 iter	1.58	3.10					
$\frac{1}{4}$ ×(h,w), 18 iter	1.52	3.08					
2. Multi-Scale RAFT: Resolution Scales / Look-Up Levels							
2 scales / 3 levels	1.16	3.07					
2 scales / 4 levels	1.14	2.64					
2 scales / 5 levels	1.11	2.66					
3 scales / 2 levels (ours)	<u>1.13</u>	2.60					
3 scales / 3 levels	1.15	2.66					
3 scales / 4 levels	1.14	2.70					
4 scales / 1 levels	1.19	2.53					
4 scales / 2 levels	1.16	2.67					
4 scales / 3 levels	1.22	2.67					
3. Multi-Scale Features: U-Net-style vs. Standard							
U-Net-style (ours)	1.13	2.60					
Standard	1.11	2.68					
4. Multi-Scale Loss: Single-Scale vs. Multi-Scale							
Multi-scale loss (ours)	1.13	2.60					
Single-scale loss	2.26	4.09					

multi-scale features allowed a more accurate and more robust matching. Finally, our sample-wise robust multi-scale multi-iteration loss provided good generalization capabilities without requiring individual fine-tuning. Experiments showed state-of-the-art results – especially in non-occluded regions.

5. REFERENCES

- [1] H. Moravec, "Visual mapping by a robot rover," in *IJCAI*, 1979, pp. 598–600.
- [2] P. Anandan, "A computational framework and an algorithm for the measurement of visual motion," *IJCV*, vol. 2, no. 3, pp. 283–310, 1989.
- [3] M. Black and P. Anandan, "Robust dynamic motion estimation over time," in *CVPR*, 1991, pp. 296–302.
- [4] T. Brox, A. Bruhn, N. Papenberg, and J. Weickert, "High accuracy optical flow estimation based on a theory for warping," in *ECCV*, 2004, pp. 25–36.
- [5] L. Xu, J. Jia, and Y. Matsushita, "Motion detail preserving optical flow estimation," *PAMI*, vol. 34, no. 9, pp. 1744–1757, 2011.
- [6] Y. Hu, R. Song, and Y. Li, "Efficient coarse-to-fine patchmatch for large displacement optical flow," in *CVPR*, 2016, pp. 5704–5712.
- [7] A. Ranjan and M. Black, "Optical flow estimation using a spatial pyramid network," in *CVPR*, 2017, pp. 4161– 4170.
- [8] D. Sun, X. Yang, M. Liu, and J. Kautz, "PWC-Net: CNNs for optical flow using pyramid, warping, and cost volume," in *CVPR*, 2018, pp. 8934–8943.
- [9] J. Hur and S. Roth, "Iterative residual refinement for joint optical flow and occlusion estimation," in *CVPR*, 2019, pp. 5747–5756.
- [10] Z. Teed and J. Deng, "RAFT: recurrent all-pairs field transforms for optical flow," in *ECCV*, 2020, pp. 402– 419.
- [11] M. Hofinger, S. Bulò, L. Porzi, A. Knapitsch, T. Pock, and P. Kontschieder, "Improving optical flow on a pyramid level," in *ECCV*, 2020, pp. 770–786.
- [12] T.-Y. Lin, P. Dollár, R. Girshick, K. He, B. Hariharan, and S. Belongi, "Feature pyramid networks for object detection," in *CVPR*, 2017, pp. 2117–2125.
- [13] D. Butler, J. Wulff, G. Stanley, and M. Black, "A naturalistic open source movie for optical flow evaluation," in *ECCV*, 2012, pp. 611–625.
- [14] M. Menze and A. Geiger, "Object scene flow for autonomous vehicles," in CVPR, 2015, pp. 3061–3070.
- [15] Z. Wan, Y. Mao, and Y. Dai, "PRAFlow_RVC: Pyramid recurrent all-pairs field transforms for optical flow estimation in robust vision challenge 2020," in *arXiv* preprint 2009.06360, 2020.

- [16] R. Saxena, R. Schuster, O. Wasenmüller, and D. Stricker, "PWOC-3D: Deep occlusion-aware end-toend scene flow estimation," in *IV*, 2019, pp. 324–331.
- [17] Rishav, R. Schuster, R. Battrawy, O. Wasenmüller, and D. Stricker, "ResFPN: Residual skip connections in multi-resolution feature pyramid networks for accurate dense pixel matching," in *ICPR*, 2021, pp. 180–187.
- [18] L. Long and J. Lang, "Detail preserving residual feature pyramid modules for optical flow," in WACV, 2022, pp. 2100–2108.
- [19] O. Ronneberger, P. Fischer, and T. Brox, "U-Net: Convolutional networks for biomedical image segmentation," in *MICCAI*, 2015, pp. 234–241.
- [20] P. Huber, Robust Statistics, John Wiley & Sons, 2004.
- [21] E. Ilg, N. Mayer, T. Saikia, M. Keuper, A. Dosovitskiy, and T. Brox, "FlowNet 2.0: Evolution of optical flow estimation with deep networks," in *CVPR*, 2017, pp. 1647–1655.
- [22] A. Dosovitskiy, P. Fischer, E. Ilg, P. Hausser, C. Hazirbas, V. Golkov, P. van der Smagt, D. Cremers, and T. Brox, "FlowNet: Learning optical flow with convolutional networks," in *ICCV*, 2015, pp. 2758–2766.
- [23] N. Mayer, E. Ilg, P. Hausser, P. Fischer, D. Cremers, A. Dosovitskiy, and T. Brox, "A large dataset to train convolutional networks for disparity, optical flow, and scene flow estimation," in *CVPR*, 2016, pp. 4040–4048.
- [24] D. Kondermann, R. Nair, K. Honauer, K. Krispin, J. Andrulis, and A. Brock et al. "The HCI benchmark suite: Stereo and flow ground truth with uncertainties for urban autonomous driving," in CVPR-W, 2016, pp. 19–28.
- [25] H. Xu, J. Yang, J. Cai, J. Zhang, and X. Tong, "Highresolution optical flow from 1D attention and correlation," in *ICCV*, 2021, pp. 10498–10507.
- [26] F. Zhang, O. Woodford, V. Prisacariu, and P. Torr, "Separable flow: Learning motion cost volumes for optical flow estimation," in *ICCV*, 2021, pp. 10807–10817.
- [27] S. Jiang, D. Campbell, Y. Lu, H. Li, and R. Hartley, "Learning to estimate hidden motions with global motion aggregation," in *ICCV*, 2021, pp. 9772–9781.
- [28] S. Jiang, Y. Lu, H. Li, and R. Hartley, "Learning optical flow from a few matches," in *CVPR*, 2021, pp. 16592– 16600.
- [29] J. Wang, Y. Zhong, Y. Dai, K. Zhang, P. Ji, and H. Li, "Displacement-invariant matching cost learning for accurate optical flow estimation," in *NeurIPS*, 2020, pp. 15220–15231.