A Deployable Online Optimization Framework for EV Smart Charging with Real-World Test Cases

Nathaniel Tucker[†] and Mahnoosh Alizadeh[†]

†Department of Electrical and Computer Engineering, University of California, Santa Barbara, California, 93106, USA

Abstract—We present a customizable online optimization framework for real-time EV smart charging to be readily implemented at real large-scale charging facilities. Notably, due to real-world constraints, we designed our framework around main requirements. First, the smart charging strategy is readily deployable and customizable for a wide-array of facilities, infrastructure, objectives, and constraints. Second, the online optimization framework can be easily modified to operate with or without user input for energy request amounts and/or departure time estimates which allows our framework to be implemented on standard chargers with 1-way communication or newer chargers with 2-way communication. Third, our online optimization framework outperforms other real-time strategies (including first-come-first-serve, least-laxity-first, earliest-deadline-first, etc.) in multiple real-world test cases with various objectives. We showcase our framework with two real-world test cases with charging session data sourced from SLAC and Google campuses in the Bay Area.

I. INTRODUCTION

In the U.S., if federal zero-emission vehicle sales targets are met, there could be more than 48 million electric vehicles (EVs) on the road in 2030 [1]. In order to provide charge to this growing EV population, it is estimated that over 1.2 million public EV chargers need to be installed at on-thego locations and at destinations where EVs are parked for long periods [1]. Furthermore, the estimated cost for hardware, planning, and installation of this future public charging infrastructure exceeds \$35 billion (U.S.D.) [1].

Due to the increasing numbers of EVs, large investment cost of EV charging infrastructure, and the need to charge EVs through cheaper and cleaner energy resources, it is evident that smart charging strategies are required to schedule the power delivery to EVs to maximize the benefits of both the EVs and the public charging infrastructure [2]-[4]. In response, there has been much academic work in the area of EV smart charging at public facilities in recent years [5]–[7]; however, most of the effective and implementable solutions require user input, are often facility/infrastructure specific, or ignore critical infrastructure details for modeling purposes. Additionally, the fact that some smart charging frameworks require user input, specifically energy request amounts and departure time estimates, severely constrains their deployment potential. First, most charging infrastructure installed today does not have 2-way communication and would require a third-party user interface (e.g., a touchscreen or smartphone application) to enable user input. Second, the accuracy of user input information is often quite poor. The authors of [8], [9] showed that user input data in their real-world smart charging

system has 18.6% and 26.9% mean absolute error percentages for departure time and energy request estimates, respectively.

Furthermore, while the research area of smart charging has been thoroughly explored in theory, there are only a few frameworks that are actually deployable in the real-world. This is often due to simplifications of the charging infrastructure, assumptions on data availability from the users (i.e., assuming energy request and/or departure times are known a priori), or the lack of real-world data to test and validate the performance of new smart charging strategies. As such, detailed and repeatable case studies for effective and deployable smart charging algorithms could be valuable to the community.

Specific Challenges: There are several key challenges to designing a deployable framework to schedule the charging profiles of numerous EVs. First and foremost, the algorithm must run in real-time without knowledge of the future EV arrivals. The algorithm must adapt its planned power schedules as more information is revealed (i.e., as more EVs arrive to the parking lot). Second, contrary to most smart charging algorithms presented in the literature, if the system is to run on the most common standard chargers under the J1772 standard, the algorithm must be able to function with limited information from each EV [10], [11]. Specifically, when an EV plugs in, the algorithm does not get access to the EV's State of Charge (SoC) nor does it know the EV's future departure time (most level 2 chargers do not sense EV SoC nor do they request user input for future departure times). As such, our smart charging algorithm must predict how much energy an EV may consume as well as the EV's future departure time. Such challenges have been acknowledged in past papers including [12]-[15]. Third, all of the EV charging schedules within a parking lot are coupled due to the local transformer capacity constraint [16]. As such, the algorithm cannot over-allocate power at any given time; therefore, the algorithm should make use of a model of the future EV arrivals to avoid over allocating power due to unexpected arrivals.

Contribution: In this paper, we present a deployable and customizable framework for real-time smart charging to be implemented at real large-scale charging facilities. Three of the main contributions of our framework are as follows:

- The smart charging strategy is readily deployable and customizable for a wide-array of facilities, infrastructure, objectives, and constraints.
- The online optimization framework can be easily modified to operate with or without user input for energy request amounts and/or departure time estimates which

- allows our framework to be implemented on standard chargers with 1-way communication or new chargers with 2-way communication.
- 3) The online optimization framework outperforms other real-time strategies (including first-come-first-serve, least-laxity-first, earliest-deadline-first, etc.) in multiple real-world test cases. We showcase our framework with charging session data obtained from collaboration with SLAC and Google campuses [17], [18] in the Bay Area even with poor accuracy on users' departure time predictions.

II. PROBLEM DESCRIPTION

In the following, we consider an EV charging facility running a real-time smart charging strategy. Specifically, we are examining a time horizon t = 1, ..., T where the facility manager wants to schedule the energy delivery to the EVs that utilize the chargers within the facility. We denote the variable $e_i(t)$ as a Tx1 vector for the amount of energy (in kWh) that is delivered at each time t to EV i. It is through this variable that the smart-charging algorithm can determine when to deliver energy and how much to deliver. Furthermore, throughout the time horizon, we index the EV arrivals as i = 1, ..., Iwith each EV having an arrival time t_i^a , departure time t_i^d , and energy demand/request amount d_i . We note that the departure time and energy request for each arrival i is unknown unless the facility has communication infrastructure in place to solicit this information from the users. Additionally, we note that any real-time smart charging algorithm must be able to function without knowledge of the arrival sequence a priori. That is, a real-time smart charging algorithm must operate as information is revealed through arrivals and departures within the system. The online optimization framework we present is able to function in real-time with or without the user information for departure times and energy requests, an aspect that is critical for deploying a smart-charging framework to existing charging infrastructure.

A. Objectives

Due to the fact that we are designing a framework that functions with or without user input (i.e., a framework agnostic to users' energy requests and departure times), we must design an appropriate objective function that is fair to all users, does well in controlling the costs incurred by the facility, and outputs desirable load profiles for the facility.

Accordingly, in this section, we discuss several objectives that the manager of a workplace charging facility might want to optimize. These include maximizing the utility of the EV owners, minimizing Time-Of-Use (TOU) electricity cost, minimizing demand charges, promoting load flattening and equal energy sharing, or utilizing behind-the-meter renewable generation. Likely, a facility manager would want to consider multiple objectives simultaneously with varying importance for each objective. As such, the main objective function of

our optimization framework is a summation of various utility functions multiplied by weights to signify their importance:

$$\max_{e} U(e) = \max_{e} \sum_{f=1}^{F} w_f u_f(e).$$
 (1)

Note that $f=1,\ldots,F$ are the various utility functions included in the global objective. Additionally, w_1,\ldots,w_F are the weights used to tune the global objective and determine the relative importance of each utility function. Now we will discuss several utility functions that could be included by a charging facility operator (some of the following utility functions were adopted from [19], [20] which present a similar real-time smart charging algorithm and case studies; however, they make the assumption that user input for energy request amounts and departure times is always available).

EV Owner Utility: The main purpose of many workplace charging facilities is to provide utility to the users of the system (e.g., employees or visitors that drive EVs). As such, one objective that is common to many smart charging systems is to maximize user utility based on how much energy their EV receives during their stay (this objective can be used if energy requests are unknown):

$$u_{OU}(e) = \sum_{i} \log(\sum_{t} e_i(t) + 1).$$
 (2)

In (2), we represent the utility of user i as a logarithmic function dependant on how much energy is delivered to user i's EV. The logarithmic utility term was chosen to model the diminishing returns effect in user utility for EVs receiving excessive amounts of energy (e.g., the first 20kWh charged is more valuable to the EV owner than the second 20kWh). We note that this objective does not depend on when the energy is delivered; therefore, if the facility operator wants to emphasize quickly charging the EVs, the following objective can be used.

Quick Charging: Here, the facility manager's goal is to deliver as much energy as possible to the EVs (and does not require departure time or energy request information):

$$u_{QC}(e) = \sum_{t} \frac{T - t + 1}{T} \sum_{i} e_i(t).$$
 (3)

In (3), the utility for energy delivered at time t is scaled by a term that decreases as time progresses. That is, energy delivered to EVs in the near future is more valuable than energy delivered later on, thus prioritizing quick charging.

Maximizing Profit (or Minimizing Cost): In addition to maximizing user utility, many charging facilities aim to maximize profit or minimize their operational costs. In the following, let q(t) be the price that a user has to pay the facility for 1 kWh of energy at time t and p(t) be the price of electricity from the time-of-use (TOU) rates from the local utility. Furthermore, let us denote z(t) as the energy used by other loads that are not the EVs from behind the same meter (e.g., other buildings,

lights, etc). As such, we can write the profit maximization function as follows:

$$u_{PM}(e) = \sum_{t} q(t) \sum_{i} e_{i}(t) - \sum_{t} p(t) \Big(\sum_{i} e_{i}(t) + z(t) \Big).$$
 (4)

If z(t) is unknown or unmeasured, it can be set to zero and only the revenue and cost of the EVs will be considered. Furthermore, setting $q(t)=0, \forall t$ allows for the manager to only consider cost minimization.

Minimizing Demand Charges: Alongside TOU energy costs, the facility manager needs to be conscious of the maximum demand each month. We denote the monthly demand charge as \hat{p} \$/KW that gets charged based on the peak load each month:

$$u_{DC}(e) = -\hat{p} \cdot \max_{t} \left(\sum_{i} e_i(t) + z(t) \right). \tag{5}$$

This can be a difficult objective to minimize in real-time; therefore, we use an estimate of the peak demand from the previous month, denoted as \hat{e}_{old} and charge the facility operator for any increase \hat{e}_{inc} to the peak load estimate. As such, we adopt the following strategy to include demand charges in our real-time optimization formulation:

$$u_{DC}(e) = -\hat{p} \cdot \hat{e}_{inc} \tag{6}$$

where

$$\hat{e}_{inc} = \max_{t} \left\{ \sum_{i} \left(e_i(t) + z(t) \right) - \hat{e}_{old}, 0 \right\}. \tag{7}$$

Load Flattening: Another desirable outcome for a facility manager implementing a smart charging algorithm is load flattening. This minimizes the variations in the load from the facility which can help the local utility and reduce the need for extra generation to account for sudden changes:

$$u_{LF}(e) = -\sum_{t} \left(\sum_{i} e_{i}(t) + z(t)\right)^{2}.$$
 (8)

Equal Sharing: Another useful objective is to promote equal sharing of the facility's resources among the plugged-in EVs. We write this utility function as follows:

$$u_{ES}(e) = -\sum_{t,i} e_i(t)^2.$$
 (9)

Additionally, the inclusion of this term in the global objective function ensures a unique optimal solution; specifically, if there are multiple energy delivery schedules that yield the same total utility, then the addition of the equal sharing objective will force the optimal solution to be the one that most evenly distributes energy among the plugged-in EVs.

Energy Demand: Lastly, in the offline optimal and online solutions, if users' energy demands are known either from historical data or user input, then the facility tries to deliver a certain amount of energy to each EV denoted as the energy demand d_i of EV i. In the offline case, the energy demand can be ensured with a constraint; however, in the online case, to ensure feasibility, sometimes it can be beneficial to include a

penalty function for not fulfilling the energy demand. We can denote such a penalty term as follows:

$$u_{ED}(e) = -\sum_{i} \left(\left| \sum_{t} e_i(t) - d_i \right| \right). \tag{10}$$

When the demand for all the EVs is met, then $\sum_t e_i(t) = d_i, \forall i$ and the penalty is 0.

B. Constraints

There are numerous constraints that limit how the smart charging algorithm can distribute energy to the users' EVs:

$$0 \le e_i(t) \le e_{max}, \qquad \forall t, i \tag{11a}$$

$$e_i(t) = 0,$$
 $\forall t \notin [t_i^a, t_i^d]$ (11b)

$$\sum_{t} e_i(t) \le d_i, \qquad \forall i$$
 (11c)

$$\sum_{i} e_i(t) \le e_{trans}, \qquad \forall t \tag{11d}$$

$$\hat{e}_{inc} \ge \sum_{i} e_i(t) - \hat{e}_{old}, \qquad \forall t$$
 (11e)

$$\hat{e}_{inc} \ge 0. \tag{11f}$$

The constraints are described as follows: (11a) constrains the minimum and maximum amount of energy that a charger can deliver to an EV in one time slot. Constraint (11b) ensures that an EV has to be plugged-in for it to receive energy. Constraint (11c) ensures that the optimization does not exceed the energy demand of each EV if the energy request amounts for the EVs are known. Constraint (11d) is a coupling constraint across all EVs that limits the total energy delivered at any time slot due to the infrastructure limits or the local transformer. Constraints (11e) and (11f) describe the calculation of the incremental increase to the maximum energy demand for demand charge calculation.

C. Offline Optimization

If the entire sequence of EV arrivals was known for a given time span (i.e., their arrival times, departure times, and energy demands), then one can formulate an offline optimization using the utility functions in (2)-(10) and constraints (11a)-(11f) to solve for the optimal smart charging strategy for a given time period:

$$\max_{e} U(e)$$
subject to: (11a) $-$ (11f)

However, this is not the case in real-world charging facilities. Instead, information is revealed to the facility manager in an online fashion, and charging decisions must be made without perfect knowledge of the future. As such, in the following section we discuss an online solution akin to model-predictive-control (MPC) that solves the smart charging scheduling problem in real-time. Additionally, it readily handles challenges that come from inaccurate departure time information.

D. Real-Time Smart Charging Algorithm (RTSC-A)

In this section, we discuss the online optimization framework to solve the smart charging problem in real-time without knowledge of the future arrivals. The approach is akin to model predictive control (MPC) and solves a convex optimization problem at each time step. Specifically, for each time step $t = 1, \dots, T$ the optimization solves for the energy output of each EVSE for the next T-t periods. Then, the facility enacts the control strategy for the next time slot, and recomputes the next set of actions at t = t + 1 (i.e., rolling horizon).

Departure time scenario generation: As discussed in the introduction, users' departure time estimates tend to be quite inaccurate or they are unavailable. As such, we generate npotential departure times that the user might leave at (either from historical data or user input, if available), thus allowing the Real-Time Smart Charging Algorithm (RTSC-A) to plan for multiple scenarios. Using these N candidate departure times, we create a scenario in our optimization problem for each potential departure time and solve the optimization across all scenarios. As time progresses, if a potential departure time is no longer feasible (i.e., the potential departure time is the current time step and the EV has not yet departed), then that scenario is removed from the optimization via dynamic scenario weights (let C_n be a weight coefficient for each scenario that is set to 0 if the scenario is no longer feasible). Furthermore let $x_{i,n}$ be the Tx1 binary vector that indicates when EV i is available to charge in scenario n.

Certainty equivalent control for future EV arrivals: We make use of our dataset to generate a model for an average day that consists of estimated arrival times, departure times, and energy requests for each day of the week. We then use these daily models in the real-time optimization to account for the unknown future EV arrivals. Specifically, at time t, let us assume that there are J EVs in the certainty equivalent daily model that are expected to arrive in the future. Let x_i be the Tx1 binary vector indicating when EV j is available to charge. The decision variables that determine how much energy is delivered at a given time t are Tx1 vectors labeled as e_1, \ldots, e_I for the actual EVs plugged in and e_{I+1}, \ldots, e_{I+J} for the future EV arrivals from the model:

$$\max_{e} \sum_{i=1}^{I} \sum_{n=1}^{N} \frac{1}{C_n} \left[U(e_i, x_{i,n}) \right] + \sum_{j=I+1}^{I+J} \left[U(e_j, x_j) \right]$$
(13a)

subject to:

$$0 \le e_k \le e_{max}, \qquad \forall k = 1, \dots, I + J \tag{13b}$$

$$e_i^T x_{i,n} \le d_i, \qquad \forall i = 1, \dots, I,$$
 (13c)

$$\forall n = 1, \dots, N,$$

$$e_j^T x_j \ge d_j^{min}, \qquad \forall j = I+1, \dots, I+J,$$
 (13d)

$$e_j^T x_j \ge d_j^{min}, \qquad \forall j = I + 1, \dots, I + J, \qquad (13d)$$

$$\sum_{k=1}^{I+J} e_k(t) \le e_{trans}, \qquad \forall t = 1, \dots, T, \qquad (13e)$$

$$\hat{e}_{inc} \ge \sum_{k=1}^{I+J} e_k(t) - \hat{e}_{old}, \quad \forall t = 1, \dots, T.$$
 (13f)

The first term of the objective function (13a) accounts for all I EVs currently plugged in and their N potential departure times each while the second term of the objective function accounts for all J EVs in the future model. Constraint (13b) ensures that the energy delivered is nonnegative and less than the EVSE max e_{max} . Constraint (13c) ensures that the energy demand of EV i is not exceeded (if energy demand is known), constraint (13d) ensures a minimum amount of energy is delivered to each EV in the future model, and constraint (13e) ensures that the sum of all energy delivered by the EVSEs at each time t does not exceed the transformer constraint e_{trans} . Constraint (13f) keeps track of any increase to the current month's peak load for the demand charge. We note that \hat{e}_{old} corresponds to the previous peak energy demand that has been observed during the month. The pseudocode for the daily algorithm can be viewed in Algorithm 1.

Algorithm 1 REAL-TIME SMART CHARGING

```
1: for each day do
      Update current parking lot state
 2:
 3:
      for each time interval t do
 4:
         if new departure from parking lot then
 5:
            Update parking lot state
 6:
         end if
         if new arrival to parking lot then
 7:
 8:
            Generate N potential departure times for new arrival
 9:
            Update Parking lot state
10:
         end if
         Formulate optimization for time t:
11:
12:
         for each EV i plugged in at time t do
            Add EV i to total objective function (13a)
13:
14:
            Add EV i to active constraints (13b)-(13f)
         end for
15:
         for each future EV j in daily model t_{model} > t do
16:
17:
            Add EV j to total objective function (13a)
            Add EV j to active constraints (13b)-(13f)
18:
19:
         end for
20:
         Solve optimization (13a)-(13f) for time t
21:
         Store planned energy schedule for each EV i
22:
         Set each EVSE's output power for the current time interval
23:
         Update peak load \hat{e}_{old} for demand charge calculation (if a
         new peak load is observed)
      end for
25: end for
```

III. TEST CASES

In the following section we compare the performance of our Real-Time Smart Charging Algorithm with various other scheduling strategies. These include the offline optimal (i.e., the optimal schedule solved offline with perfect knowledge of arrival times, departure times, and energy requests), uncontrolled (e.g., First-Come-First-Serve), Least-Laxity-First, and Earliest-Deadline-First. Furthermore, we vary the accuracy of the departure time information that is input to our Real-Time Smart Charging algorithm to showcase its ability to handle inaccurate departure time estimates and still yield good performance. Additionally, we vary the coupling constraint (infrastructure/transformer size) to showcase the performance

of our algorithm in a constrained setting. The first test case considers a facility manager that wants to maximize user utility and only slightly cares about TOU electricity costs (i.e., this would be the case of a large company campus who wants to provide free and effective charging for employees). The second test case considers a facility manager that wants to maximize profit while delivering adequate energy to each customer (i.e., this would be the case of a for-profit third-party parking structure equipped with chargers and wants to minimize TOU electricity costs and demand charges).

A. Test Case Specifics

We examine a two week period from June 17 - June 29 in 2019 at a Bay Area workplace from our Google EV dataset. The location has 57 level 2 EVSEs with 50-100 EVs arriving each weekday and is under PG&E's E-19 rate structure.

First, the EV charging session data was filtered by weekday and then filtered again by arrival time. Namely, each charging session was put into one of 12 possible groups corresponding to 2-hour windows for the arrival times (e.g., an EV charging session that started at 9:48am would be stored in the 8:00am-10:00am group). Once this was done, daily arrival time histograms were generated and the average stay duration and average energy consumption were calculated for each of the 12 groups. The average arrivals per weekday, the average arrivals per 2 hour window, the groups' average stay durations, and the groups' average energy consumption were then used to create the algorithm's future model each day and to generate potential departure times for each EV arrival. Last, we note that all of these simulations were done in Python with CVX and Mosek on a Laptop with an i7 processor and 16gb of RAM. Moreover, the optimization problem's complexity is not affected by the number of arriving EVs each day; rather, the problem size grows only as the number of chargers increases. Additionally, for implementation, (13a)-(13f) has to be solved every 15 minutes and for the 57 chargers in our case study, (13a)-(13f) was solved in less than a second. Thus, the algorithm is scalable and there is significant extra time for computation for a larger dataset (i.e., more chargers at the parking lot).

B. Test Case 1: User Utility Maximization with TOU Rates

In this section, we consider the case of a facility manager that wants to maximize user utility and only slightly cares about TOU electricity costs (i.e., this would be the case of a large company campus who wants to provide free and effective charging for employees). The following objective function was used in the Real-Time Smart Charging Algorithm and the offline optimization:

$$U_1(e) = 15u_{OU}(e) + u_{PM}(e) + 10^{-9} \Big(u_{LF}(e) + u_{ES}(e) \Big)$$
(14)

In this objective function, the smart charging strategy heavily favors the EV owner's utility with a small emphasis on TOU electricity cost. Load flattening and energy sharing are also included to promote a desirable energy distribution amongst EVs and a flat demand for the utility.

In this test case, we vary the coupling constraint from the local transformer capacity from 160KW to 100KW. We note that in the uncontrolled dataset, the peak load during the two week period was 160.5KW.

Additionally, we vary the accuracy of the departure time estimates that are input to our RTSC-A. This is due to the fact that users often cannot predict their departure times with perfect accuracy (if the system solicits user information) or due to the fact that historical data does not accurately forecast departure times. As such, for our RTSC-A, for each EV charging session, we consider 10 scenarios. Each of the 10 scenarios makes use of a departure time sampled from a normal distribution centered on the real departure time. We vary the standard deviation of the normal distribution to model EV owners' inaccurate departure time estimates. In the following plots, we denote MPC0 as our RTSC-A with perfect departure time estimates (standard deviation equal to 0) and we denote MPC5 as our RTSC-A with departure time estimates sampled from a normal distribution with standard deviation equal to 5 time steps (1hr 15min). MPC0, MPC5, MPC10, MPC20 make use of normal distributions with standard deviation equal to 0, 5, 10, and 20 time steps, respectively. Furthermore, we note that in the case of MPC20, the standard deviation in the departure time estimate is 20x15min = 5 hours, which is a very inaccurate estimate.

Figure 1 presents the total energy delivered to EVs for the various cases including Least-Laxity-First and Earliest-Deadline-First (both with perfect departure time knowledge). Figure 2 presents the cost per KWh from TOU rates for the uncontrolled, offline optimal, and 4 MPC test cases. *Test Case 1 Key Results:*

- As shown in Figure 1, all of the charging strategies were able to deliver 900KWh of energy per day with a 160KW coupling constraint. However, as the cou
 - a 160KW coupling constraint. However, as the coupling constraint becomes more restrictive (i.e., 140KW, 120KW, or 100KW), many of the charging strategies begin delivering less energy than the offline optimal.
- 2) Our RTSC Algorithm with inaccurate departure times consistently beats out EDF and LLF (which are given the exact departure times). This is likely due to the fact that the RTSC algorithm makes use of a future model for arrivals that have not yet shown up, while EDF and LLF are myopic strategies.
- 3) As shown in Figure 2, the RTSC algorithm purchases cheaper energy from TOU rates than the uncontrolled case. The uncontrolled case consistently purchases energy at over \$0.21 per KWh for all transformer capacities while the RTSC algorithm remains closer to the offline optimal cost per KWh, below \$0.195 per KWh.

C. Test Case 2: Profit Maximization with TOU Rates and Demand Charges

In this section, we consider a facility manager that wants to maximize profit while delivering adequate energy to each customer (i.e., this would be the case of a for-profit thirdparty parking structure equipped with chargers and wants to

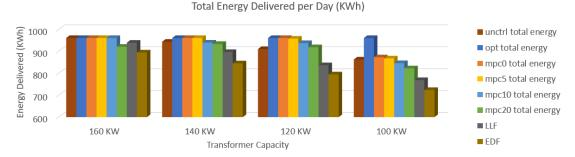


Fig. 1. Total energy delivered for the various cases including Least-Laxity-First and Earliest-Deadline-First (both with perfect departure time knowledge) with varying transformer capacities.



Fig. 2. Cost per KWh from TOU rates for the uncontrolled, offline optimal, and 4 MPC test cases $\,$

minimize TOU electricity costs and demand charges). The following objective function was used in the Real-Time Smart Charging Algorithm:

$$U_2(e) = (15)$$

$$10(u_{PM}(e) + u_{DC}(e)) + u_{OU}(e) + 10^{-9}(u_{LF}(e) + u_{ES}(e))$$

In this objective function, the smart charging strategy prioritizes profit maximization and cost minimization from both TOU rates and demand charges. Load flattening and energy sharing are also included to promote a desirable energy distribution amongst EVs and a flat demand for the utility.

As in the previous test case, we vary the accuracy of the departure time estimates that are input to our RTSC-A. We vary the standard deviation of the normal distribution to model EV owners' inaccurate departure time estimates. Furthermore, in this test case, we do not vary the transformer constraint, it is set to 160KW for all tests. Additionally, we assume energy is sold to the EV users at \$0.30 per kWh.

Figure 3 presents results for total revenue, total electricity cost (from both TOU rates and demand charges), electricity cost per KWh, demand charges, and total profit for the uncontrolled, offline optimal, RTSC-A with varying departure time accuracies, least-laxity-first, and earliest-deadline-first strategies. Figure 4 presents the daily load profile of the charging facility for various charging strategies. The top plot includes a comparison of LLF and EDF with the uncontrolled and optimal load. The bottom plot shows the real-time smart charging algorithm's daily load compared to the offline optimal and uncontrolled.

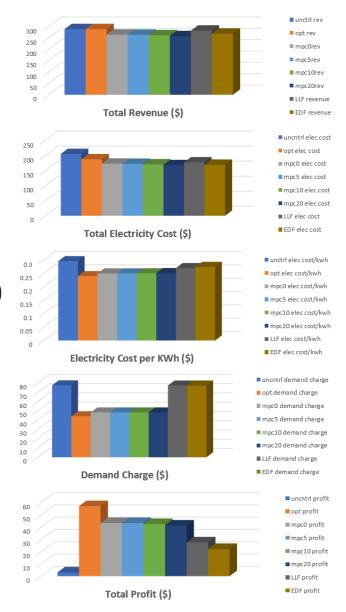


Fig. 3. Total revenue, total electricity cost (from both TOU rates and demand charges), electricity cost per KWh, demand charges, and total profit for the uncontrolled, offline optimal, RTSCA with varying departure time accuracies, least-laxity-first, and earliest-deadline-first strategies.

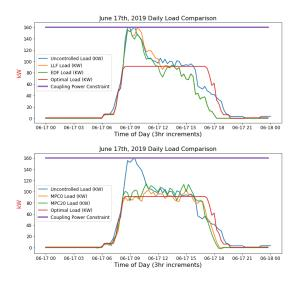


Fig. 4. Daily loads of the charging facility for various charging strategies.

Test Case 2 Key Results:

- As shown in Figure 3, total revenue, total electricity cost (from TOU rates and demand charges), and electricity cost per KWh, are similar across all the charging strategies, with the offline optimal performing the best and the RTSC-A with perfect departure time information performing the second best.
- However, in plot 4 of Figure 3, we see that the demand charges from the uncontrolled case, EDF, and LLF are significantly more than the offline optimal and RTSC-A.
- 3) Due to the offline solution's and RTSC-A's ability to optimize for demand charges, the daily net profit (plot 5 in Fig. 3) for these strategies significantly outperforms the uncontrolled case as well as EDF and LLF. Even the profit of RTSC-A with bad departure time estimates (RTSC-A with stddev=20) outperforms LLF and EDF with perfect departure time estimates.
- 4) RTSC-A's average daily profit is \sim \$40, LLF's average daily profit is \sim \$23, EDF's average daily profit is \sim \$19, the offline optimal average daily profit is \sim \$52, and the uncontrolled average daily profit is \sim \$3.
- 5) As shown in the top plot of Figure 4, EDF and LLF load profiles look similar to the uncontrolled profile and reach the coupling constraint of 160KW in the mid-morning. However, in the bottom plot of Figure 4, the RTSC algorithm is able to flatten the daily profile to mimic the offline optimal, which is a perfectly flat profile, thus significantly reducing demand charges.

IV. CONCLUSION

In this paper we presented a customizable online optimization framework for real-time EV smart charging to be readily implemented at real large-scale charging facilities. The smart charging strategy is readily deployable and customizable for a wide-array of facilities, infrastructure, objectives, and constraints. The online optimization framework can be

easily modified to operate with or without user input for energy requests and/or departure time estimates. Our online optimization framework outperforms other real-time strategies (including first-come-first-serve, least-laxity-first, earliest-deadline-first, etc.) in multiple real-world test cases using real charging session data from SLAC and Google campuses in the Bay Area even with poor accuracy on users' departure time predictions.

ACKNOWLEDGMENT: This work was funded by the California Energy Commission under grant EPC-17-020. SLAC National Accelerator Laboratory is operated for the US Department of Energy by Stanford University under Contract DE-AC02-76SF00515. Thank you to Rolf Schreiber from Google for providing data.

REFERENCES

- P. Kampshoff, A. Kumar, S. Peloquin, and S. Sahdev, "Building the Electric Vechicle Charging Infrastructure America Needs," Mckinsey and Company, https://www.mckinsey.com, April 18, 2022.
- [2] B. Ferguson, V. Nagaraj, E. C. Kara, and M. Alizadeh, "Optimal planning of workplace electric vehicle charging infrastructure with smart charging opportunities," in 2018 21st ITSC. IEEE, 2018.
- charging opportunities," in 2018 21st ITSC. IEEE, 2018.
 [3] B. Turan, N. Tucker, and M. Alizadeh, "Smart charging benefits in autonomous mobility on demand systems," in 2019 IEEE Intelligent Transportation Systems Conference (ITSC), 2019, pp. 461–466.
- [4] A. Moradipari, N. Tucker, and M. Alizadeh, "Mobility-aware electric vehicle fast charging load models with geographical price variations," *IEEE Transactions on Transportation Electrification*, 2021.
- [5] N. Tucker and M. Alizadeh, "An online admission control mechanism for electric vehicles at public parking infrastructures," *IEEE Transactions* on Smart Grid, vol. 11, no. 1, pp. 161–170, 2019.
- [6] N. Tucker, B. Turan, and M. Alizadeh, "Online charge scheduling for electric vehicles in autonomous mobility on demand fleets," in 2019 IEEE Intelligent Transportation Systems Conference (ITSC), 2019.
- [7] N. Tucker and M. Alizadeh, "Online pricing mechanisms for electric vehicle management at workplace charging facilities," in 2018 56th Annual Allerton Conference, 2018, pp. 351–358.
- [8] Z. J. Lee, T. Li, and S. H. Low, "Acn-data: Analysis and applications of an open ev charging dataset," in *Proceedings of the Tenth ACM International Conference on Future Energy Systems*, 2019, pp. 139–149.
- [9] Z. J. Lee, S. Sharma, and S. H. Low, "Research tools for smart electric vehicle charging: An introduction to the adaptive charging network research portal," *IEEE Electrification Magazine*, 2021.
- [10] P.-Y. Kong and G. K. Karagiannidis, "Charging schemes for plug-in hybrid electric vehicles in smart grid: A survey," *IEEE Access*, 2016.
- [11] J. C. Mukherjee and A. Gupta, "A review of charge scheduling of electric vehicles in smart grid," *IEEE Systems Journal*, vol. 9, no. 4, 2015.
- [12] L. Richard and M. Petit, "Fast charging station with battery storage system for ev: Optimal integration into the grid," in 2018 IEEE Power Energy Society General Meeting (PESGM), 2018, pp. 1–5.
- [13] S. Wang, S. Bi, and Y.-J. A. Zhang, "A reinforcement learning approach for ev charging station dynamic pricing and scheduling control," in 2018 IEEE Power Energy Society General Meeting (PESGM), 2018, pp. 1–5.
- [14] B. Khaki, Y.-W. Chung, C. Chu, and R. Gadh, "Nonparametric user behavior prediction for distributed ev charging scheduling," in 2018 IEEE Power Energy Society General Meeting (PESGM), 2018, pp. 1–5.
- [15] Y. Xiong, B. Wang, C.-C. Chu, and R. Gadh, "Electric vehicle driver clustering using statistical model and machine learning," in 2018 IEEE Power Energy Society General Meeting (PESGM), 2018, pp. 1–5.
- [16] S. Powell, E. C. Kara, R. Sevlian, G. V. Cezar, S. Kiliccote, and R. Rajagopal, "Controlled workplace charging of electric vehicles: The impact of rate schedules on transformer aging," *Applied Energy*, 2020.
- [17] N. Tucker, G. Cezar, and M. Alizadeh, "Real-time electric vehicle smart charging at workplaces: A real-world case study," arXiv preprint arXiv:2203.06847, 2022.
- [18] A. Moradipari, N. Tucker, T. Zhang, G. Cezar, and M. Alizadeh, "Mobility-aware smart charging of electric bus fleets," in 2020 IEEE Power and Energy Society General Meeting (PESGM), 2020, pp. 1–5.
- [19] Z. J. Lee, S. Sharma, D. Johansson, and S. H. Low, "Acn-sim: An open-source simulator for data-driven electric vehicle charging research," *IEEE Transactions on Smart Grid*, vol. 12, no. 6, pp. 5113–5123, 2021.
- [20] Z. J. Lee, G. Lee, T. Lee, C. Jin, R. Lee, Z. Low, D. Chang, C. Ortega, and S. H. Low, "Adaptive charging networks: A framework for smart electric vehicle charging," *IEEE Transactions on Smart Grid*, 2021.