ELECTRA is a Zero-Shot Learner, Too

Shiwen Ni and Hung-Yu Kao*

Department of Computer Science and Information Engineering National Cheng Kung University

P78083033@gs.ncku.edu.tw, hykao@mail.ncku.edu.tw

Abstract

Recently, for few-shot or even zero-shot learning, the new paradigm "pre-train, prompt, and predict" has achieved remarkable achievements compared with the "pre-train, fine-tune" paradigm. After the success of prompt-based GPT-3, a series of masked language model (MLM)-based (e.g., BERT, RoBERTa) prompt learning methods became popular and widely used. However, another efficient pre-trained discriminative model, ELECTRA, has probably been neglected. In this paper, we attempt to accomplish several NLP tasks in the zero-shot scenario using a novel our proposed replaced token detection (RTD)-based prompt learning method. Experimental results show that ELECTRA model based on RTDprompt learning achieves surprisingly stateof-the-art zero-shot performance. Numerically, compared to MLM-RoBERTalarge and MLM-BERT_{large}, our RTD-ELECTRA_{large} has an average of about 8.4% and 13.7% improvement on all 15 tasks. Especially on the SST-2 task, our RTD-ELECTRAlarge achieves an astonishing 90.1% accuracy without any training data. Overall, compared to the pre-trained masked language models, the pretrained replaced token detection model performs better in zero-shot learning. The source code is available at: https://github.com/ nishiwen1214/RTD-ELECTRA¹.

1 Introduction

Not long ago, the large-scale pre-trained GPT-3 (Floridi and Chiriatti, 2020; Brown et al., 2020) model made waves in the NLP community by showing amazing few-shot or even zero-shot learning performance in a series of language understanding tasks. People only need to give natural language prompts and a few task demonstrations, then GPT-3 can make accurate predictions without updat-



Figure 1: Average scores of various prompt-based zeroshot learning methods.

ing any weights of its underlying language model. However, it is worth noting that GPT-3 has 175B parameters. It needs a huge and powerful language model to work properly, making it unusable in many real-world scenarios.

Since then, some studies have made small language models such as BERT (Schick and Schütze, 2021b; Sun et al., 2021), ALBERT (Schick and Schütze, 2021b), and RoBERTa (Gao et al., 2021) as few-shot and zero-shot learners by prompt-based learning, and achieved performance comparable to GPT-3 on a series of tasks. However, another efficient and powerful pre-trained language model, ELECTRA (Clark et al., 2020), has been forgotten by people. As an alternative to masked language modeling (MLM), replaced token detection (RTD) was proposed in ELECTRA, a pre-training task in which the model learns to distinguish real input tokens from plausible but synthetically generated replacements. A vital advantage of the discriminative task is that the model learns from all input tokens instead of just the 15% masked-out subset, making it more computationally efficient. Therefore, based on the excellent performance of RTD pre-training, we believe that the potential of ELECTRA can be further explored. In this paper, we associate RTD pre-training task with various downstream

¹Timeline of our work: start in early November 2021, complete the first draft at the end of February, and submit the first draft to ACL ARR in March.

tasks by prompt-based learning, making ELEC-TRA a zero-shot learner. As shown in Figure 1, our prompt-based RTD-ELECTRA is much stronger than other prompt-based methods on base-sized and large-sized language models, which shows the tremendous potential of the ELECTRA model for zero-shot learning. The main contributions of this paper are summarized as follows:

- To the best of our knowledge, we are the first to use ELECTRA as a zero-shot learner. Specifically, we propose an RTDbased prompt learning method applied to ELECTRA, making ELECTRA an excellent zero-shot and few-shot learner.
- Experimental results show that our RTD-ELECTRA model achieves surprisingly stateof-the-art zero-shot performance on several public NLP datasets, which reveals that the potential of ELECTRA for zero-shot learning has been overlooked.
- We further evaluate the few-shot learning ability of prompt-based RTD-ELECTRA, and the experimental results show that the few-shot learning ability of ELECTRA is also significantly higher than other popular masked language models (e.g., BERT, RoBERTa).

2 Related work

2.1 Pre-trained Language Models

With the advent of pre-trained language models, the field of NLP has ushered in rapid development and progress. Devlin et al. (2019) first proposes the masked language model, BERT, and created the pre-train & fine-tuning paradigm. The GPT proposed by (Radford et al., 2019) is a left-to-right one-way language model based on Transformers, which uses a massive amount of corpus for pretraining. Liu et al. (2019) proposes modifications to the BERT pre-training procedure (e.g., the NSP pretraining task is removed) to improve end-task performance, called RoBERTa. ALBERT (Lan et al., 2020) uses a parameter sharing method to reduce the memory consumption of the original BERT model and replaces the next sentence prediction (NSP) task of the original BERT model with a new sentence-order prediction (SOP) task to improve the performance further. Subsequently, Yang et al. (2019) proposes a Transformer-XL-based autoregressive pre-training model, XLNet, which learns bidirectional context via maximizing the expected

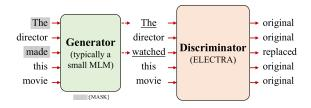


Figure 2: An overview of **replaced token detection** (RTD) pre-training task (Clark et al., 2020).

likelihood of all permutations of the factorization order and overcomes the limitations of BERT due to its autoregressive formulation. Clark et al. (2020) proposes a novel replaced token detection (RTD) pre-training task to improve the pre-training efficiency. After pre-training, the discriminator is used for downstream tasks.

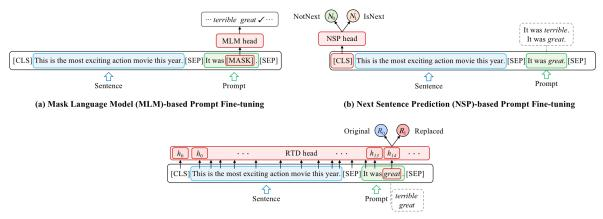
2.2 Prompt-based Learning

Initially, a series of GPT-based studies (Radford et al., 2019; Brown et al., 2020) ushered in the era of language model prompting. The success of GPT-3 has led to the discovery that language models can be excellent zero-shot and few-shot learners with simple prompts (Liu et al., 2021a). Schick and Schütze (2021b) performs prompt learning based on the MLM pre-training task and achieves surprising accuracy on a few samples. Sun et al. (2021) used a sentence-level pre-training task (NSP) for prompt learning to achieve promising results on zero-shot. Gao et al. (2021) proposes a simple and effective method for fine-tuning language models on few-shot, which automatically generates prompts and searches for the best prompts. Liu et al. (2021b) employs trainable continuous prompt embeddings and improves both GPT and BERT well. Since then, many pieces of research (Jiang et al., 2020; Schick and Schütze, 2021a; He et al., 2021) on prompt learning are based on MLM pretraining tasks, and there is no work on prompt learning based on RTD pre-training tasks. This work mainly focuses on what ELECTRA can achieve based on prompt learning without training data.

3 ELECTRA for Zero-Shot Learning

This section will introduce how ELECTRA performs zero-shot learning based on prompts².

²Three concurrent works explore similar ideas to prompt ELECTRA for few-shot learning (Xia et al., 2022; Yao et al., 2022; Li et al., 2022). Yao et al. (2022) and Li et al. (2022) concatenate all the label words and input together for a forward pass, while we and Xia et al. (2022) forward the input with different label words, respectively.



(c) Replaced Token Detection (RTD)-based Prompt Fine-tuning

Figure 3: An illustration of (a) masked language model (MLM)-based prompt fine-tuning, (b) next sentence prediction (NSP)-based prompt fine-tuning, and (c) replaced token detection (RTD)-based prompt fine-tuning (our).

3.1 Replaced Token Detection Pre-training

We start by explaining the replaced token detection pre-training task. The overview of replaced token detection is shown in Figure 2. This method trains two neural networks, a **generator** G and a **discriminator** D. Both G and D are mainly composed of a transformer-based encoder. The encoder maps the sequence on the input token $\boldsymbol{x} = [x_1, ..., x_n]$ to the context vector representation sequence $\boldsymbol{h}(x) = [h_1, ..., h_n]$. For a given position t, (the example in Figure 2 only has the position of $x_t = [mask]$, e.g., "The", "made"), the generator outputs the probability of using the softmax layer to generate a specific token x_t :

$$p_G(x_t | \boldsymbol{x}) = \frac{exp(\boldsymbol{e}(x_t)^T \boldsymbol{h}_G(\boldsymbol{x})_t)}{\sum_{x'} exp(\boldsymbol{e}(x')^T \boldsymbol{h}_G(\boldsymbol{x})_t)} \qquad (1)$$

where e denotes token embeddings. For a given position t, the discriminator predicts whether the token x_t is "replaced", i.e., that it comes from the real data rather than the generator distribution, with a sigmoid output layer:

$$D(\boldsymbol{x},t) = \text{sigmoid}(\boldsymbol{w}^T \boldsymbol{h}_D(x)_t)$$
 (2)

More specifically, the generator is trained based on the MLM task. For a given input $\boldsymbol{x} = [x_1, x_2, ..., x_n]$, a set of random positions (integers between 1 and n) is first generated to mask $m = [m_1, ..., m_k]$ (k = 15% * n). The tokens in the selected location are replaced with [MASK] tokens, and the formula is as follows:

$$x^{masked} = \text{REPLACE}(\boldsymbol{x}, m, [\text{MASK}])$$

s.t. $m_i \sim unif\{1, n\}$ for i = 1 to k. (3)

The generator learns to predict the original word of the masked token, and then generates a new word to replace the [MASK], the formula is as follows:

$$x^{corrupt} = \text{REPLACE}(\boldsymbol{x}, m, x^G),$$

s.t. $x_i^G \sim P_G\{x_i | x^{masked}\} \text{ for } i \in m$ (4)

It's worth noting that if the generator happens to generate the correct token, the token is considered "original" and not "replaced". For example, in Figure 2, the words "The" to "[MASK]" and then to "The", the final discriminator output is "original". The discriminator is trained to distinguish tokens in the data from tokens that have been replaced by generator samples. During optimization, the loss functions of generator G and a discriminator D are:

$$\mathcal{L}_{MLM}(\boldsymbol{x}, \theta_G) = \mathbb{E}(\sum_{i \in m} -log P_G(x_i | \boldsymbol{x}^{masked}))$$
(5)

$$\mathcal{L}_{Disc}(\boldsymbol{x}, \theta_D) = \mathbb{E}(\sum_{t=1}^n -\mathbb{1}(x_t^{corrupt} = x_t) \\ log D(x^{corrupt}, t) - \mathbb{1}(x_t^{corrupt} \neq x_t log(1 - D(\boldsymbol{x}^{corrupt}, t)))$$
(6)

The final optimization goal is:

$$\min_{\theta_G, \theta_D} \sum_{\boldsymbol{x} \in \mathcal{X}} \mathcal{L}_{MLM}(\boldsymbol{x}, \theta_G) + \mathcal{L}_{Disc}(\boldsymbol{x}, \theta_D) \quad (7)$$

Generator G is trained with maximum likelihood instead of adversarial training to fool the discriminator. After pre-training, we choose the discriminator (ELECTRA) for various downstream tasks.

Task	Template (Prompt)	Label words
SST-2	<cls> [Input] <sep> This movie is [label]!! <sep></sep></sep></cls>	great; terrible
SST-5	<cls> This movie is [label]. <sep> [Input] <sep></sep></sep></cls>	perfect; good; okay;
		bad; terrible
MR	<cls><u>It was [label]!</u> <sep> [Input] <sep></sep></sep></cls>	great; terrible
CR	<cls> [Input] <sep> I really [label] this product. <sep></sep></sep></cls>	love; hate
MPQA	<cls> [Input] <sep> [label] good, <sep></sep></sep></cls>	really; not
Subj	<cls> [label] speaking. <sep> [Input] <sep></sep></sep></cls>	Subjectively; Objectively
TREC	<cls> The answer is about a [label], <sep> [Question] <sep></sep></sep></cls>	definition; entity; meaning;
	(CES> The answer is about a [tabel], <set> [Question] <set></set></set>	person; place; number
CoLA	<cls> The grammar of the following sentence is [label], <sep> [Input] <sep></sep></sep></cls>	correct; wrong
MNLI	<cls> [premise] <sep> ? [label], [hypothesis] <sep></sep></sep></cls>	Yes; Maybe; No
SNLI	<cls> [premise] <sep> ? [label], [hypothesis] <sep></sep></sep></cls>	Yes; Maybe; No
QNLI	<cls> [premise] <sep> ? [label]! [hypothesis] <sep></sep></sep></cls>	Yes; No
RTE	<cls> [premise] <sep> ? [label]! [hypothesis] <sep></sep></sep></cls>	Yes; No
MRPC	<cls> [Question1] <sep> ? [label], [Question2] <sep></sep></sep></cls>	Yes; No
QQP	<cls> [Question1] <sep> ? [label], [Question2] <sep></sep></sep></cls>	Yes; No
STS-B	<cls> [Sentence1] <sep> ? NO!! [Sentence2] <sep></sep></sep></cls>	Regression Task ($0 \sim 5$)

Table 1: Templates and label words that we used in experiments. The <u>underlined</u> text is the task-specific prompt.

3.2 **RTD-based Prompt and Predict**

Our RTD-based Prompt learning need to build appropriate templates (prompts) for various tasks like other prompt-based learning methods. Since zeroshot learning does not rely on the training data of any downstream tasks, the constructed template must match the downstream task to the original pre-training task as much as possible. Different templates (prompts) and prediction strategies are required for various pre-training tasks. Figure 3 shows the prompt based on three different pretraining tasks. The downstream tasks can also be transformed into the RTD binary classification task (original/replaced) through a specially designed template (prompt). For example, for the movie review binary classification task in Figure 3, the input sentence is "This is the most exciting movie of the year," the prompt is "It was [label word]," and the label words are "great" and "terri*ble*" respectively. If the model predicts the token "great" to be original, then the input is positive, otherwise the model predicts "terrible" to be original, then the input is negative. Next, we explain how to formulate and accomplish various downstream tasks based on prompt learning.

Classification Task. Classification tasks usually require classifying sentences or sentence pairs into different classes. This means that each class expresses a different meaning. We define a text classification dataset as $D = \{(x_n, y_n)\}_{n=1}^N$, where x is the *nth* sample (a total of N samples). The y_n is

the label of x_n , and $y_n \in \mathcal{Y}^{N \times M}$, M is the number of classes. Each y_n can be mapped to $y^{(m)}$, and $y^{(m)}$ can be mapped to the label word $\mathcal{LW}^{(m)}$, and then $\mathcal{LW}^{(m)}$ and other prompt words together form the template $t^{(m)} \in \mathcal{T}^m$. The input to the model can be expressed as:

$$x_{input} = [\text{CLS}]\boldsymbol{t}^{(m)}[\text{SEP}]x_n[\text{EOS}] \qquad (8)$$

The probability that the model predicts the sample x_n to be the label $y^{(m)}$ is:

$$P(y^{(m)}|x_n) = \frac{(1 - P(\mathcal{LW}^{(m)} = \operatorname{Rep}[[t^{(m)}, x_n]))}{\sum_{m=1}^{M} (1 - P(\mathcal{LW}^{(m)} = \operatorname{Rep}[[t^{(m)}, x_n]))}$$
(9)

where M is the number of categories, Rep is the abbreviation for Replaced, and then the predicted label \hat{y} for sample x_n is:

$$\hat{y} = \max(P(y^{(1)}|x_n), P(y^{(2)}|x_n), ..., P(y^{(M)}|x_n))$$
(10)

Regression Task. The most significant difference between regression tasks and classification tasks is that the label y is in a bounded interval $[V_1, V_2]$. Because labels are continuous values, we cannot map to various label words. In fact, we only need a label word \mathcal{LW} , and the model will predict the probability that the label word is replaced. \mathcal{LW} and other prompt words together form the template t. We just need to map the probability distribution [0, 1] to the label space $[V_1, V_2]$. The input to the model can be expressed as:

$$x_{input} = [\text{CLS}]\boldsymbol{t}[\text{SEP}]x_n[\text{EOS}]$$
 (11)

	Single-sentence tasks								
Methods	SST-2	SST-5	MR	CR	MPQA	Subj	TREC	CoLA	AVG.
	(acc.)	(acc.)	(acc.)	(acc.)	(acc.)	(acc.)	(acc.)	(matt.)	
Majority class	50.9	23.1	50.0	50.0	50.0	50.0	18.8	0.0	36.60
Prompt-based zero-shot learning (Base-sized models)									
MLM-BERT	66.1	22.6	61.7	67.0	57.6	50.0	52.0	-5.6	46.43
NSP-BERT	73.6	26.7	71.9	79.2	74.9	64.5	50.0	-9.2	53.95
MLM-RoBERTa	77.8	30.3	77.7	79.8	70.1	53.6	27.4	-3.61	51.64
RTD-ELECTRA	81.0	29.8	85.2	79.0	61.7	61.2	57.0	-5.14	56.22
		Prompt-based	d zero-sho	t learning	(Large-sized	l models)			
MLM-BERT	60.1	22.8	54.3	64.4	57.9	50.4	51.6	2.3	45.48
NSP-BERT	74.9	24.7	76.2	76.8	75.4	49.3	48.6	-5.6	52.54
MLM-RoBERTa	83.6	35.0	80.8	79.5	67.6	51.4	32.0	2.0	53.99
RTD-ELECTRA	90.1	34.9	84.5	79. 7	68.2	69.8	62.2	10.2	62.45
	Sentence-pair tasks								
Methods	MNLI	MNLI	SNLI	QNLI	RTE	MRPC	QQP	STS-B	AVG.
	(m-acc.)	(mm-acc.)	(acc.)	(acc.)	(acc.)	(F1)	(F1)	(Pear.)	
Majority class	32.7	33.0	33.8	49.5	52.7	81.2	0.0	-	35.36
Prompt-based zero-shot learning (Base-sized models)									
MLM-BERT	42.8	44.5	49.2	49.8	49.8	60.9	28.1	-10.6	39.31
NSP-BERT	31.2	31.9	35.4	45.9	46.9	26.3	44.9	18.7	35.15
MLM-RoBERTa	48.1	49.1	48.8	50.5	53.4	53.0	51.6	14.5	46.12
RTD-ELECTRA	52.6	51.8	55.5	50.1	55.2	75.7	54.3	-6.7	48.56
Prompt-based zero-shot learning (Large-sized models)									
MLM-BERT	46.6	47.9	49.2	49.9	53.1	59.5	37.2	0.6	43.00
NSP-BERT	37.4	38.2	42.7	42.5	52.7	24.4	23.3	17.0	37.26
MLM-RoBERTa	50.8	51.7	49.5	50.8	51.3	61.9	49.7	-3.2	45.31
RTD-ELECTRA	56.1	55.9	56.8	57.1	64.3	70.0	51.5	14.6	53.29

Table 2: Zero-shot experiment results. The results of NSP-BERT (Sun et al., 2021) and MLM-RoBERTa (Gao et al., 2021) are run with official code and default parameters (for sentence pair tasks, since the original NSP-BERT uses dev set, for fairness, we use the same prompt as RTD-ELECTRA to perform zero-shot experiments).

The model finally predicts that the value of \hat{y} is:

$$\hat{y} = |V_2 - V_1| * P(\mathcal{LW} = \operatorname{Rep}[[t, x_n])) + V_1$$
 (12)

4 Experiments

4.1 Datasets

In this paper, we select 15 popular NLP datasets to evaluate our proposed method. For SNLI (Bowman et al., 2015) and datasets from GLUE (Wang et al., 2019), including SST-2 (Socher et al., 2013), CoLA (Warstadt et al., 2019), MNLI (Williams et al., 2018), QNLI (Rajpurkar et al., 2016), RTE (Dagan et al., 2005; Bar Haim et al., 2006; Giampiccolo et al., 2007; Bentivogli et al., 2009), MRPC (Dolan and Brockett, 2005), QQP³ and STS-B (Cer et al., 2017), we follow the work (Zhang et al., 2021) and use their original dev sets for testing. For MR (Pang and Lee, 2005), CR (Hu and Liu, 2004), MPQA (Wiebe et al., 2005), Subj (Pang and Lee, 2004), we follow the research (Gao et al., 2021) and simply randomly sample 2,000 examples as the testing set and leave them out from training. For SST-5 (Socher et al., 2013) and TREC (Voorhees and Tice, 2000), we use official test sets.

4.2 Experimental Setup

To evaluate the proposed method, we compare the performance of (1) MLM-BERT (mlm-based prompt learning), (2) NSP-BERT (nsp-based prompt learning), (3) MLM-RoBERTa (mlm-based prompt learning) and our (4) RTD-ELECTRA (rtdbased prompt learning) models for zero-shot learning. We compare base-sized (110M) and largesized (335M) models. All models do not use any training set and development set, only the test set. The experimental code in this paper is based on bert4keras⁴. In this paper, we complete the prompt learning based on manual templates. The templates

³https://www.quora.com/q/quoradata/

⁴https://github.com/bojone/bert4keras

and label words used in the experiment are listed in Table 1. Note that for the STS-B regression task, our predicted label word is: NO. The hardware of experiments is a GPU: RTX 3090.

4.3 Main Experimental Results

We compare the zero-shot learning performance of RTD-ELECTRA with MLM-BERT, NSP-BERT and MLM-RoBERTa. The experimental results are shown in Table 2. First, all prompt-based zero-shot prediction achieves much better performance than the *majority class*, showing the pre-encoded knowledge in pre-training models. For the base-sized models, RTD-ELECTRAbase achieves an average score of 52.39%, which is 3.51% higher than MLM-RoBERTabase, 7.84% higher than NSP-BERT_{base}, and 9.25% higher than MLM-BERT_{base}. For the large-sized models, RTD-ELECTRA performs better than base-sized RTD-ELECTRA. On all 15 NLP datasets, RTD-ELECTRA_{large} performs the best on 12 datasets. Except on SST-5 dataset, RTD-ELECTRA_{large} is 0.1% lower than MLM-RoBERTa, and RTD-ELECTRA_{large} is lower than NSP-BERT_{large} on STS-B and MPQA datasets. For average performance on all datasets, our RTD-ELECTRAlarae achieves about 8.22%, 12.97% and 13.63% improvement in zero-shot performance compared to MLM-RoBERTalarge, NSP-BERTlarge and MLM-BERT_{large}, respectively. In particular, RTD-ELECTRA_{large} achieves an astonishing 90.1% accuracy on the SST-2 dataset without any training data. From the above experimental results, the zero-shot learning performance of the ELECTRA model is excellent, mainly due to its unique RTD pre-training task.

4.4 Analysis of Various Prompts

To analyze the impact of different prompts on the results, we compared the zero-shot performance of four prompt-based baselines on the SST-2 task with various prompts. The experimental results are shown in Table 3, and we can see that the zero-shot performance of our proposed RTD-ELECTRA model is significantly higher than other baseline models under all four different prompts. We can find that the MLM-RoBERTa and RTD-ELECTRA models are generally better than the MLM-BERT and NSP-BERT models, which also shows that the pre-training methods of RoBERTa and ELECTRA are indeed better than the original BERT model. In addition, although the zero-shot performance of the

Prompts	Models	Acc.
\mathcal{P}_1 :	MLM-BERT MLM-ROBERT MLM-ROBERT MLM-ROBERT MLM-ROBERT MLM-ROBERT MLM-BERT MLM-ROBERT MLM-ROBERT MLM-ROBERT MLM-ROBERT MLM-BERT MLM-BERT	60.1
	NSP-BERT	60.7
[Input] <sep> It was [label]. Label words: <i>great/terrible</i></sep>	MLM-RoBERTa	83.6
	RTD-ELECTRA	87.4
	MLM-BERT	54.5
\$\mathcal{P}_2\$:[Input] <sep> It was [label].</sep>Label words: good/bad	NSP-BERT	62.2
	MLM-RoBERTa	77.6
	RTD-ELECTRA	84.6
	MLM-BERT	68.3
\mathcal{P}_3 :	NSP-BERT	67.9
[Input] <sep> This movie is [label].</sep>	MLM-RoBERTa	84.6
Label words: great/terrible	RTD-ELECTRA	86.5
	MLM-BERT	66.5
\mathcal{P}_4 :	NSP-BERT	65.1
[Input] <sep> This movie is [label]!</sep>	MLM-RoBERTa	83.5
Label words: great/terrible	RTD-ELECTRA	86.6

Table 3: Zero-shot results with different prompts on SST-2 task (Large-sized models).

ELECTRA model fluctuates for different prompts, the performance is also satisfactory compared to BERT and RoBERTa.

4.5 RTD-Prompt Prediction VS. Fine-Tuning

In this work, we test the small (14M), base (110M) and large (335M) versions of the ELECTRA⁵ model. We report the zero-shot performance of the models and the fine-tuning performance of the models under few-shot. All experimental results are shown in Table 4. We find that the zero-shot performance of all prompt-based RTD-ELECTRA is better than the few-shot performance of finetuning-based ELECTRA. This shows the advantage of RTD-prompt learning under zero-shot and few-shot. In addition, it can also be found from the experimental results that the size of the model has a significant influence on the prompt-based method but has little effect on the fine-tuning-based method. This is because the model's size largely determines the amount of knowledge learned in the pre-training process. Generally, the larger the model, the better the effect of prompt learning. For fine-tuning, larger models are not necessarily better, and larger models may be more challenging to converge with insufficient training data.

⁵https://github.com/google-research/ electra

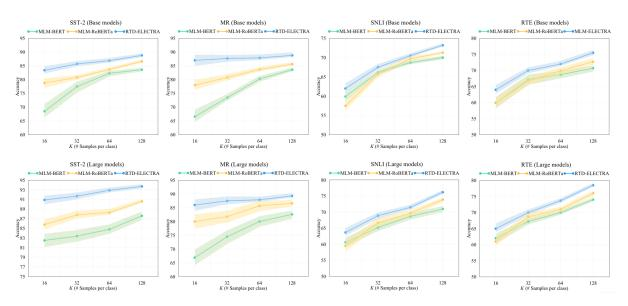


Figure 4: Few-shot performance of MLM-BERT, MLM-RoBERTa and our RTD-ELECTRA with prompt-based fine-tuning as *K* (number of samples per label) samples.

Methods	SST-2 (acc.)	MR (acc.)	MPQA (acc.)	MNLI (m-acc.)			
RTD-Prompt and Predict (Zero-Shot)							
ELECTRA-small	66.7	62.4	60.8	40.0			
ELECTRA-base	81.0	85.2	61.7	52.6			
ELECTRA-large	90.1	84.6	68.2	56.1			
Pre-train, Fine-Tune (Few-Shot)							
ELECTRA-small 57.5 (2.4) 52.2 (1.1) 57.3 (3.3) 34.6 (1.8)							
ELECTRA-base	75.7 (3.3)	57.3 (2.1)	56.9 (1.4)	38.5 (2.0)			
ELECTRA-large	77 .9 (2.6)	72.0 (0.8)	58.8 (5.0)	37.6 (3.0)			

Table 4: Performance of RTD-prompt prediction and fine-tuning on different sized models. We use K = 16 (per class) for fine-tuning and report mean (and standard deviation) performance over five random training set splits for few-shot experiments.

4.6 Study of Prompt Few-Shot Learning

We compare our approach (RTD-ELECTRA) with two few-shot learning approaches based on pretrained masked language models (MLM-BERT and MLM-RoBERTa). Compared with zero-shot learning, few-shot learning uses a small number of samples to continue training the model based on the pre-training task (e.g., MLM, RTD), which means that the model's parameters are updated. Figure 4 shows RTD-prompt (ELECTRA) finetuning and MLM-prompt fine-tuning (BERT and RoBERTa) performance as the number of instances (K) increases on four datasets. We evaluate both base-sized and large-sized models. From the experimental results, we can see that when K = {16, 32, 64, 128}, the performance of ELECTRA is always higher than that of BERT and RoBERTa. Moreover, for the binary sentiment classification task, RTD-prompt fine-tuning is significantly better than MLM-prompt fine-tuning, and it is more stable. When performing the RTD pre-training task, the discriminator of ELECTRA handles a binary classification task (original/replaced). Therefore, the RTD task is more similar to the binary sentiment classification task than the MLM task.

5 Conclusion

In this paper, we explore the ELECTRA model for prompt-based zero-shot learning on NLP tasks. We propose a novel RTD-based prompt learning method. Through extensive experiments on 15 various datasets, we find that the ELECTRA model performs surprisingly well as a zero-shot and fewshot learner, proving the ELECTRA model has more potential to be stimulated. For instance, our RTD-ELECTRAlarge achieves an astonishing 90.1% zero-shot performance on SST-2 task. The superior performance is mainly due to the welldesigned RTD pre-training task, enabling it to learn more pre-knowledge. Our work proves that ELEC-TRA is an excellent zero-shot learner, Too. Promptbased learning can better connect pre-training tasks and various downstream tasks, and we believe that the design of model pre-training tasks will be an essential research direction. In addition, we will also try to use automatic or continuous prompts for ELECTRA in the future.

References

- Roy Bar Haim, Ido Dagan, Bill Dolan, Lisa Ferro, Danilo Giampiccolo, Bernardo Magnini, and Idan Szpektor. 2006. The second PASCAL recognising textual entailment challenge.
- Luisa Bentivogli, Peter Clark, Ido Dagan, and Danilo Giampiccolo. 2009. The fifth PASCAL recognizing textual entailment challenge. In *TAC*.
- Samuel Bowman, Gabor Angeli, Christopher Potts, and Christopher D Manning. 2015. A large annotated corpus for learning natural language inference.
- Tom Brown, Benjamin Mann, Nick Ryder, Melanie Subbiah, Jared D Kaplan, Prafulla Dhariwal, Arvind Neelakantan, Pranav Shyam, Girish Sastry, Amanda Askell, et al. 2020. Language models are few-shot learners. *Advances in neural information processing systems*, 33:1877–1901.
- Daniel Cer, Mona Diab, Eneko Agirre, Iñigo Lopez-Gazpio, and Lucia Specia. 2017. SemEval-2017 task 1: Semantic textual similarity multilingual and crosslingual focused evaluation. In the 11th International Workshop on Semantic Evaluation (SemEval-2017).
- Kevin Clark, Minh-Thang Luong, Quoc V Le, and Christopher D Manning. 2020. Electra: Pre-training text encoders as discriminators rather than generators. In *International Conference on Learning Representations*.
- Ido Dagan, Oren Glickman, and Bernardo Magnini. 2005. The PASCAL recognising textual entailment challenge. In the First International Conference on Machine Learning Challenges: Evaluating Predictive Uncertainty Visual Object Classification, and Recognizing Textual Entailment.
- Jacob Devlin, Ming-Wei Chang, Kenton Lee, and Kristina Toutanova. 2019. Bert: Pre-training of deep bidirectional transformers for language understanding. In *NAACL*.
- William B. Dolan and Chris Brockett. 2005. Automatically constructing a corpus of sentential paraphrases. In the Third International Workshop on Paraphrasing (IWP2005).
- Luciano Floridi and Massimo Chiriatti. 2020. Gpt-3: Its nature, scope, limits, and consequences. *Minds and Machines*, 30(4):681–694.
- Tianyu Gao, Adam Fisch, and Danqi Chen. 2021. Making pre-trained language models better few-shot learners. In Proceedings of the 59th Annual Meeting of the Association for Computational Linguistics and the 11th International Joint Conference on Natural Language Processing (Volume 1: Long Papers), pages 3816–3830.

- Danilo Giampiccolo, Bernardo Magnini, Ido Dagan, and Bill Dolan. 2007. The third PASCAL recognizing textual entailment challenge. In *the ACL-PASCAL Workshop on Textual Entailment and Paraphrasing*.
- Tianxing He, Kyunghyun Cho, and James Glass. 2021. An empirical study on few-shot knowledge probing for pretrained language models. *arXiv preprint arXiv:2109.02772*.
- Minqing Hu and Bing Liu. 2004. Mining and summarizing customer reviews. In ACM SIGKDD international conference on Knowledge discovery and data mining.
- Zhengbao Jiang, Frank F Xu, Jun Araki, and Graham Neubig. 2020. How can we know what language models know? *Transactions of the Association for Computational Linguistics*, 8:423–438.
- Zhenzhong Lan, Mingda Chen, Sebastian Goodman, Kevin Gimpel, Piyush Sharma, and Radu Soricut. 2020. Albert: A lite bert for self-supervised learning of language representations. *ICLR*.
- Zicheng Li, Shoushan Li, and Guodong Zhou. 2022. Pre-trained token-replaced detection model as fewshot learner. *arXiv preprint arXiv:2203.03235*.
- Pengfei Liu, Weizhe Yuan, Jinlan Fu, Zhengbao Jiang, Hiroaki Hayashi, and Graham Neubig. 2021a. Pretrain, prompt, and predict: A systematic survey of prompting methods in natural language processing. *arXiv preprint arXiv:2107.13586*.
- Xiao Liu, Yanan Zheng, Zhengxiao Du, Ming Ding, Yujie Qian, Zhilin Yang, and Jie Tang. 2021b. Gpt understands, too. *arXiv preprint arXiv:2103.10385*.
- Yinhan Liu, Myle Ott, Naman Goyal, Jingfei Du, Mandar Joshi, Danqi Chen, Omer Levy, Mike Lewis, Luke Zettlemoyer, and Veselin Stoyanov. 2019. Roberta: A robustly optimized bert pretraining approach. arXiv preprint arXiv:1907.11692.
- Bo Pang and Lillian Lee. 2004. A sentimental education: Sentiment analysis using subjectivity summarization based on minimum cuts.
- Bo Pang and Lillian Lee. 2005. Seeing stars: Exploiting class relationships for sentiment categorization with respect to rating scales.
- Alec Radford, Karthik Narasimhan, Tim Salimans, and Ilya Sutskever. Improving language understanding by generative pre-training.
- Alec Radford, Jeffrey Wu, Rewon Child, David Luan, Dario Amodei, Ilya Sutskever, et al. 2019. Language models are unsupervised multitask learners. *OpenAI blog*, 1(8):9.
- Pranav Rajpurkar, Jian Zhang, Konstantin Lopyrev, and Percy Liang. 2016. SQuAD: 100,000+ questions for machine comprehension of text. In *EMNLP*.

- Timo Schick and Hinrich Schütze. 2021a. Exploiting cloze-questions for few-shot text classification and natural language inference. In *Proceedings of the 16th Conference of the European Chapter of the Association for Computational Linguistics: Main Volume*, pages 255–269.
- Timo Schick and Hinrich Schütze. 2021b. It's not just size that matters: Small language models are also few-shot learners. In *Proceedings of the 2021 Conference of the North American Chapter of the Association for Computational Linguistics: Human Language Technologies*, pages 2339–2352.
- Richard Socher, Alex Perelygin, Jean Wu, Jason Chuang, Christopher D. Manning, Andrew Ng, and Christopher Potts. 2013. Recursive deep models for semantic compositionality over a sentiment treebank.
- Yi Sun, Yu Zheng, Chao Hao, and Hangping Qiu. 2021. Nsp-bert: A prompt-based zero-shot learner through an original pre-training task–next sentence prediction. arXiv preprint arXiv:2109.03564.
- Ellen M Voorhees and Dawn M Tice. 2000. Building a question answering test collection. In *the 23rd annual international ACM SIGIR conference on Research and development in information retrieval.*
- Alex Wang, Amanpreet Singh, Julian Michael, Felix Hill, Omer Levy, and Samuel R Bowman. 2019. Glue: A multi-task benchmark and analysis platform for natural language understanding. In *ICLR*.
- Alex Warstadt, Amanpreet Singh, and Samuel R. Bowman. 2019. Neural network acceptability judgments.7.
- Janyce Wiebe, Theresa Wilson, and Claire Cardie. 2005. Annotating expressions of opinions and emotions in language. *Language resources and evaluation*, 39(2-3).
- Adina Williams, Nikita Nangia, and Samuel Bowman. 2018. A broad-coverage challenge corpus for sentence understanding through inference.
- Mengzhou Xia, Mikel Artetxe, Jingfei Du, Danqi Chen, and Ves Stoyanov. 2022. Prompting electra: Fewshot learning with discriminative pre-trained models. *arXiv preprint arXiv:2205.15223*.
- Zhilin Yang, Zihang Dai, Yiming Yang, Jaime Carbonell, Ruslan Salakhutdinov, and Quoc V Le. 2019. Xlnet: Generalized autoregressive pretraining for language understanding. In *NeurIPS*.
- Yuan Yao, Bowen Dong, Ao Zhang, Zhengyan Zhang, Ruobing Xie, Zhiyuan Liu, Leyu Lin, Maosong Sun, and Jianyong Wang. 2022. Prompt tuning for discriminative pre-trained language models. In *Findings of the Association for Computational Linguistics: ACL 2022*, pages 3468–3473.

Tianyi Zhang, Felix Wu, Arzoo Katiyar, Kilian Q Weinberger, and Yoav Artzi. 2021. Revisiting fewsample BERT fine-tuning.