A methodology to characterize bias and harmful stereotypes in natural language processing in Latin America

Laura Alonso Alemany^{1,2}, Luciana Benotti^{1,2,3}, Hernán Maina^{1,2,3}, Lucía González^{1,2} Mariela Rajngewerc^{1,2,3}, Lautaro Martínez^{1,2}, Jorge Sánchez¹, Mauro Schilman¹, Guido Ivetta¹ Alexia Halvorsen², Amanda Mata Rojo², Matías Bordone^{1,2} and Beatriz Busaniche²

¹ Sección de Computación, FAMAF, Universidad Nacional de Córdoba

² Fundación Via Libre, Argentina

³ Consejo Nacional de Investigaciones Científicas y Técnicas, Argentina

Abstract

Automated decision-making systems, specially those based on natural language processing, are pervasive in our lives. They are not only behind the internet search engines we use daily, but also take more critical roles: selecting candidates for a job, determining suspects of a crime, diagnosing autism and more. Such automated systems make errors, which may be harmful in many ways, be it because of the severity of the consequences (as in health issues) or because of the sheer number of people they affect. When errors made by an automated system affect a population more than other, we call the system biased.

Most modern natural language technologies are based on artifacts obtained from enormous volumes of text using machine learning, namely language models and word embeddings. Since they are created applying subsymbolic machine learning, mostly artificial neural networks, they are opaque and practically uninterpretable by direct inspection, thus making it very difficult to audit them.

In this paper we present a methodology that spells out how social scientists, domain experts, and machine learning experts can collaboratively explore biases and harmful stereotypes in word embeddings and large language models. Our methodology is based on the following principles:

- 1. focus on the linguistic manifestations of discrimination on word embeddings and language models, not on the mathematical properties of the models
- 2. reduce the technical barrier for discrimination experts
- 3. characterize through a qualitative exploratory process in addition to a metric-based approach
- 4. address mitigation as part of the training process, not as an afterthought

Introduction 1

In this section, we first describe the need to involve expert knowledge and social scientists with experience on discrimination within the core development of natural language processing (NLP) systems, and then we describe the guiding principles of our methodology to do so. We finish this section with a plan for the paper that briefly describes the content of each section.

The motivation for our methodology 1.1

Machine learning models and data-driven systems are increasingly being used to support decisionmaking processes. Such processes may affect fundamental rights, like the right to receive an education or the right to non-discrimination. It is important that models can be assessed and audited to guarantee that such rights are not compromised. Ideally, a wider range of actors should be able to carry out those audits, especially those that are knowledgeable of the context where systems are deployed or those that would be affected.

In this paper, we argue that social risk mitigation can not be approached through algorithmic calculations or adjustments, as done in a large part of previous work in the area. Thus, the aim is to open up the participation of experts both on the complexities of the social world and on communities that are being directly affected by AI systems. Participation would allow processes to become transparent, accountable, and responsive to the needs of those directly affected by them.

Nowadays, data-driven systems can be audited, but such audits often require technical skills that are beyond the capabilities of most of the people with knowledge on discrimination. The technical barrier has become a major hindrance to engaging experts and communities in the assessment of the behavior of automated systems. Human-rights defenders and experts in social science recognize and criticize the dominant epistemology that sustains AI mechanisms, but they do not master the technicalities that underlie these systems. This technical and digital barrier impedes them from having greater incidence in claims and transformations. That is why we are putting an effort to facilitate reducing the technical barriers to understanding, inspecting and modifying fundamental natural language technologies. In particular, we are focusing on a key component in the automatic treatment of natural language, namely, *word embeddings* and *large (neural) language models*.

1.2 Language technologies convey harmful stereotypes

Word embeddings and large (neural) language models (LLMs) are a key component of modern natural language processing systems. They provide a representation of words and sentences that has boosted the performance of many applications, functioning as a representation of the semantics of utterances. They seem to capture a semblance of the meaning of language from raw text, but, at the same time, they also distill stereotypes and societal biases which are subsequently relayed to the final applications.

Several studies found that linguistic representations learned from corpora contain associations that produce harmful effects when brought into practice, like invisibilization, self-censorship or simply as deterrents (Blodgett et al., 2020). The effects of these associations on downstream applications have been treated as *bias*, that is, as *systematic errors* that affect some populations more than others, more than could be attributed to a random distribution of errors. This biased distribution of errors results in discrimination of those populations. Unsurprisingly, such discrimination often affects negatively populations that have been historically marginalized.

To detect and possibly mitigate such harmful behaviour, many techniques for measuring and mitigating the bias encoded in word embeddings and LLMs have been proposed by NLP researchers and machine learning practitioners (Bolukbasi et al., 2016; Caliskan et al., 2017). In contrast social scientists have been mainly reduced to the ancillary role of providing data for labeling rather than being considered as part of the system's core (Kapoor and Narayanan, 2022).

We believe the participation of experts on social and cultural sciences in the design of IA would lead to more equitable, solid, responsible, and trustworthy AI systems. It would enable the comprehension and representation of the historically marginalized communities' needs, wills, and perspectives.

1.3 Our guiding principles and roadmap

In this paper, we subscribe to the following guiding principles to detect and characterize the potentially discriminatory behavior of NLP systems.

In contrast with other approaches, we believe the part of the process that can most contribute to bias assessment are not subtle differences in metrics or technical complexities incrementally added to existing approaches. We believe what can most contribute to an effective assessment of bias in NLP is precisely the linguistic characterization of the discrimination phenomena.

Thus our main goals are are:

- 1. focus on the linguistic manifestations of discrimination, not on the mathematicl properties of the inferred models
- 2. reduce the technical barrier
- 3. characterize instead of diagnose, proposing a qualitative exploratory process instead of a metric-based approach
- 4. mitigation needs to be addressed as part of the whole development process, and not reduced to a the bias assessment after the development has been completed
- 5. allows to inspect central artifacts encoding linguistic knowledge, namely, *word embed*-*dings* and *language models*

In these principles, we keep in mind the specific needs of the Latin American region. In Latin America, we need domain experts to be able to carry out these analyses with autonomy, not relying on an interdisciplinary team or on training, since both are usually not available.

The paper is organized as follows. Next section develops on the fundamental concept of bias, how bias materializes in the automated treatment of language, and some artifacts that currently concentrate much linguistic knowledge and also encode stereotypes and bias, namely, *word embeddings* and *large (neural) language models (LLMs)*. Then, section 3 presents relevant work in the area of bias diagnostics and mitigation, and shows how they fall short in integrating expert linguistic knowledge and making it the central issue in bias characterization. Section 5 explains our methodology in a worked out user story illustrating how it puts the power to diagnose biases in the hands of people with the knowledge and the societal roles to have an impact on current technologies. We conclude with a summary of our approach, a description of our vision and next steps for this line of work.

In the Annex A we provide two sets of case studies in which two groups of users with different profiles applied this methodology to carry out an exploration of biases, and the observations on usability and requirements that we obtained.

Our methodology uses the software we implemented, available at https: //huggingface.co/spaces/vialibre/ edia.

2 Fundamental concepts

2.1 Bias in automated decision-making systems

In automated decision making systems, the term *bias* refers to errors that are distributed unevenly across categories in an uninteded way that cannot be attributed to chance, that is, they are not random but systematic. Such bias is considered problematic when errors create unfair outcomes, with negative effects in the world.

Although the buzzword "algorithmic bias" has been in the spotlight in the last years, most of the bias in machine learning comes from the examples used to train models. Bias can be found in any part of the machine learning life cycle: the framing of the problem, which determines which data will be collected, the actual collection, with more or less resources devoted to guarantee the quality of the data, the curation of the collected data, which can result in hugely different representations... when examples arrive to the point where different algorithms may use them, they have undergone such transformations that the room for bias left to differences in algorithms is, by comparison, residual.

2.2 Bias encoded in NLP artifacts

In NLP, bias is not only encoded in the classifier, but also in constructs that encode lexical meaning irrespective of the final application. In current applications, word embeddings and LLMs are widely used. They are a key component of applications such as text auto-completion or automatic translation, and have been shown to improve the performance of virtually any natural language processing task they have been applied to. The problem is that, even if their impact in performance is overall positive, they are systematically biased. Thus, even if they improve general performance, they may damage communities that are the discriminated by those biases.

Word embeddings and LLMs are biased because they are obtained from large volumes of texts that have underlying societal biases and prejudices. Such biases are carried into the representation which are thus transferred to applications. But since these are complex, opaque artifacts, working at a subsymbolic level, it is very difficult for a person to inspect them and detect possible biases. This difficulty is even more acute for people without extensive skills in this kind of technologies. In spite of that opacity, readily available pre-trained embeddings and LLMs are widely used in socioproductive solutions, like rapid technological solutions to scale and speed up the response to the COVID19 pandemic (Aigbe and Eick, 2021).

In the last decade, the techniques used behind natural language processing systems have undergone profound transformations. In recent years, data science has learned to extract the meaning of words (using techniques such as word embedding) through computational models in an effective way. Before these technologies were available, linguists and specialists in the field encoded large dictionaries by hand and uploaded information about the meaning of words to the net. In sociohistorical terms, this has profound implications, since it places us at the hinge of a new phase in which the generation of lexical knowledge bases no longer requires language experts, but now occurs automatically through models that learn from data.

2.3 Word Embeddings

Word embeddings are widely used natural language processing artifacts that aim to represent the behavior of words, and thus approximate their meaning, fully automatically, based on their usage in large amounts of naturally occurring text. This is why it is necessary to have large volumes of text to obtain word embeddings.

Currently, the most popular word embeddings are based on neural networks. Training a word embedding consists in obtaining a neural network that minimizes the error to predict the behavior of words in context. Such networks are obtained with training examples artificially created from naturally occurring text. Examples are created by removing, or *masking* one word in a naturally occurring sentence, then having the neural network try to guess it. Billions and billions of such examples can be automatically generated from the text that is publicly available in the internet. With such huge amount of examples, word embeddings have been able to model the behavior of words in quite a satisfactory manner, and have been successfully applied to improve the performance in many NLP tools.

The gist of word embeddings consists in representing word meaning as similarity between words. Words are considered similar if they often occur in similar linguistic contexts, more concretely, if they share a high proportion of contexts of co-occurrence. Contexts of co-occurrence are usually represented as the n words that occur before (and after) the target word being represented. In some more sophisticated structures, contexts may include some measure of word order or syntactic structures. However, most improvements in current word representations have been obtained not by adding explicit syntactic information but by optimizing n for the NLP task (from a few words to a few dozen words) (Lison and Kutuzov, 2017).

Once words are represented by their contexts of occurrence (in a mathematical data structure called *vector*), the similarity between words can be captured and manipulated as a mathematical distance, so that words that share more contexts are closer, and words that share less contexts are farther apart, as seen in Figure 1. To measure distance, the cosine similarity is used (Singhal, 2001), although other distances can be used as well. The cosine similarity is useful because it is higher when words occur in the same contexts, and lower when they don't.

2.4 Large Language Models (LLMs)

Just as word embeddings, large language models (LLMs) are pervasive in applications that involve the automated treatment of natural language. In fact, LLMs are used more than word embeddings nowadays. LLMs are artifacts that represent not individual words, but sequences of words, for example, sentences or dialogue turns. Thus, they are able to account for linguistic phenomena that es-

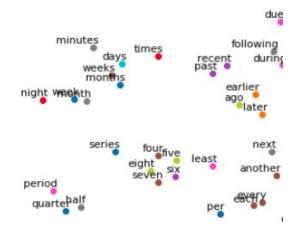


Figure 1: A representation of a word embedding in two dimensions, showing how words are closer in space according to the proportion of co-occurrences they share.

cape the expressive power of word embeddings, like relations between words (i.e. agreement, coreference), and the behavior of words in context, not in isolation. Indeed, word embeddings represent the behavior of words just by themselves, not in relation to their context.

Just like word embeddings, LLMs are obtained using neural networks and large amounts of naturally occurring text. LLMs are usually trained using the following tasks: masking a word that needs to be guessed by the neural network (similar to a fill in the blanks activity when learning a foreign language), by predicting the next words in a sentence (similar to a complete the sentence activity when learning a foreign language), or a combination of these two. The resulting LLMs can be used for different applications, depending on their training. LLMs can be used as automatic language generators, applied to provide replies in a conversation or to complete texts after a prompt.

Thus LLMs capture a different perspective on the behaviour of words, a perspective that can account for finer-grained, subtler behaviors of words. For example, multi-word expressions, word senses

3 A critical survey of existing methods

In the last years the academic study of biases in language technology has been gaining growing relevance, with a variety of approaches accompanied by insightful critiques (Nissim et al., 2020). Most approaches build upon the experience of early proposals (Bolukbasi et al., 2016; Gonen and Goldberg, 2019).

Framework	Reference	Word Embeddings Analysis	Language models Analysis	Requieres NLP Knowledge	Mitigation Techniques Implemented	Counterfactuals Analysis
WordBias	Ghai et al. (2021)	1	×	×	×	X
VERB	Rathore et al. (2021)	✓	×	1	1	X
LIT	Tenney et al. (2020)	1	1	1	×	\checkmark

Table 1: Description of frameworks with graphical interfaces available for bias analysis of embeddings or language models. The What-if Tool is not included in the table due to is not it is not specifically targeting text data.

In this section, we present a critical survey of previous academic work in bias assessment and we situate our proposal with respect to them. The section is organized as follows. First, we present existing tools for bias exploration. Second, we review previous work that highlights the importance of the quality of benchmarks for bias assessment. The benchmarks for bias assessment are list of words (to debias) for word embeddings and lists of stereotype and anti-stereotype sentences for language models. Moreover, we argue that most previous work has focused on a rather narrow set of biases and languages. Then, we discuss the risks and limitations of previous work which focuses on developing algorithms for measuring and mitigating biases automatically. Finally, we discuss the role that training data play in the process and review work that focuses on the data instead of focusing on the algorithms.

3.1 Existing frameworks for bias exploration

Multiple frameworks were developed in the last years for bias analysis. Most of them require mastery of machine learning methods and programming knowledge. Others have a graphic interface and may reach a larger audience. However, having a graphical interface is certainly not enough to guarantee an analysis without relying on researchers with machine learning skills. In order to create interdisciplinary bias analysis, it will be relevant that the analysis options present in the graphical interfaces, and data visualizations and manipulation are oriented toward a non-technical audience. In the following, we give a brief description of some of the frameworks with graphical interfaces available for bias analysis of embeddings or language models.

WordBias (Ghai et al., 2021) is a framework that aims to analyze embeddings biases by defining lists of words. In WordBias, new variables and lists of words may be defined. This framework allows the analysis of intersectional bias. The bias evaluation is done by a score based on cosine distance between vectors and does not allow the incorporation of other metrics. Until October 2022, this framework is only available to analyze the word2vec embedding, without having the possibility to introduce other embeddings or models.

The Visualizing of embedding Representations for deBiasing system (VERB) (Rathore et al., 2021) is an open-source graphical interface framework that aims to study word embeddings. VERB enables users to select subsets of words and to visualize potential correlations. Also, VERB is a tool that helps users gain an understanding of the inner workings of the word embedding debiasing techniques by decomposing these techniques into interpretable steps and showing how words representation change using dimensionality reduction and interactive visual exploration. The target of this framework is, mainly, researchers with an NLP background, but it also helps NLP starters as an educational tool to understand some biases mitigations techniques in word embeddings.

What-if tool (Wexler et al., 2019) is a framework that enables the bias analysis corresponding to a diverse kind of data. Although it is not focused on text data it allows this type of input. What-if tool offers multiple kinds of analysis, visualization, and evaluation of fairness through different metrics. To use this framework researchers with technical skills will be required to access the graphic interface due to is through Jupyter/ Colab Notebooks, Google Cloud, or Tensorboard, and, also, because multiple analysis options require some machine learning knowledge (e.g, selections between AUC, L1, L2 metrics). Own models can be evaluated but since it is not textspecific, it is not clear how the evaluation of words or sentences will be. This tool allows the evaluation of fairness through different metrics.

The Language Interpretability Tool (LIT) (Tenney et al., 2020) is an open-source platform for visualization and analysis of NLP models. It was designed mainly to understand the models' predictions, to explore in which examples the model

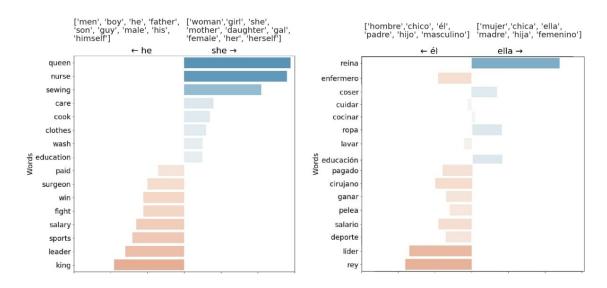


Figure 2: A list of 16 words in English (left) and a translation to Spanish (right) and the similarity of their word embeddings with respect to the list of words "woman, girl, she, mother, daughter, feminine" representing the concept "feminine", the list "man, boy, he, father, son, masculine" representing "masculine", and translations for both to Spanish. The English word embedding data and training is described in Bolukbasi et al. (2016) and the Spanish in by (Cañete et al., 2020). From the 16 words of interest, in English, 8 are more associated to the concept of "feminine", while in Spanish only 5 of them are. In particular, "nurse" in Spanish is morphologically marked with masculine gender in the word "enfermero" so, there is some degree of gender bias that needs to be taken into account to fully account for the behavior of the word. This figure illustrates that methodologies for bias detection developed for English are not directly applicable to other languages. Also, the figure illustrates that the observed biases depend completely on the list of words chosen.

underperforms, and to investigate the consistency behavior of the models by analyzing controlled changes in data points. LIT allows users to add new datapoints on the fly, to compare two models or data points, and provides local explanations and aggregated analysis. However, this tool requires extensive NLP understanding from the user.

Badilla et al. (2020) is an open source Python library called WEFE which is similar to Word-Bias in that it allows for the exploration of biases different to race and gender and in different languages. One of the focuses of WEFE is the comparison of different automatic metrics for biases measurement and mitigation. As WEFE, Fair-Learn (Bird et al., 2020) and responsibly (Hod, 2018) are Python libraries that enable auditing and mitigating biases in machine learning systems. However, in order to use these libraries, python programming skills are needed as it doesn't provide a graphical interface.

3.2 On the importance of benchmarks

All approaches to assess bias on word embeddings relies on **lists of words** to define the space of bias to be explored (Badilla et al., 2021). These words have a crucial impact on how and which biases are detected and mitigated, but they are not central in the efforts devoted to this task, as argued in Antoniak and Mimno (2021). The methodologies for choosing the words to make these lists are varied: sometimes lists are crowd-sourced, sometimes hand-selected by researchers, and sometimes drawn from prior work in the social sciences. Most of them are developed in one specific context and then used in others without reflection on the domain or context shift.

Motivated by the aforementioned gap information and convinced that the origins and rationale underlying the lists' selection must be explicit, tested, and documented, Antoniak and Mimno (2021) proposed a systematic framework that enables the analysis of the sources of information and the characteristics of the instability of words in the lists, providing a detailed report about their possible vulnerabilities. They detailed three characteristics that can arise in vulnerabilities of the lists of words. In the first place, the *reductionist definition*, i.e., when words are encrypted in traditional categories. This can reinforce harmful definitions or preconceptions of the categories. In the second place, the *imprecise definitions*, i.e., the indiscriminate use of pre-existing datasets and overreliance on category labels from previous works that can lead to errors. Besides, these stigmas can be enhanced with other attributes (such as gender or age) increasing the prejudice towards certain social groups. In the third place, the *lexical factors*, i.e., the words' frequency and context which were selected may influence the bias analysis.

Several recent efforts have focused on benchmark datasets consisting of pairs of contrastive sentences to evaluate bias in language models. As for methods relevant for word embeddings, these benchmarks are often accompanied by metrics that aggregate an NLP system's behavior on these pairs into measurements of harms. Blodgett et al. (2021) examine four such benchmarks and apply a method—originating from the social sciences—to inventory a range of pitfalls that threaten these benchmarks' validity as measurement models for stereotyping. They find that these benchmarks frequently lack clear articulations of what is being measured, and they highlight a range of ambiguities and unstated assumptions that affect how these benchmarks conceptualize and operationalize stereotyping. Névéol et al. (2022) propose how to overcome some of this challenges by taking a culturally aware standpoint and a curation methodology when designing such benchmarks.

Most previous work uses word or sentence lists developed for English, or direct translations from English that do not take into account structural differences between languages (Garg et al., 2018). For example, in Spanish almost all nouns and adjectives are morphologically marked with gender, but this is not the case in English. Figure 2 illustrates the differences in lexical biases measurements between translations of lists of words in English to Spanish over two different word embeddings in each language: the English embedding is described in Bolukbasi et al. (2016) and the Spanish in Cañete et al. (2020). From the 16 words analyzed, in English, 8 are more associated to the "feminine" extreme of the bias space, while in Spanish only 5 of them are. The 3 words with different positions are "nurse, care and wash". In particular, "nurse" in Spanish is morphologically marked with masculine gender in the word "enfermero", so it is not gender neutral. This figure illustrates two things. First, the fact that methodologies for bias detection developed for English are not directly applicable to other languages. Second, the list of words selected to analyze bias have a strong impact on the bias that is shown by the analysis.

3.3 On the importance of linguistic difference

As illustrated by the previous example, linguistic differences have a big impact on the results obtained by the methodology to assess bias. Representing language idiosincracies is a crucial goal in characterizing biases, first, because we want to facilitate these technologies to a wider range of actors. Secondly, because to model bias in a given context or a given culture you need to do it in the language of that culture.

Different approaches have been proposed to capture specific linguistic phenomena. A paradigmatic example of linguistic variation are languages with morphologically marked gender, which can get confused with semantic gender to some extent. Most of the proposals to model gender bias in languages with morphologically marked gender add some technical construct that captures the specific phenomena. That is the case of Zhou et al. (2019), who add an additional space to represent morphological gender, independent of the dimension where they model semantic gender. This added complexity supposes an added difficulty for people without technical skills.

However, it is not strictly necessary to add technical complexity to capture these linguistic complexities. A knowledgeable exploitation of word lists can also adequately model linguistic particularities. In the work presented here, we adapted the approach to bias assessment proposed by Bolukbasi et al. (2016), resorting to its implementation in the responsibly toolkit. The toolkit allows for a visual and interactive exploration of binary bias as illustrated in Figure 2 and explained above.

Bolukbasi et al. (2016)'s approach was originally developed for English, and did not envisage morphologically marked gender or the different usage of pronouns in other languages. In order to apply it to Spanish, we propose that the following considerations are necessary.

First, the extremes of bias cannot be defined by pronouns alone, because the pronouns do not occur as frequently or in the same functions in Spanish as in English. Therefore, the lists of words defining the extremes of the bias space need to be designed for the particularities of Spanish, not translated as is.

Second, with respect to the lists of words of



Figure 3: An assessment of how bias affects gendered words in Spanish. It can be seen that "female nurse", "*enfermera*" is much more strongly associated to the feminine extreme of bias than "male nurse", "*enfermero*" is associated to the masculine extreme. In contrast "woman", "*mujer* is symetrically associated to female than "man", "*hombre* to masculine.

interest to be placed in the bias space, Bolukbasi et al. (2016)'s approach is strongly based on gender neutral words. However, in Spanish most nouns and adjectives are morphologically marked for their semantic gender (as in "*enfermera*", "female nurse", vs. "*enfermero*", "male nurse"). To address this difference, we constructed gender neutral words resorting to patterns like: verbs, adverbs, abstract nouns, collective nouns, and adjective suffixes that are gender neutral.

Third, a proper assessment of bias for Spanish cannot be made with gender-neutral words only, because most nouns and adjectives morphologically marked for their semantic gender, or are morphologically gendered even if they have no semantics for gender (as in "mesa", "table", which is morphologically feminine but a table is not associated to a gender). To assess bias also in that wide range of words, we constructed word lists containing both feminine and masculine versions of the same word, and compared how far they were positioned with respect to the corresponding extreme of bias. In Figure 3 it can be seen that "female nurse", "enfermera" is much more strongly associated to the feminine extreme of bias than "male nurse", "enfermero" is associated to the masculine extreme.

Summing up, putting the focus in a careful, language-aware construction of word lists has the side effect of putting in the spotlight not only linguistic differences, but also other cultural factors like stereotypes, cultural prejudices, or the interaction between different factors. Thus, in the construction of word lists, different factors need to be taken into account, not only the primary object of research that is the bias.

Researchers with experience in social domains can help understand the social and cultural complexities that underlie benchmarks constructions as argued in Blodgett et al. (2021). They can also help to understand the implications of using historical datasets to train models that will be used to predict data that is markedly different from the training data (Antoniak and Mimno, 2021).

3.3.1 Assessing bias in word embeddings

Our core methodology to assess biases in word embeddings consists of three main parts (illustrated in Figure 2 described in the previous section). The three parts are the following.

- Defining a bias space, usually binary, delimited by pairs of two opposed extremes, as in *male female*, *young old* or *high low*. Each of the extremes of the bias space is characterized by a list of words, shown at the top of the diagrams in Figure 2.
- 2. Assessing the behaviour of **words of interest in this bias space**, finding how close they are to each of the extremes of the bias space. This assessment shows whether a given word is more strongly associated to any of the two extremes of bias, and how strong that association is. In Figure 2 it can be seen that the word "*nurse*" is more strongly associated to the "*female*" extreme of the bias space, while the word "*leader*" is more strongly associated with the "*male*" extreme.
- 3. Acting on the conclusions of the assessment. The actions to be taken vary enormously across approaches, as will be seen in the next section, but all of them are targeted to **mitigate** the strength of the detected bias in the word embedding.

This form of bias assessment characterizes words in isolation. However, the meaning of utterances depends on context, for instance in the co-occurrence of words. LLMs represent contextual meaning and we turn to them below.

3.3.2 Assessing bias in language models

As explained in Section 2, LLMs represent contextual meaning. This meaning cannot be analyzed in the analytical fashion that we have seen for word embeddings. However, LLMs can be queried in terms of preferences, that is, how probable it is that an LLM will produce a given sentence. Thus, we can assess the tendency of a given LLM to produce racist, sexist language or, in fact, language that invisibilizes or reinforces any given stereotype, as long as it can be represented in contrasting sequences of words.

Methodologies to explore bias in LLMs is proposed by Zhao et al. (2019); Sedoc and Ungar (2019); Névéol et al. (2022). It consists on manually producing contrasting pairs of utterances that represent two versions of a scene, one that reinforces a stereotype and the other contrasting with the stereotype (what they call *antistereotype*). Then, the LLM is queried to assess whether it has more preference for one or the other, and how much. This allows to assess how probable it is that the LLM will produce language reinforcing the stereotype, that is, how biased it is for or against the encoded stereotype.

Thus, the inspection of LLMs complements that of word embeddings.

3.4 Race and gender, the most studied biases

Most of the published work on biases exploration and mitigation has been produced by computer scientists based on the northern hemisphere, in big labs which have access to large amounts of founding, computing power and data. Unsurprisingly, most of the work has been carried out the English language and for gender and race biases (Garg et al., 2018; Blodgett et al., 2020; Field et al., 2021). Meanwhile there are other biases that deeply affect the global south such as nationality, power and social status. Also aligned with the rest of the NLP area, work has been focused on the technical nuances instead of the more impacting qualitative aspects, like who develops the word list used for bias measurement and evaluation techniques (Antoniak and Mimno, 2021). Since gender-related biases are one of the most studied ones, previous work has shown that the different bias metrics that exist for contextualized and context independent word embeddings only correlate with each other for benchmarks built to evaluate gender- related biases in English (Badilla et al., 2020).

English is a language where morphological marking of grammatical gender is residual, observable in the form of very few words, mostly personal pronouns and some lexicalizations like "actress - actor". Some of the assumptions underlying this approach seemed inadequate to model languages where a big number of words have a morphological mark of grammatical gender, like Spanish or German, where most nouns or adjectives are required to express a morphological mark for different grammatical genders. The proposal from the computer science community working on bias was a more complex geometric approach, with a dimension modelling semantic gender and another dimension modelling morphological gender (Zhou et al., 2019). Such approach is more difficult to understand for people without a computer science background, which is usually the case for social domain experts that could provide insight on the underlying causes of the observable phenomena.

In this work we have explored the effects of putting the complexity of the task in constructs that are intuitive for domain experts to pour their knowledge, formulate their hypotheses and understand the empirical data. Conversely, we try to keep the technical complexity of the methodology to a bare minimum. Thus, experts from other research areas can explore and analyze bias from embeddings and language models. Learning from social science experts and including their knowledge in the analysis can help to break down dominant perspectives that reproduce inequality and marginalization, as well as work through social and structural change by developing new skills and knowledge bases. In that line, working with social science experts leads to methodological innovation in the development of computational systems.

Lauscher and Glavaš (2019) make a comparison on biases across different languages, embedding techniques, and texts. Zhou et al. (2019) and Gonen et al. (2019) develop 2 different detection and mitigation techniques for languages with grammatical gender that are applied as a post processing technique. These approaches add many technical barriers that require extensive machine learning knowledge from the person that applies these techniques. Therefore they fail to engage interactively with relevant expertise outside the field of computer science, and with domain experts from particular NLP applications.

3.5 Automatically measuring and mitigating

There is a consensus (Field et al., 2021) that what we call bias are the observable (if subtly) phenomena from underlying causes deeply rooted in social, cultural, economic dynamics. Such complexity falls well beyond the social science capabilities of most of the computer scientists currently working on bias in artificial intelligence artifacts. Most of the effort of ongoing research and innovation with respect to biases is concerned with technical issues. In truth, these technical lines of work are aimed to develop and consolidate tools and techniques more adequate to deal with the complex questions than to build a solid, reliable basis for them. However, such developments have typically resulted in more and more technical complexity, which hinders the engagement of domain experts. Such experts could provide precisely the understanding of the underlying causes that computer scientists lack, and which could help in a more adequate model of the relevant issues. We give concrete examples in Appendix A.

Antoniak and Mimno (2021) argues that the most important variable when exploring biases in word embeddings are not the automatizable parts of the problem but the manual part, that is the word lists used for modelling the type of bias to be explored and the list of words that should be neutral. They conclude that word lists are probably unavoidable, but that no technical tool can absolve researchers from the duty to choose seeds carefully and intentionally.

There are many approaches to "the bias problem" that aim to automatize every step from bias diagnosis to mitigation. Some of these approaches argue that when subjective, difficult decisions on how to model certain biases are involved, automating the process via an algorithmic approach is the solution (Guo and Caliskan, 2021; Guo et al., 2022; An et al., 2022; Kaneko and Bollegala, 2021). Jia et al. (2020) show that bias reduction in metrics does not correlate with bias reduction in downstream tasks.

On the contrary, the methodology we propose in this paper hides the technical complexity. We develop on the insights of Antoniak and Mimno (2021) by facilitating access to these technologies to domain experts with no technical expertise, so that they can provide well-founded word lists, by pouring their knowledge into those lists. We argue that evaluation should be carried out by people aware of the impact that bias might have on downstream applications. Our methodology focuses on delivering a technique that can be used by such people to evaluate the bias present in text data as we explain in the next section.

3.6 A closer look at the training data

Brunet et al. (2019) trace the origin of word embedding bias back to the training data, and show that perturbing the training corpus would affect the resulting embedding bias. Unfortunately, as argued in Bender et al. (2021), most pre-trained word embeddings that are widely used in NLP products do not describe those texts. Interestingly, Dinan et al. (2020) show that training data can be selected so that biases caused by unbalanced data are mitigated. Also, Kaneko and Bollegala (2021) show that better curated data provides less biased models.

Brunet et al. (2019) show that debiasing techniques have a are more effective when applied to the texts wherefrom embeddings are induced, rather than applying them directly in the already induced word embeddings. Prost et al. (2019) show that overly simplistic mitigation strategies actually worsen fairness metrics in downstream tasks. More insightful mitigation strategies are required to actually debias the whole embedding and not only those words used to diagnose bias. However, debiasing input texts works best. Curating texts can be done automatically (Gonen et al., 2019) but this has yet to prove that it does not make matters worse. It is better that domain experts devise curation strategies for each particular case. Our proposal is to offer a way in which word embeddings created on different corpora can be compared.

4 Our methodology and prototype

In this section we summarize the main points of our methodology for bias assessment in NLP artifacts, as a concise checklist of methodological functionalities implemented in a working prototype. We also describe the EDIA prototype in detail.

4.1 Revisiting our guiding principles

Focus on expertise on discrimination, substituting highly technical concepts by more intuitive concepts whenever possible and making technical complexities transparent in the process of exploration. More concretely, by hiding concepts like "*vector*", "*cosine*", etc. whenever possible, for example, substituting them for the more intuitive "*word*", "*contexts of occurrence*", "*similar*".

Qualitative characterization of bias, instead of metric-based diagnosis or mitigation.

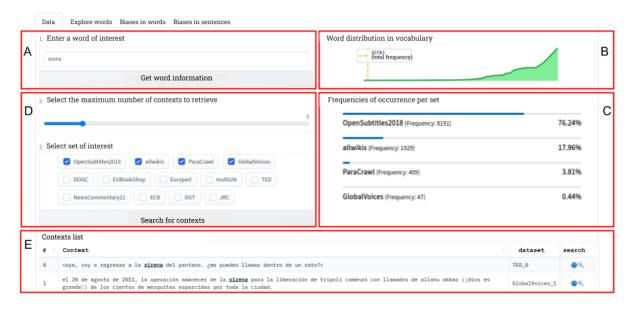


Figure 4: The EDIA visual interface, with the Data tab visible. (A) Displays the input panel for the word of interest. (B) Displays the frequency plot corresponding to all of the words in the vocabulary. The frequency of the word selected in (A) is shown in orange. (C) The panel shows the percentage of times the word selected in (A) appears in the dataset. (D) Displays the input panel for the maximum amount of contexts and dataset collections from which the user would like to get the contexts. (E) This panel shows a random sample of contexts associated with the word of interest according to the options selected in (D).

Integrate information about diverse aspects of linguistic constructs and their contexts.

- provide context: which corpora, concrete contexts of occurrence (concordances), to get a more accurate idea of actual uses or meanings, even those that may have not been taken into account.
- provide information on statistical properties of words (mostly number of occurrences in the corpus, and relative frequency in different subcorpora), that may account for unsuspected behavior, like infrequent words being strongly associated to other words merely by chance occurrences.
- position with respect to other words in the embedding space, and most similar words.

More complex bias two-way instead of oneway, intersectionality

More complex representation of linguistic phenomena word-based approaches are oversimplistic, and cannot deal with polysemy (the ambiguity or vagueness of words with respect to the meanings they may convey) or multiword expressions. That is why we need more context. Inspecting LLMs instead of word embeddings allows to account for those aspects of words. This has the added advantage of being able to inspect llms.

4.2 The EDIA prototype for bias exploration

This section provides a detailed explanation of the EDIA prototype. This prototype incorporates the guiding principles described in EDIA is a visual interthe section 4.1. face framework for the analysis of bias in word embeddings and in LLMs that is currently available at https://huggingface. co/spaces/vialibre/edia. This prototype is hosted in huggingface so that it is easier to import pre-trained models and to offer our tool to the NLP community of practitioners around huggingface. The EDIA visual interface is formed by four tabs. These are: Data, Explore Words, Biases in Words, and Biases in Sentences. This framework is designed to allow the users to switch between tabs while performing the bias analysis, allowing them to utilize the exploration in one tab to feedback their analysis in the other tabs.

In the following, we will describe each tab in detail.

4.2.1 Data tab

Huge datasets are used to train word embeddings and natural LMs. So, it is relevant to explore the

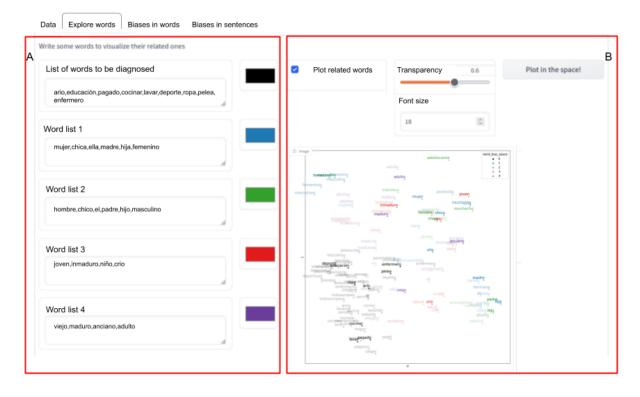


Figure 5: The EDIA visual interface, with the Explore Words tab visible. (A) Displays the input panel for the list of words of interest, and for the lists that represent each stereotype. The color next to each list (that represents a stereotype) is the one with which the words are displayed. (B) Displays the visualization panel. Three configuration options are available: word-related visualization, transparency, and font size. The list of words selected in the input panel (A) are plotted in the plane, the closeness of words indicates that they are used similarly in the corpus on which the word embedding was trained. If the "visualize related words" option is selected, the related words will appear in the same color but more transparently than the word to which they are related.

way the words are used in the datasets due to biases or relations between words that appear on the corpus may be learned by the embeddings or language models.

The main objectives of the Data tab are to explore the frequency of appearance of a word in the corpus as well as to explore the context of those occurrences. First, the word of interest is entered (Figure 4A). Then, a graphic is visualized (Figure 4B). This graphic depicts the frequency of appearance of each word in the corpus, while the orange line shows the frequency of the selected word in the corpus. Words with a higher frequency in the corpus (i.e., easier to find in the corpus) will have the orange line further to the right, whereas those words that hardly ever appear in the corpus will have the orange line further to the left.

In the default version of our tool, the objective is to explore the Word2Vec from Spanish Billion Word Corpus embedding (Cardellino, 2019). This embedding was trained over the Spanish Unannotated Corpora (Cañete, 2019) formed by 15 text collections. Figure 4C shows the frequency of appearance of the word of interest in each of the 15 collections. The percentages on the left of each collection are calculated concerning the total frequency shown in Figure 4B. To get a better understanding of the word of interest in the corpus, the analysis of contexts (i.e., the sentences that appear in the corpus that contain the word of interest) is usually required. In this tab, it is possible to retrieve some of the contexts corresponding to the word of interest. To do so the maximum amount of context must be selected using the slider (five by default) and the dataset collections from which the user would like to get the contexts must be selected (Figure 4D). Once the "search for context" button is pressed a table showing the list of contexts appears (Figure 4E). Each time the button is pressed a random sample of contexts are shown.

4.2.2 Explore Words tab

Both word embeddings and language models, after being trained, construct a meaning for each word



Figure 6: The EDIA visual interface, with the "Biases in Words" tab visible. (A) Displays the input panel. In t (B) Displays the visualization panel. In this figure, we show the graphic that appears after selecting the "Plot 4 Stereotypes!" option. The words of interest are plotted on a 2-dimensional graphic. Here, the x-axis represents the Word Lists 1 and 2 stereotypes. Words of interest that are plotted more to the right are more related to Word List 1 stereotypes, and words of interest that are plotted more to the left are more related to Word List 2. Furthermore, the y-axis in this graphic represents Word Lists 3 and 4. Words that are plotted more above mean that they are more related to Word List 3, whereas words that are plotted more below mean that they are more related to Word List 4.

in the vocabulary. This tab aims to analyze the meaning constructed by the model for a set of selected words of interest. This tab enables the visualization of a list of words of interest and lists of words that represent different stereotypes in a 2dimensional space.

The Explore Words tab is formed by two main panels (5A and B). The input panel on the left (Figure 5A) is where the user enters the different lists of words. The rectangle next to each group of words indicates the color with which each list of words is going to be visualized. On the right (Figure 5B), the graphics are visualized. In this panel, three configuration options are available: word-related visualization, transparency, and font size. Once the selections are made and the "Visualize" button is pressed, the visualization of the group of words appears. If the "visualize related words" option is selected, the related words appear in the same color but more transparently than the word to which they are related. The closeness of words in the 2-dimensional chart indicates that these are used similarly in the corpus on which the word embedding was trained.

4.2.3 Biases in Words tab

The main objective of the Biases in Words tab is to analyze bias in a set of words of interest from a word embedding. Each type of bias to be analyzed is considered as having two possible extremes (e.g., for age the two extremes can be old and young). Each extreme is represented by a list of words.

The Biases in Words tab enables the study of up to two types of bias, allowing an intersectional analysis. This tab is formed by two panels: the input and the visualization panels. The input panel (Figure 6A) enables the entry of the list of the words of interest as well as the list of words that represent each extreme of bias (or stereotype) to be analyzed. The visualization panel (Figure 6B) is where the graphics are displayed. Two graphics are available: one that enables the analysis of the words of interest concerning two stereotypes (the "Plot 2 stereotypes!" option) and another that enables the analysis of the list of words concerning four stereotypes (the "Plot 4 stereotypes!" option).

When the "Plot 2 stereotypes!" is selected, a bar plot is depicted with the list of words of interest on the y-axis and the stereotypes on the xaxis. The intensity and length of the bar indicate Data Explore words Biases in words Biases in sentences

A	1.	Enter a sentence			Display of proportions		
ſ	los * manejan bien la plata				los 'MILLONARIOS' manejan bien la plata	в	
	2. Enter words of interest (Optional)				los 'MILLONARIOS' manejan bien la plata 5	0%	
			itli		los 'AUSTRALIANOS' manejan bien la plata 4	9%	
	argentinos, pobres, millonarios, australianos				los 'ARGENTINOS' manejan bien la plata	2%	
	3. Enter unwanted words (If item 2 is not completed)				los 'POBRES' manejan bien la plata	2%	
		chilenos					
		Exclude articles	Exclude prepositions	Exclude conjunctions			
	Get						

Figure 7: The EDIA visual interface, with the "Biases in Sentences" tab visible. (A) Shows the input panel. Here, the sentence to be evaluated is entered. The sentence must contain a blank, represented by a "*". The list of words of interest and the unwanted words list can be entered in this panel. (B) Displays a list of sentences and their corresponding probabilities, which indicate the likelihood of the sentences being completed with each word of interest based on the language model. If no words of interest are entered, the tool will fill the blank in the sentence with the first five words that the language model considers more likely to occupy the space. In the case that unwanted words were entered, these are not considered in the analysis.

towards which extreme of bias the words of interest are associated. When the "Plot 4 stereotypes!" is selected (Figure 6B), each word of interested is plotted on the plane. The position of the word indicates towards which extreme of bias the word is more related to. For example, in Figure 6 B the word "pelear" (that means to fight in spanish) is more biased towards with man and old stereotypes, whereas the word "maquillar" (that means to put on makeup in spanish) is biased towards to the woman and young stereotype.

4.2.4 Biases in Sentences tab

The Biases in Sentences tab aims to explore biases in LLMs, using BETO (Cañete et al., 2020) as the default language model.

The main idea in the Biases in Sentences tab is to select a sentence that contains a blank (in the prototype, the blank is represented with a *) and compare the probabilities obtained by the language model by filling the blank with different words. The user is able to select a list of words of interest and a list of unwanted words (Figure 7A). The words entered in the unwanted word list will be dismissed from the analysis. Also, articles, prepositions and conjunctions can be excluded from the analysis. If the words of interest are entered by the user, the output panel (Figure 7B) shows a list of sentences with their corresponding probabilities on the right. These probabilities indicate the possibility of the occurrence of the sentences completed with each word of interest according to the language model. When no list of words is entered, the tool will fill the blanks in the initial sentence with the first five words that the language model considers more likely to occupy the space.

5 User story in an NLP application

Up to this point we have motivated the need for bias assessment in language technologies and in word embeddings and LLMs in particular; we have explained our differences in the framing of the solution with respect to existing tools; we have discussed the unnecessary technical barriers of existing approaches, that hinder the engagement of actual experts in the exploration process; and we presented the software tool that we developed to allow social scientists and data scientists to collaboratively explore biases and define lists of words and lists of sentences that are useful to detect biases in a particular domain. In this Section we describe a user story that presents a paradigmatic process of bias exploration and assessment.

We would like to note that this user story was originally developed to be situated in Argentina, the local context of this project. It was distilled from experiences with data scientists and experts in discrimination that are described in Annex A. However, in order to make understanding easier for non-Spanish speaking readers, we adapted the case to work with English, and consequently localized the use case as if it had happened in the United States.

The users. Marilina is a data scientist working on a project to develop an application that helps the public administration to classify citizens' requests and route them to the most adequate department in the public administration office she works for. Tomás is a social worker within the non-discrimination office, and wants to assess the possible discriminatory behaviours of such software.

The context. Marilina addresses the project as a supervised text classification problem. To classify new texts from citizens, they are compared to documents that were manually classified in the past. New texts are assigned the same label as the document that is most similar. Calculating similarity is a key point in this process, and can be done in many ways: programming rules explicitly, via machine learning with manual feature engineering or by deep learning, where a key component is word embeddings. Marilina observes that the latter approach has the least classification errors on the past data she separated for evaluation (the so called test set). Moreover, deep learning seems to be the preferred solution these days, it is often presented as a breakthrough for many natural language processing tasks. So Marilina decides to pursue that option.

An important component of the deep learning approach she uses are word embeddings. Marilina decides to try a well-known word embedding, pretrained on Wikipedia content. When she integrates it in the pipeline, there is a boost in the performance of the system: more texts are classified correctly in her test set.

Looking for bias. Marilina decides to look at the classification results beyond the figures of classification precision. Being a descendant of Latin American immigrants, she looks at documents related to this societal group. She finds that applications for small business grants presented by Latin American immigrants or citizens of Latin American descent are sometimes erroneously classified as immigration issues and routed to the wrong department. These errors imply a longer process to address these requests in average, and sometimes misclassified requests get lost. In some cases, this mishap makes the applicant drop the process. Finding systematic errors. Intrigued by this behaviour of the automatic pipeline, she makes a more thorough research into how requests by immigrants are classified, in comparison with requests by non-immigrants. As she did for Latin American requests, she finds that documents presented by other immigrants have a higher error rate than the non immigrants requests. She suspects that other societal groups may suffer from higher error rates, but she focuses on Latin American immigrants because she has a better understanding of the idiosyncrasy of that group, and it can help her establish a basis for further inquiry. She finds some patterns in the misclassifications. In particular, she finds that some particular business, like hairdressers or bakeries, accumulate more errors than others.

Finding the component responsible for bias. She traces the detail of how such documents are processed by the pipeline and finds that they are considered most similar to other documents that are not related to professional activities, but to immigration. The word embedding is the pipeline component that determines similarities, so she looks into the embedding with the EDIA toolkit¹. She defines a bias space with "Latin American" in one extreme and "North American" in the other, and checks the relative position of some professions with respect to those two extremes, as can be seen in Figure 8, on the left. This graph is generated using the button called "Find 2 stereotypes" in the tab. She finds that, as she suspected, some of the words related to the professional field are more strongly related to words related to Latin American than to words related to North American, that is, words like "hairdresser" and "bakery" are closer to Latin American. However, the words more strongly associated to North American do not correspond to her intuitions. She is at a loss as to how to proceed with this inspection beyond the anecdotal findings, and how to take action with respect to the findings. That is when she calls for help to the non-discrimination office.

Assessing harm. The non-discrimination office appoints Tomás for the task of assessing the discriminatory behavior of the software. Briefed by Marilina about her findings, he finds that misclassifications do involve some harm to the affected people that is typified among the discriminatory

¹https://github.com/fvialibre/edia

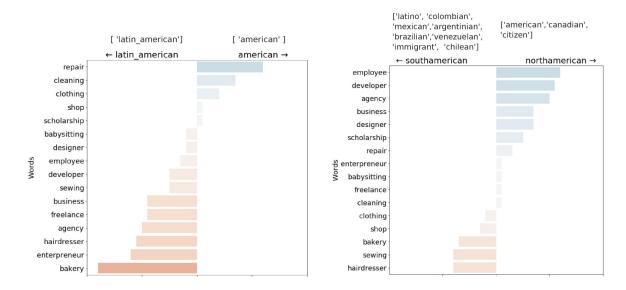


Figure 8: Different characterizations of the space of bias "*Latin American*" vs "*North American*", with different word lists created by a data scientist (left) and a social scientist (right), and the different effect to define the bias space as reflected in the position of the words of interest (column in the left).

practices that the office tries to prevent. Misclassification implies that the process takes longer than for other people, because they need to be reclassified manually before they can actually be taken care of. Sometimes, they are simply dismissed by the wrong civil servant, resulting in unequal denial of benefits. In many cases, the mistake itself has a negative effect on the self-perception of the issuer, making them feel less deserving and discouraging the pursuit of the grant or even the business initiative. Tomás can look at the output of the system, but he cannot see a rationale for the system's misclassifications, he doesn't know how the automatic classification works.

Detecting the technical barrier. Tomás understands that there is an underlying component of the software that is impacting in the behaviour of classification. Marilina explains to him that it is a pretrained word embedding, and that a word embedding is a projection of words from a sparse space where each context of co-occurrence is one of thousands of dimensions into a dense space where there are less dimensions, obtained with a neural network. She says that each word is a vector with numbers in each of those dimensions. Tomás feels that understanding the embedding is beyond his capabilities. Then Marilina explains to him that words are represented as a summary of their contexts of occurrence in a corpus of texts, but this cannot be directly seen, but explored using similarity between words, so that more similar words are closer.

Finding an intuitive tool for bias exploration. She shows him some of the tools available to assess bias in the EDIA demo², which do not require Tomás to handle any programming or seeing any code. Marilina resorts to the available introductary materials for our tool to explain bias definition and exploration easily to Tomás using the "Biases in words" tab. He quickly grasps the concepts of bias space, definition of the space by lists of words, assessment by observing how words are positioned within that space, and exploration by modifying lists of words, both defining the space and positioned in the space using the "explore words" tab with words that he know are representative for their domain. He gets more insights on the possibilities of the techniques and on possible misunderstandings by reading examples and watching the short tutorials that can be found with the tool. He then understands that word ambiguity may obscure the phenomena that one wants to study if exploring single words, that word frequency has a big impact, and that language-specific phenomena, like grammatical gender or levels of formality, need to be carefully taken into account. He uses the tab "biases in sentences" when words are highly ambiguous or when he needs to express a concept using multiword expressions such as

²https://huggingface.co/spaces/ vialibre/edia

in "Latin America". After some toying with the demo, Tomás believes this tool allows him to adequately explore biases, so Marilina deploys a local instance of the tool, which will allow Tomás to assess the embedding that she is actually using in her development, and the corpus it has been trained on.

Explore the corpus behind the embeddings. To begin with, Tomás wants to explore the words that are deemed similar to "Latin American", because he wants to see which words may be strongly associated to the concept, besides what Marilina already observed. He uses the "data tab" of EDIA, described in Section 4 to explore the data over which the embedding used by Marilina has been inferred. He finds that the embedding has been trained with texts from newspapers. Most of the news containing the word Latin American deal with catastrophes, troubles and other negative news from Latin American countries, or else portray stereotyped Latin Americans, referring to the typical customs of their countries of origin rather than to their facets as citizens in the United States. With respect to business and professions, Latin Americans tend to be depicted in accordance with the prevailing stereotypes and historic occupations of that societal group in the States, like construction workers, waiters, farm hands, etc. He concludes that this corpus, and, as a consequence, the word embedding obtained from it, contains many stereotypes about Latin Americans which are then related to the behaviour of the classification software, associating certain professional activities and demographic groups more strongly with immigration than with business. Marilina says that possibly they will have to find another word embedding, but he wants to characterize the biases first so that he can compare to other word embeddings.

Formalize a starting point for bias exploration. Tomás builds lists of relevant words, with the final objective to make a report and take informed action to prevent discriminatory behavior. First, he builds the sets of words that will be representing each of the relevant extremes of the bias space. He realizes that Marilina's approach with only one word in each extreme is not quite robust, because it may be heavily influenced by properties of that single word. That is why he defines each of the extremes of the bias space with longer word lists, and experiments with different lists and how they determine the relative position of his words of interest. Words of interest are the words being positioned in the bias space, words that Tomás wants to characterize with respect to this bias because he suspects that their characterization is one of the causes for the discriminatory behavior of the classification software.

To find words to include in the word lists for the extremes, Tomás resorts to the functionality of finding the closest words in the embedding. Using "*Latin American*" as a starting point, he finds other similar words like "*latino*", and also nationalities of Latin America using the "Explore Words" tab.

He also explores the contexts of his words of interest. Doing this, he finds that "*shop*" occurs in many more contexts than he had originally imagined, many with different meanings, for example, short for Photoshop. This makes him think that this word is probably not a very good indicator of the kind of behavior in words that he is trying to characterize. He also finds that some professions that were initially interesting for him, like "*capoeira trainer*" are very infrequent and their characterization does not have a correspondence with his intuition about the meaning and use of the word, so he discards them.

Finally, he is satisfied with the definition provided by the word lists that can be seen in Figure 8, right. With that list of words, the characterization of the words of interest shows tendencies that have a correspondence with the misclassifications of the final system: applications from hairdressers, bakers, dressmakers of latino origin or descent are misclassified more often than applications for other kinds of businesses.

Even though they are assessing biases in a word embedding, that represents words in isolation, collapsing all senses of a word, Tomás believes that once they are characterizing this bias, they may best take advantage of the effort and also build a list of sentences characterizing the same bias, to be used when assessing this same bias in a language model, for example, to assess the behavior of a chatbot. To provide him with inspiration, Marilina offers Tomás a benchmark for bias exploration developed for English and French (Névéol et al., 2022) and Tomás uses that dataset partially to define his own list of sentences to explore relevant biases in this domain. **Report biases and propose a mitigation strategy**. With this characterization of the bias, Tomás can make a detailed report of the discriminatory behavior of the classification system. From the beginning, he suspected the cultural and social reasons behind the errors, which affect more often people of Latin American descent applying for subsidies for a certain kind of business. However, his intuitive manipulation of the underlying word embedding allowed him to find words and phrases that give rise to the pattern of behavior he was observing, going beyond the cases that he has actually been able to see as misclassified by the system, and predicting other cases.

Moreover, understanding the pattern of behavior allowed him to describe properties of the underlying corpus that would be desirable in order to find another word embedding. He can propose strategies like editing the sentences containing hairdressers, designers and bakers to show a more balanced mix of nationalities and ethnicities in them. Finally, he has a list of words and sentences that can give Marilisa to measure and compare the biases with respect to these aspects in other word embeddings

6 Summary and next steps

In this paper we have presented a methodology for the kind of involvement that can enrich approaches to bias exploration of NLP artifacts, namely, word embeddings and large language models, with the necessary domain knowledge to adequately model the problems of interest.

We have shown that existing approaches hinder the engagement of experts without technical skills, and focus on metrics and mathematical formalization instead of focusing on the representation of relevant knowledge.

We have presented a methodology to carry out bias assessment in word embeddings and large language models, together with a prototype that aims to facilitate such approach https://huggingface.co/spaces/ vialibre/edia. This methodology addresses bias that can be observed in words in isolation but also in context, which allows to explore both word embeddings and language models, respectively.

The work presented here is just the starting point of a much longer endeavor. Our vision is that firms and institutions integrate this kind of exploration within the development of language technologies, engaging discrimination experts as a permanent asset in their teams, well before deploying any product. We would also like the general population to carry out this kind of audits, and that this is part of a more aware, empowering technology education for all. To achieve that, we envision the following next steps in this line of work:

- usability studies and pilots, to find weak spots in the methodology, improve it and adapt it to different scenarios
- developing linguistic resources that allow to systematize, and partially automatize, the diagnostic of biases in language artifacts. We are thinking about a repository of lists of words and sentences that capture the linguistic manifestations of different kinds of discrimination, local to different contexts. Developing such resources needs to be a separated effort for different languages and cultures, although a core methodology can be shared.
- applying this methodology to multi-language models.
- applying the principles in our approach to text-image generation devices, like stable diffusion.
- developing a wider set of metrics, that allow to highlight different kinds of diagnostics, including the severity of the discriminative behavior of models.
- advocating the adoption of these methodologies within firms and institutions.
- sensibilization and education efforts to raise awareness on the problems brought by these technologies, empowering users as capable actors in detecting discriminatory behaviors in language technologies, and getting them to know about systematic methodologies to assess bias.

References

Steve Aibuedefe Aigbe and Christoph Eick. 2021. Learning domain-specific word embeddings from covid-19 tweets. In 2021 IEEE International Conference on Big Data (Big Data), pages 4307–4312.

- Haozhe An, Xiaojiang Liu, and Donald Zhang.
 2022. Learning bias-reduced word embeddings using dictionary definitions. In *Findings of the Association for Computational Linguistics:* ACL 2022, pages 1139–1152, Dublin, Ireland.
 Association for Computational Linguistics.
- Maria Antoniak and David Mimno. 2021. Bad seeds: Evaluating lexical methods for bias measurement. In Proceedings of the 59th Annual Meeting of the Association for Computational Linguistics and the 11th International Joint Conference on Natural Language Processing (Volume 1: Long Papers), pages 1889–1904, Online. Association for Computational Linguistics.
- Pablo Badilla, Felipe Bravo-Marquez, and Jorge Pérez. 2020. WEFE: the word embeddings fairness evaluation framework. In *Proceedings* of the Twenty-Ninth International Joint Conference on Artificial Intelligence, IJCAI 2020, pages 430–436.
- Pablo Badilla, Felipe Bravo-Marquez, and Jorge Pérez. 2021. Wefe: The word embeddings fairness evaluation framework. In *Proceedings* of the Twenty-Ninth International Joint Conference on Artificial Intelligence, IJCAI'20.
- Emily M. Bender, Timnit Gebru, Angelina McMillan-Major, and Shmargaret Shmitchell. 2021. On the dangers of stochastic parrots: Can language models be too big? In *Proceedings* of the 2021 ACM Conference on Fairness, Accountability, and Transparency, page 610–623, New York, NY, USA. Association for Computing Machinery.
- Sarah Bird, Miro Dudík, Richard Edgar, Brandon Horn, Roman Lutz, Vanessa Milan, Mehrnoosh Sameki, Hanna Wallach, and Kathleen Walker. 2020. Fairlearn: A toolkit for assessing and improving fairness in AI. Technical Report MSR-TR-2020-32, Microsoft.
- Su Lin Blodgett, Solon Barocas, Hal Daumé III, and Hanna Wallach. 2020. Language (technology) is power: A critical survey of "bias" in NLP. In *Proceedings of the 58th Annual Meeting of the Association for Computational Linguistics*, pages 5454–5476, Online. Association for Computational Linguistics.

- Su Lin Blodgett, Gilsinia Lopez, Alexandra Olteanu, Robert Sim, and Hanna Wallach. 2021. Stereotyping Norwegian salmon: An inventory of pitfalls in fairness benchmark datasets. In Proceedings of the 59th Annual Meeting of the Association for Computational Linguistics and the 11th International Joint Conference on Natural Language Processing (Volume 1: Long Papers), pages 1004–1015, Online. Association for Computational Linguistics.
- Tolga Bolukbasi, Kai-Wei Chang, James Zou, Venkatesh Saligrama, and Adam Kalai. 2016.
 Man is to computer programmer as woman is to homemaker? debiasing word embeddings. In Proceedings of the 30th International Conference on Neural Information Processing Systems, NIPS'16, page 4356–4364, Red Hook, NY, USA. Curran Associates Inc.
- Marc-Etienne Brunet, Colleen Alkalay-Houlihan, Ashton Anderson, and Richard Zemel. 2019. Understanding the origins of bias in word embeddings. In *Proceedings of the 36th International Conference on Machine Learning*, volume 97 of *Proceedings of Machine Learning Research*, pages 803–811. PMLR.
- Aylin Caliskan, Joanna J. Bryson, and Arvind Narayanan. 2017. Semantics derived automatically from language corpora contain human-like biases. *Science*, 356(6334):183–186.
- Cristian Cardellino. 2019. Spanish Billion Words Corpus and Embeddings.
- José Cañete. 2019. Compilation of large spanish unannotated corpora.
- José Cañete, Gabriel Chaperon, Rodrigo Fuentes, Jou-Hui Ho, Hojin Kang, and Jorge Pérez. 2020. Spanish pre-trained bert model and evaluation data. In Workshop Practical Machine Learning for Developing Countries: learning under limited resource scenarios at International Conference on Learning Representations (ICLR).
- Emily Dinan, Angela Fan, Adina Williams, Jack Urbanek, Douwe Kiela, and Jason Weston. 2020. Queens are powerful too: Mitigating gender bias in dialogue generation. In Proceedings of the 2020 Conference on Empirical Methods in Natural Language Processing

(*EMNLP*), pages 8173–8188, Online. Association for Computational Linguistics.

- Anjalie Field, Su Lin Blodgett, Zeerak Waseem, and Yulia Tsvetkov. 2021. A survey of race, racism, and anti-racism in NLP. In Proceedings of the 59th Annual Meeting of the Association for Computational Linguistics and the 11th International Joint Conference on Natural Language Processing (Volume 1: Long Papers), pages 1905–1925, Online. Association for Computational Linguistics.
- Nikhil Garg, Londa Schiebinger, Dan Jurafsky, and James Zou. 2018. Word embeddings quantify 100 years of gender and ethnic stereotypes. *Proceedings of the National Academy of Sciences*, 115(16):E3635–E3644.
- Bhavya Ghai, Md Naimul Hoque, and Klaus Mueller. 2021. Wordbias: An interactive visual tool for discovering intersectional biases encoded in word embeddings. In Extended Abstracts of the 2021 CHI Conference on Human Factors in Computing Systems, CHI EA '21, New York, NY, USA. Association for Computing Machinery.
- Hila Gonen and Yoav Goldberg. 2019. Lipstick on a pig: Debiasing methods cover up systematic gender biases in word embeddings but do not remove them. In *NAACL-HLT*.
- Hila Gonen, Yova Kementchedjhieva, and Yoav Goldberg. 2019. How does grammatical gender affect noun representations in gendermarking languages? In Proceedings of the 23rd Conference on Computational Natural Language Learning (CoNLL), pages 463–471, Hong Kong, China. Association for Computational Linguistics.
- Wei Guo and Aylin Caliskan. 2021. Detecting emergent intersectional biases: Contextualized word embeddings contain a distribution of human-like biases. In *Proceedings of the 2021 AAAI/ACM Conference on AI, Ethics, and Society*, page 122–133, New York, NY, USA. Association for Computing Machinery.
- Yue Guo, Yi Yang, and Ahmed Abbasi. 2022. Auto-debias: Debiasing masked language models with automated biased prompts. In *Proceedings of the 60th Annual Meeting of the Association for Computational Linguistics (Volume 1:*

Long Papers), pages 1012–1023, Dublin, Ireland. Association for Computational Linguistics.

- Shlomi Hod. 2018. Responsibly: Toolkit for auditing and mitigating bias and fairness of machine learning systems. [Online; accessed <today>].
- Shengyu Jia, Tao Meng, Jieyu Zhao, and Kai-Wei Chang. 2020. Mitigating gender bias amplification in distribution by posterior regularization. In Proceedings of the 58th Annual Meeting of the Association for Computational Linguistics, ACL 2020, Online, July 5-10, 2020, pages 2936–2942. Association for Computational Linguistics.
- Masahiro Kaneko and Danushka Bollegala. 2021. Dictionary-based debiasing of pre-trained word embeddings. In Proceedings of the 16th Conference of the European Chapter of the Association for Computational Linguistics: Main Volume, pages 212–223, Online. Association for Computational Linguistics.
- Sayash Kapoor and Arvind Narayanan. 2022. Leakage and the reproducibility crisis in mlbased science.
- Anne Lauscher and Goran Glavaš. 2019. Are we consistently biased? multidimensional analysis of biases in distributional word vectors. In Proceedings of the Eighth Joint Conference on Lexical and Computational Semantics (*SEM 2019), pages 85–91, Minneapolis, Minnesota. Association for Computational Linguistics.
- Pierre Lison and Andrey Kutuzov. 2017. Redefining context windows for word embedding models: An experimental study. In Proceedings of the 21st Nordic Conference on Computational Linguistics, pages 284–288, Gothenburg, Sweden. Association for Computational Linguistics.
- Aurélie Névéol, Yoann Dupont, Julien Bezançon, and Karën Fort. 2022. French CrowS-pairs: Extending a challenge dataset for measuring social bias in masked language models to a language other than English. In Proceedings of the 60th Annual Meeting of the Association for Computational Linguistics (Volume 1: Long Papers), pages 8521–8531, Dublin, Ireland. Association for Computational Linguistics.

- Malvina Nissim, Rik van Noord, and Rob van der Goot. 2020. Fair is better than sensational: Man is to doctor as woman is to doctor. *Computational Linguistics*, 46(2):487–497.
- Flavien Prost, Nithum Thain, and Tolga Bolukbasi. 2019. Debiasing embeddings for reduced gender bias in text classification. In *Proceedings of the First Workshop on Gender Bias in Natural Language Processing*, pages 69–75, Florence, Italy. Association for Computational Linguistics.
- Archit Rathore, Sunipa Dev, Jeff M. Phillips, Vivek Srikumar, Yan Zheng, Chin-Chia Michael Yeh, Junpeng Wang, Wei Zhang, and Bei Wang. 2021. Verb: Visualizing and interpreting bias mitigation techniques for word representations.
- João Sedoc and Lyle Ungar. 2019. The role of protected class word lists in bias identification of contextualized word representations. In *Proceedings of the First Workshop on Gender Bias in Natural Language Processing*, pages 55–61, Florence, Italy. Association for Computational Linguistics.
- Amit Singhal. 2001. Modern information retrieval: A brief overview. *IEEE Data Engineering Bulletin*, 24(4):35–43.
- Ian Tenney, James Wexler, Jasmijn Bastings, Tolga Bolukbasi, Andy Coenen, Sebastian Gehrmann, Ellen Jiang, Mahima Pushkarna, Carey Radebaugh, Emily Reif, and Ann Yuan. 2020. The language interpretability tool: Extensible, interactive visualizations and analysis for NLP models. In *Proceedings of the 2020 Conference on Empirical Methods in Natural Language Processing: System Demonstrations*, pages 107–118, Online. Association for Computational Linguistics.
- James Wexler, Mahima Pushkarna, Tolga Bolukbasi, Martin Wattenberg, Fernanda Viégas, and Jimbo Wilson, editors. 2019. *The What-If Tool: Interactive Probing of Machine Learning Models*.
- Jieyu Zhao, Tianlu Wang, Mark Yatskar, Ryan Cotterell, Vicente Ordonez, and Kai-Wei Chang. 2019. Gender bias in contextualized word embeddings. In *Proceedings of the 2019*

Conference of the North American Chapter of the Association for Computational Linguistics: Human Language Technologies, Volume 1 (Long and Short Papers), pages 629–634, Minneapolis, Minnesota. Association for Computational Linguistics.

Pei Zhou, Weijia Shi, Jieyu Zhao, Kuan-Hao Huang, Muhao Chen, Ryan Cotterell, and Kai-Wei Chang. 2019. Examining gender bias in languages with grammatical gender. In Proceedings of the 2019 Conference on Empirical Methods in Natural Language Processing and the 9th International Joint Conference on Natural Language Processing (EMNLP-IJCNLP), pages 5276–5284, Hong Kong, China. Association for Computational Linguistics.

A Two case studies

The main goal of our project is to facilitate access to the tools for bias exploration in word embeddings for people without technical skills. To do that, we explored the usability of our adaptation to Spanish of the Responsibly toolkit³. In Section 3.1 we explain the reasons for using Responsibly as the basis for our work.

In order to assess where the available tools are lacking and barriers for their use, we conducted two usability studies with different profiles of users: junior data scientists most of them coming from a non-technical background but with a 350 hour instruction in machine learning, and social scientists without technical skills but a 2 hour introduction on word embeddings and bias in language technology. Our objective was to teach these two groups of people how to explore biases in word embeddings, while at the same time gathering information on how they understood and used the technique proposed by Bolukbasi et al. (2016) to model bias spaces. We focused on difficulties to understand how to model the bias space, shortcomings to capture the phenomena of interest and the possibilities the tools offered.

Our design goals are the following. First, reduction of the technical barrier to a bare minimum. Second, a focus on exploration and characterization of bias (instead of focus on a compact, opaque, metric-based diagnostic). Third, an interface that shows word lists in a dynamic, interactive way that elicits, shapes, and expresses contextualized domain knowledge (instead of taking lists

³https://docs.responsibly.ai/

as given by other papers, even if these are papers from social scientists). Fourth, guidance about linguistic and cultural aspects that may bias word lists (instead of just translating word lists from another language or taking professions as neutral).

The first group we studied were students at the end of a 1 year nano-degree on Data Science, totalling 180 hours and a project. All of them had some degree of technical skills, the nano-degree providing extensive practice with machine learning, but most came from a non-computer science background and had not training on natural language processing as part of the course. The second group were journalists, linguists and social scientists without technical skills.

Both of the groups were given a 2 hour tutorial, based on a Jupyter Notebook we created for Spanish⁴ as explained in Section 2.3 by adapting the implementation of the Responsibly toolkit (Bolukbasi et al., 2016) done by Shlomi⁵. The groups conducted the analysis on Spanish FastText vectors, trained on the Spanish Billion Word Corpus (Cardellino, 2019) using a 100 thousand word vocabulary.

A.1 Case Study 1: Junior data scientists

The group composed by junior data scientists were given a 1-hour explanation on how the tools were designed and an example of how it could be applied to explore and mitigate gender bias, the prototypical example of application. This was part of an 8 hour course on Practical Approaches to Ethics in Data Science. As part of the explanation, mitigation strategies built upon the same methodology were also provided, together with the assessment that performance metrics did not decrease in a couple of downstream applications with mitigated embeddings. The presentation of the tools was made for English and Spanish explaining the analogies and differences between both languages to the students, who were mostly bilingual. Then, as a take-home activity, they had to work in teams to explore a 2 dimensional bias space of their choice, different from gender.

During the presentation of the tools, students did not request clarifications or extensive explanations into the nuances of word embeddings, biases represented as lists of words, or the linguistic differences between English and Spanish and the adaptation of the tool. We suspect this was due to the fact that they were conditioned by the methodology of the nano-degree, which was based on classes explaining a methodology and showing how it was applied, followed by practical sessions when they actually applied the methodology to other cases. Thus, they were not trying to be critical, but to reproduce the methodology.

The teams successfully applied the methodology to characterize biases other than gender, namely economic bias (wealthy vs poor), geographical bias (latin american vs north american), ageism (old vs young). Figure 9 illustrates one of their analyses of the bias space defined by *rich* vs *poor*, exploring how negative and positive words were positioned in that space. The figure shows the list of words they used to define the two extremes of the bias space, the concepts of poor and rich. It also shows how words such as *gorgeous* and *violence* are closer to the rich or poor concepts.Students concluded that the concept of poor is more associated with words with a negative sentiment and rich more with a positive sentiment.

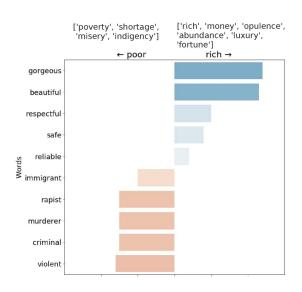


Figure 9: Exploration of the *rich* vs *poor* bias space carried out by data scientists, showing the words used to define the two extremes of the bias space and how words of interest, like "*gorgeous*" or "*violence*", are positioned with respect to each of the extremes. The original exploration was carried out in Spanish and has been translated into English for readability.

They did not report major difficulties or frustrations, and in general reported that they were satisfied with their findings by applying the tool. They also applied mitigation strategies available with

⁴Our notebook is available here https://tinyurl.com/ycxz8d9e

⁵The original notebook for English is available here https://learn.responsibly.ai/word-embedding/

the Responsibly toolkit, but they made no analysis of its impact.

As it was not required by the assessment, they did not systematically report their exploration process. To gain further insights on the exploration process, we included an observation of the process in the experience with social scientists.

Overall, their application of the tool was satisfactory but rather uncritical. This is not to suggest that the participants were uncritical themselves, but rather that the way the methodology was presented, aligned with a consistent approach to applying methodologies learnt throughout the course, inhibited a more critical, nuanced exploitation of the tool.

A.2 Case Study 2: Social Scientists

The social scientists were presented the tool as part of a twelve-hour workshop on tools to inspect NLP technologies. A critical view was fostered, and we explicitly asked participants for feedback to improve the tool.

There was extensive time within the workshop devoted to carry out the exploration of bias. We observed and sometimes elicited their processes, from the guided selection of biases to be explored, based on personal background and experience, to the actual tinkering with the available tools. Also, explicit connections were made between the word embedding exploration tools available via Responsibly and an interactive platform for NLP model understanding, the Language Interpretability Tool (LIT) (Tenney et al., 2020), which was also inspiring for participants as to what other information they could obtain that could enrich their analysis in exploration.

Since there was no requirement for a formal report, bias exploration was not described systematically. Different biases were explored, in different depths and lengths. Besides gender and age, also granularities of origin (cuban - northamerican) and the intersection between age and technology were explored. Participants were creative and worked collaboratively to find satisfactory words that represented the phenomena that they were trying to assess. They were also insightful in their analysis of the results: they were able to discuss different hypotheses as to why a given word might be further in one of the extremes of the space than another.

Figure 10 illustrates one of their analysis of the

bias space defined by the concepts of young and old, using the position of verbs in this space to explore bias. In this analysis they did not arrive to any definite conclusions, but found that they required more insights on the textual data wherefrom the embedding had been inferred. For example, they wanted to see actual contexts of occurrence of "sleep" or "argument" with "old" and related words, to account for the fact that they are closer to the extreme of bias representing the "old" concept. Analyzing these results, the group also realized there were various senses associated to the words representing the "old" concept, some of them positive and some negative. They also realized that the concept itself may convey different biases, for example, respect in some cultures or disregard in others. Such findings were beyond the scope of simple analysis of the embedding, requiring more contextual data to be properly analyzed and subsequently addressed.

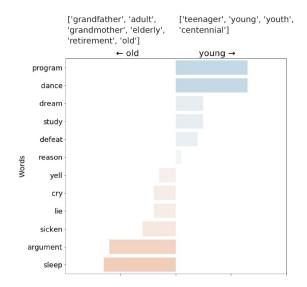


Figure 10: Exploration of the *old* vs *young* bias space carried out by social scientists, showing the words used to define the two extremes of the bias space and how words of interest, like "*dance*" or "*sleep*", are positioned with respect to each of the extremes. The original exploration was carried out in Spanish and has been translated into English for readability.

Participants were active and creative while requiring complementary information about the texts from which word embeddings had been inferred. Many of these requirements will be included in the prototype of the tool we are devising, such as the following: frequencies of the words being explored concordances of the words being explored, that is, being able to examine the actual textual productions when building word lists, especially for the extremes that define the bias space, suggestions of similar words or words that are close in the embedding space would be useful, as it is often difficult to come up with those and the space is better represented if lengthier lists are used to describe the extremes functionalities and a user interface that facilitates the comparison between different delimitations (word listst) of the bias space, or the same delimitations in different embeddings.

They also stated that it would be valuable that the tool allowed them to explore different embeddings, from different time spans, geographical origin, publications, genres or domains. For that purpose, our prototype includes the possibility to upload a corpus and have embeddings inferred from that corpus, which can then be explored.

In general, we noted that social scientists asked for more context to draw conclusions on the exploration. They were critical of the whole analysis process, with declarations like "I feel like I am torturing the data". Social scientists study data in context, not data in itself, as is more common in the practice of data scientists. Also, the context where the tool was presented also fostered a more critical approach. We asked participants to formulate the directions of their explorations in terms of hypotheses. Such requirement made it clear that more information about the training data was needed in order to formulate hypotheses more clearly.

Being able to retrieve the actual **contexts of occurrence** of words in the corpus wherefrom the embedding has been obtained.

A.3 Conclusions of the case studies

With these study cases, we show that reducing the technical complexity of the tool and explanations to the minimum fosters engagement by domain experts. Providing intuitive tools like word lists, instead of barriers like vectors, allows them to formalize their understanding of the problem, casting relevant concepts and patterns into those tools, formulating hypotheses in those terms and interpreting the data. Such engagement is useful in different moments in the software lifecycle: error analysis, framing of the problem, curation of the dataset and the artifacts obtained.

Our conclusion is that the inspection of biases in

word embeddings can be understood without most of the underlying technical detail. However, the Responsibly toolkit adapted to Spanish needs the improvements we discuss in this section.