# Fine-tuning Partition-aware Item Similarities for Efficient and Scalable Recommendation

Tianjun Wei tjwei2-c@my.cityu.edu.hk City University of Hong Kong Kowloon, Hong Kong

Jianghong Ma\* majianghong@hit.edu.cn Harbin Institute of Technology Shenzhen, China Tommy W. S. Chow eetchow@cityu.edu.hk City University of Hong Kong Kowloon, Hong Kong

#### **ABSTRACT**

Collaborative filtering (CF) is widely searched in recommendation with various types of solutions. Recent success of Graph Convolution Networks (GCN) in CF demonstrates the effectiveness of modeling high-order relationships through graphs, while repetitive graph convolution and iterative batch optimization limit their efficiency. Instead, item similarity models attempt to construct direct relationships through efficient interaction encoding. Despite their great performance, the growing item numbers result in quadratic growth in similarity modeling process, posing critical scalability problems. In this paper, we investigate the graph sampling strategy adopted in latest GCN model for efficiency improving, and identify the potential item group structure in the sampled graph. Based on this, we propose a novel item similarity model which introduces graph partitioning to restrict the item similarity modeling within each partition. Specifically, we show that the spectral information of the original graph is well in preserving global-level information. Then, it is added to fine-tune local item similarities with a new data augmentation strategy acted as partition-aware prior knowledge, jointly to cope with the information loss brought by partitioning. Experiments carried out on 4 datasets show that the proposed model outperforms state-of-the-art GCN models with 10x speed-up and item similarity models with 95% parameter storage savings.

#### **CCS CONCEPTS**

• Information systems  $\rightarrow$  Recommender systems; Collaborative filtering.

#### **KEYWORDS**

Collaborative Filtering, Recommender System, Graph Partitioning, Similarity Measuring

#### **ACM Reference Format:**

Tianjun Wei, Jianghong Ma, and Tommy W. S. Chow. 2023. Fine-tuning Partition-aware Item Similarities for Efficient and Scalable Recommendation. In *Proceedings of the ACM Web Conference 2023 (WWW '23), May 1–5, 2023, Austin, TX, USA*. ACM, New York, NY, USA, 10 pages. https://doi.org/10.1145/3543507.3583240

Permission to make digital or hard copies of all or part of this work for personal or classroom use is granted without fee provided that copies are not made or distributed for profit or commercial advantage and that copies bear this notice and the full citation on the first page. Copyrights for components of this work owned by others than the author(s) must be honored. Abstracting with credit is permitted. To copy otherwise, or republish, to post on servers or to redistribute to lists, requires prior specific permission and/or a fee. Request permissions from permissions@acm.org.

WWW '23, May 1-5, 2023, Austin, TX, USA

© 2023 Copyright held by the owner/author(s). Publication rights licensed to ACM. ACM ISBN 978-1-4503-9416-1/23/04...\$15.00 https://doi.org/10.1145/3543507.3583240

#### 1 INTRODUCTION

The rapid development of the Internet has given rise to recommender systems which focus on alleviating the information overload problem by providing personalized recommendations. The core task of recommendation is to capture user preferences through the interactions between the users and the recommended objects, i.e., the items. This task, known as collaborative filtering (CF) [10, 34], has been extensively studied in recent years by academia and industry.

A straightforward approach to achieve CF is to model the relationships for each pair of items. Historically, several studies [8, 26] attempt to estimate item relationships through adopting metrics like Cosine similarity. These non-parametric heuristic models are simple and efficient, while yielding inferior recommendation performance [7]. Subsequent studies propose item similarity models to solve an encoding problem of the user-item interaction matrix [23, 30]. Parameters learned in the encoding problem exhibit direct relationship mapping across items, enabling the generation of good-quality recommendations. Despite their effectiveness, problems are encountered when the quantity of items grows rapidly, which is occurring in today's Internet applications. The effort to model item similarities follows a quadratic growth with an increasing scale of item sets, which yields scalability problems in production environments

Since each entry in the user-item interaction matrix in CF can be naturally considered as an edge between nodes in a bipartite graph, graph convolutional networks (GCN) models [9, 33] are proposed to explore high-order user-item relationships. Through stacking multiple convolution layers of interaction bipartite graph, GCN models can capture multi-hop relationships across users and items. However, too many layers lead to high computational cost and oversmooth problems, which are argued by recent studies [20, 28]. In a recent study [20], UltraGCN is proposed to approximate infinite layer linear GCN through 1-hop user-item and 2-hop item-item relationships, demonstrating superior performance over existing GCN models. As the 2-hop item-item graph becomes much denser compared to user-item graph, UltraGCN introduces graph sampling to keep the most informative item-item pairs. Satisfactory results in UltraGCN indicate that valid information is retained by sampled item-item graph, which motivates us to further explore how it works.

To answer the question, we conduct analysis on the sampled item-item graph in UltraGCN. The investigation shows that as the number of neighbors retained in the sampled graph decreases, the algebraic connectivity of the graph gradually decreases and even becomes 0. This observation indicates that the items are divided into disconnected groups and suggests that the graph sampling

<sup>\*</sup>Corresponding author.

strategy has the potential to detect partition structures in item-item graph. To obtain a complete understanding of this phenomenon, we analyze the derivation of the sampling strategy in UltraGCN, and show that it is a local approximation of modularity maximization [22], which is commonly adopted in graph community detection [21, 29]. It naturally raises the assumption that latent partitions are located in the item set, which can be detected to benefit the item relationship modeling. When considering the reification of items in recommender systems, which typically refer to products, services, and medias with diverse characteristics, this assumption can also be justified. It provides an inspiration to identify closely related items through partitioning item-item graph to reduce the effort in similarity modeling, thus enhance the scalability of item similarity models. However, trivially adopting similarity modeling within each partition may suffer from information loss and show a trade-off between efficiency and accuracy, as neither the graph partitioning results nor the real-world training data are ideal [13]. Therefore, it is still challenging to leverage partition information for efficient and scalable item similarity modeling, while maintaining the robustness of the recommender system.

In this paper, we seek approaches to effectively leverage information in the partitioned item-item graph to address the above challenge, and finally propose a novel model called Fine-tuning Partition-aware item Similarities for efficient and scalable Recommendation (FPSR). Specifically, we investigate the spectral partitioning strategy adopted on the item-item graph, and show that the eigenvectors of graph Laplacian derived for graph partitioning are powerful in preserving inter-partition item relationships. Therefore, we include the global-level spectral information in the item similarity modeling process within each partition, allowing FPSR to maintain well recommendation capability on the entire item set with significant reduction on computational costs. Moreover, we propose a data augmentation approach to explicitly add the partition information in the encoding problem of the interaction matrix, which acts as the prior knowledge of the partition-aware similarity fine-tuning. Extensive experiments conducted on 4 realworld public datasets demonstrate better performance, efficiency and scalability of FPSR, with remarkable savings of 90% training time compared to state-of-the-art GCN models and 95% parameter storage compared to latest item similarity models on all datasets. The PyTorch implementation of our proposed FPSR model is available at: https://github.com/Joinn99/FPSR.

To summarize, the contributions in this work are listed below:

- We empirically and experimentally analyze the features and connections of the graph sampling strategy in UltraGCN and graph partitioning algorithms, and find a clear path to achieve scalable item similarity modeling by item-item graph partitioning.
- We propose a novel item similarity model for recommendation named FPSR, which performs fine-tuning of the intrapartition similarities with the leveraging of global-level information across the entire item set.
- We conduct a comprehensive experimental study on 4 realworld datasets to show the significant advantages of FPSR in terms of accuracy, efficiency, and scalability compared to the latest GCN models and item similarity models.

#### 2 INVESTIGATION OF GRAPH-BASED CF

#### 2.1 Problem Formulation

Suppose a user set  $\mathcal U$ , an item set I, and the observed interaction set  $\mathcal T=\{(u,i)|u\in\mathcal U,i\in I\}$  between users and items. For each user u, Collaborative Filtering (CF) aims to recommend top-K items from I this user has not interacted with.

#### 2.2 Graph Construction in CF

In CF task, user preferences are modeled based on their interactions with items. Here, we adopt the settings in existing methods [23, 33] to define the user-item interaction matrix  $R \in \{0,1\}^{|\mathcal{U}| \times |\bar{I}|}$  with implicit feedbacks as

$$R_{ui} = \begin{cases} 1, & \text{if interaction } (u, i) \text{ is observed,} \\ 0, & \text{otherwise.} \end{cases}$$
 (1)

As a common practice, standard normalization is applied to ensure the stability of multi-layer graph convolution. The normalized interaction matrix is defined in [15] as follows:

$$\tilde{R} = D_U^{-\frac{1}{2}} R D_I^{-\frac{1}{2}},\tag{2}$$

where  $D_I = diag(\mathbf{1}^T R)$  is the row sum of the interaction matrix R. Similarly, the column sum of R is defined as  $D_U = diag(R\mathbf{1})$ . On the other hand, the item-item adjacency matrix is also explored to identify the relationships between items. The normalized item-item adjacency matrix can be constructed as [28]:

$$\tilde{Q} = \tilde{R}^T \tilde{R}. \tag{3}$$

And the unnormalized adjacency matrix for items Q can be derived similarly.

## 2.3 Discover Group Structure in Item-item Graph

Since the item relationships in item-item graph are essentially the second-order relations in the user-item interaction graph, the item-item adjacency matrix Q is usually much denser than R. Therefore, directly adopting Q in the model training will substantially increase the time and storage complexity. To retain high training efficiency, UltraGCN [20] performs sampling in Q to keep the most informative item-item pairs. Top-k item-item pairs in the row i of Q are selected according to

$$\underset{j \in I}{\operatorname{arg\,max}} \ \omega_{ij}. \tag{4}$$

Here the weight  $\omega_{ij}$  is defined as

$$\omega_{ij} = \frac{Q_{ij}}{\sqrt{p_i}} \cdot \frac{\sqrt{p_i}}{p_i - O_{ii}},\tag{5}$$

where  $p_i = \sum_k Q_{ik}$  is the sum of i-th row in Q. This sampling strategy has been shown to be effective in improving recommendation efficiency and performance in UltraGCN. This strategy removes edges in the item-item graph, which actually follows a similar paradigm to the process of finding graph cut sets. Therefore, to explore the characteristics of the sampled item-item graph in UltraGCN, we measure the algebraic connectivity of the sampled graphs that retain different number of neighbors. The algebraic connectivity,

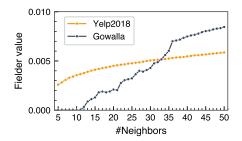


Figure 1: Algebraic connectivity (Fielder value) of the sampled item-item graph in UltraGCN.

which is also known as the Fielder value, is defined as the secondsmallest eigenvalue derived by solving the generalized eigenvalue system

$$(I - \tilde{Q})x = \lambda x. \tag{6}$$

Here, the term  $I-\tilde{Q}$  is also known as the normalized graph Laplacian matrix. Figure 1 shows the Fielder value of two datasets Yelp2018 and Gowalla on the sampled item-item graphs. As the number of neighbors sampled decreases, the connectivity of the item-item graph gradually decreases, showing a tendency to produce partitions. When the number of sampling neighbors in the Gowalla dataset is between 5 and 10 (the interval typically set in UltraGCN), the connectivity of the graph becomes 0. This illustrates that two or more groups of items appear in item-item graph and are not associated with each other. This phenomenon reveals a potential relationship between graph sampling applied to the CF task and graph partitioning techniques.

Next, we show that the graph sampling strategy in UltraGCN is a local approximation of graph partitioning. Finding a cut-set in the graph, which is known as the graph partitioning problem, has been widely searched in the graph theory. An effective approach to the graph partitioning problem is modularity maximization [22]. The modularity of an undirected weighted graph  $\mathcal{G} = \{V, \mathcal{E}\}$  is defined as

$$M(\mathcal{G}) = \frac{1}{2W} \sum_{i,j}^{\mathcal{E}} \left[ A_{ij} - \frac{d_i d_j}{2W} \right] \mathbf{1}_{c_i = c_j},\tag{7}$$

where W is the sum of all edge weights in  $\mathcal{G}$ ,  $A_{ij}$  is the edge weight between node i and node j,  $d_i$  and  $d_j$  are degrees of i and j, respectively.  $\mathbf{1}_{c_i=c_j}$  is the indicator function which equals 1 when i and j belong to the same partition and equals 0 otherwise.

Consider that there is a subgraph  $\mathcal{G}_i$  that contains node i and all its neighbors in the item-item adjacency graph. Edges exist only between node i and its neighboring nodes, where edge weights equal to  $\omega_{ij}$  defined in Eq. (5). In  $\mathcal{G}_i$ , the total edge weights W equals to the degree of node i, and the degree of the node other than node i is equal to the edge weight between it and node i. Then Eq. (7) can be simplified to

$$M(\mathcal{G}_i) = \frac{1}{2d_i} \sum_{i,j} \left[ \omega_{ij} - \frac{d_j}{2} \right] \mathbf{1}_{c_i = c_j} = \frac{1}{4d_i} \sum_{i,j} \omega_{ij} \mathbf{1}_{c_i = c_j}.$$
 (8)

Then, the graph filtering strategy Eq. (4) is equivalent to iterative modularity maximization graph partitioning in the above subgraph.

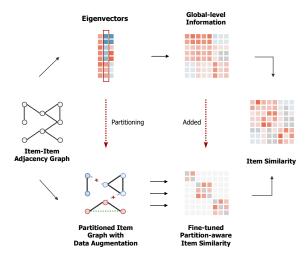


Figure 2: Illustration of the proposed FPSR model. Eigenvectors decomposed from item-item graph are adopted to partition the graph and form global-level information. Item similarities are fine-tuned within each partition to model item relationships together with global information.

In each iteration, the edge with the smallest weight will be removed until node i has k neighbors left.

The above derivation shows that graph sampling in UltraGCN is an approximation of graph partitioning. It shows that items in the recommendation task may have a group structure, which can be exploited to improve the recommendation accuracy. For this phenomenon, it is also easy to find examples in real-world scenarios, such as the cuisine of restaurants and the location of hotels. This provides the idea of achieving accurate recommendation by fine-grained modeling of the intra-group relationships in the partitioned item-item graph.

On the other hand, the results of Figure 1 show that the graph sampling strategy in UltraGCN does not always produce partitions. Also, this strategy samples a fixed number of neighbors per item, which may cause selection bias because items have varied adjacent characteristics in real-world scenarios. These limitations motivate us to explore approaches to achieve effective recommendations with partitioned item-item graph, and further propose FPSR model.

#### 3 METHODOLOGY

In this section, we propose our FPSR model as illustrated in Figure 2. We also perform a complexity analysis to show the advantages of the proposed FPSR in terms of efficiency and scalability compared to existing methods.

#### 3.1 Recursive Spectral Graph Partitioning

First, we will divide the item set I into multiple groups through graph partitioning. In Section 2.2, we discuss the Fielder value of the item-item graph, which is defined as an eigenvalue of the normalized Laplacian matrix. In graph theory, the corresponding eigenvector of the Fielder value has been proven to be a good approximation of modularity maximization graph partitioning [21].

Although this eigenvector can be derived through the eigendecomposition of  $I-\tilde{Q}$ , the high density of  $\tilde{Q}$  can easily lead to storage and efficiency problems. Instead, we can perform truncated singular value decomposition (SVD) on the highly sparse matrix  $\tilde{R}$  to find its right singular vector with the second-largest singular value, because  $\tilde{Q}$  is constructed by  $\tilde{R}^T\tilde{R}$ . Several efficient algorithms are designed to solve this problem, like Lanczos method [1] and LOBPCG [16]. Suppose v the right singular vector with second-largest singular value of  $\tilde{R}$ , which is also known as Fielder vector of  $I-\tilde{Q}$ , the partition of node i can be derived through

$$i \in \begin{cases} I_1, & sign(\mathbf{v}_i) = +1, \\ I_2, & sign(\mathbf{v}_i) = -1. \end{cases}$$

$$(9)$$

The above strategy divides the item set into two partitions without specifying the size of the partition. As the partition size will significantly affect the computational complexity of intra-partition item similarity modeling, it is usually expected to be less than a specified limit. Therefore, we introduce a size ratio  $\tau$ . When the divided item set  $I_n$  satisfies  $|I_n|/|I| \geq \tau$ , we recursively apply the graph partitioning strategy Eq. (9) to  $I_n$ . This ensures all divided item sets have limited size proportional to the entire item set. The selection of  $\tau$  will be discussed through experimental analysis in Section 4.4.3.

#### 3.2 Fine-tuning Intra-partition Item Similarities

Through recursively performing partitioning on the item-item graph, we can derive several item groups. Items within the same cluster are usually considered more closely related, so item similarity modeling within groups should be given more attention. On the other hand, the similarities between items in different partitions should not be ignored. Since the results of graph partitioning are not always ideal, the recommendation model should retain the ability to model item similarities across partitions. Therefore, it becomes a key challenge to optimize the item similarity modeling process by combining global and local relationships inside and outside the partitions.

Suppose  $C \in \mathbb{R}^{|I| \times |I|}$  is a item similarity matrix for the entire item set, a conventional learning process of C is conducted by encoding R as [30]:

$$\underset{C}{\operatorname{arg \, min}} \|R - RC\|^2 + \frac{\theta_2}{2} \|C\|_F^2, \quad s.t.diag(C) = 0, \tag{10}$$

where the diagonal zero constraint is introduced to prevent trivial solutions. Although it is feasible to simply apply this encoding problem within each partition of the item-item graph, the problems discussed above remains unresolved. Next, we show how our proposed FPSR model achieves intra-partition similarity modeling by combining global-level information in item-item graph and the prior knowledge of partitions.

3.2.1 Global-level Information. The Fielder vector derived by performing truncated SVD on  $\tilde{R}$  has acted on the item-item graph partitioning. In addition to the sign of the elements in the vector, the numerical values can also represent the similarity relationships between the corresponding nodes, which has been shown in existing research [29]. This means the global item similarity can be approximated efficiently by the outer product of the Fielder vector.

Suppose the corresponding values in Fielder vector of item i and four other items are  $\mathbf{v}_i$ ,  $\mathbf{v}_1$ ,  $\mathbf{v}_2$ ,  $\mathbf{v}_3$ , and  $\mathbf{v}_4$ , which satisfy  $\mathbf{v}_1 < \mathbf{v}_i < \mathbf{v}_2 < 0 < \mathbf{v}_3 < \mathbf{v}_4$  and  $\mathbf{v}_2 - \mathbf{v}_i > \mathbf{v}_i - \mathbf{v}_1$ . Then, the outer products of the Fielder vector have the following property:

$$\mathbf{v}_1 \mathbf{v}_i > \mathbf{v}_2 \mathbf{v}_i > 0 > \mathbf{v}_3 \mathbf{v}_i > \mathbf{v}_4 \mathbf{v}_i.$$
 (11)

It is shown that the similarities across different partitions are correctly ordered, but not always within the same partition. Item 2 has a Fielder vector value closer to item i than item 1, but it has a smaller outer product. It suggests that the Fielder vector can capture global item similarity features, especially for items between different partitions. This fits in with our objective, which is to finetune the item similarity within the partition. In addition to the Fielder vector, existing studies [21, 29] also suggest that other top eigenvectors also contain the information for partitioning, which is demonstrated by experimental analysis. Therefore, we include the top-k right singular vectors of  $\tilde{R}$  in modeling item similarities, denoted as  $V \in \mathbb{R}^{|I| \times k}$ . As shown in [3], V is the solution of the following low-rank factorization problem:

$$\underset{U,V}{\arg\min} \|\tilde{R} - UV^{T}\|_{F}^{2}, \ s.t.V^{T}V = I. \tag{12}$$

And the approximation of *R* can be derived by

$$D_{U}^{\frac{1}{2}}UV^{T}D_{I}^{\frac{1}{2}} = D_{U}^{\frac{1}{2}}U(V^{T}V)V^{T}D_{I}^{\frac{1}{2}} = RD_{I}^{-\frac{1}{2}}VV^{T}D_{I}^{\frac{1}{2}}.$$
 (13)

In FPSR, we set  $W = D_I^{-\frac{1}{2}} V V^T D_I^{\frac{1}{2}}$ , and construct the item similarity matrix as

$$C = \lambda W + S,\tag{14}$$

where S is the intra-partition similarity matrix to be fine-tuned.

3.2.2 Local Prior Knowledge of Partitions. When the graph is partitioned, the item similarity will be fine-tuned in each partition. Here, partitions can be considered as prior knowledge that excludes some less relevant items and reduces noise in similarity modeling. However, this prior knowledge does not act explicitly on the fine-tuning of intra-partition similarities, which is still based on the encoding of the interaction matrix. Here, we propose a strategy to incorporate partition information as prior knowledge. Suppose that  $\mathbf{1}_n \in \mathbb{R}^{1 \times |\mathcal{I}|}$  is an interaction vector defined as

$$\mathbf{1}_{n,i} = \begin{cases} 1, & \text{if } i \in I_n, \\ 0, & \text{otherwise.} \end{cases}$$
 (15)

Such interaction vector can be considered as a data augmentation of the original interaction matrix R, which is equivalent to a user who interacts with all items within a partition.

On the basis of Eq. (14) and the proposed local partition-aware interaction vector, we finally formulate the intra-partition similarity modeling problem as

$$\underset{S}{\operatorname{argmin}} \frac{1}{2} \|R - R(\lambda W + S)\|_{F}^{2} + \frac{\theta_{2}}{2} \|D_{I}^{\frac{1}{2}}(\lambda W + S)\|_{F}^{2}$$

$$+ \theta_{1} \|S\|_{1} + \sum_{n} \frac{\eta}{2} \|\mathbf{1}_{n}^{T} - \mathbf{1}_{n}^{T}(\lambda W + S)\|_{F}^{2}$$

$$s.t. \ diag(S) = 0, \ S \ge 0, \ S_{ij}|_{\mathcal{G}(i) \ne \mathcal{G}(j)} = 0,$$

$$(16)$$

where  $\mathcal{G}(i)$  is the partition item i assigned.  $\|D_I^{\frac{1}{2}}(\lambda W + S)\|_F^2$  is the  $l_2$  regularization term weighted by column based on the occurrence

in R. The  $l_1$  regularization term and non-negative constraint are added to learn a sparse solution with the aim of reducing the number of parameters to achieve efficient recommendations. When C is obtained, the top-K recommendations for user u is generated as

$$\underset{\text{argmax } \mathbf{r}_{u}C,}{K} \tag{17}$$

where  $\mathbf{r}_u$  is the *u*-th row of *R*.

3.2.3 Optimization. With the constraint  $S_{ij|\mathcal{G}(i)\neq\mathcal{G}(j)}=0$ , the problem Eq. (16) can be divided to several sub-problem in each partition. Here we denote the item-item similarity matrix in partition n as  $S_n$ , and S is derived by concatenation of similarity matrix in all partitions:

$$S = diag(S_1, ..., S_n). \tag{18}$$

The constraint optimization problem in a partition can be solved using the alternate direction of multiplier method (ADMM) [2, 32] by converting the problem Eq. (16) to

$$\underset{Z_{n},S_{n}}{\operatorname{argmin}} \frac{1}{2} tr(Z_{n}^{T} \hat{Q} Z_{n}) - tr((I - \lambda W_{n}) \hat{Q} Z_{n}) + \theta_{1} ||S_{n}||_{1}$$

$$s.t. \ diag(Z_{n}) = 0, \ S_{n} \geq 0, \ Z_{n} = S_{n},$$

$$(19)$$

where  $tr(\cdot)$  denotes the trace of matrix, and  $\hat{Q}$  is defined as

$$\hat{Q} = R_n^T R_n + \theta_2 D_I + \eta. \tag{20}$$

where  $W_n$  and  $R_n$  are obtained by selecting only the items of partition n in W and R respectively. Then, the updating rules of the t+1-th iteration are derived as

$$Z_{n}^{(t+1)} = (\hat{Q} + \rho I)^{-1} (\hat{Q}(I - \lambda W_{n}) + \rho (S_{n}^{(k)} - \Phi_{n}^{(k)}) - diagMat(\mu)),$$

$$S_{n}^{(t+1)} = (Z_{n}^{(t+1)} + \Phi_{n}^{(k)} - \frac{\theta_{1}}{\rho})_{+},$$

$$\Phi_{n}^{(t+1)} = \Phi_{n}^{(k)} + Z_{n}^{(t+1)} - S_{n}^{(t+1)}.$$
(21)

Here,  $\Phi_n$  is the dual variable,  $\rho$  is the hyperparameter introduced by ADMM, and  $\mu$  is the vector of the augmented Lagrange multiplier defined as

$$\mu = diag((\hat{Q} + \rho I)^{-1}(\hat{Q}(I - \lambda W_n) + \rho(S_n^{(k)} - \Phi_n^{(k)}))) \otimes diag((\hat{Q} + \rho I)^{-1}),$$
(22)

where  $\oslash$  denotes the element-wise division. When optimization is finished,  $S_n$  is returned as the item-item weight matrix for this partition. In the actual optimization process, we filter out small values in the sparse matrix  $S_n$  after the optimization to reduce the noise. Generally, setting the filtering threshold between 1e-3 and 5e-3 is found to be effective in filtering out noisy small values and has no statistically significant effect on the performance of the recommendation.

#### 3.3 Computational Complexity

Next, we conduct theoretical analysis to illustrate the major highlight of FPSR: the efficiency and scalability improvement in both time and storage brought by the graph partitioning.

The major contributions to computational complexity in FPSR are the generation of global-level similarity matrix W and the optimization of partitioned intra-partition similarity matrix S. W is generated by the top-k eigenvectors on  $\tilde{Q}$  through truncated SVD

Table 1: Statistics of datasets

Dataset	#User	#Item	#Interaction	Density
Amazon-cds	43,169	35,648	777,426	0.051%
Douban	13,024	22,347	792,062	0.272%
Yelp2018	31,668	38,048	1,561,406	0.130%
Gowalla	29,858	40,981	1,027,370	0.084%

performed on the sparse matrix  $\tilde{R}$ , yielding the computational complexity of  $O(T(k^3+k|\mathcal{T}|))$  [12, 28], where T denotes the iteration numbers and  $|\mathcal{T}|\gg k^2$  is the nonzero element numbers in R. Because only the matrix  $\tilde{R}$  is required in truncated SVD instead of  $\tilde{Q}$ , the storage cost is  $O(|\mathcal{T}|)$ . On the other hand, FPSR requires computing the first 2 eigenvectors of the item adjacency matrix at each time of partitioning. As only the first 2 eigenvalues are required, which is usually much smaller than k, its contribution to the overall computational and storage cost can be neglected.

Optimization of global item similarity like Eq. (10) requires a computational complexity of at least  $O(|\mathcal{I}|^{2.376})$  contributed by the matrix inverse [30, 32], and a storage cost of  $O(|\mathcal{I}|^2)$ . In FPSR, the optimization is performed within each partition, whose size can be explicitly limited with the hyperparameter  $\tau$ . As the maximum size of each partition is  $\tau |\mathcal{I}|$ , the upper bound of the total computational complexity is  $O(|\mathcal{I}|^{2.376}\tau^{1.376})$ , and the storage cost is  $O(|\mathcal{I}|^2\tau)$ . These are rough upper bounds that assume all partitions to be the same size  $\tau |\mathcal{I}|$ . The actual partitions produced usually have uneven sizes smaller than  $\tau |\mathcal{I}|$ , yielding lower computing and storage costs.

#### 4 EXPERIMENTS

#### 4.1 Experimental Setup

4.1.1 Datasets and Evaluation Metrics. We carry out experiments on four public datasets: Amazon-cds, Douban, Gowalla, and Yelp2018. The same data split as existing studies on CF models [9, 20, 33] is adopted to ensure a fair comparison. The statistics of all 4 datasets are summarized in Table 1. For evaluation metrics, two metrics that are popular in the evaluation of CF tasks are involved: NDCG@K and Recall@K, where K is set to 20.

4.1.2 Baselines. We compare our proposed model with several types of CF models:

- Non-parametric models: Item-KNN [8], GF-CF [28].
- MF model: MF-BPR [25].
- GCN models: LightGCN [9], UltraGCN [20], SimGCL [35].
- Item similarity models: SLIM [23], EASE [30], BISM [4].

All models are implemented and tested with RecBole [36] toolbox to ensure the fairness of performance comparison.

4.1.3 Parameter Settings. The hyperparameters of FPSR and compared baseline models are explored within their hyperparameter space. A five-fold cross-validation is performed to select the hyperparameters with the best performance in the validation set. For FPSR, we set the number of eigenvectors extracted to 256 to maintain consistency with GF-CF. The  $l_1$  and  $l_2$  regularization weights  $\theta_1$  and  $\theta_2$  are tuned in [0.1, 0.2, 0.5, 1, 2, 5],  $\lambda$  and  $\tau$  are tuned in [0.1, 0.2, 0.3, 0.4, 0.5], and  $\eta$  is tuned in [0.01, 0.1, 1]. For other baselines, we carefully tune the hyperparameters to achieve the best

	Model	ItemKNN	GF-CF	BPR	LightGCN	SimGCL	UltraGCN	EASE	SLIM	BISM	FPSR
Amazon-cds	Recall@20 NDCG@20	0.1331 0.0756	0.1350 0.0725	0.1111 0.0569	0.1346 0.0701	0.1468 0.0781	0.1487 0.0806	0.1433 0.0845	0.1460 0.0807	$\frac{0.1541}{0.0874}$	0.1576* 0.0896*
	#Parameters Training Time (s)	- 24	- 26	5.04M 268	5.04M $3.9 \times 10^4$	5.04M 526	$5.04M$ $3.3 \times 10^3$	1271M 37	73.9M 561	111M 397	3.87M 50
Yelp2018	Recall@20 NDCG@20	0.0563 0.0469	$\frac{0.0697}{0.0571}$	0.0576 0.0468	0.0653 0.0532	0.0681 0.0556	0.0683 0.0561	0.0657 0.0552	0.0644 0.0542	0.0662 0.0559	0.0703* 0.0584*
16.1p2616	#Parameters Training Time (s)	- 39	23	4.46M 208	$\begin{array}{c} 4.46M \\ 7.4 \times 10^4 \end{array}$	$4.46M$ $2.9 \times 10^3$	4.46M 617	1448M 22	$126M$ $1.1 \times 10^3$	191M 783	3.27M 35
Douban	Recall@20 NDCG@20	0.1923 0.1686	0.1719 0.1365	0.1347 0.0966	0.1571 0.1206	0.1699 0.1346	0.1925 0.1556	0.2038 0.1786	0.2002 0.1731	<b>0.2158</b> <u>0.1889</u>	0.2095 <b>0.1950</b> *
Т	#Parameters Training Time (s)	- 14	- 19	5.04M 441	$5.04M$ $2.2 \times 10^4$	$5.04M$ $2.7 \times 10^3$	$5.04M$ $5.9 \times 10^3$	499M 16	103M 226	158M 410	2.14M 33
Gowalla	Recall@20 NDCG@20	0.1246 0.0907	0.1849 0.1518	0.1627 0.1378	0.1820 0.1547	0.1762 0.1495	0.1862 <b>0.1580</b>	0.1765 0.1467	0.1699 0.1382	$0.1724 \\ 0.1443$	<b>0.1884</b> * <u>0.1566</u>
	#Parameters Training Time (s)	- 34	- 21	4.53M 147	$4.53M$ $5.2 \times 10^4$	$4.53M$ $4.4 \times 10^3$	$4.53M$ $3.8 \times 10^3$	1679M 20	$84.6M$ $1.7 \times 10^3$	127M 683	3.44M 87

Table 2: Performance comparison on 4 public datasets

In each metric, the best result is **bolded** and the runner-up is underlined. \* indicates the statistical significance of p < 0.01.

performance. To keep consistency, for MF-BPR and GCN-based models, the embedding size for users and items is set to 64, the learning rate is set to  $10^{-3}$ , and the training batch size is set to 2048. For SLIM, BISM, and FPSR, the sparsity of the learned similarity matrix cannot be set explicitly, but can be changed by adjusting the hyperparameter that controls  $l_1$  regularization. Therefore, we list the number of model parameters with the performance to make a comprehensive comparison. All sparse matrices are stored in compressed sparse row (CSR) format, which contains approximately twice the parameter numbers as the number of non-zero values (NNZ) in the sparse matrix.

#### 4.2 Performance Comparison

As the different models vary in computation and storage cost, we report the number of parameters and training time together with the evaluation metrics. All experiments are conducted on with the same Intel(R) Core(TM) i9-10900X CPU @ 3.70GHz machine with one Nvidia RTX A6000 GPU. Table 2 reports the performance comparison on 4 public datasets. Based on Table 2, the highlights are summarized as follows.

First, the proposed FPSR model achieves the overall best performance on 4 datasets. The results of statistical analysis indicate that FPSR achieves a significant improvement in all metrics of *Amazon-cds* and *Yelp2018* datasets, NDCG@20 on *Douban* dataset, and Recall@20 on *Gowalla* dataset. For Recall@20 on *Douban* dataset, FPSR achieves runner-up result with less than 10% of the parameter storage and training time compared to BISM. For NDCG@20 on *Gowalla* dataset, FPSR achieves competitive result compared to UltraGCN with 50 times faster training speed and fewer parameters.

Second, FPSR shows a strong ability to adapt to different datasets. The results in Table 2 show that the baselines perform differently in various datasets. GF-CF and GCN models (LightGCN, SimGCL and UltraGCN) significantly outperform EASE, SLIM and BISM in *Gowalla* dataset, while opposite trends are shown in *Amazon-cds* 

and *Douban* datasets. In a recent study [6], the authors discuss the selection bias of the datasets on recommendation task and cluster the publicly used datasets into different groups. Our experiments verify that this difference exists between different groups of datasets (e.g. *Amazon-cds* and *Gowalla*). Meanwhile, FPSR performs well on various groups of datasets, demonstrating the strong ability of FPSR in fitting datasets with different characteristics.

Finally, the advantage of FPSR appears more significant when considering with the number of parameters and training time. Existing GCN models are iteratively optimized by small-batch gradient descent, resulting in relatively longer training times. In contrast, learning item similarities on the entire dataset is faster, but also yields tens or even hundreds of times the growth of the training parameters. In FPSR, benefiting from the identification and discovery of partition structures in item-item graph, similarity can be fine-tuned in the local partition while retaining global-level information. As a result, the size of the similarity modeling problem can be controlled by  $\tau$ , which leads to substantial parameter storage savings compared to item similarity models, and high training speed compared to GCN models.

#### 4.3 Ablation Analysis

To validate the contribution of each component in the proposed FPSR model, we conduct experiments on 3 variants of FPSR listed as follows:

- FPSR ( $\eta = 0$ ): it removes the local prior knowledge term from the optimization problem of *S*.
- FPSR ( $\lambda = 0$ ): it removes the global information W and makes C = S, which only contains item similarities in each partition.
- FPSR ( $\theta_2 = 0$ ): it removes the  $l_2$  regularization term from the optimization problem of S.

Here we do not set  $\theta_1$  to 0 as a variant, because it is necessary to guarantee the sparsity of the learned local item-item similarity matrix in FPSR. Table 3 reports the results of the ablation analysis.

Table	3:	Ablation	analysis
-------	----	----------	----------

Dataset	Amaz	on-cds	Douban		
Metrics	Recall@20	NDCG@20	Recall@20	NDCG@20	
$\overline{\text{FPSR} (\eta = 0)}$	0.1540	0.0873	0.2046	0.1909	
FPSR $(\lambda = 0)$	0.1542	0.0887	0.2085	0.1945	
FPSR ( $\theta_2 = 0$ )	0.1539	0.0870	0.2084	0.1943	
FPSR	0.1576	0.0896	0.2095	0.1950	
Dataset	Gov	valla	Yelp2018		
Metrics	Recall@20	NDCG@20	Recall@20	NDCG@20	
FPSR $(\eta = 0)$ FPSR $(\lambda = 0)$ FPSR $(\theta_2 = 0)$	0.1883 0.1785 0.1832	<b>0.1566</b> 0.1486 0.1501	0.0702 0.0662 0.0692	0.0582 0.0556 0.0574	
FPSR	0.1884	0.1566	0.0703	0.0584	

It can be seen that FPSR consistently outperforms all variants on the test datasets. On the other hand, comparisons between variants show that different components of FPSR contribute differently on each dataset, revealing distinct sensitivity of the datasets to global and local information. FPSR( $\lambda=0$ ) shows a large performance degradation in *Gowalla* and *Yelp2018* datasets, while FPSR( $\eta=0$ ) degrades most significantly in *Douban* dataset. In *Amazon-cds* dataset, all three variants show a statistically significant performance degradation compared to the full version of FPSR. This verifies the effectiveness of the individual components in FPSR.

#### 4.4 Detailed Analysis

4.4.1 Impact of  $\lambda$  on performance. To test the impact of  $\lambda$  on FPSR, we sett it to different values between 0.1 and 0.9 with a step size of 0.1. Figure 3 shows the performance in all tested datasets. In summary, as  $\lambda$  increases, the performance of FPSR increases and then falls. FPSR maintains the best performance when setting  $\lambda$  between 0.2 and 0.6 in all datasets, while different datasets have different sensitivity to small or large values of  $\lambda$ . This phenomenon confirms the role of W in introducing global-level information to the fine-tuning of item similarities in each partition, while the effectiveness varies depending on the characteristics of the dataset.

4.4.2 Impact of  $\theta_1$  on parameter numbers. Here we explore the impact of  $\theta_1$  on the number of parameters in FPSR. Figure 4 shows the performance comparison in Yelp2018 dataset. As  $\theta_1$  gradually decreases from 2.0, the number of parameters increases due to the weakening of  $l_1$  regularization constraints. Compared to the significant change in the number of parameters, training time is hardly affected by  $\theta_1$ . At the same time, the performance of FPSR first rises and then stabilizes. This suggests that a reasonable setting of  $\theta_1$  can effectively filter the informative values in item similarity modeling, thus reducing storage costs while maintaining optimal model performance.

4.4.3 Impact of  $\tau$  on training efficiency. To verify the impact of the recursive partitioning strategy, we test FPSR model by setting  $\tau$  to different values. Figure 5 shows the results in *Gowalla* dataset. When  $\tau$  is reduced from 0.6 to 0.25, the model performance changes slightly, while the training time is significantly reduced. Continuing to decrease  $\tau$ , the performance of the model starts to decrease with a rapid increase in the number of partitions. This demonstrates

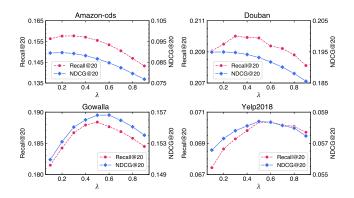


Figure 3: Performance of FPSR with different  $\lambda$ .

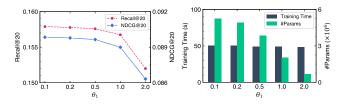


Figure 4: Impact of  $\theta_1$  on Amazon-cds dataset.

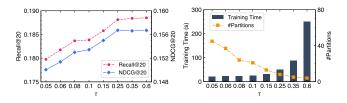


Figure 5: Impact of  $\tau$  on Gowalla dataset.

that when  $\tau$  is set appropriately, FPSR can significantly improve the training efficiency of the local item similarity fine-tuning process, while maintaining excellent recommendation performance. This observation shows that the graph partitioning strategy in FPSR brings a significant improvement in efficiency, allowing it to be superior in both speed and performance, which are the main concerns in large-scale recommender systems.

#### 4.5 Case Study

To further investigate the effect of global-level information in FPSR on the fine-tuning of local item similarity within a partition, we conduct a case study of the similarity matrix C obtained from FPSR. Figure 6 shows visualization of C and its two components W and S learned from Yelp2018 dataset, containing more than 38k items in total. In the global-level information matrix W, the diagonal blocks represent the item similarity within each partition, which correspond to the non-zero regions in S. The intra-partition similarities in W are shown to be relatively large compared to the inter-partition similarities, while both of them are varied across partitions. Correspondingly, partitions with relatively high similarity in W show high sparsity in S. This demonstrates the benefits

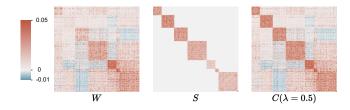


Figure 6: Visualization of W, S and C in Yelp2018 dataset.

of combining global-level information for fine-tuning local item similarity. First, the global-level information preserves item relationships across partitions, providing FPSR with the ability to perform collaborative filtering across the entire item set. Also, it can act on the local item similarity fine-tuning as prior knowledge to facilitate optimization process and reduce the parameter numbers. These factors contribute to great ability of FPSR in recommending items globally and locally within the focused partition, resulting in better performance and scalability compared to existing models.

#### 5 RELATED WORKS

#### 5.1 Collaborative Filtering

Collaborative Filtering (CF) is a widely searched problem in recommender systems. In CF, user-item interactions can be represented as several equivalent forms [20]: discrete user-item pairs, a sparse user-item interaction matrix, or a user-item bipartite graph. Different treatments of the interactions yield different types of models.

By treating CF task as a matrix completion problem in useritem interaction matrix, matrix factorization (MF) models [17, 25] are proposed to learn features of users and items as embedding vectors. Such models enable a lightweight and flexible training process by treating interactions as independent user-item pairs, but neglect the relationships between different entities. In recent years, due to the natural graphical properties of user-item interaction, Graph Convolution Network (GCN) have been widely applied to CF [9, 20, 33, 35] to learn user and embeddings through multi-layer graph convolution. In the early proposed NGCF [33], heavy designs are used in the standard GCN, including non-linear activation of feature transformation, which has been shown to be unnecessary in CF by LightGCN [9]. Subsequent work has been improved based on LightGCN, including the approximation of representation learning [20] and the introduction of contrastive learning [18, 35].

As an alternative approach to handle user-item interactions, neighborhood-based models [8] treat interactions as the features of users and items to model their similarities. Ning et al. [23] first propose sparse linear method (SLIM) to formulate item similarity modeling as an interaction encoding problem. SLIM is then followed by subsequent studies that attempt improve the performance and efficiency, including refining the optimization algorithm [32] and applying the denoising module [31]. Compared to MF and GCN models trained small-batch iterative optimization, item similarity models are usually more efficient in modeling global relationships. However, the storage cost of similarity models are highly dependent on the size of the item set, limiting their scalability in practical scenarios with increasing number of items.

#### 5.2 CF with Group Structures

In CF, users are likely to interact with items based on their own preferences and item characteristics, which can lead to the structure of groups or clusters [11]. Much of the previous research has investigated the identification of group structures in users and items for the training of embeddings [11, 14]. The derived group structures can also act on the structure learning in neural network [13] or the graph sampling in GCN [19]. Results in such studies reveal the effectiveness of clustering information in enhancing recommendation performance. However, the clustering process in these models has a limited impact on the training of embeddings, whose efficiencies are still constrained by small-batch iterative optimizations.

Instead, grouping users or items lead to direct change in the scale of the similarity modeling problem, thereby bringing more significant effect on the similarity models. Early works attempt to reduce the computational complexity in learning item similarities by applying clustering methods, but fail to capture global patterns and lead to a trade-off between performance and scalability [24, 27]. Alternatively, LorSLIM [5] and BISM [4] approximate the block diagonal attributes of item similarities in the encoding of the interaction matrix, expecting to detect latent group relationships. Although these efforts demonstrate the benefits of exploiting cluster structure with the superior performance compared to existing models like SLIM, the scalability problem still exists, because the item similarities are still modeled on the entire item set.

Different from existing works, we propose FPSR to focus on the fine-tuning of the item similarities within the partitions of item graph. Both global-level information and the prior knowledge of partitioning are involved in the local similarity modeling, bringing significant improvement in performance, efficiency and scalability compared with state-of-the-art models.

#### 6 CONCLUSION AND FUTURE WORK

In this paper, we propose a novel efficient and scalable model for recommendation named FPSR, which applies graph partitioning to item-item graphs to fine-tune item similarities within each partitions. FPSR also introduces global-level information to local similarity modeling inside each partition to cope with information loss. Also, we propose a data augmentation strategy to explicitly add partition prior knowledge in the fine-tuning of item similarities, bringing significant improvements in recommendation performance. Experimental results demonstrate the superiority of FPSR in efficiency, scalability and performance compared to state-of-the-art GCN models and item similarity models on CF tasks.

As for future work, we consider further exploring the role of item similarity models including FPSR in mitigating item popularity bias on CF task. Popularity bias of item has become popular in recent years on the studies of MF and GCN models. In contrast, in terms of item similarity models, it remains an open problem to be explored by researchers.

#### **ACKNOWLEDGMENTS**

This work was partially supported by the Research Grants Council of the Hong Kong Special Administrative Region, China (Project No. CityU 11216620), and the National Natural Science Foundation of China (Project No. 62202122).

#### REFERENCES

- James Baglama and Lothar Reichel. 2005. Augmented Implicitly Restarted Lanczos Bidiagonalization Methods. SIAM Journal on Scientific Computing 27, 1 (2005), 19–42. https://doi.org/10.1137/04060593X
- [2] Stephen Boyd, Neal Parikh, Eric Chu, Borja Peleato, and Jonathan Eckstein. 2011. Distributed Optimization and Statistical Learning via the Alternating Direction Method of Multipliers. Foundations and Trends® in Machine Learning 3, 1 (2011), 1–122. https://doi.org/10.1561/2200000016
- [3] Chao Chen, Dongsheng Li, Junchi Yan, Hanchi Huang, and Xiaokang Yang. 2021. Scalable and Explainable 1-Bit Matrix Completion via Graph Signal Learning. In Proceedings of the AAAI Conference on Artificial Intelligence, Vol. 35. 7011–7019. https://doi.org/10.1609/aaai.v35i8.16863
- [4] Yifan Chen, Yang Wang, Xiang Zhao, Jie Zou, and Maarten De Rijke. 2020. Block-Aware Item Similarity Models for Top-N Recommendation. ACM Transactions on Information Systems 38, 4, Article 42 (sep 2020), 26 pages. https://doi.org/10.1145/3411754
- [5] Yao Cheng, Liang Yin, and Yong Yu. 2014. LorSLIM: Low Rank Sparse Linear Methods for Top-N Recommendations. In 2014 IEEE International Conference on Data Mining. 90–99. https://doi.org/10.1109/ICDM.2014.112
- [6] Jin Yao Chin, Yile Chen, and Gao Cong. 2022. The Datasets Dilemma: How Much Do We Really Know About Recommendation Datasets?. In Proceedings of the Fifteenth ACM International Conference on Web Search and Data Mining (Virtual Event, AZ, USA) (WSDM '22). Association for Computing Machinery, New York, NY, USA, 141–149. https://doi.org/10.1145/3488560.3498519
- [7] Evangelia Christakopoulou and George Karypis. 2016. Local Item-Item Models For Top-N Recommendation. In Proceedings of the 10th ACM Conference on Recommender Systems (Boston, Massachusetts, USA). Association for Computing Machinery, New York, NY, USA, 67–74. https://doi.org/10.1145/2959100.2959185
- [8] Mukund Deshpande and George Karypis. 2004. Item-Based Top-N Recommendation Algorithms. ACM Transactions on Information Systems 22, 1 (Jan. 2004), 143–177. https://doi.org/10.1145/963770.963776
- [9] Xiangnan He, Kuan Deng, Xiang Wang, Yan Li, YongDong Zhang, and Meng Wang. 2020. LightGCN: Simplifying and Powering Graph Convolution Network for Recommendation. In Proceedings of the 43rd International ACM SIGIR Conference on Research and Development in Information Retrieval. Association for Computing Machinery, New York, NY, USA, 639–648. https://doi.org/10.1145/ 3397271.3401137
- [10] Xiangnan He, Lizi Liao, Hanwang Zhang, Liqiang Nie, Xia Hu, and Tat-Seng Chua. 2017. Neural Collaborative Filtering. In Proceedings of the 26th International Conference on World Wide Web (Perth, Australia). International World Wide Web Conferences Steering Committee, Republic and Canton of Geneva, CHE, 173–182. https://doi.org/10.1145/3038912.3052569
- [11] Reinhard Heckel, Michail Vlachos, Thomas Parnell, and Celestine Duenner. 2017. Scalable and Interpretable Product Recommendations via Overlapping Co-Clustering. In 2017 IEEE 33rd International Conference on Data Engineering (ICDE). 1033–1044. https://doi.org/10.1109/ICDE.2017.149
- [12] Michel Journée, Yurii Nesterov, Peter Richtárik, and Rodolphe Sepulchre. 2010. Generalized Power Method for Sparse Principal Component Analysis. *Journal of Machine Learning Research* 11, 15 (2010), 517–553.
- [13] Farhan Khawar, Leonard Poon, and Nevin L. Zhang. 2020. Learning the Structure of Auto-Encoding Recommenders. In *Proceedings of The Web Conference 2020*. Association for Computing Machinery, New York, NY, USA, 519–529. https://doi.org/10.1145/3366423.3380135
- [14] Farhan Khawar and Nevin L. Zhang. 2019. Modeling Multidimensional User Preferences for Collaborative Filtering. In 2019 IEEE 35th International Conference on Data Engineering (ICDE). 1618–1621. https://doi.org/10.1109/ICDE.2019.00156
- [15] Thomas N. Kipf and Max Welling. 2017. Semi-Supervised Classification with Graph Convolutional Networks. In Proceedings of the 5th International Conference on Learning Representations. https://doi.org/10.48550/ARXIV.1609.02907
- [16] Andrew V. Knyazev. 2001. Toward the Optimal Preconditioned Eigensolver: Locally Optimal Block Preconditioned Conjugate Gradient Method. SIAM Journal on Scientific Computing 23, 2 (2001), 517–541. https://doi.org/10.1137/ S1064827500366124
- [17] Yehuda Koren, Robert Bell, and Chris Volinsky. 2009. Matrix Factorization Techniques for Recommender Systems. Computer 42, 8 (2009), 30–37. https://doi.org/10.1109/MC.2009.263
- [18] Zihan Lin, Changxin Tian, Yupeng Hou, and Wayne Xin Zhao. 2022. Improving Graph Collaborative Filtering with Neighborhood-Enriched Contrastive Learning. In Proceedings of the ACM Web Conference 2022 (Virtual Event, Lyon, France) (WWW '22). Association for Computing Machinery, New York, NY, USA, 2320–2329. https://doi.org/10.1145/3485447.3512104
- [19] Fan Liu, Zhiyong Cheng, Lei Zhu, Zan Gao, and Liqiang Nie. 2021. Interest-Aware Message-Passing GCN for Recommendation. In Proceedings of the Web Conference 2021 (Ljubljana, Slovenia) (WWW '21). Association for Computing Machinery, New York, NY, USA, 1296–1305. https://doi.org/10.1145/3442381.3449986
- [20] Kelong Mao, Jieming Zhu, Xi Xiao, Biao Lu, Zhaowei Wang, and Xiuqiang He. 2021. UltraGCN: Ultra Simplification of Graph Convolutional Networks for

- Recommendation. In *Proceedings of the 30th ACM International Conference on Information & Knowledge Management* (Virtual Event, Queensland, Australia). Association for Computing Machinery, New York, NY, USA, 1253–1262. https://doi.org/10.1145/3459637.3482291
- [21] M. E. J. Newman. 2013. Spectral methods for community detection and graph partitioning. *Physical Review E* 88 (Oct 2013), 042822. Issue 4. https://doi.org/10. 1103/PhysRevE.88.042822
- [22] M. E. J. Newman and M. Girvan. 2004. Finding and evaluating community structure in networks. *Physical Review E* 69 (Feb 2004), 026113. Issue 2. https://doi.org/10.1103/PhysRevE.69.026113
- [23] Xia Ning and George Karypis. 2011. SLIM: Sparse Linear Methods for Top-N Recommender Systems. In 2011 IEEE 11th International Conference on Data Mining. 497–506. https://doi.org/10.1109/ICDM.2011.134
- [24] Mark O'Connor and Jon Herlocker. 1999. Clustering items for collaborative filtering. In ACM SIGIR Workshop on Recommender Systems: Algorithms and Evaluation.
- [25] Steffen Rendle, Christoph Freudenthaler, Zeno Gantner, and Lars Schmidt-Thieme. 2009. BPR: Bayesian Personalized Ranking from Implicit Feedback. In Proceedings of the Twenty-Fifth Conference on Uncertainty in Artificial Intelligence (Montreal, Quebec, Canada). AUAI Press, Arlington, Virginia, USA, 452–461. https://doi. org/10.5555/1795114.1795167
- [26] Badrul Sarwar, George Karypis, Joseph Konstan, and John Riedl. 2001. Item-Based Collaborative Filtering Recommendation Algorithms. In Proceedings of the 10th International Conference on World Wide Web (Hong Kong, Hong Kong). Association for Computing Machinery, New York, NY, USA, 285–295. https://doi.org/10.1145/371920.372071
- [27] Badrul M Sarwar, George Karypis, Joseph Konstan, and John Riedl. 2002. Recommender systems for large-scale e-commerce: Scalable neighborhood formation using clustering. In Proceedings of the fifth international conference on computer and information technology. Vol. 1, 291–324.
- [28] Yifei Shen, Yongji Wu, Yao Zhang, Caihua Shan, Jun Zhang, B. Khaled Letaief, and Dongsheng Li. 2021. How Powerful is Graph Convolution for Recommendation?. In Proceedings of the 30th ACM International Conference on Information & Knowledge Management (Virtual Event, Queensland, Australia). Association for Computing Machinery, New York, NY, USA, 1619–1629. https://doi.org/10.1145/3459637.3482264
- [29] Jianbo Shi and J. Malik. 2000. Normalized cuts and image segmentation. IEEE Transactions on Pattern Analysis and Machine Intelligence 22, 8 (2000), 888–905. https://doi.org/10.1109/34.868688
- [30] Harald Steck. 2019. Embarrassingly Shallow Autoencoders for Sparse Data. In The World Wide Web Conference (San Francisco, CA, USA). Association for Computing Machinery, New York, NY, USA, 3251–3257. https://doi.org/10.1145/3308558. 3313710
- [31] Harald Steck. 2020. Autoencoders That Don't Overfit towards the Identity. In Proceedings of the 34th International Conference on Neural Information Processing Systems (Vancouver, BC, Canada). Curran Associates Inc., Red Hook, NY, USA, Article 1644, 11 pages. https://doi.org/10.5555/3495724.3497368
- [32] Harald Steck, Maria Dimakopoulou, Nickolai Riabov, and Tony Jebara. 2020. ADMM SLIM: Sparse Recommendations for Many Users. In Proceedings of the 13th International Conference on Web Search and Data Mining (Houston, TX, USA). Association for Computing Machinery, New York, NY, USA, 555–563. https://doi.org/10.1145/3336191.3371774
- [33] Xiang Wang, Xiangnan He, Meng Wang, Fuli Feng, and Tat-Seng Chua. 2019. Neural Graph Collaborative Filtering. In Proceedings of the 42nd International ACM SIGIR Conference on Research and Development in Information Retrieval (Paris, France). Association for Computing Machinery, New York, NY, USA, 165–174. https://doi.org/10.1145/3331184.3331267
- [34] Xu Xie, Fei Sun, Xiaoyong Yang, Zhao Yang, Jinyang Gao, Wenwu Ou, and Bin Cui. 2021. Explore User Neighborhood for Real-time E-commerce Recommendation. In 2021 IEEE 37th International Conference on Data Engineering (ICDE). 2464–2475. https://doi.org/10.1109/ICDE51399.2021.00279
- [35] Junliang Yu, Hongzhi Yin, Xin Xia, Tong Chen, Lizhen Cui, and Quoc Viet Hung Nguyen. 2022. Are Graph Augmentations Necessary? Simple Graph Contrastive Learning for Recommendation. In Proceedings of the 45th International ACM SIGIR Conference on Research and Development in Information Retrieval (SIGIR '22). Association for Computing Machinery, New York, NY, USA, 1294–1303. https://doi.org/10.1145/3477495.3531937
- [36] Wayne Xin Zhao, Shanlei Mu, Yupeng Hou, Zihan Lin, Yushuo Chen, Xingyu Pan, Kaiyuan Li, Yujie Lu, Hui Wang, Changxin Tian, Yingqian Min, Zhichao Feng, Xinyan Fan, Xu Chen, Pengfei Wang, Wendi Ji, Yaliang Li, Xiaoling Wang, and Ji-Rong Wen. 2021. RecBole: Towards a Unified, Comprehensive and Efficient Framework for Recommendation Algorithms. In Proceedings of the 30th ACM International Conference on Information & Knowledge Management (CIKM '21). Association for Computing Machinery, New York, NY, USA, 4653–4664. https://doi.org/10.1145/3459637.3482016

#### A PSEUDO-CODE FOR FPSR

**Algorithm 1** Fine-tuning Partition-aware item Similarities for efficient and scalable Recommendation (FPSR)

```
Input: item set I, interaction matrix R, hyperparameters
   \lambda, \theta_1, \theta_2, \eta, \tau
Output: top-K recommended items for user u
   Function PART(I, R)
      V \leftarrow TruncatedSVD(\tilde{R})
      Derive I_1, I_2 from I through (9)
      I_P \leftarrow EmptySet()
      for I_n in \{I_1, I_2\} do
          if |\mathcal{I}_n| \geq \tau |\mathcal{I}| then
              I_P \leftarrow Merge(I_P, PART(I_n, R_n))
             I_P \leftarrow Merge(I_P, I_n)
          end if
      end for
      return I_P
   end Function
   V \leftarrow TruncatedSVD(\tilde{R})
   W \leftarrow D_I^{-\frac{1}{2}} V V^T D_I^{\frac{1}{2}}
I_P \leftarrow PART(I, R)
   S_{List} \leftarrow EmptyList()
   for I_n in I_P do
      \hat{Q} \leftarrow (20)
      for t = 1; t \le max\_iter; t + + do
          Z_n, S_n, \Phi_n \leftarrow (21)
      S_{List} \leftarrow Append(S_{List}, S_n)
   end for
   S \leftarrow (18)
   C \leftarrow (14)
   Recommend items for user u by (17)
```

### B DERIVATION OF ADMM OPTIMIZATION PROBLEM

Here, we show the full derivation of the optimization problem in Eq. (21). Consider the sub-problem in each partition of Eq. (19),

$$\underset{S_n}{\operatorname{argmin}} \frac{1}{2} \|R_n - R_n(\lambda W_n + S_n)\|_F^2 + \frac{\theta_2}{2} \|D_I(\lambda W_n + S_n)\|_F^2 + \theta_1 \|S_n\|_1 + \frac{\eta}{2} \|\mathbf{1}^T - \mathbf{1}^T (\lambda W_n + S_n)\|_F^2$$

$$s.t. \ diag(S_n) = 0,$$
(23)

Then we have

$$\underset{S_{n}}{\operatorname{argmin}} \frac{1}{2} \|R_{n} - R_{n}(\lambda W_{n} + S_{n})\|_{F}^{2} 
= \underset{S_{n}}{\operatorname{argmin}} \frac{1}{2} tr(S_{n}^{T} R_{n}^{T} R_{n} S_{n}) - tr((I - \lambda W_{n}) R_{n}^{T} R_{n} S_{n}). \tag{24}$$

Similarly, then the term  $\|\mathbf{1}^T - \mathbf{1}^T (\lambda W_n + S_n)\|_F^2$  has the same form as Eq. (24). For the weighted  $l_2$  regularization term, we have

$$\arg \min_{S_n} \|D_I^{\frac{1}{2}} (\lambda W_n + S_n)\|_F^2 
= \arg \min_{S_n} \|\lambda D_I^{\frac{1}{2}} W_n + D_I^{\frac{1}{2}} S_n - D_I\|_F^2 
= \arg \min_{S_n} \|D_I^{\frac{1}{2}} - D_I^{\frac{1}{2}} (\lambda W_n + S_n)\|_F^2,$$
(25)

such a derivation holds with the diagonal constraint  $diag(S_n) = 0$ . As the weighted  $l_2$  regularization term has the same form as Eq. (24), problem Eq. (23) can be converted to

$$\underset{S_n}{\operatorname{argmin}} \frac{1}{2} tr(S_n^T \hat{Q} S_n) - tr((I - \lambda W_n) \hat{Q} S_n) + \theta_1 ||S_n||_1$$

$$s.t. \ diag(S_n) = 0,$$
(26)

where  $\hat{Q}$  is  $R_n^T R_n + \theta_2 D_I + \eta$ . By assigning terms other than  $l_1$  regularization to the dual variable Z in ADMM, we can derive the optimization problem in Eq. (19).