Modelling ground pickup for microwave telescopes

Alexandre E. Adler^{1,*}, Adriaan J. Duivenvoorden², and Jon E. Gudmundsson¹

¹The Oskar Klein Centre, Department of Physics, Stockholm University, SE-106 91 Stockholm,

Sweden

²Joseph Henry Laboratories of Physics, Jadwin Hall, Princeton University, Princeton, NJ,

USA 08544

ABSTRACT

Microwave telescopes require an ever-increasing control of experimental systematics in their quest to measure the Cosmic Microwave Background (CMB) to exquisite levels of precision. One important systematic for ground and balloon-borne experiments is ground pickup, where beam sidelobes detect the thermal emission of the much warmer ground while the main beam is scanning the sky. This generates scan-synchronous noise in experiment timestreams, which is difficult to filter out without also deleting some of the signal from the sky. Therefore, efficient modelling of pickup can help guide the design of experiments and of analysis pipelines. In this work, we present an extension to the BEAMCONV algorithm that enables us to generate time-ordered data (TOD) from beam-convolved sky and ground maps simultaneously. We simulate ground pickup for both a ground-based experiment and a telescope attached to a stratospheric balloon. Ground templates for the balloon experiment are obtained by re-projecting satellite maps of the Earth's microwave emission.

Keywords: Cosmic Microwave Background, Scan-synchronous noise, Beam convolution, CMB Telescopes, Ground Pickup

1. INTRODUCTION

Studies of the microwave sky are crucial for cosmology. The Cosmic Microwave Background (CMB) is the oldest light in the Universe: it has been travelling towards Earth since roughly 380,000 years after the Big Bang. We observe the CMB as a nearly isotropic field of blackbody radiation of ~ $2.7 \,\mathrm{K}^{1}$ Small spatial fluctuations (anisotropies) in the blackbody temperature, of the order of a few parts per 10⁴ have been measured by several ground,^{2–5} balloon-borne^{6–8} and space-based experiments.^{9–11} These, in turn, lead to stringent constraints on the history and evolution of the Universe, both before and after the CMB's emission. In fact, the CMB underpins the consensus cosmological model, Λ CDM. Beyond the temperature anisotropies, the CMB is also partly polarised.¹² This polarisation is weaker than the temperature anisotropies, thus detecting it has proved more challenging. The polarisation state of electromagnetic radiation can be expressed using the Stokes parameters: total intensity I, the two linear polarisation directions Q and U, and circular polarisation V. Together, they form the Stokes vector (I, Q, U, V). So far no circular polarisation of cosmological origin has been observed.^{13, 14} The Q and Upolarisation can be combined into two rotationally invariant (scalar) quantities: the parity-even E-mode field and the parity-odd B-mode field.

E and B-modes are produced by a variety of processes in the CMB. For the sake of brevity and clarity, we refer the reader to 15, a recent review of the topic. We will limit ourselves to stating that the detection of primordial CMB B-mode polarisation would be strong evidence in favor of inflation,¹⁶ a proposed period of extremely rapid expansion in the first instants of the Universe. Finding solid evidence that inflation happened would have enormous consequences for cosmology and high-energy physics. It is therefore no surprise that many experiments are aiming to detect this polarisation.^{17, 18}

Advances in detector technology, cryogenics, and optical design have made microwave detectors more compact and less noisy. The extremely challenging nature of the measurement means these experiments need an exquisite control over possible sources of systematic error. The optical design, the scanning strategy, the electronics and

^{*}Send correspondence to Alexandre E. Adler, E-mail: alexandre.adler@fysik.su.se

readout chain, are all chosen with the need to minimize systematics in mind. For that reason, simulations of possible systematics are a key aspect of the design process.

A persistent systematic for ground-based and balloon-borne experiments is scan-synchronous noise (SSN). Each detector in a CMB experiment generates a timestream as an output. CMB telescopes usually scan back and forth in azimuth at a fixed or near-fixed elevation. A contaminant fixed in azimuth will thus produce spurious correlations in the noise over long periods of time as the telescope comes back to the same azimuth repeatedly.

The leading source of SSN for ground and balloon experiments is ground pickup. It results from the interaction between the telescope's beam $B(\theta, \phi)$ and the ground surrounding the telescope. The total ground pickup is the convolution between the beam and the ground. The beam for a telescope is usually strongly directional. It is decomposed into the main beam, which concentrates the quasi-totality of the power, and sidelobes, which are much weaker but extend to large angles from the beam's maximum. While the sidelobes are typically very weak, the ground is extremely warm compared to the CMB anisotropies. As a consequence, the amplitude of the coupling between telescope sidelobes and the ground can generate noise comparable in intensity to the sky signal. As the ground is fixed in the telescope's frame of reference, that noise falls under the umbrella of SSN.

Current ground based experiments typically suppress the amount of SSN that is propagated to the science products (sky maps, angular power spectra, cosmological parameter estimations) by effectively high-pass filtering the timestreams.¹⁹ If the filter frequency is higher than the frequency at which the telescope comes back at the same (az, el) position, then the correlations in the timestream associated with telescope motion will be suppressed. However, SSN is not the only cause for long-period correlations in timestreams. Indeed, large scale CMB anisotropies will lead to low-period features in experimental timestreams. Then the high-pass filter will also reduce what the experiment can learn about the large angular scales. The only observational window on *B*-mode polarisation from primordial gravitational waves is expected to be at multipoles of $\ell \sim 100$ (roughly 1.8°) or smaller. It is clear that a CMB experiment interested in probing these large angular scales will want to minimize ground pickup so it can be less aggressive with its timestream filtering.

As mentioned earlier, experiments rely on simulations to guide their design choices. In this proceeding, we present an effort to simulate timestreams for a sky signal contaminated by ground pickup. We present what is, to our knowledge, the first open source library to generate timestreams for the beam-convolved ground and sky simultaneously. In particular, we generate templates of ground emission for two types of telescopes. The first is a telescope situated in the heights of the Atacama Desert, near where the Atacama Cosmology Telescope and the future Simons Observatory are located. The second is a balloon-borne telescope whose position and altitude can change from day to day. As the balloon finds itself flying over a wide variety of terrains, we need to simulate ground templates for many different areas. To that end, we re-project satellite maps of the Earth's brightness temperature. The templates are described in Section 2. In both cases, we model the instrument as a two-lens refractor. Beams are simulated for 50 detectors. This constitutes Section 3. Beams and ground template are then convolved together using the fast convolution algorithm BEAMCONV²⁰ to generate timestreams following a set scan strategy. This constitutes Section 4 We present the results in Section 5, and discuss the next steps in Section 6.

2. GROUND MODELS

2.1 Modelling of the Atacama Desert

We place our telescope on the slopes of Cerro Toco, at the location of the current Atacama Cosmology Telescope.³ A panoramic view of the surrounding terrain can be seen in Figure 1. In that picture, a number of mountains of various heights rise over the horizon. We simplify that landscape down to a number of triangles. The ground around the experiment up to the horizon, is assumed to be a blackbody with a temperature of 300 K, which translates to a brightness temperature of $3.5 \times 10^8 \,\mu K_{CMB}$. The emission temperature of the mountains decreases with altitude at a rate of 1 °C per 100 m.




Figure 1. Ground template created from site photographs and local temperature estimates, converted to CMB brightness temperature units at 95 GHz. The temperature of the sky is set at 0 K. The highest peak, Cerro Toco, is 400 m higher than the site and a few kilometers away.

2.2 Modelling the ground for a balloon-borne experiment

Temperature does not convert to brightness temperature uniformly for different types of terrain. Since balloons will drift over enormous distances and can take very different paths, we cannot reasonably expect to model the temperature and the terrain analytically like in Section 2.1. Fortunately, there exists actual data of the Earth's brightness temperature in the microwave band. Several of the US Defense Meteorological Satellite Program (DMSP) satellites carry an instrument called SSMIS,^{21,22} which stands for Special Sensor Microwave Imager/Sounder. SSMIS measures the brightness temperature of the ground in several bands.²³ We extract maps of emission in the 91 GHz band. By combining the different scan patterns and regions to generate near-complete daily maps of the Earth's microwave temperature. The maps are projected following the HEALPIX²⁴ pixellization convention, while assuming that the Earth is spherical.

We then need to transform these Earth maps into (Az-el) maps from the telescope's point of view. An observer at an altitude z above the North Pole of a sphere will see the surface up to a co-latitude of α_{fov} :

$$\alpha_{fov} = \cos^{-1}\left(\frac{R}{R+z}\right) \,,\tag{1}$$

where R is the sphere's radius. A point on the sphere with latitude λ and longitude l, within the spherical cap of angular radius α_{fov} , will get projected in a spherical coordinate system centered on the observer:

$$\theta = \pi - \tan^{-1} \left(\frac{\sin(\pi/2 - \lambda)}{(1 - \cos(\pi/2 - \lambda)) + \frac{z}{R}} \right) , \qquad (2)$$

$$\phi = \pi - l \,, \tag{3}$$

with (θ, ϕ) the co-latitude and longitude in that new coordinate system. The choice of zero longitude is arbitrary, we impose that choice such that if our observer was instead at a latitude $\lambda = \pi/2 - \epsilon$, $\epsilon \ll 1$ and longitude 0°, $\phi = 0$ would point towards the North Pole of the sphere.

Given a position (λ, l) and an altitude z for our telescope, we rotate the Earth template such that the (λ, l) corresponds to the pole, and then project all pixels within α_{fov} using Equations 2 and 3. The resulting ground template for the telescope is then infilled up to the horizon line. A depiction of the process can be seen in Figure 2. We make the code used to generate the projection available in a public Github repository. *

3. THE TELESCOPE

Our telescope is based on the two-lens silicon refractor design presented in 25, which we already worked with in a previous proceeding.²⁶ As we are focused on the large angular scales, the design is optimized to have a wide diffraction-limited field of view (DLFOV). The telescope should have consistent performance from 30 to 350 GHz, since multi-frequency observations are needed to disentangle foregrounds. The two lenses are roughly 310 mm in diameter, with a sag of 16 mm on the primary. The axial distance from primary to secondary is

^{*}https://github.com/AERAdler/thefloorisdata

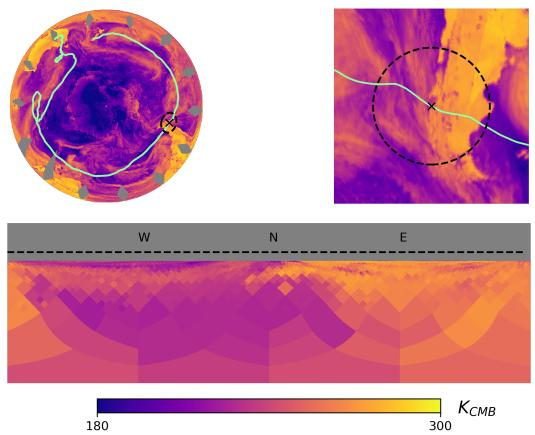


Figure 2. Top left: a map of microwave emission at 91 GHz from the Southern Hemisphere for a given day, obtained from SSMIS data. The path of the balloon is overlaid in green. Top right, example of a balloon's field of view (black circle) as it passes over the coast of Chile at an altitude of 35 km. Bottom panel: projection of the ground in the telescope's frame of reference. The dashed line indicates zero elevation, the horizon is 6° below that. Letters denote cardinal directions.

450 mm, and from secondary to the focal plane 137 mm. Accounting for lens thickness, this results in a compact telescope roughly 625 mm in length. The DLFOV is 30° up to 350 GHz. The focal plane has a diameter of 250 mm, therefore the plate scale is ~ 0.12° mm⁻¹. With a pitch size of 6 mm, this means around ~ 1300 pixels could be fit on that focal plane.

The design is simulated with the optical modelling software TICRA-Tools,²⁷ formerly GRASP. Using physical optics (PO) and the Physical Theory of Diffraction (PTD), we can simulate the propagation of radiation in the time-reversed sense, that is, from the focal plane to the far-field. We generate far-field beams for a given horn on the focal plane, modelling the radiation propagating from the horn through the secondary and the primary lenses. Scattering by a vacuum window in front of the primary lens and internal reflection in the lenses are approximated as a Lambertian source placed just in front of the primary. The total power of the Lambertian source is set to be 1% of the total beam power, in line with theory.²⁸ The effect of an absorbing forebaffle outside of the optics is approximated by an aperture in an infinite screen situated at the forebaffle's end. The Lambertian source and the beam exiting the primary lens are propagated through the aperture and to the far-field. We do not attempt to simulate the cryostat that encloses the lenses and the focal plane.

We select 50 pairs of (x,y) positions at random on the focal plane and conduct PO simulations for each of them at 95 GHz. The far-field beams are sampled on two grids: a $3^{\circ} \times 3^{\circ}$ grid samples the main beam finely, while a coarser $60^{\circ} \times 60^{\circ}$ grid enables us to probe the sidelobes. The co- and cross-polar beams in the TICRA-Tools output are converted to HEALPIX maps of the Stokes parameters (I, Q, U). Figure 3 shows the azimuthally-averaged Stokes I beam profiles at 95 GHz. Beams that are further off-axis will have comparatively more extended sidelobes as the main beam's centre moves relative to the centre of the scattering.

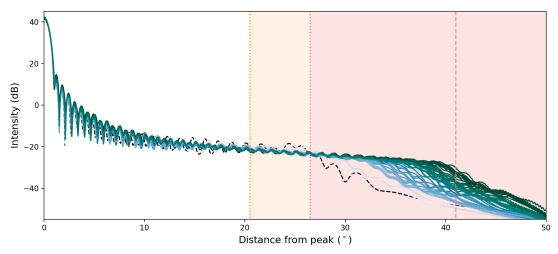


Figure 3. Azimuthally-averaged Stokes I far-field beam profile for all 50 detectors at 95 GHz. A darker color indicates greater distance from the center of the focal plane to the detector, up to 14.5° off-axis. The dashed black line represents the far-field beam profile for an on-axis detector. We distinguish a 46.5' full-width half maximum main lobe and a much weaker sidelobe. The orange outline shows parts of a beam that can intersect the ground for the ground-based experiment, with the vertical dotted line marking when a beam on the edge of the focal plane will start to see Cerro Toco. The pink outline represents the same situation for the balloon-borne telescope. The dashed pink line shows when a beam at the center of the focal plane will start to detect the ground. By coincidence, it is the same value for both telescopes.

4. CONVOLUTION, TIMESTREAMS, MAPS

The signal measured by a detector pointing at celestial coordinates (ra, dec) is the convolution of the sky signal and the beam over the full 4π sr of the sky. CMB experiments typically sample their signal several times per second, and can observe for several weeks or month. Therefore, convolution in real space for each of these measurements is computationally very costly. However, convolution in real space is equivalent to multiplication in harmonic space. The beam and sky maps can be decomposed into the spherical harmonic base, giving us two set of coefficients ($b_{\ell m}$ and $a_{\ell m}$ respectively). Multiplying these together is equivalent to convolving the sky and the beam in real space.^{29–31}

This is the motivation behind BEAMCONV, a python package that can generate streams of time-ordered data (TOD) when given the spherical harmonic coefficients and an observation schedule. Originally, BEAMCONV was developed to probe the effect of various beam systematics on our ability to reconstruct accurate sky maps and CMB power spectra. BEAMCONV uses spin-weighted spherical harmonics (SWSH) to accurately capture the polarised nature of the beam and the sky. At a given (ra, dec), the data model simulated by BEAMCONV is:³²

$$d = \sum_{\ell,m,s} \left\{ b_{\ell s}^{\tilde{I}} a_{\ell m}^{I} + b_{\ell s}^{\tilde{V}} a_{\ell m}^{V} + \frac{1}{2} \left[-2b_{\ell s}^{\tilde{P}} a_{\ell m}^{P} + 2b_{\ell s}^{\tilde{P}} - 2a_{\ell m}^{P} \right] \right\} \times \sqrt{\frac{4\pi}{2\ell + 1}} e^{-is\psi}{}_{s} Y_{\ell m}(ra, dec), \tag{4}$$

with d the measured time-ordered signal, P = Q + iU the complex form of the polarisation vector, ${}_{s}a_{\ell m}^{X}$ the SWSH coefficient for sky component X and ψ the position angle of the detector. In this work, we modified the data model, replacing the sky SWSH coefficients with those of the ground and evaluating the SWSH in (az, el) coordinates, thereby generating a ground pickup signal that gets added to the normal BEAMCONV timestreams.

To demonstrate the algorithm, we first perform a constant-elevation-scan with our 50 detectors over all 360° of azimuth with and without the Atacama-like ground template. In Figure 4, we see the difference between these two timestreams for the 'A' detector of each detector pair. The outline of the main elevation features are very visible for the several of the timestreams, with detectors that point lower in elevation picking up a larger ground signal. A representation of the focal plane is visible as the right panel in Figure 4. It is also interesting

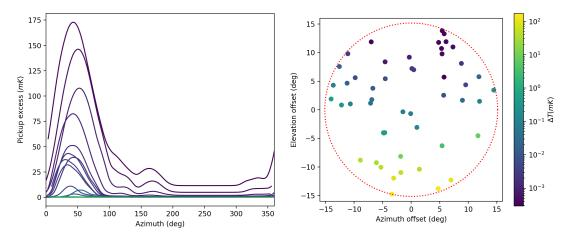


Figure 4. Left: Difference between ground-contaminated and pure sky timestreams for a full rotation in azimuth at a fixed boresight elevation of 55°. The x-axis gives the azimuth at which a particular detector is pointing. Different colors denote elevation offsets in the range $[-14.5^{\circ}, 0^{\circ}]$, with dark blue indicating the timestream of a detector pointing 14.5° lower than the boresight. All detectors pointing higher than the boresight have had their timestream colored in yellow. Right: Pointing of the 50 detector pairs: their positions have been generated at random. The color of each dot indicates the maximum difference between the two timestreams.

to notice that the azimuth of the main feature, which corresponds to pickup of the Cerro Toco peak, varies from timestream to timestream. Complexities of the beam model will therefore impact both the amplitude of pickup and its azimuthal dependence.

All ground-based CMB experiments filter their TOD in some way. Depending on the expected noise, the best filtering procedure might differ. In simulations and previous experiments, high-pass, pass-band,³² or polynomial³³ filters have been applied to TOD. In our case, we implement a first-order Butterworth high-pass filter, with the cutoff frequency set to 0.1 Hz. The TOD is then combined with detector pointing information and binned to create (I, Q, U) sky maps using a naive map-making algorithm. By differentiating output maps that follow the same scan strategy, we can gauge the effects of different modelling choices. In particular, we can look at the difference maps between scans with and without the presence of a ground template, or how well a particular filter reduces pickup.

5. RESULTS

Each of our two telescopes has its own scan strategy. The ground telescope's constant elevation scan probes a smaller area of the sky, but very deep, while the balloon experiment's scan strategy covers more than half of the celestial sphere.

The ground-based telescope performs a constant-elevation scan, alternating between two patches of the sky separated by the Galactic plane which we typically call the "Southern" and "Northern" patches. The telescope slews in azimuth between two limits at a fixed elevation at a rate of $1^{\circ} s^{-1}$, going back and forth. Every ten minutes, the telescope moves in elevation to track the motion of the original patch center. Boresight elevation is constrained between 50 and 62°. The telescope samples the sky at 50 Hz for 31 days. We show results for the Southern Patch in Figure 5. There is a large amount of pickup due to the ground, which the filter is partly successful at cutting out.

The balloon-borne telescope drifts beneath the balloon at an altitude of 35 km above sea level, following the path depicted in the top-left plot of Figure 2. The position is updated daily for a month. It rotates continuously in azimuth at a speed of 30°s^{-1} at a fixed elevation of 35° . Every hour, the direction of rotation is reversed. We make daily maps that are then co-added to give the map for the whole simulated mission. The results can be seen in Figure 6. The pickup is concentrated at positive declinations, reflecting that these can only be accessed




Figure 5. Binned Stokes I maps for the ground-based telescope in the region $-50 \le \text{ra} \le 110, -70 \le \text{dec} \le -10$. Left panel: un-filtered timestreams get binned into a map dominated by ground pickup. Towards the top of the map, a region with less pickup shows the CMB signal. Right panel: applying the high-pass filter on the timestreams gets rid of the majority of the pickup, but also suppresses large-scale CMB temperature anisotropies.

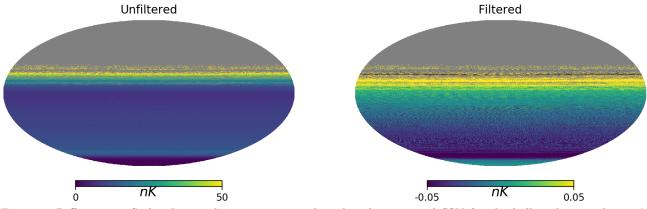


Figure 6. Difference in Stokes I maps between scans with and without ground SSN for the balloon-borne telescope's observations. The pickup is globally quite weak, and concentrated towards the northern-most declinations sampled by the telescope.

from positions lower on the horizon in the Southern Hemisphere. It is much weaker than in the ground-based simulation, in line with the observation in Figure 3 that a smaller fraction of each beam can pickup the ground emission.

6. CONCLUSION

We have presented an extension to the BEAMCONV code than enables the generation of time-ordered data from beam-convolved ground maps. We demonstrated that new extension by simulating two experimental setups, a ground-based telescope picking up thermal emission from nearby terrain and an instrument suspended from a balloon drifting through the stratosphere. In order to generate the second setup's ground templates, we also wrote a small separate program to project daily maps of microwave emission from the SSMIS satellite into ground templates in the telescope's frame of reference. Our ground templates make a number of simplifying assumptions, like the absence of a ground screen for the ground-based telescope or ignoring solar reflections and the balloon itself for the airborne instrument. While our beams were generated from a fictional telescope design, our framework can easily be adapted to simulate scan-synchronous noise for real current and future experiments. In particular, we aim to use all of BEAMCONV's current capabilities to study systematics effects for a future Ultra Long Duration Balloon CMB experiment. On top of pickup effects, we will include half-wave plate and beam non-idealities.

ACKNOWLEDGMENTS

The authors would like to thank Steven Benton, Kevin Crowley, Nadia Dachlythra and Reijo Keskitalo for productive discussions. Alexandre Adler's participation to this SPIE conference is funded by the Birger and Gurli Grundstroms research grant fund.

REFERENCES

- [1] Fixsen, D. J., "The Temperature of the Cosmic Microwave Background," ApJ 707, 916–920 (Dec. 2009).
- [2] Kovac, J., Carlstrom, J. E., Dragovan, M., Holzapfel, W. L., and Halverson, N. W., "Imaging the Cosmic Microwave Background: the Degree Angular Scale Interferometer," in [American Astronomical Society Meeting Abstracts #192], American Astronomical Society Meeting Abstracts 192, 52.13 (May 1998).
- [3] Thornton, R. J. et al., "The Atacama Cosmology Telescope: The Polarization-sensitive ACTPol Instrument," ApJS 227, 21 (Dec. 2016).
- [4] The Polarbear Collaboration, Errard, J., Ade, P. A. R., Anthony, A., Arnold, K., Aubin, F., Boettger, D., Borrill, J., Cantalupo, C., Dobbs, M. A., Flanigan, D., Ghribi, A., Halverson, N., Hazumi, M., Holzapfel, W. L., Howard, J., Hyland, P., Jaffe, A., Keating, B., Kisner, T., Kermish, Z., Lee, A. T., Linder, E., Lungu, M., Matsumura, T., Miller, N., Meng, X., Myers, M., Nishino, H., O'Brient, R., O'Dea, D., Reichardt, C., Schanning, I., Shimizu, A., Shimmin, C., Shimon, M., Spieler, H., Steinbach, B., Stompor, R., Suzuki, A., Tomaru, T., Tran, H. T., Tucker, C., Quealy, E., Richards, P. L., and Zahn, O., "The new generation CMB B-mode polarization experiment: POLARBEAR," in [*Proceedings of the XLVth Rencontres de Moriond, Cosmology*], 1 (Nov. 2010).
- [5] Ogburn, R. W., "The BICEP2 CMB polarization experiment," in [Millimeter, Submillimeter, and Far-Infrared Detectors and Instrumentation for Astronomy V], Society of Photo-Optical Instrumentation Engineers (SPIE) Conference Series 7741, 77411G (July 2010).
- [6] Crill, B. P. et al., "BOOMERANG: A Balloon-borne Millimeter-Wave Telescope and Total Power Receiver for Mapping Anisotropy in the Cosmic Microwave Background," ApJS 148, 527–541 (Oct. 2003).
- [7] Hanany, S. et al., "MAXIMA-1: A Measurement of the Cosmic Microwave Background Anisotropy on Angular Scales of 10⁻⁵," ApJ 545, L5–L9 (Dec. 2000).
- [8] Nagy, J., Optical Development for the SPIDER Balloon-Borne CMB Polarimeter, PhD thesis, Case Western Reserve University (2017).
- [9] Smoot, G. F. et al., "Structure in the COBE Differential Microwave Radiometer First-Year Maps," ApJ 396, L1 (Sept. 1992).
- [10] Bennett, C. L., Larson, D., Weiland, J. L., Jarosik, N., Hinshaw, G., Odegard, N., Smith, K. M., Hill, R. S., Gold, B., Halpern, M., Komatsu, E., Nolta, M. R., Page, L., Spergel, D. N., Wollack, E., Dunkley, J., Kogut, A., Limon, M., Meyer, S. S., Tucker, G. S., and Wright, E. L., "Nine-year Wilkinson Microwave Anisotropy Probe (WMAP) Observations: Final Maps and Results," *ApJS* **208**, 20 (Oct 2013).
- [11] Planck Collaboration, "Planck 2018 results. I. Overview and the cosmological legacy of Planck," A&A 641, A1 (Sept. 2020).
- [12] Kovac, J. M., Leitch, E. M., Pryke, C., Carlstrom, J. E., Halverson, N. W., and Holzapfel, W. L., "Detection of polarization in the cosmic microwave background using DASI," *Nature* 420, 772–787 (Dec. 2002).
- [13] Nagy, J. M., Ade, P. A. R., Amiri, M., Benton, S. J., Bergman, A. S., Bihary, R., Bock, J. J., Bond, J. R., Bryan, S. A., Chiang, H. C., Contaldi, C. R., Doré, O., Duivenvoorden, A. J., Eriksen, H. K., Farhang, M., Filippini, J. P., Fissel, L. M., Fraisse, A. A., Freese, K., Galloway, M., Gambrel, A. E., Gandilo, N. N., Ganga, K., Gudmundsson, J. E., Halpern, M., Hartley, J., Hasselfield, M., Hilton, G., Holmes, W., Hristov, V. V., Huang, Z., Irwin, K. D., Jones, W. C., Kuo, C. L., Kermish, Z. D., Li, S., Mason, P. V., Megerian, K., Moncelsi, L., Morford, T. A., Netterfield, C. B., Nolta, M., Padilla, I. L., Racine, B., Rahlin, A. S., Reintsema, C., Ruhl, J. E., Runyan, M. C., Ruud, T. M., Shariff, J. A., Soler, J. D., Song, X., Trangsrud, A., Tucker, C., Tucker, R. S., Turner, A. D., Van Der List, J. F., Weber, A. C., Wehus, I. K., Wiebe, D. V., and Young, E. Y., "A New Limit on CMB Circular Polarization from SPIDER," *ApJ* 844, 151 (Aug. 2017).

- [14] Padilla, I. L., Eimer, J. R., Li, Y., Addison, G. E., Ali, A., Appel, J. W., Bennett, C. L., Bustos, R., Brewer, M. K., Chan, M., Chuss, D. T., Cleary, J., Couto, J., Dahal, S., Denis, K., Dünner, R., Essinger-Hileman, T., Fluxá, P., Gothe, D., Haridas, S. K., Harrington, K., Iuliano, J., Karakla, J., Marriage, T. A., Miller, N. J., Núñez, C., Parker, L., Petroff, M. A., Reeves, R., Rostem, K., Stevens, R. W., Nunes Valle, D. A., Watts, D. J., Weiland, J. L., Wollack, E. J., and Xu, Z., "Two-year Cosmology Large Angular Scale Surveyor (CLASS) Observations: A Measurement of Circular Polarization at 40 GHz," *ApJ* 889, 105 (Feb. 2020).
- [15] Komatsu, E., "New physics from polarised light of the cosmic microwave background," Nature Reviews Physics 21, 732 (May 2022).
- [16] Crittenden, R., Davis, R. L., and Steinhardt, P. J., "Polarization of the Microwave Background Due to Primordial Gravitational Waves," ApJ 417, L13 (Nov 1993).
- [17] Abitbol, Maximilian H. et al., "CMB-S4 Technology Book, First Edition," arXiv e-prints 1706, arXiv:1706.02464 (June 2017).
- [18] Suzuki, A., Ade, P. A. R., Akiba, Y., Alonso, D., Arnold, K., Aumont, J., Baccigalupi, C., Barron, D., Basak, S., Beckman, S., Borrill, J., Boulanger, F., Bucher, M., Calabrese, E., Chinone, Y., Cho, S., Crill, B., Cukierman, A., Curtis, D. W., de Haan, T., Dobbs, M., Dominjon, A., Dotani, T., Duband, L., Ducout, A., Dunkley, J., Duval, J. M., Elleflot, T., Eriksen, H. K., Errard, J., Fischer, J., Fujino, T., Funaki, T., Fuskeland, U., Ganga, K., Goeckner-Wald, N., Grain, J., Halverson, N. W., Hamada, T., Hasebe, T., Hasegawa, M., Hattori, K., Hattori, M., Hayes, L., Hazumi, M., Hidehira, N., Hill, C. A., Hilton, G., Hubmayr, J., Ichiki, K., Iida, T., Imada, H., Inoue, M., Inoue, Y., Irwin, K. D., Ishino, H., Jeong, O., Kanai, H., Kaneko, D., Kashima, S., Katayama, N., Kawasaki, T., Kernasovskiy, S. A., Keskitalo, R., Kibayashi, A., Kida, Y., Kimura, K., Kisner, T., Kohri, K., Komatsu, E., Komatsu, K., Kuo, C. L., Kurinsky, N. A., Kusaka, A., Lazarian, A., Lee, A. T., Li, D., Linder, E., Maffei, B., Mangilli, A., Maki, M., Matsumura, T., Matsuura, S., Meilhan, D., Mima, S., Minami, Y., Mitsuda, K., Montier, L., Nagai, M., Nagasaki, T., Nagata, R., Nakajima, M., Nakamura, S., Namikawa, T., Naruse, M., Nishino, H., Nitta, T., Noguchi, T., Ogawa, H., Oguri, S., Okada, N., Okamoto, A., Okamura, T., Otani, C., Patanchon, G., Pisano, G., Rebeiz, G., Remazeilles, M., Richards, P. L., Sakai, S., Sakurai, Y., Sato, Y., Sato, N., Sawada, M., Segawa, Y., Sekimoto, Y., Seljak, U., Sherwin, B. D., Shimizu, T., Shinozaki, K., Stompor, R., Sugai, H., Sugita, H., Suzuki, J., Tajima, O., Takada, S., Takaku, R., Takakura, S., Takatori, S., Tanabe, D., Taylor, E., Thompson, K. L., Thorne, B., Tomaru, T., Tomida, T., Tomita, N., Tristram, M., Tucker, C., Turin, P., Tsujimoto, M., Uozumi, S., Utsunomiya, S., Uzawa, Y., Vansyngel, F., Wehus, I. K., Westbrook, B., Willer, M., Whitehorn, N., Yamada, Y., Yamamoto, R., Yamasaki, N., Yamashita, T., and Yoshida, M., "The LiteBIRD Satellite Mission: Sub-Kelvin Instrument," Journal of Low Temperature Physics 193, 1048–1056 (Dec 2018).
- [19] Poletti, D., Fabbian, G., Le Jeune, M., Peloton, J., Arnold, K., Baccigalupi, C., Barron, D., Beckman, S., Borrill, J., Chapman, S., Chinone, Y., Cukierman, A., Ducout, A., Elleflot, T., Errard, J., Feeney, S., Goeckner-Wald, N., Groh, J., Hall, G., Hasegawa, M., Hazumi, M., Hill, C., Howe, L., Inoue, Y., Jaffe, A. H., Jeong, O., Katayama, N., Keating, B., Keskitalo, R., Kisner, T., Kusaka, A., Lee, A. T., Leon, D., Linder, E., Lowry, L., Matsuda, F., Navaroli, M., Paar, H., Puglisi, G., Reichardt, C. L., Ross, C., Siritanasak, P., Stebor, N., Steinbach, B., Stompor, R., Suzuki, A., Tajima, O., Teply, G., and Whitehorn, N., "Making maps of cosmic microwave background polarization for B-mode studies: the POLARBEAR example," A&A 600, A60 (Apr. 2017).
- [20] Duivenvoorden, A. J., Gudmundsson, J. E., and Rahlin, A. S., "Full-sky beam convolution for cosmic microwave background applications," *MNRAS* 486, 5448–5467 (Jul 2019).
- [21] Bommarito, J. J., "DMSP special sensor microwave imager sounder (SSMIS)," in [Microwave Instrumentation for Remote Sensing of the Earth], Shiue, J. C., ed., Society of Photo-Optical Instrumentation Engineers (SPIE) Conference Series 1935, 230–238 (Aug. 1993).
- [22] Kunkee, D. B., Poe, G. A., Boucher, D. J., Swadley, S. D., Hong, Y., Wessel, J. E., and Uliana, E. A., "Design and Evaluation of the First Special Sensor Microwave Imager/Sounder," *IEEE Transactions on Geoscience and Remote Sensing* 46, 863–883 (Apr. 2008).
- [23] Brodzik, M. J., Long, D. G., Hardman, M. A., A. Paget, A., and Armstrong, R., "Measures calibrated enhanced-resolution passive microwave daily ease-grid 2.0 brightness temperature esdr," (2016).

- [24] Górski, K. M., Hivon, E., Banday, A. J., Wand elt, B. D., Hansen, F. K., Reinecke, M., and Bartelmann, M., "HEALPix: A Framework for High-Resolution Discretization and Fast Analysis of Data Distributed on the Sphere," ApJ 622, 759–771 (Apr 2005).
- [25] Gudmundsson, J. E., "Geometrical and physical optics analysis for mm-wavelength refractor telescopes designed to map the cosmic microwave background," *Appl. Opt.* 59, 3324 (Apr. 2020).
- [26] Adler, A. E. and Gudmundsson, J. E., "Modeling sidelobe response for ground-based mm-wavelength telescopes with the geometrical theory of diffraction," in [Society of Photo-Optical Instrumentation Engineers (SPIE) Conference Series], Society of Photo-Optical Instrumentation Engineers (SPIE) Conference Series 11453, 1145340 (Dec. 2020).
- [27] Ticra Tools User Manual, version 19.1.1, https://www.ticra.com/ (2020).
- [28] Ruze, J., "Antenna tolerance theory a review," Proceedings of the IEEE 54 (Apr. 1966).
- [29] Wandelt, B. D. and Górski, K. M., "Fast convolution on the sphere," Phys. Rev. D 63, 123002 (June 2001).
- [30] Challinor, A., Fosalba, P., Mortlock, D., Ashdown, M., Wandelt, B., and Górski, K., "All-sky convolution for polarimetry experiments," *Phys. Rev. D* 62, 123002 (Dec. 2000).
- [31] Prézeau, G. and Reinecke, M., "Algorithm for the Evaluation of Reduced Wigner Matrices," ApJS 190, 267–274 (Oct. 2010).
- [32] Duivenvoorden, A. J., Adler, A. E., Billi, M., Dachlythra, N., and Gudmundsson, J. E., "Probing frequencydependent half-wave plate systematics for CMB experiments with full-sky beam convolution simulations," MNRAS 502, 4526–4539 (Apr. 2021).
- [33] Spider Collaboration, Ade, P. A. R., Amiri, M., Benton, S. J., Bergman, A. S., Bihary, R., Bock, J. J., Bond, J. R., Bonetti, J. A., Bryan, S. A., Chiang, H. C., Contaldi, C. R., Doré, O., Duivenvoorden, A. J., Eriksen, H. K., Farhang, M., Filippini, J. P., Fraisse, A. A., Freese, K., Galloway, M., Gambrel, A. E., Gandilo, N. N., Ganga, K., Gualtieri, R., Gudmundsson, J. E., Halpern, M., Hartley, J., Hasselfield, M., Hilton, G., Holmes, W., Hristov, V. V., Huang, Z., Irwin, K. D., Jones, W. C., Karakci, A., Kuo, C. L., Kermish, Z. D., Leung, J. S. Y., Li, S., Mak, D. S. Y., Mason, P. V., Megerian, K., Moncelsi, L., Morford, T. A., Nagy, J. M., Netterfield, C. B., Nolta, M., O'Brient, R., Osherson, B., Padilla, I. L., Racine, B., Rahlin, A. S., Reintsema, C., Ruhl, J. E., Runyan, M. C., Ruud, T. M., Shariff, J. A., Shaw, E. C., Shiu, C., Soler, J. D., Song, X., Trangsrud, A., Tucker, C., Tucker, R. S., Turner, A. D., van der List, J. F., Weber, A. C., Wehus, I. K., Wen, S., Wiebe, D. V., and Young, E. Y., "A Constraint on Primordial B-modes from the First Flight of the SPIDER Balloon-borne Telescope," *ApJ* 927, 174 (Mar. 2022).