FAIVCONF: FACE ENHANCEMENT FOR AI-BASED VIDEO CONFERENCE WITH LOW BIT-RATE

Zhengang Li^{1,2}, Sheng Lin¹, Shan Liu¹, Songnan Li¹, Xue Lin², Wei Wang¹ and Wei Jiang¹

¹Tencent Media Lab, ²Northeastern University

¹{barneylin, shanl, sunnysnli, rickwang101, vwjiang}@tencent.com, @gmail.com; ²{li.zhen, xue.lin}@northeastern.edu.

ABSTRACT

Recently, high-quality video conferencing with fewer transmission bits becomes a very hot and challenging problem. We propose FAIVConf, a specially designed video compression framework for video conferencing, based on the effective neural human face generation techniques. FAIVConf brings together several designs to improve the system robustness in real video conference scenarios: face swapping to avoid artifacts in background animation; facial blurring to decrease transmission bit-rate and maintain quality of extracted facial landmarks; and dynamic source update for face view interpolation to accommodate a large range of head poses. Our method achieves significant bit-rate reduction in video conference and gives much better visual quality under the same bit-rate compared with H.264 and H.265 coding schemes.

Index Terms— AI Video Conference, Face Generation, Deep Learning

1. INTRODUCTION

There has been a growing demand for video conferencing solutions to provide stable and high-quality video communication with low latency. Due to the limited bandwidth resources, it is critical to effectively reduce the video bit-rate to ensure a smooth user experience with little transmission lag or artifacts. Traditional video coding tools such as H.264/H.265 aim at compressing general video content, which, albeit may be improved through continuous study, are suboptimal for the video conferencing scenario with its unique characteristics.

Human faces are especially important in video conferences, which usually occupy a large portion of the frames and also are the main focus of the frames. Therefore, it is particularly important to improve the compression quality of the human faces in this scenario. With the great success of the generative adversarial network (GAN), significant progress has been made in human face generation. These methods [1, 2] usually generate face images based upon face-related semantic information such as facial landmarks [3], estimated poses [4], and segmentation masks [5]. Such face-related data have a much smaller scale compared to the original frames, which makes it possible to build an extremely low bit-rate and high-quality coding framework for enhancing visual quality in video conferencing. For example, NVIDIA's video conferencing solution [6] transfers only a keypoint representation of faces, which is used to reconstruct the source frames in decoder. Although theoretically appealing, such methods suffer from several challenges in real applications, such as (complex) background generation, large differences for pose transfer, large illumination mismatch, facial occlusions, *etc.*

Targeting at robust performance in real applications, we propose FAIVConf, a video compression framework specially designed for practical video conferences. Our contribution can be summarized as follows:

First, we propose a simple yet effective facial blurring mechanism to decrease the bit-rate of transmitting the facial area while keeping the essence of facial features, since blurring can effectively reduce the blocky artifacts caused by heavy compression, which affects accuracy of facial landmark extraction. To ensure high-quality face generation with a large range of head poses in real applications, we propose a dynamic updating mechanism for the view interpolation method in the face reenactment module. Based on the above improvements, we propose the FAIVConf to reduce bit-rate and optimize the video transmission quality in the video conference scenario. Our proposed framework achieves significant bitrate reduction, *i.e.*, only 0.001875 bits per pixel for transmitting a conference video with 800×800 pixels, which is about 0.8% of streaming the original video. Compared with the commercial H.264 and H.265, our method gives much better visual quality under the same bit-rate.

2. MOTIVATION

GAN-based guided face generation enables highly efficient compression in the scenario of video conference. Guided by only facial landmarks, one can achieve optimal compression rate since only one source image and successive keypoints need to be transferred to the decoder for face generation. Such

Work done when Zhengang Li interned at Tencent Media Lab.

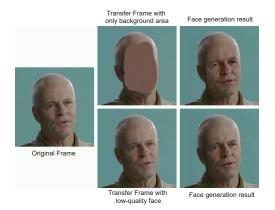


Fig. 1: Example comparison of face generation by: 1. only using the background information; 2. using both background information and a low-quality face of the original frame.

methods assumes simple clean background and limited pose difference between the source and the drive image, without significant occlusions over the face area. Unfortunately, these assumptions are often violated in practical video conference sessions, and these methods suffer from severe artifacts.

To avoid modeling unconstrained backgrounds, we need to confine the face generation only to the true face area, and compress facial and non-facial areas separately. To avoid the difficulty of face reenactment with large pose and illumination differences, we also transfer a low-quality (e.g., highly blurred) version of the original frame to guide the face generation. Fig. 1 gives an example of face generation with or without using the low-quality face area in the original frame. The face generation result with Gaussian blurred face (bottom right) can simulate the lighting condition much better than the result using only background (top right). In addition, we propose dynamic updating face view interpolation mechanism using multiple source images to further improve the robustness of the generated face with regard to flexible head pose in real video conference. One caveat here is the increased transmission overhead. The background is compressed and transferred by itself to maintain the fidelity of the video background. Since face is the main changing part in video conferences, which usually occupy the majority of bits. The background can be compressed efficiently in general. Regarding the detected face area, to reduce the transmission overhead as much as possible, we perform facial landmark extraction and face segmentation all on the decoder side, and only transfer a blurred version of an extended face area. We conduct Gaussian blur before encoding the face area to achieve a good balance between reduced bit-rate and quality of extracted landmarks. We observe that the accuracy of facial landmark extraction is quite sensitive to the blocky artifacts from compression. Gaussian blur can not only perform low-pass filtering to reduce the blocky artifacts for high compression ratio, but also lead to better bit-rate due to the blurred content.

3. THE FAIVConf FRAMEWORK

As shown in Fig. 2, the proposed FAIVConf framework mainly consists of two parts. **Encoder** and **Decoder**.

Encoding Process. Let $\{D_1, D_2, D_3...D_i...D_n\}$ be the input conference video frames (driving video) to be transferred, where D_i is the *i*-th driving frame in a total number of *n* frames. Let $\{S_1, S_2, S_3...S_m\}$ be a set of source frames which has been collected from encoder side and stored in decoder side. The goal of encoding process is to extract the feature of each frame which can be transferred with small bandwidth to decoder. The transferred feature should be enough for the decoder to generate the output video $\{O_1, O_2, O_3...O_n\}$, which is highly similar to driving video.

Specifically, we first apply face detection on the driving frame to get the bounding box of the face position B_i . Then we compute the head pose P_i and perform face segmentation in parallel. The head pose information is compared with that of each source frame to see if similar poses exist. If the answer is yes, Gaussian blur will be applied on the segmented face area to decrease the video compression load. Then, the blurred frame will be encoded by the H.265 codec, and transferred to decoder side with the face bounding box and head pose. If the answer is no, the whole frame D_i will be transferred to the decoder side directly, and the face area in B_i will be stored in decoder as a new source face.

Decoding Process. The decoding process is executed at the user terminal. After receiving the transferred data of the *i*-th driving frame, *i.e.*, the recovered frame D'_i (after H.265 decoding), the head pose P_i (expressed as Euler angles), and the face bounding box B_i , the decoder extracts both the facial landmarks L_i and the segmented face of D'_i in parallel. Then one or several source frames will be chosen to perform the face reenactment according to the head pose similarity as shown in Sec. 3. The landmarks L_i and reenacted output from the k-th source frame is represented as $O_{i(k)}$ $(1 \le k \le m)$:

$$L_i = G_l(B_i; D'_i);$$

$$O_{i(k)} = G_r(S_k; L_i)$$
(1)

where G_l and G_r are the facial landmark detector and reenactment generator, respectively. Then we compute the interpolated reenacted output O_i through face view interpolation, which will be discussed in detail in Sec. 3. Then, inpainting [7] and blending [8] will be performed to swap O_i back into the transferred driving frame D'_i within the bounding box area defined by B_i to generate the final output frame.

Dynamic source pool Update for Face View Interpolation. To overcome the difficulty of image animation posed by a large range of facial orientations in real applications, we incorporate the face view interpolation technique [1] in our framework. This method allows using multiple source frames rather than a single image to generate the face reenactment result and makes it possible to synthesize faces with different pose with little distortion. We further improve this method

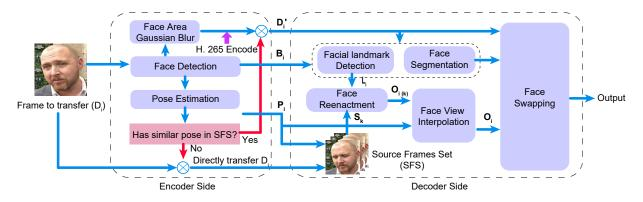


Fig. 2: The overall architecture of our proposed FAIVConf framework which is separated into encoding and decoder sides. The blue arrows indicate the data flow in the framework, and the red arrows indicate the control signals for the data flow.

by dynamically updating the source frames through the video conference session to ensure small pose differences for quality reenactment.

For the source frames set (SFS) $\{S_1, S_2, ..., S_m\}$, the corresponding Euler angles are represented as $\{e_1, e_2, ..., e_m\}$. Each angle e_j consists of yaw y_j , pitch p_j and roll r_j . We first project the Euler angle into a plane by dropping roll, *i.e.*, $\{e_{1(y,p)}, e_{2(y,p)}, ..., e_{m(y,p)}\}$, and then remove points in the angular domain that are too close to each other with a distance threshold \mathcal{L} . A mesh can be built based upon the remaining points in the angular domain by Delaunay Triangulation.

For the *i*-th driving frame with head pose P_i , its corresponding projected point in the angular domain is $e_{i(y,p)}^d$. We find the most related three source frames S_{k_1} , S_{k_2} , S_{k_3} at the vertices of the triangle which contains $e_{i(y,p)}^d$. With the barycentric coordinates $(\lambda_{k_1}, \lambda_{k_2}, \lambda_{k_3})$ of $e_{i(y,p)}^d$ in the triangle, the face view interpolation result O_i can be calculated as:

$$O_i = \sum_{r=1}^3 \lambda_{k_r} O_{i(k_r)},\tag{2}$$

where $O_{i(k_r)}$ is the reenacted output from the source frame S_{k_r} corresponding to the k_r -th vertex.

In addition, we update the set of source frames dynamically. When the projected point of a driving frame in the angular domain is not in any of the existing triangles, we only use the source frame of the closest existing vertex, and set λ as 1. If a driving frame is far from all source frames in the angular domain, *i.e.*, distances between the projected points of the driving frame and the source frames are all above a threshold \mathcal{L} , this driving frame will be added into the set of source frames and transferred to the decoder. The Delaunay Triangulation mesh will be rebuilt to include the new source frame to enable a more comprehensive range of head pose.

4. EXPERIMENTS

Experiment Setup. We used the mixed video sequences of the IJB-C [9] and Human-centric video matting [10] dataset to train our reenactment model, and used the WFLW dataset [11]

Table 1: Facial landmark detection results (NME) on original WFLW dataset and the preprocessed WFLW dataset (Gaussian blur) with test and 5 subsets: large pose, expression, illumination, makeup, and occlusion. Lower is better.

Model	Dataset	Test	Large-Pose	Expression	Illumination	Makeup	Occlusion
HRNetV2 [3]	WLFW	4.60	7.94	4.85	4.55	4.29	5.44
HRNetV2 [3]	WFLW-blur	13.22	27.15	11.81	13.50	12.33	16.24
HRNetV2-blur	WFLW	5.26	8.87	5.63	5.11	5.12	6.20
HRNetV2-blur	WFLW-blur	5.76	10.01	6.03	5.84	5.77	7.07

to train the facial landmark detector. Hopenet [4] was used as our pose estimator in our framework.

For the reenactment model training, we used two VGG-19 models [12] pretrained on VGGFace2 [13] and CelebA [14] datasets to compute the perceptual loss [15] towards face recognition and face attribute classification, respectively. This perceptual loss has been wildly used recently [1, 6]. Besides that, we also used the multi-scale GAN loss [16] and the pixelwise loss in the training process to enhance the generator's performance.

Landmark Detection of Blurred Face.

We first preprocessed the WFLW dataset with Gaussian blur within the face area to simulate the face blurring of frames transmitted between the encoder and decoder. Then, we trained HRNetV2 to extract facial landmark with the same setting in the work of [3]. As shown in Table 1, we compare the normalized mean error (NME) of HRNetV2 (Trained on original WLFW) and HRNetV2-blur (trained on blurred WLFW data). We can see that training landmark detector with blurred data can significantly decrease the NME of all the subsets in the Gaussian blur situation, and the loss is just a little higher than that of the original model on non-blurred dataset. This means that HRNetV2-blur on blurred image has the same accuracy level compared with the original model on the same image without blurring. Therefore, HRNetV2-blur is good enough to handle transmitted frames in decoder.

Performance on Conference Video. To evaluate our performance in video conference, we propose a High-resolution Talking Head (HSTH) dataset, which contains a scene where a single person is talking with high resolution up to 800×800 collected from YouTube. Our method can re-create a talking-

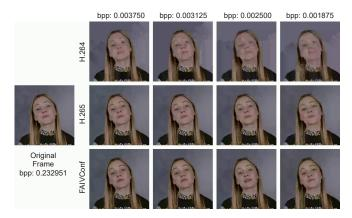


Fig. 3: Comparison of result at the same bit-rate with H.264/H. 265.



Fig. 4: Comparison of OSFV with FAIVConf under different head rotation angles. Our approach shows better performance especially when the angle is larger than 45° .

head video at decoder side based on the transmitted encoded frame. Fig 3 represents the comparison between final result of our approach with that of using commercial H.264/H.265 coding scheme directly. To ensure fair comparison, we encoded the intermediate transmitted data in FAIVConf with the same total bit-rate, i.e., the total summed bit-rate of D'_i , P_i , and B_i was equal to that of the encoded frame in H.264/H.265 coding scheme. The leftmost image is the original frame (driving frame) in encoder. On the right side, the three rows show the result of H.264/H.265 coding and FAIV-Conf. From left to right, the bit-rate of the transferred data decreases one after another. We also list the bpp (bits per pixel) of each level. Our approach achieves consistent good performance in different bit-rate levels, while H.264/H.265 shows larger compression artifact as bpp gets lower. FAIV-Conf can generate acceptable output even the transmission is only 0.001875 bbp, which is 0.8% of the original video. We test the PSNR and SSIM value on our proposed HSTH dataset. For bits per pixel with the level of 0.002, the average PSNR and SSIM achieve 26.3dB and 0.89, respectively.

Fig 4 gives the comparison between OSFV (One-shot Free-view [6]) with our framework FAIVConf. The first row shows the transferred video frames with the increasing head rotation angle from left to right. The second and third rows show the corresponding face generation results using OSFV and FAIVConf, respectively. Here, the leftmost driving frame with 0° rotation angle is used as the source image of OSFV. When the head rotation angle is small, both frameworks provide good results. However, as the angle increases, especially when it is greater than 45 degrees, the face generated by OSFV gradually deforms and becomes flattened, while FAIV-Conf can still generate high quality images which maintain the identity and fidelity similar to the original frames.

5. CONCLUSION

We introduce FAIVConf, a framework dedicated to highly efficient video compression for the video conference scenario. Compared with the commercial H.264/H.265 coding schemes, our approach achieves much better visual video quality with less transmission data. We achieve significant bit-rate reduction under similar visual quality via only 0.8% of streaming the original video in a resolution of 800×800 pixels.

6. REFERENCES

- Nirkin et al., "Fsgan: Subject agnostic face swapping and reenactment," in *ICCV*, 2019.
- [2] Siarohin et al., "First order motion model for image animation," *NeurIPS*, 2019.
- [3] Wang et al., "Deep high-resolution representation learning for visual recognition," *TPAMI*, 2020.
- [4] Ruiz et al., "Fine-grained head pose estimation without keypoints," in CVPR workshops, 2018.
- [5] Ronneberger et al., "U-net: Convolutional networks for biomedical image segmentation," in *MICCAI*, 2015.
- [6] Wang et al., "One-shot free-view neural talking-head synthesis for video conferencing," in *CVPR*, 2021.
- [7] Yeh et al., "Semantic image inpainting with deep generative models," in *CVPR*, 2017.
- [8] Wu et al., "Gp-gan: Towards realistic high-resolution image blending," in *ACMMM*, 2019.
- [9] Maze et al., "Iarpa janus benchmark-c: Face dataset and protocol," in *ICB*, 2018.
- [10] CVPR, "Human-centric video matting challenge," https://maadaa.ai/cvpr2021-human-centric-videomatting-challenge/, 2021.
- [11] Wu et al., "Look at boundary: A boundary-aware face alignment algorithm," in *CVPR*, 2018.
- [12] Simonyan et al., "Very deep convolutional networks for large-scale image recognition," *arXiv*, 2014.
- [13] Cao et al., "Vggface2: A dataset for recognising faces across pose and age," in *FG*, 2018.
- [14] Liu et al., "Large-scale celebfaces attributes (celeba) dataset," *Retrieved August*, 2018.
- [15] Johnson et al., "Perceptual losses for real-time style transfer and super-resolution," in *ECCV*, 2016.
- [16] Wang et al., "Few-shot video-to-video synthesis," *arXiv*, 2019.