# STVGFormer: Spatio-Temporal Video Grounding with Static-Dynamic Cross-Modal Understanding

Zihang Lin<sup>1</sup>, Chaolei Tan<sup>1</sup>, Jian-Fang Hu<sup>1,3,\*</sup>, Zhi Jin<sup>1</sup>, Tiancai Ye<sup>2</sup>, Wei-Shi Zheng<sup>1</sup>

<sup>1</sup>Sun Yat-sen University, Guangzhou, China

<sup>2</sup>Tencent, Guangzhou, China

<sup>3</sup>Guangdong Province Key Laboratory of Information Security Technology, Guangzhou, China

{linzh59,tanchlei}@mail2.sysu.edu.cn,{hujf5,jinzh26}@mail.sysu.edu.cn,tiancaiye@tencent.com,wszheng@ieee.org

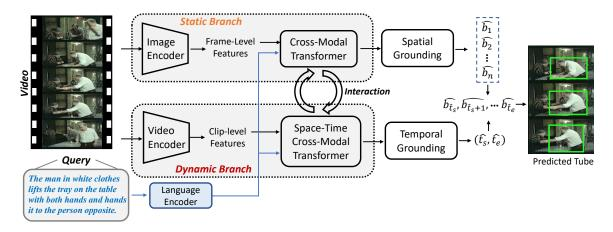


Figure 1: An overview of the proposed framework. Our framework mainly consists of a static branch and a dynamic branch. The static branch learns to predict the spatial location (i.e., bounding boxes  $\hat{b_1}, \hat{b_2}, ..., \hat{b_n}$ ) of the target object according to static cues like human appearance. The dynamic branch learns to predict the starting and ending time  $(\hat{t_s}, \hat{t_e})$  for the target moment according to dynamic cues like human action. We further devise a static-dynamic interaction block which enables the two branches to query useful and complementary information from the opposite branch.

#### ABSTRACT

In this technical report, we introduce our solution to human-centric spatio-temporal video grounding task. We propose a concise and effective framework named STVGFormer, which models spatiotemporal visual-linguistic dependencies with a static branch and a dynamic branch. The static branch performs cross-modal understanding in a single frame and learns to localize the target object spatially according to intra-frame visual cues like object appearances. The dynamic branch performs cross-modal understanding across multiple frames. It learns to predict the starting and ending time of the target moment according to dynamic visual cues like motions. Both the static and dynamic branches are designed as cross-modal transformers. We further design a novel static-dynamic interaction block to enable the static and dynamic branches to transfer useful and complementary information from each other, which is shown to be effective to improve the prediction on hard cases. Our proposed method achieved 39.6% vIoU and won the first place in the HC-STVG track of the 4th Person in Context Challenge.

## **CCS CONCEPTS**

• Computing methodologies  $\rightarrow$  Visual content-based indexing and retrieval; Scene understanding.

## **KEYWORDS**

spatio-temporal video grounding, cross-modal learning

#### 1 MFTHOD

Human-centric spatio-temporal video grounding (HCSTVG) task [5] aims to localize the target person spatially and temporally according to a language query. We propose a framework named STVG-Former to tackle this problem. As illustrated in Figure 1, our framework mainly consists of a static branch and a dynamic branch to model static and dynamic visual-linguistic dependencies for complete cross-modal understanding. The static branch performs cross-modal understanding for static contextual information, i.e., finding the target person that matches the query text in a still frame according to static visual cues, like appearance which is important for achieving accurate spatial grounding. The dynamic branch performs cross-modal understanding for dynamic contextual information, i.e., finding the temporal moment that best matches the query sentence according to dynamic visual cues, like action which is important for achieving accurate temporal grounding. In order to enable information transition between the two branches, we further develop a novel static-dynamic interaction block to exchange complementary information between the static and dynamic branches. In this way, both the static and dynamic branch can absorb useful and complementary information from the other one, which can help greatly reduce the uncertainty in the ambiguous and hard cases. Finally, we employ a bounding box prediction head on top of the static branch and a temporal moment prediction head on top

 $<sup>^*\</sup>mbox{Jian-Fang Hu}$  is the corresponding author.

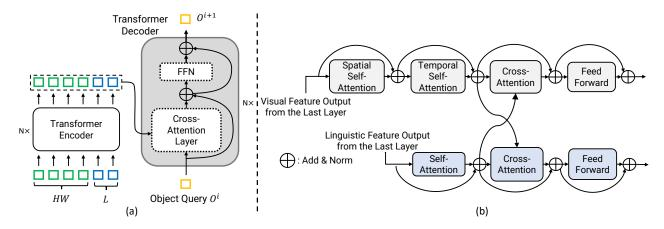


Figure 2: The detailed architectures of the proposed framework. (a): The cross-modal transformer in the static branch. (b): The architecture of each space-time cross-modal transformer layer in the dynamic branch.

of the dynamic branch to predict spatial and temporal grounding result, respectively. Overall, our framework is concise but effective. In the following, we will introduce each component in detail.

## 1.1 Static Branch

The static branch is employed to perform cross-modal static context understanding. Following the implementations in MDETR[5], we define our static branch as a stack of N cross-modal transformer encoder layers and N cross-modal transformer decoder layers, as presented in Figure 1 and 2 (a). The inputs of our cross-modal transformer encoder are the concatenation of  $\mathbb{R}^{HW\times d}\text{-sized}$  visual features and  $\mathbb{R}^{L\times d}$ -sized language features, where H,W are the resolution of the visual features extracted from the static image frame, L is the number of the text tokens in the input text query. The visual and language features are obtained by a pre-trained image encoder and language encoder[6], respectively. Here, we also employ an FC embedding layer behind each feature extractor, so that both extracted visual features and language features are projected to have the same channel dimension. The outputs of the last cross-modal transformer encoder layer form a  $\mathbb{R}^{(HW+L)\times d}$ sized cross-modal memory  $\mathcal{M}_t$ , which captures rich interactions between intra-frame static visual cues and linguistic descriptions. Then the cross-modal memory is fed into a stack of N transformer decoder layers, together with a learnable object query vector  $O \in$  $\mathbb{R}^d$ , so that the static information depicted in the images and texts can be encoded in the outputs (query vector) by repeatedly querying memory  $\mathcal{M}_t$ .

## 1.2 Dynamic Branch

The dynamic branch performs cross-modal understanding for dynamic contextual information. As illustrated in Figure 1, we first extract clip-level visual features  $F_c \in \mathbb{R}^{T \times H \times W \times c}$  from T uniformly sampled video clips by a pretrained 3D-CNN[2] and employ an FC embedding layer to project the channel dimension from c to d. Then the features after projection are fed into a Space-Time Cross-Modal Transformer (STCMT) which consists of N layers to

model the visual-linguistic dependencies from a dynamic perspective. The detailed architecture of each layer in STCMT is illustrated in Figure 2 (b). In each layer, we first perform intra-modality self-attention for the dynamic visual features and linguistic features. For visual features, in order to reduce computation cost, we follow TimesFormer[1] to split the spatio-temporal attention into separate attentions. Denoting the visual features after self-attention as  $F_v \in \mathbb{R}^{T \times H \times W \times d}$  and the language features after self-attention as  $F_l \in \mathbb{R}^{L \times d}$ . We then perform cross-attention between  $F_v$  and  $F_l$  as:

$$\begin{split} Q_{v}^{(h,w)} &= W_{qv}F_{v}^{(h,w)}, K_{v} = W_{kv}\overline{F_{v}}, V_{v} = W_{vv}\overline{F_{v}}, \\ Q_{l} &= W_{ql}F_{l}, K_{l} = W_{kl}F_{l}, V_{l} = W_{vl}F_{l}, \\ \widetilde{F_{v}^{(h,w)}} &= F_{v}^{(h,w)} + \operatorname{Attention}(Q_{v}^{(h,w)}, K_{l}, V_{l}), \\ \widetilde{F_{l}} &= F_{l} + \operatorname{Attention}(Q_{l}, K_{v}, V_{v}), \\ \operatorname{Attention}(Q_{i}, K, V) &= \operatorname{softmax}(\frac{QK_{T}}{\sqrt{d_{k}}})V, \end{split}$$

where  $W_{qv}$ ,  $W_{kv}$ ,  $W_{vv}$ ,  $W_{ql}$ ,  $W_{kl}$ ,  $W_{vl}$  are learnable weighted matrices for computing queries, keys and values for the attention mechanism.  $\overline{F_v} \in \mathbb{R}^{T \times d}$  is obtained by conducting mean pooling on  $F_v$  along the spatial dimensions.  $d_k$  is the dimension of the queries and keys.  $F_v^{(h,w)} \in \mathbb{R}^{T \times d}$  indicates the visual feature at spatial position (h,w).  $\widetilde{F_v}$ ,  $\widetilde{F_l}$  are the output visual and linguistic features after cross-attention, respectively. The cross-attention operation is designed in the way that rich interactions between the dynamic visual and linguistic features can be explored, which enables the model to learn a powerful cross-modal representation about the depicted dynamic cues. This is essential for grounding temporal moments. After computing the cross-attention between the visual features and linguistic features, we finally employ Feed-Forward Network (FFN) to process both features. In our dynamic branch, rich context is learned from the two modalities, and the visual dynamic features and the linguistic features are fused well.

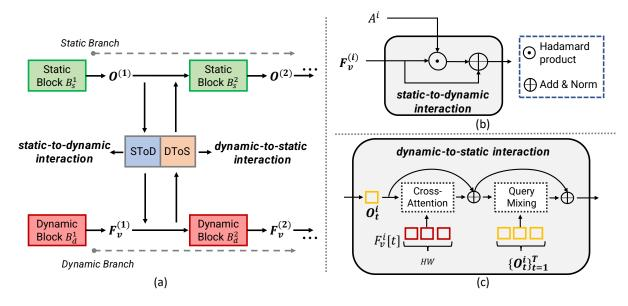


Figure 3: The architectures of the proposed Static-Dynamic Interaction Block.

## 1.3 Static-Dynamic Interaction

The Static-Dynamic Interaction Block (SDIB) enables information transition between the static branch and dynamic branch. As illustrated in Figure 3, this block is placed after each decoder layer  $\left\{\mathcal{B}_{s}^{i}\right\}_{i=1}^{N}$  in static branch and each layer  $\left\{\mathcal{B}_{d}^{i}\right\}_{i=1}^{N}$  in dynamic branch. It consists of a dynamic-to-static interaction block and a static-to-dynamic interaction block as illustrated in Figure 3.

The static-to-dynamic interaction block is designed to guide the dynamic branch to attend to the image region that is highly related to the objects depicted in the query text, by utilizing the cross-attention matrices calculated in decoder layers of the static branch. Concretely, we employ static-to-dynamic interaction in each network layer as follows:

$$\widetilde{F_v^i} = \text{LayerNorm}(F_v^i + A^i \odot FC(F_v^i)),$$
 (2)

where  $F_v^i \in \mathbb{R}^{T \times HW \times d}$  is the output visual feature of the i-th layer in dynamic branch and  $A^i \in \mathbb{R}^{T \times HW \times d}$  is the cross-attention weights (replicate to have d channels at the last dimension) calculated between the object queries  $\{O_t^i\}_{t=1}^T$  and corresponding encoded memories  $\{M_t\}_{t=1}^T$  in  $\mathcal{B}_s^i$ .  $\odot$  indicates hadamard product. The intuition behind this design is that the attention weights in the decoder layers of the static branch will attend to the object regions matching the language description, and this can serve as a strong guidance to help the dynamic branch focus more on the dynamic variations around the object-related regions. In this way, the model can better capture the motion of the target object.

The dynamic-to-static interaction block is depicted in Figure 3(c). In each block, the object query  $O_t^i$  in the static branch first queries some dynamic information from  $F_v^i[t]$  (the output visual feature of the i-th layer in Space-Time Cross-Modal Transformer for frame t). Then, the object queries of different frames are mixed up by a temporal self-attention layer. This block enhances the object

query representation with cross-frame dynamic information like object motion and human action etc. With the proposed static-dynamic interaction block, both the static and dynamic branches can learn the complementary information from the other branch in an effective way.

#### 1.4 Prediction Heads

In this section, we introduce the prediction heads used in our static branch and dynamic branch.

**Prediction Head for Static Branch**. The prediction head of the static branch is designed to predict the location of the target object. The input to the prediction head is the object query representation  $O_t^N \in \mathbb{R}^d$  outputted by the static branch at t-th frame. We implement a 3-layer MLP to regress the bounding box location (represented by center coordinates and size)  $\hat{b}_t \in \mathbb{R}^4$  of the target object. In order to make the static branch be aware of whether the input frame is well matched to the input text query, we further employ an FC layer to predict a score  $\hat{p}_t^s$ , which indicates whether frame t is inside the target temporal moment.

**Prediction Head for Dynamic Branch**. The prediction head in the dynamic branch is designed to predict the time span of the target temporal moment. Specifically, we first perform mean pooling on the features outputted by the dynamic branch at the spatial dimension to obtain a temporal feature  $F_d \in \mathbb{R}^{T \times d}$ , then employ an FC layer to adjust the dimension from d to  $d_m$ . We follow Aug2DTAN[8] to implement a 2D-proposal-based prediction head and construct the 2D proposal map  $M \in \mathbb{R}^{T \times T \times d_m}$  as:

$$M_{ij} = \begin{cases} MeanPool\left(\left[F_d^i, F_d^{i+1}, ..., F_d^j\right]\right) & i \leq j \\ \mathbf{0} & i > j \end{cases}$$
 (3)

where  $M_{ij}$  indicates the feature representation of temporal moment proposal  $C_{ij}$  which consists of clips  $C_i$ ,  $C_{i+1}$ , ...,  $C_j$ . Following the implementation in [8], we employ several convolutional layers to

the 2D map M to obtain a score map  $S \in \mathbb{R}^{T \times T \times 1}$  where each element  $S_{ij}$  represents the matching score of the temporal proposal  $C_{ij}$ . For inference, we take the proposal with the highest score as the prediction of target temporal time span.

Similar to the static branch, we implement an auxiliary head (3-layer MLP) to predict whether each clip is inside the target temporal time span. Formally,  $S_{aux} = MLP(F_d)$ , where  $S_{aux} \in \mathbb{R}^T$  and  $S_{aux}^i$  indicate the probability of clip i to be inside the target temporal moment.

## 1.5 Model Training

We train our model with loss  $L = L_s + L_d$ , where  $L_s$  and  $L_d$  are the losses on the output of the static branch and dynamic branches, respectively. Specifically, they are defined as following:

$$L_{s} = \lambda_{1} L_{l1}(\hat{b}, b) + \lambda_{2} L_{qIoU}(\hat{b}, b) + \lambda_{3} L_{qux}^{s}, \tag{4}$$

$$L_d = \lambda_4 L_{ta}(\hat{S}, S) + \lambda_5 L_{aux}^d, \tag{5}$$

where  $L_{l1}$  and  $L_{gIoU}$  are L1 loss and gIoU loss on the predicted bounding boxes, respectively.  $L_{tg}$  is a temporal grounding loss which is defined as a binary cross-entropy loss as done in [8, 14], it is computed on the predicted score map  $\hat{S}$  and the ground truth map S in which each element is the IoU between the corresponding proposal and ground truth temporal moment.  $L_{aux}^s$ ,  $L_{aux}^d$  are temporal attentive losses (implemented following [13]) on the prediction of the auxiliary prediction head of the static branch and dynamic branch, respectively.

Specifically, we define the formulation of auxiliary losses as following:

$$L_{aux}^{s} = \frac{-\sum_{t=1}^{T} m_{t} \log \hat{p_{t}^{s}}}{\sum_{t=1}^{T} m_{t}}, L_{aux}^{d} = \frac{-\sum_{t=1}^{T} m_{t} \log S_{aux}^{t}}{\sum_{t=1}^{T} m_{t}}.$$
 (6)

where  $m_t$  denotes the temporal mask at time t, i.e.  $m_t$  takes 1 if  $t \in [t_s, t_e]$  otherwise  $m_t$  takes 0.

## 2 EXPERIMENTS

## 2.1 Experimental Settings

Evaluation Metrics. We follow previous works[7–9, 11, 15] to use mean vIoU as the main evaluation metric. vIoU is defined as  $\frac{1}{|T_u|}\sum_{t\in T_i}IoU(\hat{b_t},b_t)$ , where  $T_i$  and  $T_u$  indicate the interaction and union between the time intervals obtained from ground truth annotation and system prediction, respectively.  $\hat{b_t}$ ,  $b_t$  are the predicted bounding box and ground truth bounding box for the t-th frame, respectively. We average the vIoU score over all the samples to obtain mean vIoU. We also report vIoU@R which indicates the proportion of samples with vIoU higher than R.

Implementation Details. We use ResNet101[4] as our image encoder and Roberta-base[6] as the text encoder to extract image visual features and language features. And we use the Slowfast[2] model pre-trained on AVA[3] as the video encoder. We initialize the weights of our static branch using pre-trained MDETR[5] as done in [8, 11]. We train our model with a batch size of 8 and the loss weights are set as  $\lambda_1 = 5, \lambda_2 = 2, \lambda_3 = 0.5, \lambda_4 = 5, \lambda_5 = 1$ . For details on training strategies, we follow the practice in MDETR[5]. To reduce GPU memory usage, we uniformly sampled 48 and 96

Table 1: Comparison results on HCSTVG-v2[9] validation set.

Method	m_vIoU	vIoU@0.3	vIoU@0.5
Yu et al.[12]	30.0	-	_
MMN[10]	30.3	49.0	25.6
Aug. 2D-TAN[8]	30.4	50.4	18.8
TubeDETR[11]	36.4	58.8	30.6
STVGFormer(Ours)	38.7	65.5	33.8
w/o s-to-d interaction	37.1	62.3	30.2
w/o d-to-s interaction	37.5	63.6	31.4
w/o interaction	36.4	61.2	29.5

frames for the static branch during training and testing, respectively. During testing, we inference a video multiple times with different sampled frames until all frames are sampled at least once.

## 2.2 Experimental Results

We first compare our method with state-of-the-arts on HCSTVG-v2 validation set[9]. As shown in Table1, we outperform all previous methods by a considerable margin. Then we conduct ablation study by removing the static-to-dynamic interaction blocks (termed "w/o s-to-d interaction"), the dynamic-to-static interaction blocks (termed "w/o d-to-s interaction"), the whole static-dynamic interaction blocks (termed "w/o interaction"). As shown in Table 1, both the interaction blocks bring some performance gains, which demonstrates the effectiveness of the proposed static-dynamic interaction blocks for Spatio-Temporal Video Grounding.

HC-STVG Challenge. We submitted the prediction results of the proposed STVGFormer to the HC-STVG track of the 4th Person in Context Workshop. The naive STVGFormer achieved 36.8% vIoU on the test set and the 5-model-ensemble STVGFormer achieved 39.6% vIoU and won the first place in the HC-STVG track (results can be found on http://picdataset.com:8000/challenge/leaderboard/hcvg2022).

#### **ACKNOWLEDGMENTS**

We would like to thank Bing Shuai for the helpful discussions.

# **REFERENCES**

- Gedas Bertasius, Heng Wang, and Lorenzo Torresani. 2021. Is Space-Time Attention All You Need for Video Understanding?. In Proceedings of the International Conference on Machine Learning (ICML).
- [2] Christoph Feichtenhofer, Haoqi Fan, Jitendra Malik, and Kaiming He. 2019. Slow-fast networks for video recognition. In Proceedings of the IEEE/CVF international conference on computer vision. 6202–6211.
- [3] Chunhui Gu, Chen Sun, David A Ross, Carl Vondrick, Caroline Pantofaru, Yeqing Li, Sudheendra Vijayanarasimhan, George Toderici, Susanna Ricco, Rahul Sukthankar, et al. 2018. Ava: A video dataset of spatio-temporally localized atomic visual actions. In Proceedings of the IEEE Conference on Computer Vision and Pattern Recognition. 6047–6056.
- [4] Kaiming He, Xiangyu Zhang, Shaoqing Ren, and Jian Sun. 2016. Deep residual learning for image recognition. In Proceedings of the IEEE conference on computer vision and pattern recognition. 770–778.

- [5] Aishwarya Kamath, Mannat Singh, Yann LeCun, Gabriel Synnaeve, Ishan Misra, and Nicolas Carion. 2021. MDETR-modulated detection for end-to-end multimodal understanding. In Proceedings of the IEEE/CVF International Conference on Computer Vision. 1780–1790.
- [6] Yinhan Liu, Myle Ott, Naman Goyal, Jingfei Du, Mandar Joshi, Danqi Chen, Omer Levy, Mike Lewis, Luke Zettlemoyer, and Veselin Stoyanov. 2019. Roberta: A robustly optimized bert pretraining approach. arXiv preprint arXiv:1907.11692 (2019).
- [7] Rui Su, Qian Yu, and Dong Xu. 2021. STVGBert: A Visual-Linguistic Transformer Based Framework for Spatio-Temporal Video Grounding. In Proceedings of the IEEE/CVF International Conference on Computer Vision (ICCV). 1533–1542.
- [8] Chaolei Tan, Zihang Lin, Jian-Fang Hu, Xiang Li, and Wei-Shi Zheng. 2021. Augmented 2d-tan: A two-stage approach for human-centric spatio-temporal video grounding. arXiv preprint arXiv:2106.10634 (2021).
- [9] Zongheng Tang, Yue Liao, Si Liu, Guanbin Li, Xiaojie Jin, Hongxu Jiang, Qian Yu, and Dong Xu. 2021. Human-centric Spatio-Temporal Video Grounding With Visual Transformers. IEEE Transactions on Circuits and Systems for Video Technology (2021), 1–1. https://doi.org/10.1109/TCSVT.2021.3085907

- [10] Zhenzhi Wang, Limin Wang, Tao Wu, Tianhao Li, and Gangshan Wu. 2021. Negative Sample Matters: A Renaissance of Metric Learning for Temporal Grounding. CoRR abs/2109.04872 (2021).
- [11] Antoine Yang, Antoine Miech, Josef Sivic, Ivan Laptev, and Cordelia Schmid. 2022. TubeDETR: Spatio-Temporal Video Grounding with Transformers. In Proceedings of the IEEE/CVF Conference on Computer Vision and Pattern Recognition (CVPR).
- [12] Yi Yu, Xinying Wang, Wei Hu, Xun Luo, and Cheng Li. 2021. 2rd Place Solutions in the HC-STVG track of Person in Context Challenge 2021. arXiv preprint arXiv:2106.07166 (2021).
- [13] Yitian Yuan, Tao Mei, and Wenwu Zhu. 2019. To find where you talk: Temporal sentence localization in video with attention based location regression. In Proceedings of the AAAI Conference on Artificial Intelligence, Vol. 33. 9159–9166.
- [14] Songyang Zhang, Houwen Peng, Jianlong Fu, and Jiebo Luo. 2020. Learning 2d temporal adjacent networks for moment localization with natural language. In Proceedings of the AAAI Conference on Artificial Intelligence, Vol. 34. 12870–12877.
- [15] Zhu Zhang, Zhou Zhao, Yang Zhao, Qi Wang, Huasheng Liu, and Lianli Gao. 2020. Where Does It Exist: Spatio-Temporal Video Grounding for Multi-Form Sentences. In Proceedings of the IEEE/CVF Conference on Computer Vision and Pattern Recognition (CVPR).