# LARGE *p*-CORE *p*'-PARTITIONS AND WALKS ON THE ADDITIVE RESIDUE GRAPH

EOGHAN MCDOWELL

ABSTRACT. This paper investigates partitions which have neither parts nor hook lengths divisible by p, referred to as p-core p'-partitions. We show that the largest p-core p'-partition corresponds to the longest walk on a graph with vertices  $\{0, 1, \ldots, p-1\}$  and labelled edges defined via addition modulo p. We also exhibit an explicit family of large p-core p'-partitions, giving a lower bound on the size of the largest such partition which is of the same degree as the upper bound found by McSpirit and Ono.

## 1. INTRODUCTION

A partition which has no hook lengths divisible by p is called *p-core*, and a partition which has no parts divisible by p is here called a p'-partition (this property is sometimes called being *p*-regular, though that terminology is often used to mean having no part repeated p or more times). For p an odd prime, this paper investigates large *p*-core p'-partitions.

McSpirit and Ono [McSO22, Theorem 4.1] show that the size of a p-core p'-partition is bounded above by

$$\frac{1}{24}(p^6 - 2p^5 + 2p^4 - 3p^2 + 2p).$$

In fact, this bound does not require p prime and holds for any integer. We give a marginal improvement on this bound in Proposition 2.6 (the leading term is unchanged; the degree 5 term has coefficient  $-\frac{1}{6}$  in place of  $-\frac{1}{12}$ ).

We exhibit in §3 an example of a p-core p'-partition of size

$$\frac{1}{96}(p^6 + 6p^4 - 12p^3 + 89p^2 - 120p - 48).$$

This serves as a lower bound on the size of the largest p-core p'-partition, and shows that McSpirit and Ono's upper bound is of optimal degree.

We introduce in §4 the *additive residue graph* as the labelled directed graph on  $\{0, 1, \ldots, p-1\}$  with edges labelled *i* corresponding to addition of *i* modulo *p*. We prove that the largest *p*-core *p'*-partition corresponds to the longest walk on this graph which traverses edges in increasing order and which avoids 0. The largest *p*-core *p'*-partitions and their sizes can be computed using this characterisation; we record this data, as well as the sizes of the bounds above, in Appendix A.

Affiliation: Okinawa Institute of Science and Technology.

*E-mail address*: eoghan.mcdowell@oist.jp.

<sup>2020</sup> Mathematics Subject Classification. 05A17, 11P83, 05E10.

Key words and phrases. Partitions, abaci, hook lengths, symmetric groups.

#### EOGHAN MCDOWELL

## 1.1. Significance of *p*-core p'-partitions for the symmetric group

Partitions index conjugacy classes and simple characters of the symmetric group  $S_n$ . A class labelled by a p'-partition is a p'-class (that is, consisting of elements of order not divisible by p). A simple character labelled by a p-core partition remains simple upon reduction modulo p (though not conversely; more generally, two characters lie in the same p-block if and only if the labelling partitions have the same p-core, a result known as Nakayama's Conjecture [JK84, 6.1.21]).

Motivation for knowing the sizes of p-core p'-partitions is provided by McSpirit and Ono [McSO22]. The Murnaghan–Nakayama rule [JK84, 2.4.7] implies that characters of  $S_n$  labelled by p-core partitions vanish away from p'-classes. Thus if no p-core p'-partitions of a given size n exist, then the character table of  $S_n$ restricted to p-core partitions is all zeros. McSpirit and Ono use this fact to give asymptotics for the numbers of zeros in the restricted character table [McSO22, Corollary 1.4]. The results of the present paper – a lower bound on the size N of the largest p-core p'-partition, and a characterisation of N in terms of a certain walk – are therefore also descriptions of the least N such that the restricted character table of  $S_n$  is all zeros for all n > N.

#### 2. Describing partitions

We introduce three parameters that are convenient for describing p-core partitions. In this section p is permitted to be any positive integer. For a full introduction to abacus notation, see for example [JK84, §2.7].

## 2.1. Bead multiplicities

 $\mathbf{2}$ 

We view partitions on the *p*-abacus: there are *p* vertical *runners*, labelled 0 to p-1, on which we place *beads* encoding the partition. Positions on the abacus are ordered left to right and top to bottom: for  $0 \leq i \leq p-1$  and  $j \geq 1$ , the ((j-1)p+i)th position on the abacus is on the *i*th runner in the *j*th row. Each bead contributes a part of size equal to the number of gaps preceding that bead (that is, gaps with a numerically lower position). In this paper, unless otherwise specified we assume our abaci have a gap in the 0th position; with this assumption there is a one-to-one correspondence between partitions and abaci.

The *length* of a partition, denoted  $\ell(-)$ , is its number of parts. Assuming there is a gap in the 0th position, this equals the number of beads on the abacus.

A partition is p-core if and only if all the beads are at the top of their runners [JK84, proof of Theorem 2.7.16]. The following parameters therefore uniquely determine a p-core partition.

**Definition 2.1.** For  $1 \le i \le p-1$ , the *i*th bead multiplicity of a *p*-core partition is the number of beads on the *i*th runner in the corresponding abacus (that is, the corresponding abacus which has a gap in the 0th position).

**Lemma 2.2.** Let  $\lambda$  be a p-core partition with bead multiplicities  $(b_1, \ldots, b_{p-1})$ . Then  $\ell(\lambda) = \sum_{i=1}^{p-1} b_i$  and

$$|\lambda| = \frac{1}{2}\ell(\lambda)(1-\ell(\lambda)-p) + \frac{p}{2}\sum_{i=1}^{p-1}b_i^2 + \sum_{i=1}^{p-1}ib_i.$$

*Proof.* Let  $B_k$  denote the position on the abacus of the bead corresponding to the kth part of  $\lambda$ . Then  $\lambda_k = B_k - (\ell(\lambda) - k)$  (because the size of the part is given by

the number of gaps preceding the bead, which is the position of the bead minus the number of beads preceding it). The expression follows by summing over all beads and breaking up the sum over runners.  $\hfill\square$ 

## 2.2. Row multiplicities

Given an abacus whose beads are not all rightmost in their rows, shifting all the beads to the right yields a larger partition. Shifting beads to the right does not necessarily preserve the p'-partition property; nevertheless, we obtain the following.

#### **Lemma 2.3.** The largest p-core p'-partition has all beads rightmost in their rows.

*Proof.* Suppose we have a *p*-core p'-partition whose beads are not all rightmost in their rows; we will show that there exists a larger *p*-core p'-partition.

Consider two beads in positions x, y such that x < y and there is no bead in position z for any x < z < y. If the bead at x is moved to position y - 1, this increases the size of the part corresponding to the moved bead without changing the size of any other part. The new size of the part corresponding to the moved bead is precisely the size of the part corresponding to the bead in position y; in particular, if no parts are of size divisible by p before the move, then none are after.

If the (p-1)th runner has the (joint) most beads, we can therefore shift all the beads on the abacus as far right as possible within their rows to obtain a larger *p*-core *p'*-partition. Otherwise, we consider a different abacus configuration for the same partition by adding a bead in the 0th position and increasing the positions of all other beads by 1. Equivalently, we are adding a bead to the (p-1)th runner and moving it into the 0th runner position, and shifting the other runners one place to the right. We repeat until the (new) (p-1)th runner does contain the (joint) most beads, permitting us to shift all the beads to the right within their rows.

Given Lemma 2.3, we restrict our attention to abaci whose beads are rightmost within their rows. The following parameters uniquely determine such a partition.

**Definition 2.4.** For  $1 \le i \le p-1$ , the *i*th row multiplicity of a *p*-core partition whose beads are rightmost within their rows is the number of rows containing exactly *i* gaps and p-i beads.

Equivalently, we are restricting our attention to abaci where the bead multiplicities are weakly increasing, and the *i*th row multiplicity is the difference between the *i*th and (i-1)th bead multiplicities.

#### 2.3. Abacus residue sequence

For a *p*-core partition whose beads are rightmost within their rows, all the beads in a row contribute parts of equal size. That size is the number of gaps in the row plus the common size of the parts contributed by the beads in the preceding row.

**Definition 2.5.** The *abacus residue sequence* of a p-core partition whose beads are rightmost within their rows is the sequence of residues modulo p of the sizes of the parts contributed by each row.

The abacus residue sequence can be obtained from the row multiplicities as follows: start with the empty sequence; for each i (beginning with i = 1), append a term equal to i plus the previous term, and do so a number of times equal to the *i*th row multiplicity. An abacus residue sequence uniquely determines the abacus

for a p-core partition whose beads are rightmost within their rows. A partition is a p'-partition if and only if 0 does not occur in the abacus residue sequence.

In Figure 2.1 we illustrate all the parameters introduced in this section.

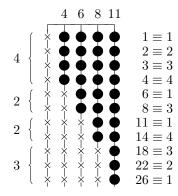


FIGURE 2.1. The 5-abacus for  $(26, 22, 18, 14^2, 11^2, 8^3, 6^3, 4^4, 3^4, 2^4, 1^4)$ , a partition of 198. The bead multiplicities are indicated across the top, above the corresponding runners; the row multiplicities are indicated down the left-hand side; the abacus residue sequence is indicated down the right-hand side (the actual size of the parts corresponding to beads in a particular row are on the left-hand side of the equivalence). This partition is the largest 5-core 5'-partition.

In the terminology we have introduced, McSpirit and Ono obtain their upper bound on the size of a *p*-core p'-partition [McSO22, Theorem 4.1] by observing that if some row multiplicity is p or greater, then the abacus residue sequence has a subsequence which is an arithmetic progression modulo p of length p, and hence contains a 0. In fact, an arithmetic progression modulo p which does not begin at 0 need only be of length p-1 to guarantee a 0, and hence we do not have a p'-partition if any row multiplicity is p-1 or greater (except for the first nonzero multiplicity). Using this sharpens their upper bound to the following.

**Proposition 2.6.** Let p be a positive integer. Let  $\lambda$  be a p-core p'-partition. Then

$$|\lambda| \leq \frac{1}{24}(p^6 - 4p^5 + 5p^4 + 12p^3 - 42p^2 + 52p - 24).$$

*Proof.* Note that the largest *p*-core *p'*-partition has nonzero first row multiplicity: if  $(0, \ldots, 0, m_i, \ldots, m_{p-1})$  are the row multiplicities of a *p'*-partition with  $m_i > 0$ , then  $(i, 0, \ldots, 0, m_i - 1, \ldots, m_{p-1})$  are the row multiplicities of a larger *p'*-partition. Then, by the argument in the paragraph directly above, the largest *p*-core *p'*-partition has row multiplicities none of which are greater than  $(p-1, p-2, p-2, \ldots, p-2)$ . Setting  $b_i = (p-2)i + 1$  and using Lemma 2.2 gives the bound.

#### 3. An explicit family of large *p*-core p'-partitions

We exhibit a family of large (having size sextic in p) p-core p'-partitions.

**Proposition 3.1.** Let p be an odd prime. Let  $\lambda$  be the p-core partition with row multiplicities  $(p-1, 2, p-2, 2, p-2, \ldots, 2, p-2, 1)$ . Then  $\lambda$  is a p'-partition of size

$$|\lambda| = \frac{1}{96}(p^6 + 6p^4 - 12p^3 + 89p^2 - 120p - 48).$$

*Proof.* The abacus residue sequence for  $\lambda$  is

$$\underbrace{ \begin{pmatrix} 1, 2, \dots, p-1, 1, 3, 6, \dots, p-3, 1, 5, \dots, p-2, \dots, p-(p-2), 1 \end{pmatrix} }_{p-2} \underbrace{ \begin{pmatrix} 0, 0, \dots, 0, p-3, 1, 5, \dots, p-2, \dots, p-(p-2), 1 \end{pmatrix} }_{p-2} \underbrace{ \begin{pmatrix} 0, 0, \dots, 0, p-2, \dots, p-(p-2), 1 \end{pmatrix} }_{p-2} \underbrace{ \begin{pmatrix} 0, 0, \dots, 0, p-2, \dots, p-(p-2), 1 \end{pmatrix} }_{p-2} \underbrace{ \begin{pmatrix} 0, 0, \dots, 0, p-2, \dots, p-(p-2), 1 \end{pmatrix} }_{p-2} \underbrace{ \begin{pmatrix} 0, 0, \dots, 0, p-2, \dots, p-(p-2), 1 \end{pmatrix} }_{p-2} \underbrace{ \begin{pmatrix} 0, 0, \dots, 0, p-2, \dots, p-(p-2), 1 \end{pmatrix} }_{p-2} \underbrace{ \begin{pmatrix} 0, 0, \dots, 0, p-2, \dots, p-(p-2), 1 \end{pmatrix} }_{p-2} \underbrace{ \begin{pmatrix} 0, 0, \dots, 0, p-2, \dots, p-(p-2), 1 \end{pmatrix} }_{p-2} \underbrace{ \begin{pmatrix} 0, 0, \dots, 0, \dots, 0, \dots, p-(p-2), 1 \end{pmatrix} }_{p-2} \underbrace{ \begin{pmatrix} 0, \dots, 0, \dots, 0, \dots, 0, \dots, 0, \dots, 0 \end{pmatrix} }_{p-2} \underbrace{ \begin{pmatrix} 0, \dots, 0, \dots, 0, \dots, 0, \dots, 0, \dots, 0 \end{pmatrix} }_{p-2} \underbrace{ \begin{pmatrix} 0, \dots, 0, \dots, 0, \dots, 0, \dots, 0, \dots, 0 \end{pmatrix} }_{p-2} \underbrace{ \begin{pmatrix} 0, \dots, 0, \dots, 0, \dots, 0, \dots, 0 \end{pmatrix} }_{p-2} \underbrace{ \begin{pmatrix} 0, \dots, 0, \dots, 0, \dots, 0, \dots, 0 \end{pmatrix} }_{p-2} \underbrace{ \begin{pmatrix} 0, \dots, 0, \dots, 0, \dots, 0, \dots, 0 \end{pmatrix} }_{p-2} \underbrace{ \begin{pmatrix} 0, \dots, 0, \dots, 0, \dots, 0, \dots, 0 \end{pmatrix} }_{p-2} \underbrace{ \begin{pmatrix} 0, \dots, 0, \dots, 0, \dots, 0, \dots, 0 \end{pmatrix} }_{p-2} \underbrace{ \begin{pmatrix} 0, \dots, 0, \dots, 0, \dots, 0, \dots, 0 \end{pmatrix} }_{p-2} \underbrace{ \begin{pmatrix} 0, \dots, 0, \dots, 0, \dots, 0, \dots, 0 \end{pmatrix} }_{p-2} \underbrace{ \begin{pmatrix} 0, \dots, 0, \dots, 0, \dots, 0, \dots, 0 \end{pmatrix} }_{p-2} \underbrace{ \begin{pmatrix} 0, \dots, 0, \dots, 0, \dots, 0, \dots, 0, \dots, 0 \end{pmatrix} }_{p-2} \underbrace{ \begin{pmatrix} 0, \dots, 0, \dots, 0, \dots, 0, \dots, 0, \dots, 0 \end{pmatrix} }_{p-2} \underbrace{ \begin{pmatrix} 0, \dots, 0, \dots, 0, \dots, 0, \dots, 0, \dots, 0 \end{pmatrix} }_{p-2} \underbrace{ \begin{pmatrix} 0, \dots, 0, \dots, 0, \dots, 0, \dots, 0 \end{pmatrix} }_{p-2} \underbrace{ \begin{pmatrix} 0, \dots, 0, \dots, 0, \dots, 0, \dots, 0 \end{pmatrix} }_{p-2} \underbrace{ \begin{pmatrix} 0, \dots, 0, \dots, 0, \dots, 0, \dots, 0 \end{pmatrix} }_{p-2} \underbrace{ \begin{pmatrix} 0, \dots, 0, \dots, 0, \dots, 0, \dots, 0 \end{pmatrix} }_{p-2} \underbrace{ \begin{pmatrix} 0, \dots, 0, \dots, 0, \dots, 0, \dots, 0 \end{pmatrix} }_{p-2} \underbrace{ \begin{pmatrix} 0, \dots, 0, \dots, 0, \dots, 0, \dots, 0 \end{pmatrix} }_{p-2} \underbrace{ \begin{pmatrix} 0, \dots, 0, \dots, 0, \dots, 0, \dots, 0 \end{pmatrix} }_{p-2} \underbrace{ \begin{pmatrix} 0, \dots, 0, \dots, 0, \dots, 0, \dots, 0, \dots, 0 \end{pmatrix} }_{p-2} \underbrace{ \begin{pmatrix} 0, \dots, 0, \dots, 0, \dots, 0, \dots, 0, \dots, 0 \end{pmatrix} }_{p-2} \underbrace{ \begin{pmatrix} 0, \dots, 0, \dots, 0, \dots, 0, \dots, 0, \dots, 0 \end{pmatrix} }_{p-2} \underbrace{ \begin{pmatrix} 0, \dots, 0 \end{pmatrix} }_{p-2} \underbrace{ \begin{pmatrix} 0, \dots, 0 \end{pmatrix} }_{p-2} \underbrace{ \begin{pmatrix} 0, \dots, 0$$

This does not contain any zeros: when adding an even number 2k, the resulting residue is 1 or 2k + 1; when adding an odd number 2k + 1, the sequence starts at 2k+1, so 2k+1 can be added p-2 times without hitting 0. Thus  $\lambda$  is a p'-partition.

The claimed size is found using Lemma 2.2. (The bead multiplicities are

$$b_i = \begin{cases} \frac{1}{2}(i+1)p - 1 & \text{if } i \text{ odd;} \\ \frac{1}{2}ip + 1 & \text{if } i \text{ even and } i$$

and the computations are eased by summing in pairs: for i odd,  $b_i + b_{p-i} = \frac{1}{2}p(p+1)$ except when i = 1, and  $b_i^2 + b_{i+1}^2 = \frac{1}{2}(i+1)^2p^2 + 2$  except when i = p-2.)

Except when p = 3, the *p*-core *p'*-partitions identified in Proposition 3.1 are not largest. Indeed, they do not satisfy the necessary conditions identified in Proposition 4.5(a) or Corollary 4.9 below.

We obtain two more families of large *p*-core *p'*-partitions by "symmetrising" the row multiplicities given in the statement of Proposition 3.1: replacing the second half of the tuple with the reverse of the first half, or vice versa (and adjusting the first or last entry by 1). Indeed, this corresponds to the same operation on the abacus residue sequence and hence preserves the *p'*-partition property (cf. Corollary 4.9). The row multiplicities and sizes of the resulting partitions depend on the value of *p* modulo 4. Which symmetrisation is larger also depends on the value of *p* modulo 4: it can be shown that, for p > 3, replacing the first half with the reverse of the second yields the largest of the three partitions if  $p \equiv 1$ (mod 4), while replacing the second half with the reverse of the first yields the largest if  $p \equiv 3 \pmod{4}$ . Nevertheless neither offers a significant improvement: all are of size sextic in *p* with leading term  $\frac{1}{96}p^6$ .

#### 4. Walks on the additive residue graph

Let p be an odd prime throughout this section.

## 4.1. Additive residue graph

**Definition 4.1.** Let the *additive residue graph* be the labelled directed graph  $\mathcal{G}_p$  with vertices the residue classes modulo p, and directed edges labelled i from each residue r to r + i, for each  $1 \leq i \leq p-1$ .

As an unlabelled graph,  $\mathcal{G}_p$  is the complete directed graph on p nodes. We refer to an edge labelled i as an *i*-edge. The graph  $\mathcal{G}_5$  is illustrated in Figure 4.1.

Consider the abacus residue sequence of a *p*-core partition whose beads are rightmost. It is precisely the sequence of vertices visited in a walk on  $\mathcal{G}_p$  starting at 0 in which edges appear in increasing order (that is, some number of 1-edges are traversed, then some number of 2-edges, and so on). The *i*th row multiplicity of the partition is the number of *i*-edges traversed; the total length of the walk is the

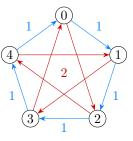


FIGURE 4.1. The graph  $\mathcal{G}_5$ . For readability we have drawn only half the edges; reversing the edges labelled 1 and 2 yields the edges labelled 4 and 3 respectively.

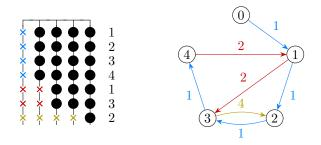


FIGURE 4.2. The 5-abacus for the partition  $(12, 8^3, 6^3, 4^4, 3^4, 2^4, 1^4)$  and the corresponding walk on  $\mathcal{G}_5$ . The abacus residue sequence, indicated down the right-hand side of the abacus, is the sequence of vertices visited by the walk.

(p-1)th bead multiplicity. The partition is a p'-partition if and only if the walk does not revisit 0. As an example, the walk on  $\mathcal{G}_5$  corresponding to the 5-abacus of a partition is illustrated in Figure 4.2.

From now on, we are interested only in walks starting at 0 in which edges appear in increasing order and which do not revisit 0, and we will refer to such restricted walks simply as *walks*. There is a one-to-one correspondence between walks on  $\mathcal{G}_p$ and *p*-core *p'*-partitions whose beads are rightmost.

Our aim in this section is to describe the longest walk on  $\mathcal{G}_p$  and show that it corresponds to the largest *p*-core *p'*-partition. Note we have not yet justified the use of the word "the" in the previous sentence – that is, we have not yet shown that there is a unique longest walk and a unique largest partition.

Observe that extending a given walk on  $\mathcal{G}_p$  corresponds to a larger partition; however, not every longer walk corresponds to a larger partition. For example, traversing two 1-edges corresponds to the partition  $(2^{p-1}, 1^{p-1})$ , while traversing a single  $\frac{p-1}{2}$ -edge corresponds to  $(\frac{p-1}{2}^{\frac{p+1}{2}})$ ; the latter is larger for p > 11.

# 4.2. The (p-1)-recurrent property

In this subsection we show that the following property is satisfied both by longest walks on  $\mathcal{G}_p$  and by the walks on  $\mathcal{G}_p$  corresponding to largest *p*-core *p'*-partitions.

**Definition 4.2.** A walk on  $\mathcal{G}_p$  is said to be (p-1)-recurrent if it contains an *i*-edge incident to p-1 for every  $1 \leq i \leq p-1$ .

### Lemma 4.3. Let $1 \leq i \leq p-1$ .

- (a) The ith row multiplicity of a largest p-core p'-partition is nonzero.
- (b) A longest walk on  $\mathcal{G}_p$  contains an *i*-edge.

*Proof.* The case i = 1 of part (a) was noted in the proof of Proposition 2.6; considering the corresponding walk on  $\mathcal{G}_p$  also deals with the case i = 1 of part (b).

We will show that, given a walk on  $\mathcal{G}_p$  which does not contain an *i*-edge for some i > 1 (but which does contain a 1-edge), there exists a walk on  $\mathcal{G}_p$  strictly containing it. Clearly this suffices to prove part (b). It also proves part (a): given a partition whose *i*th row multiplicity is 0, the corresponding walk on  $\mathcal{G}_p$  does not contain an *i*-edge, and a walk strictly containing it corresponds to a larger partition.

Suppose we have a walk on  $\mathcal{G}_p$  which does not contain an *i*-edge for some *i*, and suppose i > 1 is minimal with this property. Let *r* be the endpoint of the final (i-1)-edge in the walk.

If i = p-1, we can add a (p-2)-edge or (p-1)-edge (depending on the value of r) to extend the walk. If i < p-1, it suffices to find a nonempty walk from r to itself which uses only edges with labels i-1, i and i+1. Supposing this is done, we can add this closed walk to our original and obtain a walk strictly containing it.

We use the following: take (i-1)-edges until reaching p - (i-1) (which is possible without hitting 0 because p - (i-1) is the final residue in the sequence  $(i-1, 2(i-1), \ldots)$ ); take two *i*-edges (so the walk reaches i+1); take (i+1)-edges until reaching r (which is possible without hitting 0 because i+1 is the first residue in the sequence  $(i+1, 2(i+1), \ldots)$ ). That is, the closed walk we add is:

$$r \xrightarrow{i-1} \cdots \xrightarrow{i-1} p-(i-1) \xrightarrow{i} 1 \xrightarrow{i} i+1 \xrightarrow{i+1} \cdots \xrightarrow{i+1} r.$$

**Lemma 4.4.** Let  $1 \leq i \leq p-1$ . Let *s* be the endpoint of the final *i*-edge in a longest walk on  $\mathcal{G}_p$ . Then s+1 cannot be reached from *s* on *i*-edges while avoiding 0.

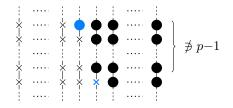
*Proof.* Suppose, towards a contradiction, s+1 can be reached from s in  $\mathcal{G}_p$  using only *i*-edges and avoiding 0. Then we can replace the step  $s \xrightarrow{i+1} s+i+1$  with a path  $s \xrightarrow{i} s+i \xrightarrow{i} \cdots \xrightarrow{i} s+1 \xrightarrow{i} s+i+1$  which is strictly longer.

# **Proposition 4.5.** Let $1 \leq i \leq p-1$ .

- (a) A largest p-core p'-partition has a part of size  $p-1 \pmod{p}$  which differs in size from an adjacent part by i.
- (b) A longest walk on  $\mathcal{G}_p$  contains an *i*-edge incident to p-1.

That is, longest walks on  $\mathcal{G}_p$  and walks corresponding to largest p-core p'-partitions are (p-1)-recurrent.

*Proof.* [(a)] Suppose we have a partition with no part of size  $p-1 \pmod{p}$  which differs in size from an adjacent part by *i*. Consider the section of the abacus containing the rows with *i* gaps:



#### EOGHAN MCDOWELL

The coloured bead can be moved to the position of the coloured gap. This increases by 1 the parts in the rows in between, and leaves unchanged all other parts. Since the residues of the rows in between are not p-1, the result is still a p'-partition.

[(b)] Consider a walk on  $\mathcal{G}_p$  with no *i*-edge incident to p-1. Let r be the startpoint of the first *i*-edge and s the endpoint of the last. Thus the section of the walk on *i*-edges is

 $\cdots \longrightarrow r - (i-1) \xrightarrow{i-1} r \xrightarrow{i} r + i \xrightarrow{i} \cdots \xrightarrow{i} s \xrightarrow{i+1} \cdots$ 

By Lemma 4.4, we may assume s+1 cannot be reached from s in  $\mathcal{G}_p$  on *i*-edges while avoiding 0 (or else the walk is not longest). That is, s+1 appears before s in the sequence  $(i, 2i, \ldots)$ , so s can be reached from s+1 on *i*-edges while avoiding 0. We can therefore replace the section above with the strictly longer

 $\cdots \longrightarrow r - (i-1) \xrightarrow{i} r+1 \xrightarrow{i} r+i+1 \xrightarrow{i} \cdots \xrightarrow{i} s+1 \xrightarrow{i} \cdots \xrightarrow{i} s \xrightarrow{i+1} \cdots$ 

Since no *i*-edge in the original walk is incident to p-1, the new walk still avoids 0. (The new walk in fact corresponds to a larger partition; together with an analogue of Lemma 4.4 for partitions, this gives an alternative proof of part (a)).

#### 4.3. Longest walks and largest partitions

We now show that there is a unique longest walk on  $\mathcal{G}_p$  and a unique largest *p*-core *p'*-partition, and that they correspond.

The (p-1)-recurrent property allows a walk to be decomposed into closed walks from p-1 to itself using only two types of edges. Concretely, a (p-1)-recurrent walk on  $\mathcal{G}_p$  corresponds to a choice of residues  $1 \leq r_i \leq p-1$  on which the walk transitions from traversing *i*-edges to traversing (i+1)-edges, for each  $2 \leq i \leq p-3$ , as well as a choice of final residue  $1 \leq r_{p-1} \leq p-1$ . Once these choices are made, the walk is determined:

- (i) take steps from 0 to p-1 on 1-edges;
- (ii) for each  $2 \leq i \leq p-3$ , take steps from p-1 to  $r_i$  on *i*-edges and takes steps from  $r_i$  to p-1 on (i+1)-edges;
- (iii) take steps from p-1 to  $r_{p-1}$  on (p-1)-edges.

Furthermore, although not all choices of a residue  $r_i$  yield a walk which avoids 0, this is independent of the choices of all other residues  $r_i$ .

**Theorem 4.6.** Let p be an odd prime. The unique longest walk on  $\mathcal{G}_p$  is the unique longest (p-1)-recurrent walk.

*Proof.* By Proposition 4.5(b), a longest walk on  $\mathcal{G}_p$  is (p-1)-recurrent, so it suffices to show that there is a unique longest (p-1)-recurrent walk. In a walk from p-1 to itself using only *i*-edges and (i+1)-edges, the number x of *i*-edges and the number y of (i+1)-edges satisfy  $xi + y(i+1) \equiv 0 \pmod{p}$  (because the walk starts and finishes on the same residue). For a fixed total number of steps x + y, there is at most one solution to this equation for  $0 \leq x, y \leq p-1$ . Thus there is a unique choice of residue  $r_i$  on which the walk transitions from *i*-edges to (i+1)-edges which maximises the number of steps between two visits to p-1.

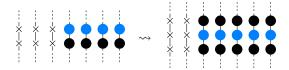
To show that a largest *p*-core p'-partition corresponds to the longest walk, we must show that maximising the number of steps between visits to p-1 also maximises the size of the corresponding partition.

**Lemma 4.7.** Let  $1 \le i \le p-1$ . Consider an abacus which has all beads rightmost. The following replacements increase the size of the corresponding partition:

(a) i consecutive rows each with i+1 gaps becoming i+1 rows each with i gaps;

(b) i consecutive rows each with i+1 beads becoming i+1 rows each with i beads.

The replacements (a) and (b) are illustrated in Figure 4.3.



(a) *i* rows of i+1 gaps  $\rightsquigarrow i+1$  rows of *i* gaps The number of gaps remains the same; the number of beads increases by *p*.

1				1	1	1		×	×	×	×	×	•	•	
×	×	×	×	•	•	•		Ŷ	V	Ŷ	V	Ŷ		1	
×	×	×	×		•	•	$\sim \rightarrow$	Î	Î	Î	Î	Î	T	T	
1				T	T	T		Ŷ	Ť	¥	Ŷ	¥	<b></b>	<b>P</b>	
÷	i	i.	÷.,	÷	- 1	÷									

(b) *i* rows of i+1 beads  $\rightsquigarrow i+1$  rows of *i* beads The number of beads remains the same; the number of gaps increases by *p*.

FIGURE 4.3. The replacements (a) and (b) of Lemma 4.7 with i = 2 and p = 7. The coloured beads are those compared in the proof of Lemma 4.7 when j = 2; in each case, the coloured beads on the right-hand side contribute more to the size of the partition than the coloured beads on the left-hand side.

*Proof.* A given set of consecutive rows contribute to the size of the partition through:

- (1) gaps in the given rows contributing to parts corresponding to beads after the given rows; and
- (2) beads in the given rows, whose corresponding parts have contributions from
  - (2.1) gaps preceding the given rows; and
  - (2.2) gaps within the given rows.

The total contribution of (1) is proportional to the number of gaps within the given rows, and the total contribution of (2.1) is proportional to the number of beads within the given rows. Under the replacements (a) and (b), the numbers of gaps and of beads within the replaced rows either remain the same or increase by p, and therefore the contributions from (1) and (2.1) are either the same or increase.

It remains to show that the contribution from (2.2) increases. For this, the rest of the abacus is irrelevant: we may assume that the abacus consists solely of the rows in question. An explicit calculation of the size of the partitions corresponding to these abaci is possible; here we present comparisons between the abaci which demonstrate the required increase (these comparisons are illustrated in Figure 4.3).

[(a)] For  $2 \leq j \leq i+1$ , compare the *j*th row of *i* gaps with the (j-1)th row of i+1 gaps. The *j*th row of *i* gaps has strictly more beads than the (j-1)th row of i+1 gaps, and furthermore has more gaps preceding it (or equal when j = i+1). Hence each of these rows contributes more to the size (and there is an additional row of *i* gaps that contributes even further to the difference).

#### EOGHAN MCDOWELL

[(b)] Group the beads in each abacus into consecutive (ignoring gaps) sets of i. For  $1 \leq j \leq i+1$ , compare the *j*th sets of beads. There are strictly more gaps before the *j*th set amongst the i+1 rows of *i* beads than amongst the *i* rows of i+1 beads, and hence the former contribute more to the size.

**Theorem 4.8.** Let p be an odd prime. There is a unique largest p-core p'-partition, and it corresponds to the unique longest walk on  $\mathcal{G}_p$ .

*Proof.* By Proposition 4.5(a), the walk corresponding to a largest *p*-core p'-partition is (p-1)-recurrent. Thus it suffices to show that the longest (p-1)-recurrent walk maximises the size of the corresponding partition (Theorem 4.6 says that this walk is longest amongst all walks on  $\mathcal{G}_p$ , and allows us to deduce uniqueness).

Fix  $1 \leq i \leq p-1$ , and consider the size contributed by the rows corresponding to the *i*-edges and (i+1)-edges between two visits to p-1 (these rows have *i* and *i*+1 gaps respectively). The numbers *x* and *y* of *i*- and (i+1)-edges between a visit to p-1 must satisfy  $xi + y(i+1) \equiv 0 \pmod{p}$  and  $0 \leq x, y \leq p-1$ . If the total number of steps increases by exactly 1, then in order to still satisfy these conditions the new numbers x' and y' of *i*- and (i+1)-edges must be either:

(a) x' = x + i + 1 and y' = y - i; or

(b) x' = x - (p-i-1) and y' = y + p-i.

These correspond precisely to the replacements of Lemma 4.7 (changing variables i to p-i-1 in the case of (b)), which increase the size of the partition.

**Corollary 4.9.** The unique largest p-core p'-partition has symmetric row multiplicities:  $m_i = m_{p-i}$  for  $2 \leq i \leq p-2$ , and  $m_1 = m_{p-1} + 1$ .

*Proof.* A walk from p-1 to itself on *i*- and (i+1)-edges is precisely the reverse of a walk from p-1 to itself on (p - (i+1))- and (p - i)-edges. Thus when the closed walks between visits to p-1 are chosen to maximise the number of steps taken, the entire walk is symmetric, in the sense of retracing all its steps (except for the first step from 0) after it has taken its last step on a  $\frac{p-1}{2}$ -edge.

The characterisation of Theorem 4.8 and the (p-1)-recurrent property allows us to compute the largest *p*-core *p'*-partition much quicker than an exhaustive search. Indeed, checking the lengths of the walks from p-1 to *r* on *i*-edges and from *r* to p-1 on (i+1)-edges, for each  $2 \leq i \leq p-2$  and  $1 \leq r \leq p-1$ , has complexity  $O(p^2)$ ; in contrast, checking all partitions with row multiplicities below the bound in the proof of Proposition 3.1 has complexity  $O(p^{p-1})$ . The partitions found by this computation for small *p* are recorded in Appendix A.

#### Acknowledgements

The author thanks Ken Ono and Liron Speyer for their readings of earlier versions of this paper, and Matt Fayers for his TikZ code for drawing abaci (to which the author has made minor modifications).

#### References

- [JK84] G.D. James and A. Kerber. *The Representation Theory of the Symmetric Group*. Encyclopedia of Mathematics and its Applications. Cambridge University Press, 1984.
- [McSO22] Eleanor McSpirit and Ken Ono. Zeros in the character tables of symmetric groups with an *l*-core index. *Canadian Mathematical Bulletin*, June 2022. Published online, DOI:10.4153/s0008439522000443.

10

Appendix A. Largest p-core p'-partitions and their sizes for small p

TABLE A.1. The largest *p*-core p'-partitions for  $p \leq 43$ , described by their row multiplicities, found by assessing for each *i* the optimal choice of the residue  $r_i$  on which to transition from traversing *i*-edges to traversing (i+1)-edges in the corresponding walk on  $\mathcal{G}_p$ . Since the row multiplicities are symmetric (Corollary 4.9), the second half of the tuple can be deduced from the first, and so is omitted for larger p (a semicolon denotes the midpoint).

p	Largest $p$ -core $p'$ -partition (row multiplicities)
3	(2;1)
5	(4, 2; 2, 3)
$\overline{7}$	(6, 2, 5; 5, 2, 5)
11	(10, 5, 7, 6, 8; 8, 6, 7, 5, 9)
13	(12, 5, 7, 10, 8, 11; 11, 8, 10, 7, 5, 11)
17	(16, 8, 9, 12, 15, 14, 8, 14; 14, 8, 14, 15, 12, 9, 8, 15)
19	(18, 8, 13, 14, 12, 14, 16, 10, 17; 17, 10, 16, 14, 12, 14, 13, 8, 17)
23	(22, 11, 15, 16, 19, 17, 18, 18, 14, 15, 20; 20, 15, 14, 18, 18, 17, 19, 16, 15, 11, 21)
29	$(28, 14, 17, 23, 23, 20, 22, 23, 26, 26, 20, 22, 17, 26; \ldots)$
31	$(30, 14, 21, 20, 23, 26, 29, 27, 18, 26, 27, 23, 24, 19, 29; \ldots)$
37	$(36, 17, 23, 27, 27, 30, 33, 28, 32, 33, 24, 34, 35, 29, 32, 26, 21, 35; \ldots)$
41	$(40, 20, 25, 29, 35, 34, 30, 32, 32, 37, 38, 29, 37, 38, 26, 35, 36, 30, 26, 38; \ldots)$
43	$(42, 20, 29, 31, 31, 34, 37, 40, 36, 37, 37, 30, 31, 38, 38, 29, 38, 38, 32, 28, 41; \ldots)$

TABLE A.2. Sizes of the largest *p*-core *p'*-partitions for  $p \leq 43$ , as well as the sizes of the large *p*-core *p'*-partitions explicitly described in Proposition 3.1 and the upper bound on the size of *p*-core *p'*-partitions from Proposition 2.6.

p	Explicit partition	Largest partition	Upper bound
3	10	10	10
5	187	198	289
7	326	1,726	2,701
11	$19,\!134$	29,773	$50,\!500$
13	$51,\!655$	$93,\!334$	$146,\!015$
17	$255,\!671$	$502,\!140$	$788,\!476$
19	496,802	1,006,386	$1,\!577,\!550$
23	$1,\!556,\!950$	$3,\!312,\!177$	$5,\!158,\!945$
29	$6,\!234,\!927$	$14,\!508,\!172$	$21,\!523,\!915$
31	$9,\!295,\!954$	$22,\!313,\!239$	$32,\!413,\!475$
37	$26,\!832,\!011$	$68,\!032,\!781$	95,761,401
41	$49,\!641,\!139$	$127,\!172,\!362$	$179,\!231,\!950$
43	66,042,990	$171,\!105,\!947$	$239,\!637,\!580$