DALG: Deep Attentive Local and Global Modeling for Image Retrieval

Yuxin Song*, Ruolin Zhu*, Min Yang*, Dongliang He*

songyuxinbb@outlook.com

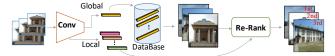
Abstract

Deeply learned representations have achieved superior image retrieval performance in a retrieve-then-rerank man-Recent state-of-the-art single stage model, which ner. heuristically fuses local and global features, achieves promising trade-off between efficiency and effectiveness. However, we notice that efficiency of existing solutions is still restricted because of their multi-scale inference paradigm. In this paper, we follow the single stage art and obtain further complexity-effectiveness balance by successfully getting rid of multi-scale testing. To achieve this goal, we abandon the widely-used convolution network giving its limitation in exploring diverse visual patterns, and resort to fully attention based framework for robust representation learning motivated by the success of Transformer. Besides applying Transformer for global feature extraction, we devise a local branch composed of window-based multihead attention and spatial attention to fully exploit local image patterns. Furthermore, we propose to combine the hierarchical local and global features via a cross-attention module, instead of using heuristically fusion as previous art does. With our Deep Attentive Local and Global modeling framework (DALG), extensive experimental results show that efficiency can be significantly improved while maintaining competitive results with the state of the arts.

1. Introduction

Image retrieval aims at searching for similar images from an image gallery according to an image query. In this task, visual features (or descriptors) of images play the central role for similarity matching among query-candidate pairs. Many handcrafted features, such as SIFT [23] and SURF [6], have been designed for image matching. These features, however, cannot well represent the global image information thus their retrieval performances are limited. Today, deep learning has dominated the trends of many computer vision tasks, so is the case for image retrieval [1,4,8,17,24,25,31,45].

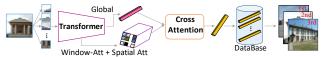
Generally, we can categorize learning-based solutions into two paradigms. One stream contains various two-stage



(a) Multi-scale testing pipeline of state-of-the-art two-stage solution DELG
[8]



(b) Multi-Scale testing pipeline of state-of-the-art end-to-end solution DOLG [45]



(c) Pipeline of our proposed DALG framework which works in single-scale.

Figure 1. Comparison between our single-scale single-stage image retrieval framework DALG and existing multi-scale two-stage or single-stage frameworks. We resort to attention for modeling global and local features and aggregating both features. With our attentive model design, efficiency can be improved via single-scale testing while maintaining the effectiveness.

frameworks [8, 25, 34], among which DELG [8] is the most representative solution as illustrated in Figure 1a. Top candidates are retrieved via global descriptor and re-rank is then conducted using local feature matching. It is widely agreed that two-stage solutions are complicated and prone to suffer error accumulation. The other stream is end-toend framework [1, 24, 45]. In this paradigm, a compact descriptor is extracted from image for single-stage similarity search. Recent state-of-the-art DOLG [45], which explicitly blends global and local features with a manually designed orthogonal mechanism (Figure 1b), reveals that it is possible to combine global and local information for more effective retrieval without the burden of the 2nd stage. However, we can see both types of frameworks have to inference at multiple image scales to achieve robust retrieval, which is still not efficient enough.

Naturally, we ask what is the key bottleneck that makes

existing solutions have to inference at multiple image scales. We observe that previous solutions all base on ConvNets such as ResNet [19]. Convolution is a local operation, therefore, ConvNets have no global access to all spatial points at each layer although stacking convolution layers can enlarge its spatial receptive field. Besides, convolution filters are applied universally for every local convolution region. As analyzed in [43], images always show diverse local visual patterns, so universal local filtering is not capable enough to capture such local diversity. Currently, various Transformers variants have pushed the limits of many computer vision tasks by a large margin [9, 15, 22] owing to the excellent modeling capability of multi-head self-attention. In addition, attention has been leveraged in [8, 25, 43, 45] to boost exploiting local image patterns. However, none of them fully explores the potential of attention.

To this end, as illustrated in Figure 1c, we propose a novel Deep Attentive Local and Global modeling (DALG) framework for single-scale single-stage image retrieval. In detail, we leverage Swin-Transformer [22] for global feature modeling given its wonderful complexitycapability trade-off. Originated from the 2nd stage of Swin-Transformer, a local branch of multi-head windowbased attention followed by spatial attention is designed. The window-based attention models diverse visual patterns within overlapped local regions, meanwhile the spatial attention mimics the importance sampling strategy. Finally, the hierarchical local and global features are fused with a learnable cross-attention module, rather than a handcrafted strategy of orthogonal fusion as done in DOLG [45]. With our enhanced backbone design, global and local features can be well abstracted by the powerful attention mechanism, thus the learned hierarchically blending of the 2nd and the last stage features is sufficiently representative, enabling to abandon multi-scale testing. Extensive experiments on popular datasets, including Google Landmark v2 [42], Rparis and Roxford [29], show our solution remarkably outperforms existing solutions in terms efficiency. Meanwhile, DALG can achieve competitive accuracy.

In a nutshell, we make the following contributions:

- We concern on inefficiency of prior multi-scale testing and resort to attention mechanism for efficient yet effective single-scale image retrieval.
- A fully attention-based DALG framework is proposed for the first time. Not only the local branch but also the global branch is based on attention to model diverse visual patterns. Besides, attention-based learnable hierarchical features fusion is introduced.
- Extensive experiments show DALG strikes highly promising trade-off. It remarkably improves the retrieval efficiency, meanwhile competitive mAP can be achieved compared to prior arts.

2. Related Work

Image retrieval has long been studied in the literature and image descriptors play the central role. Previously, handcrafted features are the main stream in this field. SIFT [23] is one of the most successful scale-invariant local descriptors and SURF [6] uses Haar filters to speed up the calculation of local features. Aggregating methods of Bow [47], VLAD [21] and Fisher Vector [33] are widely used to encode local features to a global descriptor for image retrieval via (approximate) nearest neighbor search. Given global retrieval results may come across unreasonable ranking among top similar candidates, a second stage re-ranking strategy with the help of RANSAC [12] is further introduced to improve the precision [2, 28]. Later, aggregated selective match kernels (ASMK) [37] is proposed to unify aggregation-based and matching-based approaches such as Hamming Embedding [20].

Deep learning has recently largely improved the progress in computer vision. Learning based image local features [5,14,16,18,25,32,43,46] have been extensively researched. Detailed survey can be found from [11, 48]. As a widelyknown learned local feature extractor, DELF [25] proposes to generate local descriptors with self-attention. In [43], local branch is further strengthened by multiple dynamic attentions. There are also many research works proposed for global image representation learning. For example, differentiable aggregation operations of sum-pooling [38] and GeM pooling [30] are invented to improve the common average pooling. Loss function optimization is also a popular research topic in terms of image representation learning, ranking-based loss functions have been promoted from triplet [7], quadruplet loss [10] to angular loss [41] and listwise loss [31]. Classification based losses [13, 40] are also proposed to achieve more and more robust representation learning. By combining one or more of the above techniques, various network architectures [1, 3, 4, 17, 24, 25, 30, 31,39] are designed for discriminative image representation extraction. Among them, DELG [8] unifies the local and global feature learning into one framework and largely improves the state-of-the-art performance with the two-stage retrieval then re-ranking pipeline.

Considering that the 2nd re-ranking stage is still conducted with manually designed strategies, Transformer frameworks are recently leveraged in [26, 35] to improve this procedure by learning re-ranking strategies. Although the performance of two-stage frameworks are largely improved, they are all complicated. Meanwhile, in DOLG [45], the authors propose to combining local and global features with a handcrafted orthogonal manner to achieve effective single-stage retrieval, thus efficiency is greatly improved. However, we find both existing two-stage and one-stage solutions take the multi-scale inference paradigm, which still limits the efficiency. Different from them, in this

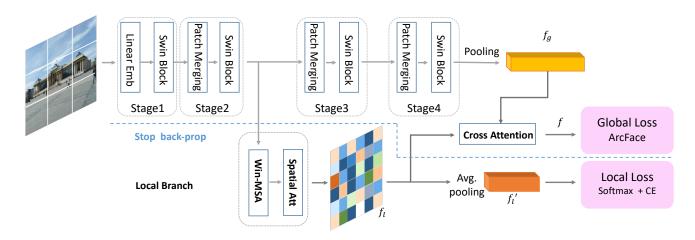


Figure 2. Overall framework of our DALG model. Attention is fully leveraged for local and global modeling as well as fusion of these hierarchical features. Except for a global loss, an auxiliary local loss is used to help exploiting local visual patterns.

work, we attempt to fully exploit the potential of attention mechanism and focus on efficiency and effectiveness tradeoff for the first time.

3. Methodology

3.1. Overall Attention-Based Framework

The overall framework of DALG is depicted in Figure 2. We can see that DALG follows the single-stage image retrieval paradigm proposed in DOLG [45], because it is an excellent start point in achieving better trade-off between efficiency and effectiveness. Our DALG is a fully attention-based design. Specifically, we leverage Swin-Transformer [22] as our backbone instead of using ConvNets, given the following advantages which can be brought by it. Firstly, with swin blocks, which sequentially perform window based multi-head self-attention (Win-MSA) and shifted window partition, global interactions among each local point can be efficiently modeled. Secondly, Swin-Transformer inherits similar hierarchical architecture as ResNet [19], hierarchical feature maps are therefore naturally available, which is of potential for us to leverage feature pyramid instead of multi-scale image pyramid.

As Figure 2 shown, global feature f_g is obtained by average pooling the fourth stage of Swin-Transformer. Originated from second stage of the backbone, we devise a local branch to exploit local visual patterns. Our local branch also leverages Win-MSA considering the powerful capability of multi-head attention. Afterwards, spatial attention is used to determine importance of each local feature point and the local feature map f_l is extracted. To fuse the hierarchical local and global features, cross attention module, which takes f_g and f_l as input, is utilized to generate the final image descriptor f. The cross-attention module is learnable

and it can be viewed as a powerful upgrading from handcrafted orthogonal fusion strategy [45] to learning-based fusion method driven by training data. To train our framework, we use ArcFace [13] loss upon the final descriptor f. An auxiliary cross-entropy loss is applied to an temporary local feature vector f'_l (which is the average pooling output of f_l) to help the training of the local branch. Besides, the losses of the two branches are detached such that their gradients will not back-propagate to each other. At inference, only f is used for similarity matching.

3.2. Local Branch

We illustrate the network architecture of local branch in Figure 3. Feature map $f_2 \in \mathbb{R}^{B \times 2H \times 2W \times C/2}$, which is the 2nd stage output of Swin-Transformer with spatial dimension of $2H \times 2W$ and channel number of C/2, is split into $N_h \times N_w$ local windows as f_w . Spatial window size is denoted as $W_s \times W_s$. To preserve spatial contextual structure as much as possible, we design overlapped window partition strategy, i.e., window stride is set to $s_w < W_s$. Then 4 window-based attention modules are sequentially applied to f_w to exploit local visual patterns. Each window-based attention module consists of a window multi-head self-attention (Win-MSA) layer and a feedforward network (FFN). The Win-MSA layer is responsible for conducting multi-head self-attention on each local feature window to model window-level relation, meanwhile, FFN further blends the multi-head self-attention features on per-point basis.

Afterwards, local window features are merged at overlapped regions, reshaped to reduce spatial dimensions and then mapped to increase channel dimension, thus shaping a $B \times H \times W \times C$ feature map f_R via "Window Merge" (similar to Patch Merge in Swin-Transformer). Then spa-

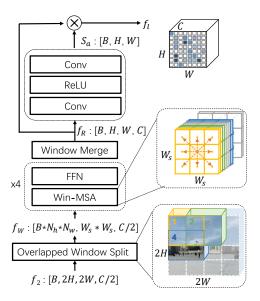


Figure 3. Block diagram of the local branch in DALG.

tial attention is utilized to mimic the importance weighting process. In detail, its input is firstly processed using a 1 \times 1 Conv-ReLU module, then the subsequent output is fed into a 1 \times 1 Conv layer with SoftPlus activation to produce a spatial attention map $s_a \in \mathbb{R}^{B \times H \times W}$. Finally, the local feature f_l is obtained by modulating f_R with the attention map s_a :

$$f_l = f_R * s_a \tag{1}$$

3.3. Global and Local Fusion

We follow the efficient yet effective single-stage art DOLG [45], but we propose to leverage a cross attention module to fuse the global representation f_g and the local representation f_l . The cross attention module is learnable and we intuitively think learned fusion strategy can outperform handcrafted orthogonal fusion strategy. This is also empirically verified by our experiment. The module is build by stacking M cross-attention function $\mathcal{T}: (\mathbb{R}^{1 \times C}, \mathbb{R}^{HW \times C}) \to \mathbb{R}^{1 \times C}$ to progressively select complementary information from f_l to enhance f_g . Formally, we reshape f_l to be $f_l \in \mathbb{R}^{HW \times C}$, and the final descriptor f can be obtained by

$$f = f_g^{(M)},$$

$$f_g^{(m)} = \mathcal{T}_m(f_g^{(m-1)}, f_l), \ m \in \{1, ..., M\},$$

$$f_g^{(0)} = f_g.$$
(2)

The cross attention function T_m is illustrated in Figure 4 and can be formulated as:

$$\mathcal{T}_m(f_g^{(m-1)}, f_l) = FFN_m(MCA_m(f_g^{(m-1)}, f_l) \parallel f_g^{(m-1)}) + f_g^{(m-1)},$$
(3)

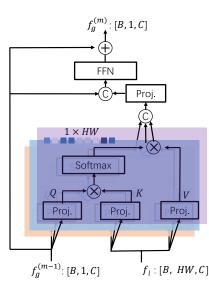


Figure 4. Block diagram of our cross-attention function \mathcal{T}_m . "Proj" is short for projection and \mathbb{O} denotes concatenation.

where $FFN_m(\cdot)$ is implemented with a two-layer feedforward network, $MCA_m(\cdot)$ aggregates information from f_l to $f_g^{(m-1)}$ with multi-head cross attention and \parallel denotes concatenation. In detail, $f_g^{(m-1)}$ and f_l are fused by $MCA_m(f_g^{(m-1)}, f_l) = (CA_m^{(1)} \parallel, ..., \parallel CA_m^{(n_h)})W^{(m)}$, where $CA_m^{(i)}$ is the *i*th cross-attention output, n_h is the number of cross-attention heads and $W^{(m)}$ is a $\mathbb{R}^{C \times C}$ projection matrix. For simplicity, let us omit the superscript (i)in $CA_m^{(i)}$ in the following and CA_m can be obtained by:

$$Q^{(m)} = f_g^{(m-1)} W_Q^{(m)},$$

$$K^{(m)} = f_l W_K^{(m)},$$

$$V^{(m)} = f_l W_V^{(m)},$$

$$CA_m = softmax(\frac{Q^{(m)} K^{(m)}}{\sqrt{C/n_h}})V^{(m)}$$
(4)

where $W_Q^{(m)}, W_K^{(m)}, W_V^{(m)} \in \mathbb{R}^{C \times C/n_h}$ is query, key and value projection matrix, respectively.

4. Experiments

4.1. Datasets and Metrics

Google Landmark. Our models are trained on the Google Landmark v2 clean (GLDv2-clean) dataset, which is a cleaned version of the Google Landmark v2 dataset [42]. The training set of GLDv2-clean contains 1,580,470 images of 81,313 landmarks. Testing set of GLDv2-clean contains 761,757 index images and 117,577 test images. To

evaluate our models, We follow common practice [35] and report landmark retrieval and landmark recognition results on its standard testing set. In detail, there are 750 test images used for private testing set. We produce retrieval predictions by ranking the index set for each of the 750 test images and evaluate the landmark retrieval performance using the mAP@100 (which indicates mean average precision evaluated at the top 100 retrieval results) metric. As for the recognition task, the official private testing set contains 76,627 images and their predictions are produced by searching from the training set. The evaluation metric of landmark recognition task is global average precision (GAP). Details of the evaluation metrics and scripts are available online¹.

We mainly train our models on google landmarks v2 clean(GLDv2-clean) dataset which is a split of GLDv2 dataset. The GLDv2-clean dataset consists of 1,580,470 images from 81,313 landmarks. For testing, we evaluate on the standard test set of GLDv2 for retrieval and recognition task. The test set contains 117577 test images and 761757 index images. In the retrieval task, 750 images are used for private solution and 379 images are used for public solution and others are ignored among the test images. Retrieval system produces predictions by searching index set with test set while recognition system produces predictions by searching training set with test set. Retrieval is evaluated using mean Average Precision@100(mAP@100), which is a variant of the standard mAP metric that only considers the top-100 ranked images. Recognition is evaluated using Global Average Precision(GAP) with one prediction per query. It is calculated by sorting all predictions in descending order of their confidence.

ROxf and RPar. Revisited Oxford and Paris [29], denoted as Roxf and Rpar in this paper, provide improved annotations for the Oxford and Paris building datasets and introduce 3 new protocols of various difficulties. Roxf and Rpar comprise 4,993 and 6,322 images respectively and they both contain 70 query images for evaluation. We finally report mean average precision (mAP) using the medium and hard evaluation protocols to evaluate the retrieval performance. R1M is a large set of distractors, which consists of 1,001,001 high-resolution distracting images. The mAP results with the presence of "+1M" distractors is in Section. 6.

4.2. Implementation Details

We implement DALG variants using Swin-Transformer [22] tiny (Swin-T) and small (Swin-S) versions as backbones. Weights pre-trained on ImageNet-1K are used to initialize the backbone model parameters. As for the local branch and the cross-attention fusion module, weights are randomly initialized. AdamW optimizer and cosine decay of learning rate scheduler are employed to train our model. In total, 130 epochs are trained within which the first 5 epochs are trained for linear warm-up. Our models are trained with the initial learning rate of 0.00075 and 0.05 weight decay. We also retain most of the augmentation and regularization strategies of Swin-Transformer in the training phase, except Mixup, Cutmix and label smoothing. For the training of global branch, we use ArcFace margin loss with margin (*m*) of 0.25 and scale (γ) of 30. For local branch, softmax cross-entropy loss is used. For effectiveness, the global loss and local loss are empirically detached at f_l and f_2 , respectively. In testing phase, different from previous works [8,45], only single scale image is used for feature extraction.

The key building blocks of DALG is local branch and cross-attention fusion module. Specifically, in local branch, f_2 is divided into 7×7 overlapped windows, the overlapping ratio is determined by the window stride s_w , which equals half of window size, namely $s_w = W_s/2$. The channel dimension of f_c and f_l is 384 and 768 respectively, that means C = 768. The window-based multi-head attention layer in local branch contains 6 attention heads, the subsequent FFN is implemented to be two FC layers with GELU activation. The hidden size of the first FC layers is 1536 and the hidden size of the second FC laver is 384. The "Window Merge" module firstly combines the feature maps of the 7×7 overlapped windows and reshapes them to be a $B \times 2H \times 2W \times C/2$ tensor, the features of the overlapped regions are averaged for combination. Afterwards, a spatialto-depth operation is followed to produce a $B \times H \times W \times 2C$ tensor. Finally, in "Window Merge", a 1×1 convolution layer is applied to reduce the channel number to be C and produce $f_R \in R^{B \times H \times W \times C}$. In the spatial attention part, Conv-ReLU-Conv layers are used to predict the spatial attention map, kernel size of these convolution layers is set to 1×1 and the second convolution layer is activated using SoftPlus, output channel number of the two convolution layers are 768 and 1, respectively.

In the cross-attention module, there are 2 cross-attention functions stacked (*i.e.* M = 2) and each of them contains 12 attention heads. For each attention head, Q, K and V are projected via 768 × 64 matrices. The multi-head attention outputs are concatenated and projected to be a 768 dimensional vector. The "FFN" in \mathcal{T}_m is a two-layer perceptron and their hidden size is 1536 and 768, respectively.

Different from previous works [8, 45], only single scale of image is used for feature extraction. It reduces the latency of infer process a lot which makes our DALG method an efficient and practical solution to this field especially when the dataset is large.

4.3. Results

4.3.1 Comparison with State-of-the-art Methods

Comparison on Google Landmark.

¹https://github.com/cvdfoundation/google-landmark

Method	GLD version	Retrieva mAP%	l Recog. GAP%
R50-DELG global [8]	v1	20.4	32.4
R50-DELG global [8]	v2-clean	24.2	27.9
R50-DELG [8]	v1	22.3	59.2
R50-DELG [8]	v2-clean	24.3	55.2
R50-DELG+RRT [35]	v1	23.1	-
R50-DELG+RRT [35]	v2-clean	27.0	-
R101-ArcFace [42]	v1	20.6	33.2
R101-ArcFace [42]	v2-clean	24.1	27.3
R101-DELG global [8]	v1	21.7	32.0
R101-DELG global [8]	v2-clean	26.0	28.9
R101-DELG [8]	v1	24.3	61.2
R101-DELG [8]	v2-clean	26.8	56.4
Swin-T-DALG	v2-clean	30.0	62.1
Swin-S-DALG	v2-clean	<u>33.0</u>	<u>66.5</u>

Table 1. Results (% mAP / % GAP) of different solutions are obtained following the retrieval and recognition evaluation protocols. All models are trained with 512×512 resolution. Our results are shown in the bottom and underlined results are the best.

We first make a fair comparison of existing methods evaluated on the GLDv2 testing set. It will take a lot of time to evaluate on GLDv2 recognition task due to the standard protocol is to search train set with test set. However, the efficiency of our method which is single scale based end to end pipeline helps us evaluate on the recognition task quickly. Both landmark retrieval and recognition results are presented in Table 1. Obviously, even under the condition of single-scale testing, DALG outperforms all the other methods by a large margin. Specifically, Swin-T-DALG outperforms the recent transformer based re-ranking solution RRT [35], which uses local descriptors from DELG [8] for re-ranking, by 3% in the landmark retrieval task. Compared to R101-DELG, the gain is 3.2% in mAP and 0.9% in GAP for retrieval and recognition tasks, respectively. We can also conclude from Table 1 that landmark recognition performance is consistently better when models are trained on GLDv1, compared to training on GLDv2-clean. However, we observe that even if trained on GLDv2-clean, our DALG models significantly outperforms existing state-ofthe-art solutions in terms of landmark recognition performance, no matter they are trained on GLDv1 or not. When backbone is replaced by Swin-S, DALG achieves state-ofthe-art performance of 33% in mAP for landmark retrieval and 66.5% in GAP for landmark recognition.

Comparison on Roxf and Rpar Datasets.

Efficiency and effectiveness trade-off. We first provide results on Roxf and Rpar in Table 2 to compare our model with existing solutions in terms of their capabilities

of balancing performance and inference complexity. For fair comparison, all models are trained with 512×512 image resolution. From this table, we can see that most of previous solutions suffer from heavy memory consumption and inference latency. For example, local feature based method DELF+ASMK [25] or two-stage solutions DELG [8] and RRT [35] consume very huge memory because local descriptors have to be stored for retrieval. CSA [27] can largely save memory by dynamically aggregating local descriptors. The memory usage of our DALG and DOLG [45] are both very limited (2.9G vs. 1.9G), this is because DALG generates 768-dim descriptor rather than 512. However, efficiency of DOLG is greatly limited because it uses 5 image scales for inference. Swin-S-DALG is $4 \times$ faster than R50-DOLG, meanwhile, their mAPs are quite close (79.94 vs. 80.5). The experimental results in Table 2 evidently show the well trade-off achieved by DALG.

4.3.2 Comparing DALG with Other Backbones

We also compare our model with other backbones to show the effectiveness of our proposed deep attentive local and global modeling strategy. Image resolution of 256×256 is used for saving training cost. First of all, we notice that many Transformer-based frameworks can naturally conduct global attentive modeling, because the multi-head attention mechanism in Transformer can well capture the feature relationship among different input patches. Therefore, Transformer can be regarded to be an off-the-shelf framework, which performs local modeling via patch-wise feed forwarding operations and global modeling via cross-patch multi-head attention. We choose ViT-S [15] and Swin-S [22] as reference solutions and train them using ArcFace loss. Results are in the top of Table 3. From these results, we can see that our DALG outperforms these existing Transformer based frameworks remarkably, this validates that our explicit attentive local and global modeling and fusion framework is a better design. Secondly, we would like to show how DALG can be used in a plug-andplay fashion for conventional convolutional network. We replace the backbone to be ResNet-50 and the local branch of DALG is appended to the res3 of ResNet-50. Then, the cross-attention module is used to fuse the global feature of ResNet-50 and the local feature produced by our local branch. The results are shown in the middle of Table 3. We can see that the proposed DALG mechanism is also applicable for convolution network.

4.3.3 Ablation Study

In this section, we conduct ablation experiments based on the Swin-S backbone. Image resolution of 256×256 is used for saving training cost. Results (% mAP) are reported on Roxf and Rpar under single-scale testing.

Method	Year	Train	Latency	Mem(G	B,"+1M")	Med	lium	Ha	urd
wiethou	Teal Train	ITalli	(ms)	Roxf	Rpar	Roxf	Rpar	Roxf	Rpar
(A) Local feature aggrega	ation								
DELF-ASMK* [25, 29]	$\overline{ICCV17}$	Landmarks	$-\bar{201}$	477.9	478.5	67.80	76.90	43.10	55.40
DELF-R-ASMK* [36]	ICCV17	Landmarks	2260	27.6	27.6	76.00	80.20	52.40	58.60
HOW-ASMK [38]	ECCV20	SfM-120k	127	14.3	14.3	79.40	81.60	56.90	62.40
MDA-ASMK [44]	ICCV21	SfM-120k	140	7.4	7.4	79.50	81.10	59.20	62.70
R101-CSA [27]	NeurIPS21	SfM-120k	212	7.7	7.7	78.20	88.20	59.10	75.30
(B) Global features									
R50-DELG [8]	$\bar{E}\bar{C}\bar{C}\bar{V}\bar{2}\bar{0}$	GLDv2-clean	-100^{r}	$-\bar{7}.\bar{6}$	7.6	73.60	81.60	$5\bar{1}.\bar{0}\bar{0}$	71.50
R101-DELG [8]	ECCV20	GLDv2-clean	145 ^r	7.6	7.6	76.30	86.60	55.60	72.40
(C) Global features + Loo	cal feature re-i	ranking							
R50-DELG [8]	ECCV20	GLDv2-clean	211^{f}	485.5	486.2	78.30	85.70	57.90	71.00
R101-DELG [8]	ECCV20	GLDv2-clean	383^{f}	485.9	486.6	81.20	87.20	64.00	72.80
DELG+RRT [35]	ICCV21	GLDv2-clean	571	243.0	243.3	78.10	86.70	60.20	75.10
(C) Global and Local fea	(C) Global and Local feature fusion								
R50-DOLG [45]	$\overline{ICCV21}$	GLDv2-clean	160	1.9	1.9	80.50	89.81	$\overline{58.82}$	77.70
R101-DOLG [45]	ICCV21	GLDv2-clean	224	1.9	1.9	81.50	91.02	61.10	80.30
Swin-T-DALG	ours	GLDv2-clean	33	2.9	2.9	78.72	88.23	54.73	76.03
Swin-S-DALG	ours	GLDv2-clean	40	2.9	2.9	79.94	90.04	57.55	79.06

Table 2. Results (% mAP) of different models trained with 512×512 resolution. Our results are summarized in the bottom. Latency of DALG is tested on a V100 GPU and ^{*r*} denotes that the value is measured with our reproduction. Latency values of other methods are officially provided and tested on a P100 GPU, which is comparable with V100. ^{*f*} denotes only latency of the global and local feature extraction of DELG is reported, latency of re-ranking by RANSAC for 1k iterations is excluded. Our DALG model is under 512×512 single-scale testing. Memory is measure when inference with the presence of "+1M" distractors. Codes and models of DOLG [45] are provided by its authors.

Method	Ro	oxf	Rpar		
Wiethou	М	Н	М	Н	
ViT-S [15]	74.53	50.30	87.05	73.22	
Swin-S	76.35	52.73	87.21	73.95	
R50	72.83	44.43	84.54	68.81	
R50-DALG	73.34	45.28	84.72	68.30	
Swin-T-DALG	76.36	50.81	86.46	72.67	
Swin-S-DALG	<u>78.01</u>	<u>54.40</u>	<u>88.97</u>	<u>76.35</u>	

Table 3. Results (% mAP) of different models trained with 256×256 resolution. All methods are trained on "GLDv2-clean" dataset. Our final results are summarized in the bottom and the underlined numbers are the best performances. All models in the table are under the single-scale testing paradigm.

Local branch. It contains overlapped Win-MSA modules and spatial attention module. We investigate how each component in the local branch will affect the performance by removing it from our model, and the experimental results are summarized in Table 4. The "w/o Local Branch", "w/o Win-MSA" and "w/o Spatial" refer to removing the local

Config	Ro	oxf	Rpar		
Coning	М	Н	М	Н	
w/o Loacl Branch	76.36	49.80	87.78	74.62	
w/o Win-MSA	75.86	50.36	86.61	73.36	
w/o Spatial	77.36	53.75	88.19	75.72	
Full Model (DALG)	78.01	54.40	88.97	76.35	

Table 4. Ablation study on the local branch in our framework.

branch, window-based attention module and spatial attention module from DALG, respectively. The performances of these three models are inferior to the full model (DALG). And the result of 'w/o Win-MSA' shows that naively fusing the local features from f_2 and the global feature f_g by cross attention leads to the worst performance, even worse than "w/o Local Branch" which means only f_g is used. This is because f_2 is quite shallow feature, directly combining it to f_g can harm the overall representation. Spatial attention can further boost the performance, for example, it gains from 77.36 to 78.01 on Roxf-M and 88.19 to 88.97 on Rpar-M.

Verification of the overlapped Win-MSA. In DALG, we use window based mulit-head self-attention with over-

Method	Ro	oxf	Rpar		
wiethou	M H		М	Н	
MSA	77.62	54.19	87.92	75.89	
N-Win-MSA	77.48	53.65	88.14	75.84	
O-Win-MSA	78.01	54.40	88.97	76.35	

Table 5. Experimental results of different attention modules. "MSA" means multi-head self-attention within the whole feature map, "N-Win-MSA" means MSA with non-overlapped window partition and "O-Win-MSA" denotes overlapped Win-MSA.

Method	R	oxf	Rpar		
Wiethou	M H		М	Н	
ADD	76.50	50.24	87.16	73.47	
Orthogonal [45]	76.88	52.18	88.85	77.31	
Cross-Attention	78.01	54.40	88.97	76.35	

Table 6. Ablation study of different feature fusion methods.

lapped window partition to model local features. To show the importance of our design choices, we provide a comparison between different types of attention mechanisms used for exploiting local visual patterns, including multihead self-attention (MSA) within the whole local feature map, non-overlapped window-based self-attention (N-Win-MSA) and our overlapped window-based self-attention (O-Win-MSA). The results can be found in Table 5. From the results of first two rows, we can see that window-based multi-head attention is comparable with applying multihead attention on the whole feature map. This is intuitively reasonable, because the local branch targets at extracting discriminative local information and window-based attention strategy can be manually forced to focus on local regions for features extraction. Nevertheless, attention on the whole feature map will be more homogeneous as the global branch and is more expensive, although global receptive field can be achieved. Actually, we cannot ensure the partition boundary will not contain critical local information, therefore overlapped partition can well alleviate the damage resulted from separated local context. With overlapped window partition, we can see O-Win-MSA outperforms N-Win-MSA by 0.53 and 0.83 on Roxf-M and Rpar-M, 0.75 and 0.51 on Roxf-H and Rpar-H, respectively. These results also show that overlapped partition is better.

Fusion strategy. In Table 6, we study different feature aggregation methods, including naively adding f'_l to f_g (ADD), recently proposed handcrafted orthogonal fusion in [45] and the Cross-Attention fusion method proposed in this paper. From these results, we can see the proposed cross-attention fusion mechanism overall outperforms the recent state-of-the-art orthogonal fusion. With our fusion method, the mAP is improved from 76.88 to 78.01 and

	Ro	oxf	Rpar	
	М	Н	М	Н
W/o Stop Back-Prop	76.35	52.18	86.23	72.62
Stop CE at f_2	76.47	52.43	87.39	75.90
Stop ArcFace at f_l	77.46	53.62	87.12	75.89
Stop Both (Ours)	78.01	54.40	88.97	76.35

Table 7. Comparison of different training strategies. "W/o Stop Back-prop" means the Arcface loss of global branch and the auxiliary CE loss are both totally back-propagated. "Stop CE at f_2 " means we prevent the gradients of auxiliary cross-entropy loss from back-propagating into the 2nd stage of Swin-Transformer. "Stop ArcFace at f_l " denotes the global ArcFace loss stops back-propagation at f_l . "Stop Both" is our design choice.

88.85 to 88.97 on Roxf-M and Rpar-M, respectively. In orthogonal fusion, no parameters present and the whole strategy is handcrafted, meanwhile, cross-attention fusion can be learned from training data. The main cause of its superiority comes from the learnable multi-head cross attention functions, because data-driven solution is always more powerful than handcrafted strategies.

Stop gradients. To encourage independent local and global feature exploiting, we propose to stop the gradients of the global loss from back-propagating to the local branch and the gradients of the local loss is also detached such that it will not back-propagate to the backbone. We provide empirical results in Table 7 to validate our design choice. From this table, it can be seen that stop gradients of both local and global loss at f_2 and f_l respectively can achieve the best mAP results. If one of the two or both stopping points are disabled, the retrieval performance degrades obviously. This empirically supports our intuition that letting the global and local branches be optimized separately can enable sufficient global and local visual patterns exploiting, and it also shows the effectiveness of our training strategy.

5. Conclusion

In this paper, we make the first attempt to well balance complexity and efficacy in image retrieval via a fully attention-based solution. With our model DALG, single-stage image retrieval can be further simplified to the paradigm of inference with single-scale input image. Our work successfully abandons the previous common practice of multi-scale testing, therefore, complexity can be remarkably decreased. Meanwhile, We show our method can achieve very competitive retrieval performance, owing to the proposed deep attention-based global and local modeling as well as the learnable local and global fusion strategy. Hopefully, our work will inspire the community to pay more attention on trade-off between efficiency and effectiveness.

References

- Relja Arandjelovic, Petr Gronat, Akihiko Torii, Tomas Pajdla, and Josef Sivic. Netvlad: Cnn architecture for weakly supervised place recognition. In *Proceedings of the IEEE conference on computer vision and pattern recognition*, pages 5297–5307, 2016. 1, 2
- [2] Yannis Avrithis and Giorgos Tolias. Hough pyramid matching: Speeded-up geometry re-ranking for large scale image retrieval. *International journal of computer vision*, 107(1):1– 19, 2014. 2
- [3] Artem Babenko and Victor Lempitsky. Aggregating local deep features for image retrieval. In *Proceedings of the IEEE international conference on computer vision*, pages 1269– 1277, 2015. 2
- [4] Artem Babenko, Anton Slesarev, Alexandr Chigorin, and Victor Lempitsky. Neural codes for image retrieval. In *European conference on computer vision*, pages 584–599. Springer, 2014. 1, 2
- [5] Vassileios Balntas, Edgar Riba, Daniel Ponsa, and Krystian Mikolajczyk. Learning local feature descriptors with triplets and shallow convolutional neural networks. In *Bmvc*, volume 1, page 3, 2016. 2
- [6] Herbert Bay, Andreas Ess, Tinne Tuytelaars, and Luc Van Gool. Speeded-up robust features (surf). *Computer vi*sion and image understanding, 110(3):346–359, 2008. 1, 2
- [7] Michael M Bronstein, Alexander M Bronstein, Fabrice Michel, and Nikos Paragios. Data fusion through crossmodality metric learning using similarity-sensitive hashing. In 2010 IEEE computer society conference on computer vision and pattern recognition, pages 3594–3601. IEEE, 2010.
- [8] Bingyi Cao, André Araujo, and Jack Sim. Unifying deep local and global features for image search. In *European Conference on Computer Vision*, pages 726–743. Springer, 2020. 1, 2, 5, 6, 7, 11
- [9] Nicolas Carion, Francisco Massa, Gabriel Synnaeve, Nicolas Usunier, Alexander Kirillov, and Sergey Zagoruyko. End-toend object detection with transformers. In *European Conference on Computer Vision*, pages 213–229. Springer, 2020.
- [10] Weihua Chen, Xiaotang Chen, Jianguo Zhang, and Kaiqi Huang. Beyond triplet loss: a deep quadruplet network for person re-identification. In *Proceedings of the IEEE conference on computer vision and pattern recognition*, pages 403–412, 2017. 2
- [11] Wei Chen, Yu Liu, Weiping Wang, Erwin Bakker, Theodoros Georgiou, Paul Fieguth, Li Liu, and Michael S Lew. Deep image retrieval: A survey. *arXiv preprint arXiv:2101.11282*, 2021. 2
- [12] Random Sample Consensus. A paradigm for model fitting with applications to image analysis and automated cartography. *MA Fischler, RC Bolles*, 6:381–395, 1981. 2
- [13] Jiankang Deng, Jia Guo, Niannan Xue, and Stefanos Zafeiriou. Arcface: Additive angular margin loss for deep face recognition. In *Proceedings of the IEEE/CVF Conference on Computer Vision and Pattern Recognition*, pages 4690–4699, 2019. 2, 3

- [14] Daniel DeTone, Tomasz Malisiewicz, and Andrew Rabinovich. Superpoint: Self-supervised interest point detection and description. In *Proceedings of the IEEE conference on computer vision and pattern recognition workshops*, pages 224–236, 2018. 2
- [15] Alexey Dosovitskiy, Lucas Beyer, Alexander Kolesnikov, Dirk Weissenborn, Xiaohua Zhai, Thomas Unterthiner, Mostafa Dehghani, Matthias Minderer, Georg Heigold, Sylvain Gelly, et al. An image is worth 16x16 words: Transformers for image recognition at scale. In *International Conference on Learning Representations*, 2020. 2, 6, 7
- [16] Mihai Dusmanu, Ignacio Rocco, Tomas Pajdla, Marc Pollefeys, Josef Sivic, Akihiko Torii, and Torsten Sattler. D2-net: A trainable cnn for joint detection and description of local features. arXiv preprint arXiv:1905.03561, 2019. 2
- [17] Albert Gordo, Jon Almazan, Jerome Revaud, and Diane Larlus. End-to-end learning of deep visual representations for image retrieval. *International Journal of Computer Vision*, 124(2):237–254, 2017. 1, 2
- [18] Kun He, Yan Lu, and Stan Sclaroff. Local descriptors optimized for average precision. In *Proceedings of the IEEE conference on computer vision and pattern recognition*, pages 596–605, 2018. 2
- [19] Kaiming He, Xiangyu Zhang, Shaoqing Ren, and Jian Sun. Identity mappings in deep residual networks. In *European* conference on computer vision, pages 630–645. Springer, 2016. 2, 3
- [20] Herve Jegou, Matthijs Douze, and Cordelia Schmid. Hamming embedding and weak geometric consistency for large scale image search. In *European conference on computer* vision, pages 304–317. Springer, 2008. 2
- [21] Hervé Jégou, Matthijs Douze, Cordelia Schmid, and Patrick Pérez. Aggregating local descriptors into a compact representation. 2
- [22] Ze Liu, Yutong Lin, Yue Cao, Han Hu, Yixuan Wei, Zheng Zhang, Stephen Lin, and Baining Guo. Swin transformer: Hierarchical vision transformer using shifted windows. arXiv preprint arXiv:2103.14030, 2021. 2, 3, 5, 6
- [23] David G Lowe. Distinctive image features from scaleinvariant keypoints. *International journal of computer vision*, 60(2):91–110, 2004. 1, 2
- [24] Tony Ng, Vassileios Balntas, Yurun Tian, and Krystian Mikolajczyk. Solar: Second-order loss and attention for image retrieval. Arxiv, 2020. 1, 2
- [25] Hyeonwoo Noh, Andre Araujo, Jack Sim, Tobias Weyand, and Bohyung Han. Large-scale image retrieval with attentive deep local features. In *Proceedings of the IEEE international conference on computer vision*, pages 3456–3465, 2017. 1, 2, 6, 7, 11
- [26] Jianbo Ouyang, Hui Wu, Min Wang, Wengang Zhou, and Houqiang Li. Contextual similarity aggregation with self-attention for visual re-ranking. arXiv preprint arXiv:2110.13430, 2021. 2
- [27] Jianbo Ouyang, Hui Wu, Min Wang, Wengang Zhou, and Houqiang Li. Contextual similarity aggregation with self-attention for visual re-ranking. arXiv eprint arXiv:2110.13430, 2021. 6, 7, 11

- [28] James Philbin, Ondrej Chum, Michael Isard, Josef Sivic, and Andrew Zisserman. Object retrieval with large vocabularies and fast spatial matching. In 2007 IEEE conference on computer vision and pattern recognition, pages 1–8. IEEE, 2007.
 2
- [29] Filip Radenović, Ahmet Iscen, Giorgos Tolias, Yannis Avrithis, and Ondřej Chum. Revisiting oxford and paris: Large-scale image retrieval benchmarking. In *Proceedings* of the IEEE Conference on Computer Vision and Pattern Recognition, pages 5706–5715, 2018. 2, 5, 7, 11
- [30] Filip Radenović, Giorgos Tolias, and Ondřej Chum. Finetuning cnn image retrieval with no human annotation. *IEEE transactions on pattern analysis and machine intelligence*, 41(7):1655–1668, 2018. 2
- [31] Jerome Revaud, Jon Almazán, Rafael S Rezende, and Cesar Roberto de Souza. Learning with average precision: Training image retrieval with a listwise loss. In *Proceedings of the IEEE/CVF International Conference on Computer Vision*, pages 5107–5116, 2019. 1, 2
- [32] Jerome Revaud, Philippe Weinzaepfel, César De Souza, Noe Pion, Gabriela Csurka, Yohann Cabon, and Martin Humenberger. R2d2: repeatable and reliable detector and descriptor. *arXiv preprint arXiv:1906.06195*, 2019. 2
- [33] Jorge Sánchez, Florent Perronnin, Thomas Mensink, and Jakob Verbeek. Image classification with the fisher vector: Theory and practice. *International journal of computer vision*, 105(3):222–245, 2013. 2
- [34] Oriane Siméoni, Yannis Avrithis, and Ondrej Chum. Local features and visual words emerge in activations. In Proceedings of the IEEE/CVF Conference on Computer Vision and Pattern Recognition, pages 11651–11660, 2019. 1
- [35] Fuwen Tan, Jiangbo Yuan, and Vicente Ordonez. Instancelevel image retrieval using reranking transformers. In 2007 IEEE International conference on Computer Vision. IEEE, 2021. 2, 5, 6, 7, 11
- [36] Marvin Teichmann, Andre Araujo, Menglong Zhu, and Jack Sim. Detect-to-retrieve: Efficient regional aggregation for image search. arXiv, 2019. 7, 11
- [37] Giorgos Tolias, Yannis Avrithis, and Hervé Jégou. Image search with selective match kernels: aggregation across single and multiple images. *International Journal of Computer Vision*, 116(3):247–261, 2016. 2
- [38] Giorgos Tolias, Tomas Jenicek, and Ondřej Chum. Learning and aggregating deep local descriptors for instance-level recognition. In *European Conference on Computer Vision*, pages 460–477. Springer, 2020. 2, 7, 11

- [39] Giorgos Tolias, Ronan Sicre, and Hervé Jégou. Particular object retrieval with integral max-pooling of cnn activations. arXiv preprint arXiv:1511.05879, 2015. 2
- [40] Hao Wang, Yitong Wang, Zheng Zhou, Xing Ji, Dihong Gong, Jingchao Zhou, Zhifeng Li, and Wei Liu. Cosface: Large margin cosine loss for deep face recognition. In *Proceedings of the IEEE conference on computer vision and pattern recognition*, pages 5265–5274, 2018. 2
- [41] Jian Wang, Feng Zhou, Shilei Wen, Xiao Liu, and Yuanqing Lin. Deep metric learning with angular loss. In *Proceedings* of the IEEE International Conference on Computer Vision, pages 2593–2601, 2017. 2
- [42] Tobias Weyand, Andre Araujo, Bingyi Cao, and Jack Sim. Google landmarks dataset v2-a large-scale benchmark for instance-level recognition and retrieval. In Proceedings of the IEEE/CVF Conference on Computer Vision and Pattern Recognition, pages 2575–2584, 2020. 2, 4, 6
- [43] Hui Wu, Min Wang, Wengang Zhou, and Houqiang Li. Learning deep local features with multiple dynamic attentions for large-scale image retrieval. In *Proceedings of the IEEE/CVF International Conference on Computer Vision*, pages 11416–11425, 2021. 2
- [44] Hui Wu, Min Wang, Wengang Zhou, and Houqiang Li. Learning deep local features with multiple dynamic attentions for large-scale image retrieval. In *Proceedings of the IEEE/CVF International Conference on Computer Vision* (*ICCV*), pages 11416–11425, October 2021. 7, 11
- [45] Min Yang, Dongliang He, Miao Fan, Baorong Shi, Xuetong Xue, Fu Li, Errui Ding, and Jizhou Huang. Dolg: Singlestage image retrieval with deep orthogonal fusion of local and global features. In *Proceedings of the IEEE/CVF International Conference on Computer Vision (ICCV)*, pages 11772–11781, October 2021. 1, 2, 3, 4, 5, 6, 7, 8, 11, 12
- [46] Kwang Moo Yi, Eduard Trulls, Vincent Lepetit, and Pascal Fua. Lift: Learned invariant feature transform. In *European* conference on computer vision, pages 467–483. Springer, 2016. 2
- [47] Yin Zhang, Rong Jin, and Zhi-Hua Zhou. Understanding bag-of-words model: a statistical framework. *International Journal of Machine Learning and Cybernetics*, 1(1-4):43– 52, 2010. 2
- [48] Wengang Zhou, Houqiang Li, and Qi Tian. Recent advance in content-based image retrieval: A literature survey. arXiv preprint arXiv:1706.06064, 2017. 2

	+1M distrac					
Method	Med	lium	Ha	ırd		
	Roxf	Rpar	Roxf	Rpar		
(A) Local feature aggrega	ation					
DELF-ASMK* [25, 29]	53.80	57.30	31.20	26.40		
DELF-R-ASMK* [36]	64.00	59.70	38.10	29.40		
HOW-ASMK [38]	65.80	61.80	38.90	33.70		
MDA-ASMK [44]	65.60	61.30	42.60	35.00		
(B) Global features						
R50-DELG [8]	$\bar{60.60}$	$6\bar{8}.\bar{6}0$	32.70	44.40		
R101-DELG [8]	63.70	70.60	37.50	46.90		
(C) Global features + Loo	cal featui	e re-rank	cing			
R50-DELG [8]	67.20	69.60	43.60	45.70		
R101-DELG [8]	69.10	71.50	47.50	48.70		
DELG+RRT [35]	67.00	69.80	44.10	49.40		
R101-CSA [27]	61.50	71.60	38.20	51.00		
(C) Global and Local feature fusion						
R50-DOLG [45]	76.58	80.79	52.21	62.83		
R101-DOLG [45]	77.43	83.29	54.81	66.69		
Swin-T-DALG	72.02	79.80	45.00	61.39		
Swin-S-DALG	75.79	79.49	51.74	62.32		

Table 8. "+1M" Results (% mAP) of different solutions. " \star " means feature quantization is used. We use ^{ss} to mark the single-scale testing paradigm for DOLG. The models are trained with 512 × 512 training image resolution. In the most bottom part of this table, results are evaluated with 512 × 512 input resolution, meanwhile, the rest is obtained via multi-scale testing.

A. Results with "+1M" Distractors

To evaluate the impact of distractors, we follow common practice [8, 25, 45] to introduce the "+1M" dataset, which contains about 1M distracting images, to Roxf and Rpar. With presence of distractors, the performance comparison are summarized in Table 8. From this table, we can see that our DALG is competitive to DELG [8] and DOLG [45]. Specificially, Swin-S-DALG single scale testing achieves 75.79% and 51.74% on Roxf-M and Rpar-M, respectively. The mAP performance is a little bit inferior compared to the original R101-DOLG, but our Swin-S-DALG model is much more efficient than R101-DOLG (please refer to Table 1 in our main paper, Swin-S-DALG is $6 \times$ the speed of R101-DOLG.).

B. Visualization of Feature Activation

We visualize the feature activation maps for our model and the recent state-of-the-art DOLG [45]. Several results are presented in Figure 5. The left most column shows the input images, the middle part are feature activation maps extracted from our DALG model and maps from the DOLG. We can see from column b) that the 2nd stage feature f_2 in DALG is activated majorly by the salient regions, but there still have many irrelevant regions being activated. Meanwhile, from column c), we observe that the local features f_l are more focus on the distinguishable pixels and many of the irrelevant parts are suppressed. These visualization results show that the local branch of our DALG can well model local visual patterns and dominant features can be obtained. Column d) shows the activation maps of the final compact descriptor f of DALG, it can be observed that the DALG model can well attend to the landmarks. Column e) f) and g) present the activations maps of DOLG for comparison, we obtain these activation map by single-scale testing as well. The local feature res3 of DOLG is also majorly activated by relevant regions e), meanwhile, its local feature f_l generated by DOLG's local branch f) is much more sparsely activated by image pixels when compared to c). The activation map of the final descriptor of DOLG f is shown in column g), we can see from g) and d), the final descriptors generated by DALG are activated by more relevant regions and are also being less activated by irrelevant pixels. These visualization results show that our proposal deep attentive local and global modeling as well as fusion scheme can better capture the diverse visual patterns that can be leveraged for more accurate image retrieval.

C. More Case Studies

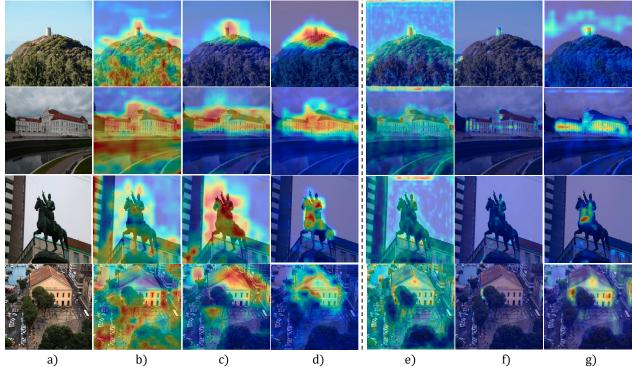
More image retrieval cases are demonstrated in Figure 6. Similar observations as those in our main paper can be obtained from these results.

D. mP@K Performance

In order to show the percision, we further report mP@K as supplementary evaluation. From these results, we see that the precision of our proposed DALG framework is also very competitive.

Method	mP@k	Ro	Roxf		Rpar	
wienioù	IIIF @K	М	Н	М	Н	
	k=5	95.71	78.86	99.14	94.29	
Swin-T-DALG	k=10	91.57	68.29	97.71	92.00	
Swin S DALC	k=5	95.71	79.43	98.86	94.29	
Swin-S-DALG	k=10	92.00	72.29	97.71	92.57	

Table 9. Results (% mP@K) of DALG trained with 512×512 resolution. Single-scale testing with resolution of 512×512 is performed.





g)

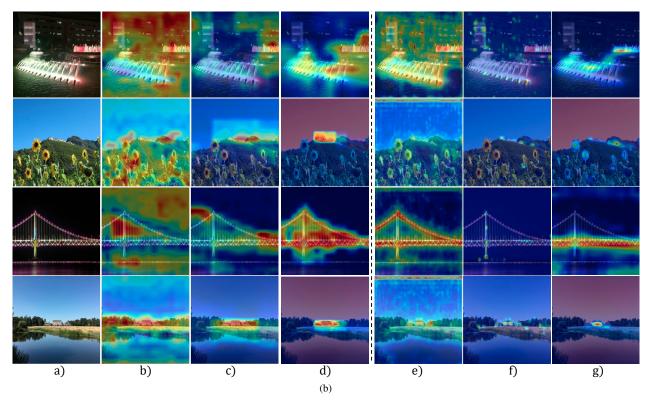


Figure 5. Visualization of feature activation. From left to right, a) input image; b) activation map of f_2 , c) activation map of f_l and d) activation map of f in our DALG; e) activation map of f_3 , f) activation map of local feature f_l , g) activation map of final descriptor f in DOLG [45].



Figure 6. More Visualization results of the retrieval performance. We show top 3 to top 6 results of DELG^{ss}, DELG, DOLG^{ss}, DOLG, and DALG from the top to the bottom in this figure, where ^{ss} means the results are obtained with single-scale inference. The models are trained under image resolution of 512×512 . Red and green boxes denote wrong and correct results, respectively.