FL-Tuning: Layer Tuning for Feed-Forward Network in Transformer

Jingping Liu¹, Yuqiu Song¹, Kui Xue², Hongli Sun¹, Chao Wang³, Lihan Chen³, Haiyun Jiang⁴, Jiaqing Liang³, Tong Ruan^{1*}

¹School of Information Science and Engineering, East China University of Science and Technology ²Shanghai Artificial Intelligence Laboratory, Shanghai, China ³Shanghai Key Laboratory of Data Science, School of Computer Science, Fudan University

⁴Tencent AI Lab, Shenzhen, China, {jingpingliu, ruantong}@ecust.edu.cn

Abstract

Prompt tuning is an emerging way of adapting pre-trained language models to downstream tasks. However, the existing studies are mainly to add prompts to the input sequence. This way would not work as expected due to the intermediate multi-head self-attention and feed-forward network computation, making model optimization not very smooth. Hence, we propose a novel tuning way called layer tuning, aiming to add learnable parameters in Transformer layers. Specifically, we focus on layer tuning for feed-forward network in the Transformer, namely FL-tuning. It introduces additional units into the hidden layer of each feed-forward network. We conduct extensive experiments on the public CLUE benchmark. The results show that: 1) Our FL-tuning outperforms prompt tuning methods under both full-data and few-shot settings in almost all cases. In particular, it improves accuracy by 17.93% (full-data setting) on WSC 1.0 and F1 by 16.142% (few-shot setting) on CLUENER over P-tuning v2. 2) Our FL-tuning is more stable and converges about 1.17 times faster than P-tuning v2. 3) With only about 3% of Transformer's parameters to be trained, FL-tuning is comparable with fine-tuning on most datasets, and significantly outperforms fine-tuning (e.g., accuracy improved by 12.9% on WSC 1.1) on several datasets. The source codes are available at https://github.com/genggui001/FL-Tuning.

1 Introduction

Pre-trained language models (PLMs), such as ELMo [1] and BERT [2], have become increasingly important in natural language processing. The popular way to accommodate general-purpose PLMs to specific downstream tasks is to **FINE TUNE** them by updating all the parameters. As a result, it is necessary to store a modified copy of full-size model parameters for each task [3]. However, this would be prohibitively expensive when applying the model to a large number of tasks [4–6].

PROMPT TUNING is an emerging way to adapt PLMs to downstream tasks, which *adds prompts to the input sequence* and feeds the new input to PLMs in the pre-training task. In this way, all PLM parameters are frozen and only the task-specific prompt is updated. **Discrete prompt tuning** is the first method that leverages text tokens as the prompt to the original input [7]. For example, in text classification, a common prompt tuning method is to concatenate an input (e.g., "I haven't published a paper.") with the prompt "I felt [MASK]" and ask PLMs to fill the masked token with "happy" or "sad". Since the PLMs are continuous from an optimization point of view, it is difficult to achieve the optimum with discrete prompts [8]. **Continuous prompt tuning** is thus proposed to replace text

^{*}Corresponding author

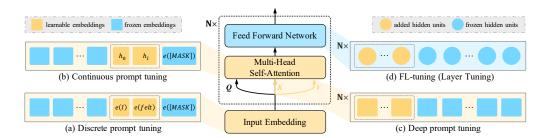


Figure 1: The difference between FL-tuning and prompt tuning. The former introduces learnable parameters to each FFN in the Transformer, while the latter adds tokens/embeddings to the input.

tokens with trainable embeddings, which outperforms discrete prompt tuning on many tasks [6, 8, 9]. However, the impact of input prompts before the first transformer layer will gradually weaken due to the multiple intermediate layers' computation [8]. To address this problem, **deep prompt tuning** [8] is proposed, which takes continuous embeddings as the prompt to the input sequence of each layer in PLMs. Although this method has shown better performance on many tasks, its essence is still only adding a few parameters as prompts to the input. These prompts would not work as expected due to the intermediate multi-head self-attention and feed-forward network computation, making model optimization not very smooth. This situation leads to limited performance gain, unstable training, and slow convergence.

To address the above problem, we propose a novel tuning way, namely LAYER TUNING, for adapting PLMs to downstream tasks. Different from prompt tuning, layer tuning is to add learnable parameters to the Transformer layers with original PLM parameters frozen. Transformer [10] mainly contains two sub-layers: multi-head self-attention and feed-forward network (FFN). In this paper, we mainly focus on Layer Tuning for Feed-forward network in the Transformer, namely **FL-tuning**. As shown in Figure 1, it aims at introducing additional hidden units into each FFN layer. In other words, FL-tuning expands the dimensions of the weight matrices (W_1 and W_2 in Eq. (1)) and bias (b_1) of the linear layers in FFN. The reason for tuning on FFN is that it accounts for about 2/3 of the number of parameters in the Transformer encoder [11], and it is expected to obtain better results. Due to the inconvenience of directly operating on the expanded weight matrices and biases, we split them into fixed and learnable parts. Hence, we can perform independent operations on the two parts to simplify the implementation process. The feasibility of this "split" idea is rigorously proved theoretically in Section 4.2. In addition, we also prove that the influence of the trainable weight matrices and bias on model performance is independent of their positions in the expanded ones. That is, the learnable part can be placed at any position in the expanded weight matrices and bias.

Contributions. The contributions in this paper are summarized as follows:

- To the best of our knowledge, we are the first to propose layer tuning for adapting PLMs to downstream task. The most distinguish characteristic is that it adds learnable parameters in Transformer layers.
- We propose a method of layer tuning for feed-forward network in the Transformer, namely FL-tuning. Our tuning method is more stable and converges faster than P-tuning v2.
- We conduct extensive experiments on 7 downstream tasks and 11 NLU datasets. The results show that our FL-tuning outperforms prompt tuning in almost all cases. In addition, with only about 3% of Transformer's parameters to be trained, it is comparable with fine-tuning on most datasets, and significantly outperforms fine-tuning on several datasets.

2 Related Work

Prompt tuning adapts PLMs to downstream tasks by adding prompts to the input sequence and has been verified effective in many NLP applications [12–16]. These methods can be divided into three categories. First, discrete prompt tuning directly generates the results without changing the

pre-trained model parameters based only on the text tokens. LM-BFF [16] introduces T5 [17] into the template search process to generate tokens. Typical studies also include GPT-3 [12] and LAMA [18]. Second, the appearance of P-tuning [9] turns on continuous prompt tuning work, which replaces text tokens with trainable embeddings to overcome the limitation of sub-optimal performance in the previous methods. P-tuning [9] introduces continuous embeddings learned by LSTM to the original sequence of input word embeddings. Prefix-tuning [3] designs task-specific trainable prefixes for natural language generation tasks. Third, deep prompt tuning is proposed to solve the challenges of continuous prompt tuning, which are the lack of universality across scales and tasks. P-tuning v2 [8] applies continuous embeddings as the prompts to the input sequence of each layer in PLMs. Unlike the above studies, we aim to propose a novel PLMs' tuning way, namely layer tuning, which adds learnable parameters to the Transformer layers.

Transformer has been proved to be an effective architecture for PLMs [10]. It is an encoder-decoder structure, which is composed of multi-head self-attention and FFN. Much effort is dedicated to improve the Transformer's capability [19] and can be divided into three categories. First, some studies attempt to design a novel self-attention architecture in the Transformer [20–24]. Linformer [25] proposes a new self-attention mechanism, which reduces the complexity of self-attention to O(n) in both time and space. Second, although FFN is just a multi-layer perceptron, it accounts for about 2/3 of the number of parameters in the Transformer encoder. Kformer [26] improves the ability of PLMs by incorporating external knowledge into the FFN in the Transformer. Third, in addition to the separate researches on the two sub-layers, there are also many studies to modify the Transformer structure. Fan et al. [19] strength the Transformer with a dynamic mask attention network before the multi-head self-attention. Press et al. [27] study the impact of the combined order of the two sub-layers in the Transformer, this paper focuses on introducing hidden units to each FFN layer for PLMs' tuning.

3 Preliminaries

In this section, we briefly review the multi-head self-attention and feed-forward network in the Transformer architecture. Besides, we give the definitions of three kinds of prompt tuning, including discrete prompt tuning, continuous prompt tuning, and deep prompt tuning.

3.1 Transformer

The Transformer model is based on an encoder-decoder structure. Each encoder (decoder) is composed of a stack of identical blocks, containing multi-head self-attention and feed-forward network. These two sub-layers are formulated as follows:

$$Attention(Q, K, V) = Softmax(\frac{QK^T}{\sqrt{d_k}})V, \quad FFN(X) = ReLU(XW_1 + b_1)W_2 + b_2, \quad (1)$$

where $X \in \mathbb{R}^{d_u \times d_m}$, $Q = XW^Q$, $K = XW^K$, $V = XW^V$, $W^Q \in \mathbb{R}^{d_m \times d_k}$, $W^K \in \mathbb{R}^{d_m \times d_k}$, $W^V \in \mathbb{R}^{d_m \times d_v}$, $W_1 \in \mathbb{R}^{d_m \times d_o}$, $W_2 \in \mathbb{R}^{d_o \times d_m}$ are weight matrices, $b_1 \in \mathbb{R}^{1 \times d_o}$ and $b_2 \in \mathbb{R}^{1 \times d_m}$ are bias, and ReLU(x) = max(0, x).

3.2 Prompt tuning

Discrete prompt tuning leverages text tokens as prompts to adapt PLMs to downstream tasks. For example, to classify the sentiment of S="I haven't published a paper." as *happy* or *sad*, we design a prompt "I felt [MASK]" for S. The input embedding for PLMs is defined as:

$$[e(S), e(I), e(felt), e([MASK])].$$
(2)

Continuous prompt tuning adds the trainable embeddings to the input ones. Continuing the previous example, the prompt "I felt [MASK]" is replaced with continuous embeddings $[h_0, ..., h_l]$, where l is the prompt length. The input sequence is thus formulated as:

$$[e(S), h_0, ..., h_l, e([MASK])].$$
(3)

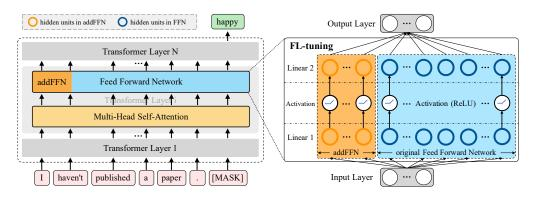


Figure 2: The model architecture of FL-tuning. FL-tuning introduces additional hidden units to each FFN layer, and the units of each layer are independent. The orange circles are hidden units in addFFN, the blue circles are hidden units in original FFN.

Deep prompt tuning, also known as P-tuning v2 [8], takes the prefix embeddings as the prompt to the input sequence in each Transformer layer. P-tuning v2 essentially concatenates two matrices E_0 and E_1 to the key matrix K and the value matrix V respectively in each multi-head attention layer, which is defined as:

$$Attention_{PV2}(Q, K, V, E_0, E_1) = Softmax(\frac{Q[E_0 \perp K]^T}{\sqrt{d_k}})[E_1 \perp V],$$

$$(4)$$

where the operation " \perp " means the row-wise concatenation, E_0 and E_1 are trainable and other parameters are frozen.

4 Methodology

In this section, we first introduce the details of FL-tuning. Then, we give the theoretical proofs of its equivalent implementation.

4.1 FL-tuning

In the Transformer [10] architecture, FFN is a multi-layer perceptron with one hidden layer, consisting of two linear transformations with an ReLU activation in their middle [10]. In essence, FL-tuning adds a number of hidden units in each FFN layer, as shown in Figure 2. Note that the added hidden units in different layers are independent to each other. Formally, we change W_1 and W_2 in Eq. (1) to $[W'_1:W_1]$ and $[W'_2 \perp W_2]$ as follows:

$$FFN_{FL}(X) = ReLU(X[W'_1:W_1] + [b'_1:b_1])[W'_2 \bot W_2] + b_2,$$
(5)

where the operations ":" and " \perp " stand for the column- and row-wise concatenation, respectively. Only the parameters of $W'_1 \in \mathbb{R}^{d_m \times d_a}$, $b'_1 \in \mathbb{R}^{1 \times d_a}$, and $W'_2 \in \mathbb{R}^{d_a \times d_m}$ can be trained and all parameters of the Transformer-based PLMs are frozen.

4.2 Implementation

However, it is inconvenient to directly utilize Eq. (5) to implement FL-tuning because the learnable and fixed parameters are mixed in matrices. Therefore, we keep the original FFN hidden layer and add another small FFN hidden layer (referred to as addFFN). The equivalence is established by the following theorem.

Theorem 1. In FL-tuning, FFN can be split into:

$$FFN_{FL}(X) = addFFN(X) + FFN(X),$$
(6)

where $addFFN(X) = ReLU(XW'_1 + b'_1)W'_2$.

Proof. Based on the distributive property of matrix multiplication, we make a further derivation of Eq. (5) as below:

$$FFN_{FL}(X) = ReLU([XW_1' + b_1' : XW_1 + b_1])[W_2' \bot W_2] + b_2.$$
(7)

Let H be the output of the hidden layer in FFN and H' be the output of the addFFN's hidden layer, i.e.,

$$H = ReLU(XW_1 + b_1), \quad H' = ReLU(XW'_1 + b'_1).$$
(8)

Eq. (7) can be rewritten as:

$$FFN_{FL}(X) = [H':H][W'_{2} \perp W_{2}] + b_{2} = H'W'_{2} + HW_{2} + b_{2} = addFFN(X) + FFN(X),$$
(9) which proves the theorem.

which proves the theorem.

In the proof of Theorem 1, additional hidden units are introduced into FFN as the prefix (at the beginning of the FFN hidden layer). Alternatively, we also have the choices of the infix (in the middle of the FFN hidden layer) and suffix (at the end of the FFN hidden layer) to add hidden units. However, these three cases are equivalent, as stated in the following theorem.

Theorem 2. In FL-tuning, Eq. (6) is not affected by the position of $addFFN(\cdot)$. That is, Eq. (6) holds regardless of whether $addFFN(\cdot)$ is prefix, infix, or suffix.

Proof. The proof of this theorem is divided into the following three cases:

Prefix: In the proof of Theorem 1, we have $FFN_{FL}(X) = addFFN(X) + FFN(X)$.

Infix: In this case, W_1 , b_1 , and W_2 can be split into $[W_{1p} : W_{1s}]$, $[b_{1p} : b_{1s}]$, and $[W_{2p} \perp W_{2s}]$. Then, we formulate FL-tuning in the infix form as follows:

$$FFN_{FL}(X) = ReLU(X[W_{1p}:W'_{1}:W_{1s}] + [b_{1p}:b'_{1}:b_{1s}])[W_{2p} \perp W'_{2} \perp W_{2s}] + b_{2}.$$

$$= [H_{1p}:H':H_{1s}][W_{2p} \perp W'_{2} \perp W_{2s}] + b_{2} = H_{1p}W_{2p} + H'W'_{2} + H_{1s}W_{2s} + b_{2}$$

$$= H'W'_{2} + [H_{1p}:H_{1s}][W_{2p} \perp W_{2s}] + b_{2} = H'W'_{2} + HW_{2} + b_{2}$$

$$= addFFN(X) + FFN(X).$$
(10)

Suffix: The proof of this case is similar to that of Theorem 1. That is,

$$FFN_{FL}(X) = ReLU(X[W_1 : W'_1][b_1 : b'_1])[W_2 \perp W'_2] + b_2$$

=[H : H'][W_2 \pm W'_2] + b_2 = HW_2 + H'W'_2 + b_2
=FFN(X) + addFFN(X) (11)

In summary, Eq. (6) is not influenced by the position of $addFFN(\cdot)$.

5 Experiments

In this section, we investigate our tuning method over three PLMs and seven NLU tasks. The experimental results and detailed analysis demonstrate the superior performance, stable training, and faster convergence of FL-tuning.

5.1 Experimental Setup

Backbones. We perform experiments on three Transformer-based PLMs, including RoBERTa [28], NEZHA [29], and RoFormer [30]. We carefully tune the hyperparameters in experiments based on RoBERTa and apply the optimal ones to NEZHA and RoFormer. Hyperparameters used in fine-tuning, P-tuning v1 [9], P-tuning v2 [8], and FL-tuning over the three PLMs are shown in Table 1.

Baselines. We compare our FL-tuning (FL) with fine-tuning (FT), P-tuning v1 (PV1) [9], and P-tuning v2 (PV2) [8]. The prompt length in both PV1 and PV2 are set to 160, and the number of added hidden units of each FFN layer in FL is also pre-defined as 160. FT's results are obtained by tuning all the Transformer's parameters without prompts. Results of PV1, PV2, and FL are obtained by freezing the original parameters of the Transformer and only tuning the introduced trainable parameters.

Table 1: Hyperparameters (BS: batch size; SL: sequence length; LR: learning rate; Epo: epoch) used in PLMs' tuning methods on CLUE benchmark and the statistics of CLUE.

		Fine-tuning					ning v1			P-tu	ning v2			FL-t	uning		Train	Dere	Tt
	BS	SL	LR	Еро	BS	SL	ĹR	Epo	BS	SL	ĹŔ	Еро	BS	SL	LR	Epo	Irain	Dev	Test
IFLYTEK	32	128	1e-5	30	128	128	6e-4	40	32	128	2e-4	50	32	128	5e-5	30	12.1K	2.5K	2.6K
TNEWS	32	128	1e-5	40	128	128	4e-4	30	32	128	1e-3	80	32	128	5e-5	30	266K	57K	57K
WSC	32	128	5e-5	50	128	128	6e-4	20	32	128	3e-2	80	32	128	3e-4	40	532	104	143
AFQMC	32	128	1e-5	15	128	128	6e-4	30	32	128	8e-3	30	32	128	2e-4	10	34.3K	4.3K	3.8K
CMNLI	32	128	1e-5	10	128	128	8e-4	40	32	128	1e-2	100	32	128	1e-4	30	391.7K	12.4K	13.8K
OCNLI	32	128	1e-5	30	128	128	4e-4	80	32	128	1e-2	150	32	128	5e-4	30	50K	3K	3K
CSL	32	128	1e-5	30	32	128	128	6e-4	50	128	9e-3	50	32	128	8e-5	100	532	104	143
CLUENER	32	256	2e-5	30	-	-	-	-	32	256	8e-2	50	32	256	1e-4	30	10.7K	1.3K	1.3K
C3	4	512	1e-5	50	16	512	1e-3	50	4	512	1e-2	100	4	512	1e-4	50	11.8K	3.8K	3.8K
CHID	16	64	1e-5	30	128	64	4e-4	30	16	64	2e-3	80	16	64	8e-5	30	84.7K	3.2K	3.2K
CMRC2018	16	512	5e-5	10	-	-	-	-	16	512	3e-2	50	16	512	2e-4	20	12.5K	1.2K	4K

Table 2: Comparison results of different tuning methods on TC task. We highlight the best of FT, PV1, PV2, and FL in dark gray and use light gray for the next best. If FL outperforms PV2, the improvement over PV2 is reflected in red below. The difference between TNEWS 1.0 and TNEWS 1.1 is that their validation sets are different.

		Text Classification (TC)													
		IFL	YTEK			TNE	WS 1.0			TNEWS 1.1					
	FT	PV1	PV2	FL	FT	PV1	PV2	FL	FT	PV1	PV2	FL			
RoBERTa	61.000	54.310	61.730	62.150 (+0.420)	57.170	55.700	56.770	57.510 (+0.740)	56.960	55.370	58.130	59.750 (+1.620)			
NEZHA	59.080	55.650	62.810	60.770	58.510	56.360	58.190	57.940	58.990	58.440	61.300	60.590			
RoFormer	61.000	54.620	61.620	62.000 (+0.380)	57.840	55.370	57.380	57.070	55.210	54.530	58.100	57.700			

Table 3: Comparison results of different tuning methods on PD and NER tasks. FL-tuning achieves the best performance on the two tasks. In particular, it improves accuracy by 12.76% and 17.93% on WSC 1.0 over FT and PV2, respectively.

			Pı	Name	Name Entity Recognition (NER)									
		WS	SC 1.0			WS	C 1.1			CLUENER				
	FT	PV1	PV2	FL	FT	PV1	PV2	FL	FT	PV1	PV2	FL		
RoBERTa	80.690	78.620	79.660	82.070	78.240	79.910	78.590	80.540	79.596		79.583	80.479		
				(+2.410)				(+1.950)				(+0.896)		
NEZHA	68.620	61.380	63.450	81.380	66.080	51.630	69.810	78.980	80.636		80.296	80.866		
				(+17.930)				(+9.170)				(+0.570)		
RoFormer	71.720	62.410	75.170	78.970	74.510	56.370	71.520	81.240	79.395		79.229	80.839		
				(+3.800)				(+9.720)				(+1.610)		

Datasets. We use NLU text datasets from the CLUE² [31] benchmark as experimental data, which is similar to GLUE [32] and SuperGLUE [33]. We select 11 NLU datasets from CLUE for the comparison experiments. The scale of each dataset is shown in Table 1. The selected 11 text datasets are divided into 7 kinds of NLU tasks, including Text Classification (TC), Pronoun Disambiguation (PD), Semantic Similarity (SS), Natural Language Inference (NLI), Keyword Recognition (KR), Name Entity Recognition (NER), and Machine Reading Comprehension (MRC).

Evaluation metrics. We report F1 (%) as the evaluation metric for the NER task and Accuracy (%) for other NLU tasks. All comparison results are obtained after submitting to CLUE and the detailed analysis is based on the parameters of the submitted models.

5.2 Comparison Results Across Tasks

Similar to CLUE [31], we divide the selected seven kinds of NLU tasks into four categories: Single-Sentence Tasks, Sentence Pair Tasks, Name Entity Recognition Tasks, and Machine Reading Comprehension Tasks.

Single-Sentence Tasks include TC and PD. We adopt the IFLYTEK dataset for long TC, TNEWS for short TC, and WSC for PD. The experimental results on TC and PD tasks are shown in Table 2 and Table 3, respectively. From the table, we observe that FL-tuning outperforms fine-tuning and

²https://www.cluebenchmarks.com/

Table 4: Comparison results of different tuning methods on SS, NLI, and KR tasks. FL-tuning is better than prompt tuning methods. Although FT slightly outperforms FL, the number of trainable parameters in FL is only about 3% of Transformer's parameters.

	Se	emantic S	imilarity	(SS)		Natural Language Inference (NLI)								Keyword Recognition (KR)			
		AF	QMC			CM	4NLI		OCNLI					CSL			
	FT	PV1	PV2	FL	FT	PV1	PV2	FL	FT	PV1	PV2	FL	FT	PV1	PV2	FL	
RoBERTa	72.570	69.850	72.030	73.370 (+1.340)	80.430	67.470	79.990	80.370 (+0.380)	72.900	64.630	72.370	73.530 (+1.160)	85.330	81.000	84.000	84.930 (+0.930)	
NEZHA	73.970	69.770	74.330	74.180	81.450	71.950	80.160	81.160 (+1.000)	75.300	67.600	74.100	74.470 (+0.370)	84.500	82.130	84.900	84.670	
RoFormer	73.820	69.960	71.920	72.990 (+1.070)	81.060	64.840	78.770	80.920 (+2.150)	73.970	63.670	71.800	72.100 (+0.300)	84.130	82.730	83.830	85.030 (+1.200)	

Table 5: Comparison results of different tuning methods on MRC task. FL significantly outperforms PV2 in almost all cases and is comparable with FT.

	Machine Reading Comprehension (MRC)															
		С.	3 1.0			C.	3 1.1		CHID				CMRC2018			
	FT	PV1	PV2	FL	FT	PV1	PV2	FL	FT	PV1	PV2	FL	FT	PV1	PV2	FL
RoBERTa	67.650	50.800	64.210	67.060 (+2.850)	73.600	48.000	70.090	74.340 (+4.250)	87.544	50.605	82.981	87.246 (+4.265)	77.500	-	76.300	77.900 (+1.600)
NEZHA	70.990	54.550	69.810	71.220 (+1.410)	76.120	50.220	73.290	73.540 (+0.250)	89.250	63.911	85.557	88.961 (+3.404)	76.350	· ·	72.650	75.900 (+3.250)
RoFormer	66.650	53.030	60.380	65.930 (+5.550)	72.550	51.320	67.880	73.720 (+5.840)	86.759	54.276	81.916	86.953 (+5.037)	73.500	•	74.600	72.050

Table 6: Comparison results of layer/prompt tuning methods under few-shot setting. Our FL-tuning achieves the best results in almost all cases. In particular, it improves F1 of CLUENER by more than 10% on average over PV2.

	r	TNEWS 1	1.0		CMNL	I		CLUEN	VER		CHID				
	PV1	PV2	FL	PV1	PV2	FL	PV1	PV2	FL	PV1	PV2	FL			
20	42.990	48.730	49.150	34.060	44.790	44.900	-	23.211	27.525	51.226	52.131	52.811			
			(+0.420)			(+0.11)	-		(+4.314)			(+0.680)			
40	45.410	49.440	49.720	34.250	50.040	51.000	-	25.347	41.489	51.937	52.674	52.842			
			(+0.280)			(+0.960)	-		(+16.142)			(+0.168)			
60	43.350	48.980	49.110	34.300	49.790	50.490	-	35.788	46.295	52.674	52.898	52.932			
			(+0.130)			(+0.700)	-		(+10.507)			(+0.034)			
80	43.780	49.370	49.510	35.980	50.190	52.590	-	40.962	53.575	52.850	52.648	52.609			
			(+0.140)			(+2.400)	-		(+12.613)						
100	47.850	49.660	50.030	35.520	51.310	52.740	-	48.093	59.226	52.454	52.100	52.794			
			(+0.370)			(+1.430)	-		(+11.133)			(+0.694)			

prompt tuning in most cases, indicating the effectiveness of our method on TC and PD tasks. In particular, the improvement of NEZHA-based FL-tuning on PD task is very obvious, and its accuracy is 12.76% and 17.93% higher than that of fine-tuning and P-tuning v2. The reason may be that the training dataset of WSC is relatively small and FL-tuning is more suitable for this scenario than other methods. To verify this argument, we supplement the experiments under few-shot settings later in this subsection.

Sentence Pair Tasks aim to predict relations between sentence pairs, or abstract-keyword pairs, including SS (AFQMC), NLI (CMNLI and OCNLI), and KR (CSL). Table 4 shows the results on SS, NLI, and KR. According to the results, we conclude that FL-tuning is better than prompt tuning in almost all cases. In particular, it achieves a 2.15% improvement over 78.77% obtained by RoFormer-based PV2. Although FT's results are slightly better than ours, the number of learnable parameters in FL-tuning is only about 3% of Transformer's parameters, which greatly reduces the training cost.

Name Entity Recognition Tasks experiment on the CLUE Fine-Grain NER (CLUENER) dataset and the results are shown in Table 3. From the table, we observe that FL-tuning performs best among tuning methods in all cases, which further demonstrates the effectiveness of our PLMs' tuning method.

Machine Reading Comprehension Tasks include C3, CHID, and CMRC2018 datasets. The results are shown in Table 5. According to the results, we find that the performance of FL-tuning on MRC tasks is similar to that of Sentence Pair tasks. Although it is not as good as fine-tuning in most cases, it significantly outperforms prompt tuning methods. This verifies that layer tuning is more effective than prompt tuning.

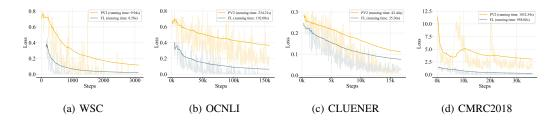


Figure 3: Convergence comparison of FL-tuning and P-tuning v2. The curves in dark color are obtained by smoothing the loss curves (light color). The smoothing function is $\alpha * previousStep_smoothed_value + (1 - \alpha) * current_value$, where $\alpha = 0.99$ is the smooth weight. The models run on Ubuntu 20.04 with Intel Xeon Gold 6248R*2, NVIDIA V100 and 512G of RAM. FL-tuning is more stable and converges faster than PV2.

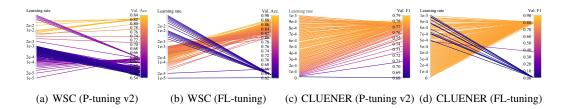


Figure 4: Hyperparameter sensitivity of FL-tuning and P-tuning v2. The former is more insensitive to the learning rate than the latter.

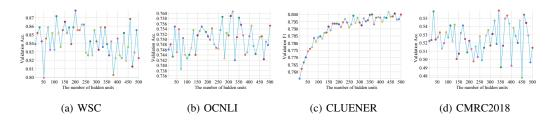


Figure 5: The impact of the number of hidden units on model performance. "[x-y]" refers to the layer interval where we add hidden units. The optimal value of the number of hidden unit varies from task to task.

Few-shot Setting. In addition to the comparison on the full data, we use RoBERTa as the backbone to compare FL-tuning with prompt tuning methods under few-shot setting. We set the training set to be $\{20, 40, 60, 80, 100\}$. The experimental results on TNEWS 1.0, CMNLI, CLUENER, and CHID datasets are reported in Table 6. It can be found that FL-tuning is better than PV1 and PV2 in almost all cases, indicating that our method is also suitable for few-shot learning. In particular, our FL-tuning improves F1 by more than 10% over PV2 in almost all training sample size settings on the CLUENER dataset.

Summary: Combing the above results, we conclude that: 1) The performance of FL-tuning is much better than that of prompt tuning methods. 2) With only about 3% of Transformer's parameters to be trained, FL-tuning is comparable with fine-tuning on most datasets, and significantly outperforms fine-tuning on several datasets. 3) Compared with the full-data setting, FL-tuning's performance gain over prompt tuning methods is larger under the few-shot setting.

5.3 Detailed Analysis

Next, we take RoBERTa as the backbone to analyze our FL-tuning in detail from the perspectives of convergence, hyperparameter sensitivity as well as the impact of the number and depth of added hidden units on model performance.

Table 7: Comparison results of FL-tuning and MA-tuning (MA) on RoBERTa. It is more effective to realize layer tuning on FFN than multi-head self-attention.

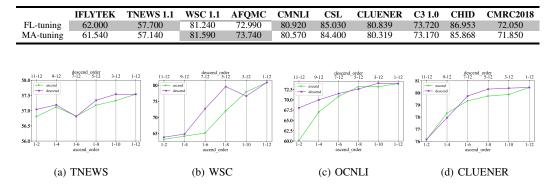


Figure 6: The impact of the depth of hidden units on model performance. The performance of our FL-tuning is positively correlated with the number of added layers. In addition, the deeper the layer of hidden units, the better the model performance.

Faster convergence and more stable training. We compare our FL-tuning with PV2 in terms of convergence speed and training stability. The results on WSC, OCNLI, CLUENER, and CMRC2018 are shown in Figure 3. From the results, we observe that the loss value of FL-tuning decreases faster than that of PV2, which demonstrates that the former is better than the latter in terms of convergence speed. We further record their running time and find that our FL-tuning converges about 1.17 times faster than PV2 on average. In addition, the loss curve of FL-tuning is flatter than that of PV2 during the training process, indicating that FL-tuning is more stable.

Hyperparameter insensitive. The prediction results of deep models are often sensitive to hyperparameters, especially the learning rate. Even two learning rates with a small gap would make a great difference in predictions. Hence, we analyze the impact of different learning rates on model performance. The results on WSC and CLUENER datasets are reported in Figure 4. From the results, we find that in our FL-tuning, the results obtained with different learning rates are more concentrated, while the results are more scattered in PV2. This verifies that our model is more insensitive to the learning rate than PV2.

The number of hidden units. The number of added hidden units is an influential hyperparameter for our FL-tuning. We adjust the values to analyze its impact on the model performance. The results on four datasets are shown in Figure 5. The model performance improves with the increase of the number of hidden units on CLUENER, while there is no apparent regularity on the other three datasets. As a result, the optimal value of the number of hidden units varies from task to task.

Depth of hidden units. To analyze the influence of adding hidden units to different layers on model performance, we select *k* layers in both ascending and descending order to introduce hidden units. The results on TNEWS, WSC, OCNLI, and CLUENER are shown in Figure 6. According to the results, we observe that the performance of our FL-tuning is not only positively correlated to the number of added layers, but also related to the layer in which the added hidden units are located. The deeper the layer, the better the model performance.

5.4 Discussion

In the Transformer, there are mainly two sub-layers: multi-head self-attention and FFN. The idea of FL-tuning can also be transferred to self-attention. Thus, we perform layer tuning on multi-head self-attention called MA-tuning to compare its performance with FL-tuning. That is, we increase the hidden size of the matrices in multi-head self-attention. The comparison results are listed in Table 7. We find that FL-tuning slightly outperforms MA-tuning in most cases. The possible reason is that, as mentioned in the Introduction, FFN occupies about 2/3 of the number of parameters in the model and tuning it may perform better. In addition, the results also show the feasibility of layer tuning on self-attention and FFN at the same time. Hence, we will implement this idea in the future and further analyze its possible optimal combination.

6 Conclusion

In this paper, we propose a novel tuning way, namely layer tuning, to accommodate PLMs to downstream tasks, which aims to add learnable parameters to the Transformer layers. Specifically, we mainly focus on layer tuning on FFN called FL-tuning in the Transformer. It introduces additional units into the hidden layer of each FFN. We conduct extensive experiments on the CLUE benchmark and the results show that: 1) With only about 3% of Transformer's parameters to be trained, our FL-tuning is comparable with fine-tuning on most datasets, and significantly outperforms fine-tuning on several datasets. 2) FL-tuning is better than prompt tuning methods under both full-data and few-shot settings in almost all cases. 3) FL-tuning is more stable and converges about 1.17 times faster than P-tuning v2.

References

- [1] Matthew E. Peters, Mark Neumann, Mohit Iyyer, Matt Gardner, Christopher Clark, Kenton Lee, and Luke Zettlemoyer. Deep contextualized word representations. In *Proceedings of the 2018 Conference of the North American Chapter of the Association for Computational Linguistics: Human Language Technologies*, pages 2227–2237. Association for Computational Linguistics, 2018.
- [2] Jacob Devlin, Ming-Wei Chang, Kenton Lee, and Kristina Toutanova. BERT: pre-training of deep bidirectional transformers for language understanding. In *Proceedings of the 2019 Conference of the North American Chapter of the Association for Computational Linguistics: Human Language Technologies*, pages 4171–4186. Association for Computational Linguistics, 2019.
- [3] Xiang Lisa Li and Percy Liang. Prefix-tuning: Optimizing continuous prompts for generation. In Proceedings of the 59th Annual Meeting of the Association for Computational Linguistics and the 11th International Joint Conference on Natural Language Processing, pages 4582–4597. Association for Computational Linguistics, 2021.
- [4] Sanyuan Chen, Yutai Hou, Yiming Cui, Wanxiang Che, Ting Liu, and Xiangzhan Yu. Recall and learn: Fine-tuning deep pretrained language models with less forgetting. In *Proceedings of the 2020 Conference* on Empirical Methods in Natural Language Processing, pages 7870–7881. Association for Computational Linguistics, 2020.
- [5] Chi Sun, Xipeng Qiu, Yige Xu, and Xuanjing Huang. How to fine-tune BERT for text classification? In Chinese Computational Linguistics - 18th China National Conference, CCL, volume 11856 of Lecture Notes in Computer Science, pages 194–206. Springer, 2019.
- [6] Brian Lester, Rami Al-Rfou, and Noah Constant. The power of scale for parameter-efficient prompt tuning. In *Proceedings of the 2021 Conference on Empirical Methods in Natural Language Processing, EMNLP*, pages 3045–3059. Association for Computational Linguistics, 2021.
- [7] Taylor Shin, Yasaman Razeghi, Robert L. Logan IV, Eric Wallace, and Sameer Singh. Autoprompt: Eliciting knowledge from language models with automatically generated prompts. In *Proceedings of the* 2020 Conference on Empirical Methods in Natural Language Processing, pages 4222–4235. Association for Computational Linguistics, 2020.
- [8] Xiao Liu, Kaixuan Ji, Yicheng Fu, Zhengxiao Du, Zhilin Yang, and Jie Tang. P-tuning v2: Prompt tuning can be comparable to fine-tuning universally across scales and tasks. *arXiv preprint arXiv:2110.07602*, 2021.
- [9] Xiao Liu, Yanan Zheng, Zhengxiao Du, Ming Ding, Yujie Qian, Zhilin Yang, and Jie Tang. Gpt understands, too. arXiv preprint arXiv:2103.10385, 2021.
- [10] Ashish Vaswani, Noam Shazeer, Niki Parmar, Jakob Uszkoreit, Llion Jones, Aidan N. Gomez, Lukasz Kaiser, and Illia Polosukhin. Attention is all you need. In Advances in Neural Information Processing Systems 30: Annual Conference on Neural Information Processing Systems, pages 5998–6008, 2017.
- [11] Mor Geva, Roei Schuster, Jonathan Berant, and Omer Levy. Transformer feed-forward layers are key-value memories. In *Proceedings of the 2021 Conference on Empirical Methods in Natural Language Processing*, pages 5484–5495. Association for Computational Linguistics, 2021.
- [12] Tom B. Brown, Benjamin Mann, Nick Ryder, Melanie Subbiah, Jared Kaplan, Prafulla Dhariwal, Arvind Neelakantan, Pranav Shyam, Girish Sastry, Amanda Askell, Sandhini Agarwal, Ariel Herbert-Voss, Gretchen Krueger, Tom Henighan, Rewon Child, Aditya Ramesh, Daniel M. Ziegler, Jeffrey Wu, Clemens Winter, Christopher Hesse, Mark Chen, Eric Sigler, Mateusz Litwin, Scott Gray, Benjamin Chess, Jack

Clark, Christopher Berner, Sam McCandlish, Alec Radford, Ilya Sutskever, and Dario Amodei. Language models are few-shot learners. In *Advances in Neural Information Processing Systems 33: Annual Conference on Neural Information Processing Systems*, 2020.

- [13] Zhengbao Jiang, Frank F Xu, Jun Araki, and Graham Neubig. How can we know what language models know? *Transactions of the Association for Computational Linguistics*, 8:423–438, 2020.
- [14] Xu Han, Weilin Zhao, Ning Ding, Zhiyuan Liu, and Maosong Sun. Ptr: Prompt tuning with rules for text classification. arXiv preprint arXiv:2105.11259, 2021.
- [15] Guanghui Qin and Jason Eisner. Learning how to ask: Querying lms with mixtures of soft prompts. In Proceedings of the 2021 Conference of the North American Chapter of the Association for Computational Linguistics: Human Language Technologies, pages 5203–5212. Association for Computational Linguistics, 2021.
- [16] Tianyu Gao, Adam Fisch, and Danqi Chen. Making pre-trained language models better few-shot learners. In Proceedings of the 59th Annual Meeting of the Association for Computational Linguistics and the 11th International Joint Conference on Natural Language Processing, pages 3816–3830. Association for Computational Linguistics, 2021.
- [17] Colin Raffel, Noam Shazeer, Adam Roberts, Katherine Lee, Sharan Narang, Michael Matena, Yanqi Zhou, Wei Li, and Peter J. Liu. Exploring the limits of transfer learning with a unified text-to-text transformer. J. Mach. Learn. Res., 21:140:1–140:67, 2020.
- [18] Fabio Petroni, Tim Rocktäschel, Sebastian Riedel, Patrick S. H. Lewis, Anton Bakhtin, Yuxiang Wu, and Alexander H. Miller. Language models as knowledge bases? In *Proceedings of the 2019 Conference on Empirical Methods in Natural Language Processing and the 9th International Joint Conference on Natural Language Processing*, pages 2463–2473. Association for Computational Linguistics, 2019.
- [19] Zhihao Fan, Yeyun Gong, Dayiheng Liu, Zhongyu Wei, Siyuan Wang, Jian Jiao, Nan Duan, Ruofei Zhang, and Xuanjing Huang. Mask attention networks: Rethinking and strengthen transformer. In Proceedings of the 2021 Conference of the North American Chapter of the Association for Computational Linguistics: Human Language Technologies, pages 1692–1701. Association for Computational Linguistics, 2021.
- [20] Angelos Katharopoulos, Apoorv Vyas, Nikolaos Pappas, and François Fleuret. Transformers are rnns: Fast autoregressive transformers with linear attention. In *International Conference on Machine Learning*, pages 5156–5165. PMLR, 2020.
- [21] Apoorv Vyas, Angelos Katharopoulos, and François Fleuret. Fast transformers with clustered attention. *Advances in Neural Information Processing Systems*, 33:21665–21674, 2020.
- [22] Yujing Wang, Yaming Yang, Jiangang Bai, Mingliang Zhang, Jing Bai, Jing Yu, Ce Zhang, and Yunhai Tong. Predictive attention transformer: Improving transformer with attention map prediction, 2021.
- [23] Biao Zhang, Deyi Xiong, and Jinsong Su. Accelerating neural transformer via an average attention network. In *Proceedings of the 56th Annual Meeting of the Association for Computational Linguistics*, pages 1789–1798. Association for Computational Linguistics, 2018.
- [24] Noam Shazeer, Zhenzhong Lan, Youlong Cheng, Nan Ding, and Le Hou. Talking-heads attention. arXiv preprint arXiv:2003.02436, 2020.
- [25] Sinong Wang, Belinda Z Li, Madian Khabsa, Han Fang, and Hao Ma. Linformer: Self-attention with linear complexity. arXiv preprint arXiv:2006.04768, 2020.
- [26] Yunzhi Yao, Shaohan Huang, Ningyu Zhang, Li Dong, Furu Wei, and Huajun Chen. Kformer: Knowledge injection in transformer feed-forward layers. *CoRR*, abs/2201.05742, 2022.
- [27] Ofir Press, Noah A. Smith, and Omer Levy. Improving transformer models by reordering their sublayers. In Proceedings of the 58th Annual Meeting of the Association for Computational Linguistics, pages 2996–3005. Association for Computational Linguistics, 2020.
- [28] Yinhan Liu, Myle Ott, Naman Goyal, Jingfei Du, Mandar Joshi, Danqi Chen, Omer Levy, Mike Lewis, Luke Zettlemoyer, and Veselin Stoyanov. Roberta: A robustly optimized BERT pretraining approach. *CoRR*, abs/1907.11692, 2019.
- [29] Junqiu Wei, Xiaozhe Ren, Xiaoguang Li, Wenyong Huang, Yi Liao, Yasheng Wang, Jiashu Lin, Xin Jiang, Xiao Chen, and Qun Liu. Nezha: Neural contextualized representation for chinese language understanding. arXiv preprint arXiv:1909.00204, 2019.

- [30] Jianlin Su, Yu Lu, Shengfeng Pan, Bo Wen, and Yunfeng Liu. Roformer: Enhanced transformer with rotary position embedding. *arXiv preprint arXiv:2104.09864*, 2021.
- [31] Liang Xu, Hai Hu, Xuanwei Zhang, Lu Li, Chenjie Cao, Yudong Li, Yechen Xu, Kai Sun, Dian Yu, Cong Yu, Yin Tian, Qianqian Dong, Weitang Liu, Bo Shi, Yiming Cui, Junyi Li, Jun Zeng, Rongzhao Wang, Weijian Xie, Yanting Li, Yina Patterson, Zuoyu Tian, Yiwen Zhang, He Zhou, Shaoweihua Liu, Zhe Zhao, Qipeng Zhao, Cong Yue, Xinrui Zhang, Zhengliang Yang, Kyle Richardson, and Zhenzhong Lan. CLUE: A chinese language understanding evaluation benchmark. In *Proceedings of the 28th International Conference on Computational Linguistics*, pages 4762–4772. International Committee on Computational Linguistics, 2020.
- [32] Alex Wang, Amanpreet Singh, Julian Michael, Felix Hill, Omer Levy, and Samuel R. Bowman. GLUE: A multi-task benchmark and analysis platform for natural language understanding. In 7th International Conference on Learning Representations,. OpenReview.net, 2019.
- [33] Alex Wang, Yada Pruksachatkun, Nikita Nangia, Amanpreet Singh, Julian Michael, Felix Hill, Omer Levy, and Samuel R. Bowman. Superglue: A stickier benchmark for general-purpose language understanding systems. In Advances in Neural Information Processing Systems 32: Annual Conference on Neural Information Processing Systems, pages 3261–3275, 2019.