Causality for Inherently Explainable Transformers: CAT-XPLAIN

Subash Khanal^{1,2} Benjamin Brodie¹ Xin Xing^{1,2} Ai-Ling Lin² Nathan Jacobs¹

¹Department of Computer Science, University of Kentucky, Lexington, KY, USA

²Department of Radiology, University of Missouri, Columbia, MO, USA

subash.khanal.cs@gmail.com

Abstract

There have been several post-hoc explanation approaches developed to explain pre-trained black-box neural networks. However, there is still a gap in research efforts toward designing neural networks that are inherently explainable. In this paper, we utilize a recently proposed instance-wise post-hoc causal explanation method to make an existing transformer architecture inherently explainable. Once trained, our model provides an explanation in the form of top-k regions in the input space of the given instance contributing to its decision. We evaluate our method on binary classification tasks using three image datasets: MNIST, FMNIST, and CIFAR. Our results demonstrate that compared to the causality-based post-hoc explainer model, our inherently explainable model achieves better explainability results while eliminating the need of training a separate explainer model. Our code is available at https://github.com/mvrl/CAT-XPLAIN.

1. Introduction

Explainable AI (XAI) aims at designing methods or explainers that provide reasoning for the decisions made by a model trained for a specific task. XAI approaches can be broadly grouped under two categories: post-hoc explainers and explanation through inherently explainable models. Post-hoc approaches use backpropagation-based techniques [4], perturbation-based methods [8], or train a posthoc explainer model [5] to highlight regions of the input instance considered important for the decision of a pre-trained black box model.

Post-hoc explanation methods are often model-agnostic and do not affect the black-box model's performance during the explanation. However, there can be differences in inductive bias between the black-box and the post-hoc explainer. Moreover, the post-hoc explainers are trained in isolation while being guided by the output of a pre-trained black box. These explainers can be learning different feature representations and focus on different input regions than the black box. Therefore, there have been raising concerns regarding the faithfulness of post-hoc explanations [7]. Accordingly, there has been a push towards developing inherently explainable models for high-stakes decisions such as AIbased medical diagnosis, biomarker discovery, etc. In this line of thinking, we propose a small modification to an existing vision transformer architecture [2] and its training to build an inherently explainable model which identifies the most causally significant input regions that contribute to its decision.

2. Causality based post-hoc explanation

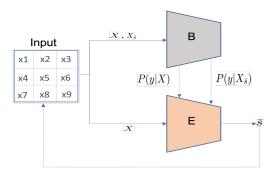


Figure 1. Casual feature selection based post-hoc explainer (E) training based on output of a pre-trained black-box (B)

Causality-based interpretation methods draw motivation from cognitive psychology of human reasoning [6] and are accepted as the unifying approach for interpretability [1].In a recent work by Panda *et al.* [3], instance-wise causal feature selection is proposed. Their approach explains a given black-box model (B) through a selector network (E) trained to produce a categorical distribution from which a fixed set of features (s) is sampled. To back-propagate through this network, the sampling operation should be differentiable. This is achieved by the continuous subset sampler built using the Gumbel-Softmax trick. E is trained with the objective function that maximizes the likelihood of the patches

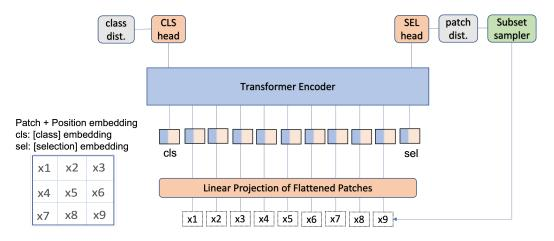


Figure 2. Our proposed expViT architecture with the continuous subset sampling based causal feature selection

selected by it. For a given input image (X) of class y, a set of patches (s) selected by E and the black box model B, the loss function to train E as introduced in [3] is as follows:

$$L_{\rm sel} = \sum_{y=1}^{C} P(y|X) log(P(y|X_{\bar{s}})) \tag{1}$$

where, $X_{\bar{s}}$ is the input image with the set of patches selected by E zeroed out. P(y|X) and $P(y|X_{\bar{s}})$ are distribution across C classes, obtained from the black-box model for inputs X and $X_{\bar{s}}$ respectively.

3. Inherently explainable transformer

We hypothesize that instead of building a separate explainer model, we can build an inherently explainable model. For this, we bring the causal feature selection approach developed in [3] into the training of a transformer. The approach in [3] assumes that there is a causal relationship between the input space and output space. Therefore, by simulating the breakage of this causality, we can identify the top-k input regions contributing to the black-box model's decision. However, this assumption does not take into account relationships within the input space. Transformers, which are built from a series of self-attention layers leverage such relationships, hence should be able to better identify causally important regions. This motivated us to choose vision transformer (ViT) [2] as our base model.

3.1. Explainable ViT

ViT consumes an image as a sequence of flattened patches through a linear projection layer. The linearly projected patches are concatenated with their respective positional embeddings and passed through the transformer encoder, along with a learnable class embedding (cls). Into the existing ViT architecture, we include an additional learnable embedding token *sel* which is passed through the transformer encoder. The output embedding corresponding to *sel* is used by the selection head to produce probability distribution across the total number of patches which is then used to sample the k patches most important for the model's decision. This inherently explainable ViT (expViT) is trained by a loss function which is a weighted (λ) sum of the standard cross-entropy (CE) loss for the classification and the selection loss as defined in Eq. (1):

$$Loss = \lambda * CE + (1 - \lambda) * L_{sel}$$
(2)

3.2. Evaluation metrics

Two causality based interpretation metrics used in [3] are: post-hoc accuracy (PA), defined as:

$$PA = \frac{1}{|X_{T}|} \sum_{x \in X_{T}} \mathbb{1}\left(\operatorname{argmax}_{y}(P(y|x) = \operatorname{argmax}_{y}(P(y|x_{s}))\right)$$
(3)

and, Average Causal Effect (ACE), defined as:

ACE =
$$\frac{1}{|X_T|} \sum_{x \in X_T} (P(y|x_s) - P(y|x_{rand}))$$
 (4)

Here, X_T refers to the test set, and x_s refers to image instances where the top k patches from image x are sampled from the learned categorical distribution, whereas for x_{rand} , k patches are sampled from a uniform random distribution. Eq. (3) computes how often the prediction of the model matches when it is passed the full input image as compared to the input image with only the top selected k patches retained while zeroing out the rest. Eq. (4) evaluates the causal strength of the image regions selected by the explainer compared to those selected at random.

3.3. Experiments

Similar to [3], for binary classification, we use a subset of the classes (3, 8), (t-shirt and shoe), and (bird and

truck) for MNIST, FMNIST, and CIFAR datasets respectively. A validation set (20%) is randomly split from the original training set. For post-hoc experiments, we use ViT for both black-box as well as selector models. However, the final layer of black-box ViT has only two neurons whereas the final layer of the selector ViT has neurons equal to the total number of 4 * 4 sized patches in the input image. We first tune for hyper-parameters: depth and dim to train a black-box ViT. For which, we found the best dim to be 512 and the best depth to be 6, 4, and 8 achieving test-set accuracy of 0.993, 0.999, and 0.895 for MNIST, FMNIST, and CIFAR dataset, respectively. Same dataset-specific hyperparameters are then used to train both post-hoc selector ViT as well as expViT. For expViT, tuning of hyper-parameter λ is also carried out separately for each fraction of input patches (frac). All models are trained for 10 epochs with a learning rate of 0.0001 and Adam optimizer. A comparison of the performance of the post-hoc selector ViT with our proposed expViT for different values of frac is presented in the results. For expViT, we also include the accuracy of the model when full input is passed (ACC). Note that for expViT, evaluation metrics similar to post-hoc are computed by using s patches selected by the sel head of expViT.

4. Results

Method	post-hoc		expViT			
frac	PA	ACE	λ	PA	ACE	ACC
0.05	0.744	0.215	0.9	0.936	0.422	0.968
0.1	0.891	0.332	0.7	0.953	0.430	0.983
0.25	0.952	0.302	0.6	0.969	0.415	0.982
0.5	0.969	0.196	0.7	0.968	0.318	0.986

Table 1. Post-hoc explainer ViT vs. expViT trained on MNIST subset. Black-box model had ACC of 0.993

Method	post-hoc		expViT			
frac	PA	ACE	λ	PA	ACE	ACC
0.05	0.871	0.308	0.7	0.970	0.462	0.997
0.1	0.992	0.389	0.9	0.991	0.472	0.997
0.25	0.995	0.195	0.5	0.992	0.449	0.994
0.5	0.986	0.033	0.6	0.987	0.316	0.992

Table 2. Post-hoc explainer ViT vs. expViT trained on FMNIST subset. Black-box model had ACC of 0.999

5. Conclusion

As evident from the results, our inherently explainable model mostly performs better than the post-hoc explainer on two explainability metrics. However, there is a trade-off between explainability and the true accuracy of the model

Method	post-hoc		expViT			
frac	PA	ACE	λ	PA	ACE	ACC
0.05	0.702	0.095	0.9	0.700	0.171	0.825
0.1	0.779	0.122	0.9	0.808	0.280	0.832
0.25	0.774	0.134	0.9	0.820	0.275	0.830
0.5	0.778	0.130	0.9	0.832	0.269	0.847

Table 3. Post-hoc explainer ViT vs. expViT trained on CIFAR subset. Black-box model had ACC of 0.895

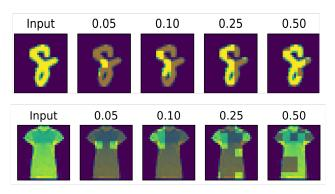


Figure 3. Qualitative results of expViT trained on MNIST subset (digits: 3 and 8) and FMNIST subset (t-shirt and shoe) for different fractions of top causal patches selected

with full input (ACC). This trade-off for the proposed expViT can be tuned based on two parameters: λ in Eq. (2) and frac of the total patches desired to be selected.

References

- Ian Covert, Scott Lundberg, and Su-In Lee. Explaining by removing: A unified framework for model explanation. *Journal* of Machine Learning Research, 22(209):1–90, 2021.
- [2] Alexey D. et al. An image is worth 16x16 words: Transformers for image recognition at scale. In *ICLR*, 2021. 1, 2
- [3] Panda Pranoy et al. Instance-wise causal feature selection for model interpretation. In *Causality in Vision CVPR*, 2021. 1, 2
- [4] Selvaraju et al. Grad-cam: Visual explanations from deep networks via gradient-based localization. In *Proceedings of the IEEE international conference on computer vision*, 2017. 1
- [5] Schwab et al. Cxplain: Causal explanations for model interpretation under uncertainty. Advances in Neural Information Processing Systems, 32:10220–10230, 2019. 1
- [6] Tania Lombrozo. Simplicity and probability in causal explanation. *Cognitive psychology*, 55(3):232–257, 2007. 1
- [7] Cynthia Rudin. Stop explaining black box machine learning models for high stakes decisions and use interpretable models instead. *Nature Machine Intelligence*, 2019. 1
- [8] Matthew D Zeiler and Rob Fergus. Visualizing and understanding convolutional networks. In *European conference on computer vision*, pages 818–833. Springer, 2014. 1

This paper was accepted for spotlight presentation at the Explainable Artificial Intelligence for Computer Vision Workshop at CVPR 2022.