Technical Report for CVPR 2022 LOVEU AQTC Challenge

Hyeonyu Kim* UNIST khy0501@unist.ac.kr Jongeun Kim* UNIST

joannekim0420@unist.ac.kr

Sanguk Park Pyler, Inc. psycoder@pyler.tech **Dongchan Park** Pyler, Inc.

cto@pyler.tech

Jeonghun Kang UNIST jhkang@unist.ac.kr

Taehwan Kim

UNIST

taehwankim@unist.ac.kr

Abstract

This technical report presents the 2nd winning model for AQTC, a task newly introduced in CVPR 2022 LOng-form VidEo Understanding (LOVEU) challenges. This challenge faces difficulties with multi-step answers, multi-modal, and diverse and changing button representations in video. We address this problem by proposing a new context ground module attention mechanism for more effective feature mapping. In addition, we also perform the analysis over the number of buttons and ablation study of different step networks and video features. As a result, we achieved the overall 2nd place in LOVEU competition track 3, specifically the 1st place in two out of four evaluation metrics. Our code is available at https://github.com/jaykim9870/ CVPR-22_LOVEU_unipyler.

1. Introduction

Affordance-centric Question-driven Task Completion (AQTC) is a new challenge introduced in CVPR 2022 LOVEU workshop. The task aims to help users operate machines in the real-world from an affordance-centric perspective by answering users' questions such as, "How to turn on the light stand?". To guide the users step-by-step to achieve their goals, intelligent assistants should learn from the instructional videos and scripts from the users' point of view [9]. To help building such AI agents, AssistQ dataset was created consisting of instruction videos with scripts and questions and their answers. An example of dataset on how to operate a lightstand is illustrated in Figure 1. However, this task is more demanding than other question answering tasks like Visual Question Answering [2], Embodied Question Answering [5, 10], and Visual Dialog [1, 6] for three reasons. First, AQTC requires multiple-step answers




Figure 1. An example of an AQTC task in AssistQ dataset.

in each question with multiple-choice in each answer. Second, the buttons may look visually different during step-bystep actions by egocentric movement. Lastly, AQTC deals with multiple modalities of text and image for videos and scripts.

To solve AQTC, we propose a new context ground module attention mechanism for more effective feature mapping. Additionally, we also perform ablation study to investigate the effect of different step networks and video sampling rates.

2. Our Model

In this section, we present our approach to deal with Affordance-centric Question-driven Task Completion(AQTC) task in detail. We have three major components as shown in Figure 2 and each component will be described below.

2.1. Feature Extraction

We adopt the baseline's strategy [9] to encode multiple source data. For the video, we use a vision transformer(ViT) [8] to encode one frame per second, resulting in feature V of

^{*}These authors contributed equally to this work

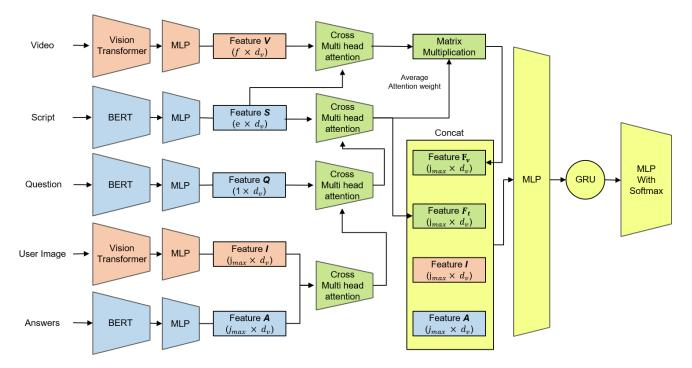


Figure 2. Model architecture. Each feature is embedded through ViT and BERT following MLP. Afterward, the context grounding module aggregates all features and is used to predict the next step label.

shape $f \times d_v$, where f is the number of frame and d_v is video embedding dimension. For the script, we use BERT [7] to embed e sentences and each sentence's pooled output is used as feature S of shape $e \times d_t$, where d_t is text embedding dimension. Question and answer text are also encoded as the script, resulting in feature Q of shape $1 \times d_t$ and Aof shape $j_{max} \times d_t$, where j_{max} is the number of buttons. To encode the user image, masked and reverse-masked button images are used to represent button information and fed into ViT to get feature I of shape $j_{max} \times d_v$. Every feature passes the MLP before the context grounding module.

2.2. Context Grounding Module

We modulate the context grounding module to better represent the input features. First, feature A and I are fed into cross attention as they are the closest features to the answer. Then the output is used to calculate cross attention to the feature Q and S respectively to get the feature F_t ,

$$F_t = Attn(Attn(Attn(I, A, A), Q, Q), S, S), \quad (1)$$

where Attn(query, key, value) is the attention operation [3].

For the video feature, cross attention with the feature S is calculated as it is the most correlated feature, and multiplied with $W(F_t)$, where $W(F_t)$ refers to the average of multihead attention weight, with shape $f \times e$,

$$F_v = W(F_t)^{\top} Attn(S, V, V).$$
⁽²⁾

Finally, as the input feature to the step network, the output of this module is generated as equation (3). We have explored using other features for the concatenation and could yield better performance by including the feature I and A and we assume it is because they are close features to the answer, as mentioned above.

$$output = MLP([F_v; F_t; I; A]).$$
(3)

2.3. Step Network

Following the baseline, we also explore using both MLP and GRU [4] and utilize previous step's state for the next step prediction. A comparison with different step networks is given in Sec. 3.4.

3. Experiments

3.1. Data

AssistQ dataset includes a total 100 sets of the instructional videos, scripts, button bounding boxes of each sample. As shown in Figure 3, the distribution of the number of buttons varies. Samples that have less than 10 buttons are almost half of the training set while between 11 to 20 buttons and over 20 buttons have 29 and 12 samples, respectively.

When we split the 80 pairs of training samples into 60:20 for training and validation set to tune model and hyperparameters, we make the validation set to have the balanced number of buttons. Later, all training samples are used to

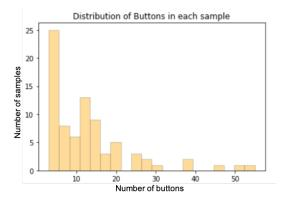


Figure 3. Distribution of the number of the buttons

train the model. Test was performed on 20 pairs of instructional egocentric videos without ground truth.

3.2. Implementation Details

All of our experiments are conducted in one NVIDIA GeForce RTX 3090. In the training stage, we train our model for 100 epochs and use the best among them, with batch size 16, and use Cross-Entropy loss and SGD optimizer with the initial learning rate of 0.002. Both ViT and BERT embed the input data with dimension 768 and the attention operation has 3 heads. Every MLP used for our model have 2-layer mlp with PReLU activation function, following the single neural layer.

3.3. Results

Our best model for the challenge was achieved by using GRU as a step network and by tuning the hyperparameters. As mentioned in Sec. 3.1, we utilized a few samples in training set to tune the model as validation set and then make use of all samples when to report for the challenge. The same four evaluation metrics as Visual Dialog [1,6] are used and the performance for each metric is given in Table 1 along with the results from the baseline model [9]. All metrics except MR should pursue higher. The best model's checkpoint can be found in our Github repository.

Table 1. Best model's performance

	R@1	R@3	MR	MRR
Our best model	.38	.75	2.69	3.11
Baseline [9]	.30	.62	3.22	3.19

3.4. Analysis and ablation study

With the observation of the number of buttons in Sec. 3.1, we investigate the impact of the number of buttons on

Table 2. Our best model's performance on different test subsets

	R@1	R@3	MR	MRR
# of buttons ≤ 10	.41	.91	2.01	2.25
$10 < \# \text{ of buttons} \le 20$.40	.65	2.90	3.75
20 < # of buttons	.17	.50	4.17	4.17
all samples	.38	.75	2.69	3.11

the model's performance. For the experiment, we divide the test set into three subsets as Table 2 and evaluate our best model on each subset.

As a result, the model could achieve higher score on samples with fewer number of buttons, surprisingly high for the Recall@3 and MR. Meanwhile, performance degrades drastically as the number of buttons gets bigger, except for MRR, suggesting that the model would gain performance by having ability to handle the samples with lots of buttons.

We also conducted an ablation study with different step networks and video features. First we replace GRU with MLP for the step networks and could see that the GRU performs better, suggesting that the recurrent units are helpful for AQTC task. Sampling rate was doubled to augment the video feature but the original tends to be better, and we assume that as the AssistQ dataset consists of the relatively static videos, higher sampling rate does not guarantee the richer information.

4. Conclusion

In our model, we propose a new context grounding module for AQTC task and it shows that a better representation of data could yield better performance. We also utilized a portion of training set to make a validation set, to accurately tune the model and hyperparameters. An analysis over the number of buttons shows that the task get much harder as the number of buttons increases. An ablation study on step network and video feature is conducted and shows the effectiveness of different step networks and video sampling rates. As a result, we won the 2nd place in CVPR'22 LOVEU competition with 1st place in two out of four evaluation metrics.

5. Acknowledgement

This work was supported by Pyler, Inc. (video representation learning for context understanding) and Institute of Information & communications Technology Planning & Evaluation(IITP) grant funded by the Korea government(MSIT) (No.2020-0-01336, Artificial Intelligence Graduate School Program(UNIST)).

References

- [1] Huda Alamri, Vincent Cartillier, Abhishek Das, Jue Wang, Anoop Cherian, Irfan Essa, Dhruv Batra, Tim K Marks, Chiori Hori, Peter Anderson, et al. Audio visual sceneaware dialog. In *Proceedings of the IEEE/CVF Conference* on Computer Vision and Pattern Recognition, pages 7558– 7567, 2019. 1, 3
- [2] Stanislaw Antol, Aishwarya Agrawal, Jiasen Lu, Margaret Mitchell, Dhruv Batra, C Lawrence Zitnick, and Devi Parikh. Vqa: Visual question answering. In *Proceedings of the IEEE international conference on computer vision*, pages 2425– 2433, 2015. 1
- [3] Dzmitry Bahdanau, Kyunghyun Cho, and Yoshua Bengio. Neural machine translation by jointly learning to align and translate. *arXiv preprint arXiv:1409.0473*, 2014. 2
- [4] Junyoung Chung, Caglar Gulcehre, KyungHyun Cho, and Yoshua Bengio. Empirical evaluation of gated recurrent neural networks on sequence modeling. arXiv preprint arXiv:1412.3555, 2014. 2
- [5] Abhishek Das, Samyak Datta, Georgia Gkioxari, Stefan Lee, Devi Parikh, and Dhruv Batra. Embodied question answering. In *Proceedings of the IEEE Conference on Computer Vision and Pattern Recognition*, pages 1–10, 2018. 1
- [6] Abhishek Das, Satwik Kottur, Khushi Gupta, Avi Singh, Deshraj Yadav, José MF Moura, Devi Parikh, and Dhruv Batra. Visual dialog. In *Proceedings of the IEEE conference* on computer vision and pattern recognition, pages 326–335, 2017. 1, 3
- [7] Jacob Devlin, Ming-Wei Chang, Kenton Lee, and Kristina Toutanova. Bert: Pre-training of deep bidirectional transformers for language understanding. *arXiv preprint arXiv:1810.04805*, 2018. 2
- [8] Alexey Dosovitskiy, Lucas Beyer, Alexander Kolesnikov, Dirk Weissenborn, Xiaohua Zhai, Thomas Unterthiner, Mostafa Dehghani, Matthias Minderer, Georg Heigold, Sylvain Gelly, et al. An image is worth 16x16 words: Transformers for image recognition at scale. arXiv preprint arXiv:2010.11929, 2020. 1
- [9] Benita Wong, Joya Chen, You Wu, Stan Weixian Lei, Dongxing Mao, Difei Gao, and Mike Zheng Shou. Assistq: Affordance-centric question-driven task completion for egocentric assistant. *arXiv preprint arXiv:2203.04203*, 2022. 1, 3
- [10] Licheng Yu, Xinlei Chen, Georgia Gkioxari, Mohit Bansal, Tamara L Berg, and Dhruv Batra. Multi-target embodied question answering. In *Proceedings of the IEEE/CVF Conference on Computer Vision and Pattern Recognition*, pages 6309–6318, 2019. 1