Domain Generalization with Relaxed Instance Frequency-wise Normalization for Multi-device Acoustic Scene Classification

Byeonggeun Kim, Seunghan Yang, Jangho Kim*, Hyunsin Park, Juntae Lee, & Simyung Chang

Qualcomm AI Research[†], Qualcomm Korea YH, Seoul, Republic of Korea

{kbungkun, seunghan, jangkim, hyunsinp, juntlee, simychan}@qti.qualcomm.com

Abstract

While using two-dimensional convolutional neural networks (2D-CNNs) in image processing, it is possible to manipulate domain information using channel statistics, and instance normalization has been a promising way to get domain-invariant features. However, unlike image processing, we analyze that domain-relevant information in an audio feature is dominant in frequency statistics rather than channel statistics. Motivated by our analysis, we introduce Relaxed Instance Frequency-wise Normalization (RFN): a plug-and-play, explicit normalization module along the frequency axis which can eliminate instancespecific domain discrepancy in an audio feature while relaxing undesirable loss of useful discriminative information. Empirically, simply adding RFN to networks shows clear margins compared to previous domain generalization approaches on acoustic scene classification and yields improved robustness for multiple audio devices. Especially, the proposed RFN won the DCASE2021 challenge TASK1A, low-complexity acoustic scene classification with multiple devices, with a clear margin, and RFN is an extended work of our technical report [1].

Index Terms: domain generalization, frequency-wise normalization, acoustic scene classification

1. Introduction

Deep neural networks (DNNs) have difficulty being generalized to unseen domains, which can cause poor results in real-world scenarios. Hence, in most fields, including computer vision, audio processing, and natural language processing, *domain generalization* (DG) has been an essential research topic.

Since [2] and [3] introduced two-dimensional convolutional neural networks (2D-CNNs) in the image recognition task, 2D-CNN architecture has been widely employed beyond the image field. Attention to that domain-relevant information is reflected in the channel statistics of the convolutional features of images; several works [4, 5, 6, 7] exploited Instance Normalization (IN) [8, 9] to eliminate instance-specific domain discrepancy. Here, we raise a question: *Does this approach make sense in other fields, especially in audio?*

In audio, both temporal and frequency dimensions convey essential information. Thus, it has been *de facto* to represent audio signals with 2D representation such as log-Mel spectrogram and Mel-Frequency Cepstral Coefficients (MFCCs). Like the image field, taking those 2D representations as inputs, 2D-CNNs have been adopted in diverse audio tasks, e.g., audio scene classification, speech recognition, and speaker recognition. However, unlike images where 2D convolution is operated along spatial dimensions, 2D convolution operates on the frequency and temporal information in the audio field. Hence, domain information may not be mainly distributed in channel statistics in audio. Although various works have addressed better usage of 2D-CNNs in the audio field [10, 11, 12, 13, 14, 15], there has been less effort to focus on dimensional characteristics of 2D audio representation for DG.

This work focuses on DG with explicit normalization, manipulating statistics in 2D audio features. In particular, we analyze the relationship between the domain and the statistics of each feature dimension by estimating mutual information. It demonstrates that the frequency feature (including spectrum and cepstrum) dimension carries more domain-relevant information than the channel dimension. Moreover, we find that the frequency dimension also contains a meaningful representation of class discriminative information. Motivated by the analysis, we introduce a plug-and-play DG module named Relaxed instance Frequency-wise Normalization (RFN). RFN removes domain information through normalization along frequency dimension at the input and hidden layers of networks. We also introduce the term *relaxation* that can effectively control the degree of normalization to prevent the loss of helpful class discriminative information. We provide analysis of RFN on a multi-device acoustic scene classification (ASC) task, which is challenging due to the domain gap raised by multiple devices. We empirically observe that applying DG techniques to the frequency dimension benefits audio features in 2D-CNNs. Furthermore, we show that RFN can be extended to other audio tasks, i.e., keyword spotting (KWS) and speaker verification (SV).

2. Characteristics of Audio in 2D CNNs

2.1. Preliminaries

Notations. We consider 2D audio representations in $\mathbb{R}^{F \times T}$ as an input of 2D-CNNs, where F and T stand for frequency and time axes, respectively. With a mini-batch axis N, we can represent an element of activation, x, by a 4D-index of $i = (i_N, i_C, i_F, i_T)$, where i_C is a channel-index, where an activation, $x_{i_N, :, :, :}$ (or simply $x_{i_N}) \in \mathbb{R}^{1 \times C \times F \times T}$. We utilize instance statistics, mean and standard deviation (std), along a specific dimension. For example, we denote instance frequencywise statistics of x_{i_N} as $s^{(F)}$ (omit index i_N for clarity) which is a concatenation of mean and std along F-axis, $s^{(F)} =$ $\operatorname{concat}(\mu^{(F)}, \sigma^{(F)})$, where $\mu^{(F)}, \sigma^{(F)} \in \mathbb{R}^F$. There are spatial axes, H (height) and W (width) instead of F and T in images. Motivated by that the instance statistics along a specific dimension can represent domain-relevant information [4, 16, 17], we analyze the characteristics of each dimension in 2D-CNNs.

Estimation of mutual information. Direct computing of mutual information (MI) is usually intractable for continuous random variables. Following the literature [18], we add an auxiliary classifier with parameter ψ on top of the statistics along a

[†] Qualcomm AI Research is an initiative of Qualcomm Technologies, Inc. *Author completed the research in part during an internship at Qualcomm Technologies, Inc.

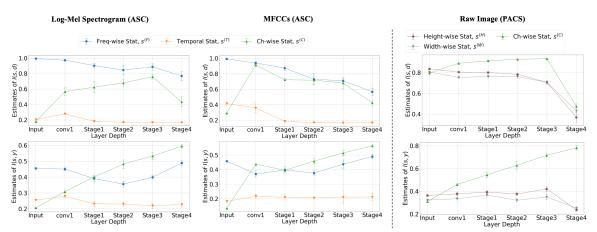


Figure 1: *Estimates of mutual information* between dimension-wise statistics of intermediate hidden feature and the domain label, I(s, d) (top), or the class label, I(s, y) (bottom). We use log-Mel spectrogram (left) and MFCC (middle) on the audio scene classification task and use raw RGB image (right) for the PACS dataset (Average over five seeds; error bar stands for standard deviation).

specific dimension of a hidden activation x. We train the classifier to correctly classify d or y, indicating one-hot ground-truth domain or task label, respectively. In detail, MI is denoted by $I(x, y) = H(y) - E_{p(x,y)}[-\log p(y|x)]$. We approximate the expectations of true p(y|x) as the mean of $q_{\psi}(y|x)$ over a training set of size M. The resulting estimation of I(x, y) is $H(y) - \frac{1}{M} \sum_{i=1}^{M} -\log q_{\psi}(y_i|x_i)$. [18] simply uses the test accuracy of $q_{\psi}(y|x)$ as an estimation of I(x, y), which is highly correlated to $\frac{1}{M} \sum_{i=1}^{M} -\log q_{\psi}(y_i|x_i)$, the cross-entropy loss (same for d).

2.2. Analysis of Instance Statistics of 2D Audio Features

For the MI analysis in images, we employ ResNet18 [19] trained on a multi-domain image dataset, PACS [20], which has seven common categories for y with four domains (photo, art-painting, cartoon, and sketch) for d. In audio, we use BC-ResNet-Mod-1 [1, 15] (denote as BC-ResNet for simplicity) suitable for DCASE 2021, multi-device acoustic scene classification (ASC) task [21] which has ten acoustic scenes (e.g., airport and shopping mall) for y with six train-recording devices (domains) for d. We did a six-way classification for seen devices (3 real and 3 simulated) to estimate I(s, d), using two representative audio features: log-Mel spectrogram and MFCCs. We estimate MI at the input and after each *stage*, a sequence of convolutional blocks whose activations have the same width.

The first row of Figure 1 shows the estimates of MI of each dimension with varying stages for domain labels. In PACS (right), the estimate of $I(s^{(C)}, d)$ is higher than others in every stage. The observation correlates well with the common belief that channel-wise instance statistics can represent style (domain) in image-level 2D-CNNs [16]. Contrarily, in audio (left and middle), MI of frequency-wise statistics (Freq-wise Stat) is a par or superior to that of the channel and temporal statistics. The second row of Figure 1 shows the estimates of MI for task label y. In the image domain, channel statistics yield more dominant values than the width or height-wise ones. On the other hand, frequency statistics are also highly correlated to class label y in the audio domain. Therefore, we can infer that it is essential to suppress unnecessary domain information while preserving task-relevant information in the frequency dimension in audio.

t-SNE visualization. We compare $s^{(F)}$ and $s^{(C)}$ through the 2D t-SNE visualization [22] in Figure 2. The features are separated better by device-IDs (A to S3) with frequency-wise mean

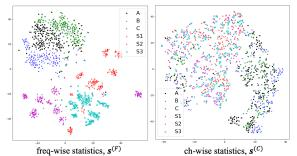


Figure 2: 2D t-SNE visualizations on the DCASE2021 ASC dataset using activation of stage 1 in BC-ResNet-1.

and std, $s^{(F)}$, compared to that of the channel, $s^{(C)}$. The observation supports the analysis of MI estimation.

3. Relaxed Instance Frequency-wise Normalization

Instance Normalization (IN) [8] has been one of the promising ways to get domain-invariant features for various domain generalization [4, 5, 6] and style transfer approaches [16] in image processing. However, we showed that domain information is highly contained in the frequency dimension in audio. Therefore, we consider using instance frequency-wise normalization (IFN) instead of IN for the domain generalization in audio.

Frequency-wise normalization. Before defining IFN, we start by reviewing the formulation of conventional channel-wise normalization (CN), e.g., Batch Normalization (BN) [23], IN, and Group Normalization (GN) [24], to distinguish them from frequency-wise normalization (FN). We denote an element of a normalized feature as $\hat{x}_i = (x_i - \mu_i)/\sigma_i$. Here, $\mu_i = \frac{1}{m} \sum_{k \in S_i} x_k$, $\sigma_i^2 = \frac{1}{m} \sum_{k \in S_i} (x_k - \mu_i)^2 + \epsilon$ are calculated over an index-set S_i , whose size $|S_i| = m$, and ϵ is a small constant. Then, feature normalization methods can be defined by S_i . We define CN as feature normalization, where the feature elements with the same channel index, i_C , are normalized together, e.g., BN is defined by $S_i = \{k | k_C = i_C\}$. Similarly, we define FN as feature normalization, where feature elements sharing the same frequency index, i_F , are normalized together. Then, IFN is defined by

IFN:
$$S_i = \{k | k_N = i_N, k_F = i_F\}.$$
 (1)

Relaxed instance frequency-wise normalization. We use IFN

Algorithm 1 RFN, applied to activations x over a mini-batch.

Input: Activation $x \in \mathbb{R}^{N \times C \times F \times T}$, relaxation $\lambda \in [0, 1]$. **Output:** $y = \mathbb{RFN}(x)$

$$\begin{split} \mathbf{E}_{IFN}[x] &\leftarrow \frac{1}{C \cdot T} \sum_{c}^{C} \sum_{t}^{T} x_{:,c,:,t} \\ \mathbf{Var}_{IFN}[x] &\leftarrow \frac{1}{C \cdot T} \sum_{c}^{C} \sum_{t}^{T} (x_{:,c,:,t} - \mathbf{E}_{IFN}[x]) \odot (x_{:,c,:,t} - \mathbf{E}_{IFN}[x]) \\ \mathbf{FN}(x)_{:,c,:,t} &\leftarrow \frac{x_{:,c,:,t} - \mathbf{E}_{IFN}[x]}{\sqrt{\mathbf{Var}_{IFN}[x] - \epsilon}} \\ \end{split}$$

$$\begin{split} \mathbf{E}_{LN}[x] &\leftarrow \frac{1}{C \cdot F \cdot T} \sum_{c}^{C} \sum_{f}^{F} \sum_{t}^{T} x_{:,c,f,t} \\ \mathbf{Var}_{LN}[x] &\leftarrow \frac{1}{C \cdot F \cdot T} \sum_{c}^{C} \sum_{f}^{F} \sum_{t}^{T} (x_{:,c,f,t} - \mathbf{E}_{LN}[x]) \\ (x_{:c,f,t} - \mathbf{E}_{LN}[x]) \end{split}$$

$$LN(x)_{:,c,f,t} \leftarrow \frac{x_{:,c,f,t} - \mathbb{E}_{LN}[x]}{\sqrt{\operatorname{Var}_{LN}[x] - \epsilon}} \qquad \qquad \triangleright LN$$

$$y \leftarrow \lambda \cdot LN(x) + (1 - \lambda) \cdot IFN(x) \qquad \qquad \triangleright \operatorname{RFN}$$

to eliminate instance-specific domain discrepancy represented in the frequency distribution. However, Section 2 showed that frequency statistics are also highly correlated to classdiscriminative information. Thus, we try to *relax* (alleviate) the possible loss of useful information by adding an additional feature that is not frequency-wise normalized. We use instancewise global statistics using $S_i = \{k | k_N = i_N\}$, which is also known as Layer Normalization (LN) [25]. Using IFN and LN, we introduce a novel domain generalization module, Relaxed instance Frequency-wise Normalization (RFN), as follows:

$$RFN(x) = \lambda \cdot LN(x) + (1 - \lambda) \cdot IFN(x), \qquad (2)$$

where x is input to RFN, and $\lambda \in [0, 1]$ represents the degree of relaxation. We do not use affine transformation for IFN and LN, and the resulting mean and std of RFN(x) are $\hat{\mu}_i^{(F)} = \frac{\lambda}{\sigma_i}(\mu_i^{(F)} - \mu_i)$ and $\hat{\sigma}_i^{(F)} = \lambda \cdot \frac{\sigma_i^{(F)}}{\sigma_i} + (1 - \lambda)$, respectively, where $\mu_i^{(F)}$ and $\sigma_i^{(F)}$ are calculated over $S_i = \{k|k_N = i_N, k_F = i_F\}$, and μ_i and σ_i are statistics over $S_i = \{k|k_N = i_N\}$. We chose LN with IFN for RFN, but we observed that other normalization methods like BN, GN, and even identity connection [1] work well with IFN. We present our proposed RFN in Algorithm 1, which is simple and easy to implement. RFN can be inserted in the middle of the existing network as an additional plug-and-play module.

4. Experiments

4.1. Datasets and Experimental Setup

Multi-device audio scene classification. In ASC, it is required to classify an audio segment to one of the given acoustic scene labels. We use the TAU Urban Acoustic Scenes 2020 Mobile development dataset [21] from DCASE2021, which consists of training and validation data of 13,962 and 2,970 audio segments, respectively. The data are recorded from 12 European cities in 10 different acoustic scenes using three real (A, B, and C) and six simulated devices (S1-S6). The task is challenging due to domain imbalance (10,215 training data samples are recorded by device A.) and unseen domains (devices S4-S6 are unseen during training). Each recording is 10-sec-long, and the sampling rate is 48kHz. We do downsampling by 16kHz and use input features of 256-dimensional log-Mel spectrograms with a window length of 130ms and a frameshift of 30ms.

Backbones are the ASC version of BC-ResNets [1] and CP-ResNet, c=64 [26]. During training, we augment data as follows: (1) We use time-shift of T seconds where $T \sim$

Uniform[-1.5, 1.5]; (2) We use Specaugment [11] with two frequency masks and two temporal masks with mask parameters of 40 and 80, respectively, except time warping. We apply Specaugment only for the large model, BC-ResNet-8, and use it after the first RFN at input features. We train each model for 100 epochs using stochastic gradient descent (SGD) optimizer with momentum set to 0.9 and weight decay to 0.001. We use the mini-batch size of 100 and 64 for BC-ResNet-1 and 8, respectively. The learning rate linearly increases from 0 to 0.1 and 0 to 0.06 over the first five epochs as a warmup [27] for BC-ResNet-1 and 8, respectively. Then it decays to zero with cosine annealing[28] for the rest of the training. CP-ResNet is trained in the same manner as BC-ResNet-8. We report the validation performance of each trial after the last epoch. We add RFN at the input and after every *stage* with $\lambda = 0.5$ as default. Baselines. The literature in domain generalization (DG) is vast and out of scope for this work. Hence, we compare our approach to the most relevant statistics-based normalization techniques. First, We use (1) 'Global FreqNorm' to normalize inputs using global frequency-wise statistics from training data as preprocessing. Next, we experiment (2) Per-Channel Energy Normalization (PCEN) [29], which preprocess audio input by the moving average of frequency-wise energy along the temporal axis. We use PCEN instead of log-Mel with hyperparameters introduced in [29]. Finally, there have been IN-based approaches, e.g., (3) MixStyle [17], mixing channel-wise statistics within mini-batch in the middle of a network, and (4) BIN [4], a combination of BN and IN, which switches all BNs in a network. In addition, we compare notable approaches from other DG branches, (5) a general regularization approach, Mixup [30], (6) an adversarial gradient-based method, CrossGrad [31], and (7) a decomposition method, Common-Specific Decomposition (CSD) [32]. We use the official implementations of MixStyle, BIN, Mixup, and CSD [17, 4, 30, 32] and follow their settings.

4.2. Experimental Results

Multi-device acoustic scene classification. The results are shown in Table 1. The vanilla BC-ResNet-8 shows poor device generalization capability. The dominant one, 'A,' shows the highest performance while the unseen devices' performance is much lower compared to seen devices. Overall, the baselines do not show clear improvements compared to the vanilla BC-ResNet-8 for both seen and unseen domains. PCEN seems to help device generalization by frequency-wise input preprocessing, but it leads to performance degradation for seen devices. Our RFN shows significant improvements, more than 10 % in top-1 accuracy for unseen domains, while still showing promising results for seen devices. However, when we directly use IFN by $\lambda = 0$, it shows good generalization capability but degrades the performance for seen devices compared to RFN. Also, the direct use of LN by $\lambda = 1$ does not show a clear improvement.

We experiment with a severe case using only 'A, S1, S2, and S3' for training. For additional unseen devices 'B' and 'C', vanilla BC-ResNet-8 gets 41.4 % and 54.2 %, respectively, and RFN gets improved 49.2 % and 62.0 % accuracies, respectively.

4.3. Ablation Studies

Importance of frequency-wise normalization. We compare various channel-wise approaches to their frequency-wise counterparts in Table 2. 'Global Norm' normalizes inputs using channel-wise global statistics over training dataset, and its frequency-wise version is 'Global FreqNorm.' We use IFN instead of IN to get 'BIFN' from BIN, and 'Freq-MixStyle'

Table 1: Acoustic Scene Classification. Top-1 validation accuracy (%) on TAU Urban Acoustic Scenes 2020 Mobile development dataset (average and standard deviation; averaged over 5 seeds).

Method	Backbone	#Param	А	в	c se	en S1	S2	S 3	S4	unseen S5	S6	Overall	Δ
Vanilla	BC-ResNet-8	315k	79.6	70.8	74.3	69.8	66.2	72.8	63.6	63.3	59.2	68.9 ± 0.8	+ 0.0
Global FreqNorm	BC-ResNet-8	315k	80.2	72.2	76.2	70.8	67.5	72.6	65.4	66.0	56.2	69.7 ± 0.6	+ 0.8
PCEN	BC-ResNet-8	315k	75.6	66.7	66.3	69.0	67.0	73.6	68.1	68.3	66.7	69.0 ± 0.7	+ 0.1
Mixup	BC-ResNet-8	315k	79.9	70.3	72.0	69.8	65.9	70.1	60.5	60.8	56.1	67.3 ± 1.0	- 1.6
MixStyle	BC-ResNet-8	315k	78.5	70.0	72.0	68.4	65.9	68.3	59.0	59.3	54.6	66.2 ± 0.7	- 2.7
BIN	BC-ResNet-8	317k	76.9	70.2	71.4	67.3	65.6	69.6	60.4	62.2	57.6	66.8 ± 1.5	- 2.1
CSD	BC-ResNet-8	317k	77.5	71.4	72.8	68.7	66.8	71.0	65.0	63.5	56.7	68.2 ± 0.4	- 0.7
RFN (Ours)	BC-ResNet-8	315k	82.4	73.2	74.5	75.7	69.9	76.9	70.5	72.4	69.5	73.9 ± 0.7	+ 5.0
$\lambda = 0$ (IFN)	BC-ResNet-8	315k	77.1	71.7	67.8	73.0	71.1	74.8	69.8	70.9	67.4	71.5 ± 1.2	+ 2.6
$\lambda = 1$ (LN)	BC-ResNet-8	315k	79.8	71.9	72.9	73.6	68.9	70.7	62.2	63.2	57.2	68.9 ± 0.7	+ 0.0
Vanilla	BC-ResNet-1	8.1k	73.3	61.3	64.9	61.0	58.3	66.7	51.8	51.3	48.5	59.7 ± 1.3	+ 0.0
RFN (Ours)	BC-ResNet-1	8.1k	75.2	63.7	64.0	62.8	61.2	68.0	58.3	63.0	57.2	$\textbf{63.7} \pm \textbf{0.9}$	+ 4.0
Vanilla	CP-ResNet	897k	78.1	71.2	73.4	68.3	65.9	68.7	64.8	64.8	58.5	68.2 ± 0.4	+ 0.0
RFN (Ours)	CP-ResNet	897k	79.3	70.9	70.8	71.8	72.1	74.1	69.9	68.6	66.0	71.5 ± 0.3	+ 3.3

Table 2: Top-1 accuracy (%) of frequency-wise approaches and their channel-wise counterparts (averaged over 5 seeds).

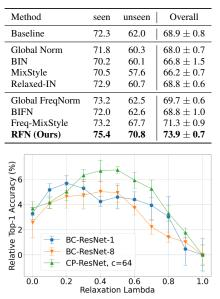


Figure 3: *Relative Acc. changes* as λ changes compared to $\lambda = 1$ (Average over 5 seeds; error bar stands for std).

mixes frequency-wise statistics rather than channel-wise statistics. We apply Freq-MixStyle at the input and the end of every stage in BC-ResNet-8 like RFN. We also use 'Relaxed-IN' as a counterpart of RFN. The results show consistent improvements for frequency-wise approaches compared to each of their channel-wise version. Thus, the results support the importance of frequency-wise approaches in audio, and RFN still outperforms other frequency-wise versions of the baselines.

Sensitivity to the degree of relaxation. Figure 3 shows how the varying λ affects the performance. For clarity, we draw the graphs of relative performance compared to $\lambda = 1$ for the experiments of Section 4.2. The optimal λ is between 0 and 1 for various architectures, which implies the necessity of relaxation. Apply RFN to other tasks. Finally, we apply RFN to other two tasks, (1) keyword spotting and (2) speaker verification. (1) We follow the benchmark settings introduced in [32], which experiment with a backbone architecture, *cnn-trad-fpool3* [33], with a varying number of training speakers from 50 to 1,000 on the Google speech command dataset [34] (keyword spotting). Here, the task desires robustness over speaker IDs. We use RFN only at the input as an additional module, considering the shallow ar-

Table 3: *Keyword Spotting. Top-1 test accuracy* (%) *with varying number of training speakers on Google speech command dataset ver1 (average and std; averaged over 5 seeds).*

	0	. 0		,
Method	50	100	200	1000
cnn-trad-fpool3	72.5 ± 0.3	80.5 ± 0.5	86.9 ± 0.5	92.3 \pm 0.4
+ Mixup	70.5 ± 0.5	79.7 ± 0.4	87.9 ± 0.4	93.3 ± 0.4
+ CrossGrad	73.7 ± 0.8	81.1 ± 0.5	87.2 ± 0.2	92.6 ± 0.2
+ CSD	73.4 ± 0.5	80.9 ± 0.6	87.5 ± 0.5	92.8 ± 0.3
+ RFN (Ours)	$\textbf{76.6} \pm \textbf{0.6}$	$\textbf{82.3} \pm \textbf{0.6}$	$\textbf{87.8} \pm \textbf{0.6}$	92.4 ± 0.3
$\lambda = 0$ (IFN)	71.1 ± 1.1	77.9 ± 0.7	85.3 ± 0.3	90.9 ± 0.3
$\lambda = 1$ (LN)	72.7 ± 0.8	80.8 ± 0.7	86.5 ± 0.3	92.4 ± 0.2

Table 4: **Speaker verification.** EER (%) on overall genres and each genre on CN-Celeb. The numbers are average and standard deviation (average over 5 seeds).

Method	drama	entertainment	seen interview	live	speech	un vlog movie	seen Overall
Baseline	13.1	14.6	11.4	13.8	5.7	7.6 18.4	28.7 14.5 ± 0.4
Mixup MixStyle BIN	13.9 14.2 14.1	14.3 14.2 15.5	10.7 11.1 12.2	12.0 13.0 14.0	4.6 5.5 5.3	6.3 16.8 7.0 19.7 8.4 18.3	$\begin{array}{c ccccc} 28.9 & 14.1 \pm 0.2 \\ 28.1 & 14.0 \pm 0.3 \\ 29.5 & 15.0 \pm 0.6 \end{array}$
RFN (Ours)	11.9	13.5	10.1	12.9	4.1	7.2 18.7	$27.4 \hspace{0.2cm} \mid \hspace{0.2cm} 13.4 \pm 0.3$

chitecture of the backbone. In Table 3, compared to baselines, RFN especially shows clear margins when the number of training speakers is small. (2) We further experiment RFN to multigenre speaker verification task using CN-Celeb dataset [35, 36] based on the settings of [37]. The task requires robustness over 11 genres, e.g., 'interview,' 'drama,' and 'singing.' We exploit Fast-ResNet-34 [37], suitable for speaker verification, and train the model with AM-Softmax [38]. The 'baseline' uses a conventional input normalization method in SV, global mean subtraction. We measure equal error rates (EER) (lower is better) on both the overall validation set and each genre validation set except 'advertisement,' 'play,' and 'recitation,' which consists of a very few positive pairs following the settings of [36] and [39]. We show the results in Table 4. The conventional normalization method produces poor generalization for novel genres, i.e., 'movie' and 'singing.' RFN is also helpful for this metric learning task and brings a better overall EER of 13.4 %.

5. Conclusion

We address the characteristics of audio features in 2D-CNNs and show a guideline to get audio domain invariant features. Frequency-wise distribution is highly correlated to domain information, and we can eliminate instance-specific domain discrepancy by explicitly manipulating frequency-wise statistics rather than channel statistics. Based on the analysis, we introduce a domain generalization method, Relaxed instance Frequency-wise Normalization (RFN).

6. References

- B. Kim, S. Yang, J. Kim, and S. Chang, "QTI submission to DCASE 2021: Residual normalization for device-imbalanced acoustic scene classification with efficient design," DCASE2021 Challenge, Tech. Rep., June 2021.
- [2] Y. LeCun, B. E. Boser, J. S. Denker, D. Henderson, R. E. Howard, W. E. Hubbard, and L. D. Jackel, "Backpropagation applied to handwritten zip code recognition," *Neural Comput.*, vol. 1, no. 4, pp. 541–551, 1989.
- [3] A. Krizhevsky, I. Sutskever, and G. E. Hinton, "Imagenet classification with deep convolutional neural networks," in *NIPS*, 2012, pp. 1106–1114.
- [4] H. Nam and H. Kim, "Batch-instance normalization for adaptively style-invariant neural networks," in *NeurIPS*, 2018, pp. 2563– 2572.
- [5] X. Pan, P. Luo, J. Shi, and X. Tang, "Two at once: Enhancing learning and generalization capacities via ibn-net," in *Computer Vision - ECCV 2018 - 15th European Conference, Munich, Germany, September 8-14, 2018, Proceedings, Part IV*, ser. Lecture Notes in Computer Science, V. Ferrari, M. Hebert, C. Sminchisescu, and Y. Weiss, Eds., vol. 11208. Springer, 2018, pp. 484–500. [Online]. Available: https://doi.org/10.1007/ 978-3-030-01225-0_29
- [6] S. Choi, T. Kim, M. Jeong, H. Park, and C. Kim, "Meta batchinstance normalization for generalizable person re-identification," *CoRR*, vol. abs/2011.14670, 2020.
- [7] J. Bronskill, J. Gordon, J. Requeima, S. Nowozin, and R. E. Turner, "Tasknorm: Rethinking batch normalization for metalearning," in *ICML*, ser. Proceedings of Machine Learning Research, vol. 119. PMLR, 2020, pp. 1153–1164.
- [8] D. Ulyanov, A. Vedaldi, and V. S. Lempitsky, "Instance normalization: The missing ingredient for fast stylization," *CoRR*, vol. abs/1607.08022, 2016.
- [9] —, "Improved texture networks: Maximizing quality and diversity in feed-forward stylization and texture synthesis," in *CVPR*. IEEE Computer Society, 2017, pp. 4105–4113.
- [10] S. Hershey, S. Chaudhuri, D. P. W. Ellis, J. F. Gemmeke, A. Jansen, R. C. Moore, M. Plakal, D. Platt, R. A. Saurous, B. Seybold, M. Slaney, R. J. Weiss, and K. W. Wilson, "CNN architectures for large-scale audio classification," in *ICASSP*. IEEE, 2017, pp. 131–135.
- [11] D. S. Park, W. Chan, Y. Zhang, C. Chiu, B. Zoph, E. D. Cubuk, and Q. V. Le, "Specaugment: A simple data augmentation method for automatic speech recognition," in *INTERSPEECH*. ISCA, 2019, pp. 2613–2617.
- [12] S. S. R. Phaye, E. Benetos, and Y. Wang, "Subspectralnet using sub-spectrogram based convolutional neural networks for acoustic scene classification," in *ICASSP*. IEEE, 2019, pp. 825–829.
- [13] M. D. McDonnell and W. Gao, "Acoustic scene classification using deep residual networks with late fusion of separated high and low frequency paths," in *ICASSP*. IEEE, 2020, pp. 141–145.
- [14] K. Palanisamy, D. Singhania, and A. Yao, "Rethinking CNN models for audio classification," *CoRR*, vol. abs/2007.11154, 2020. [Online]. Available: https://arxiv.org/abs/2007.11154
- [15] B. Kim, S. Chang, J. Lee, and D. Sung, "Broadcasted Residual Learning for Efficient Keyword Spotting," in *Proc. Interspeech* 2021, 2021, pp. 4538–4542.
- [16] X. Huang and S. J. Belongie, "Arbitrary style transfer in real-time with adaptive instance normalization," in *ICCV*. IEEE Computer Society, 2017, pp. 1510–1519.
- [17] K. Zhou, Y. Yang, Y. Qiao, and T. Xiang, "Domain generalization with mixstyle," in *ICLR*. OpenReview.net, 2021.
- [18] Y. Wang, Z. Ni, S. Song, L. Yang, and G. Huang, "Revisiting locally supervised learning: an alternative to end-to-end training," in *ICLR*. OpenReview.net, 2021.

- [19] K. He, X. Zhang, S. Ren, and J. Sun, "Deep residual learning for image recognition," in *CVPR*. IEEE Computer Society, 2016, pp. 770–778.
- [20] D. Li, Y. Yang, Y. Song, and T. M. Hospedales, "Deeper, broader and artier domain generalization," in *ICCV*. IEEE Computer Society, 2017, pp. 5543–5551.
- [21] T. Heittola, A. Mesaros, and T. Virtanen, "Acoustic scene classification in dcase 2020 challenge: generalization across devices and low complexity solutions," in *Proceedings of the Detection and Classification of Acoustic Scenes and Events 2020 Workshop (DCASE2020)*, 2020, submitted. [Online]. Available: https://arxiv.org/abs/2005.14623
- [22] L. Van der Maaten and G. Hinton, "Visualizing data using t-sne." *Journal of machine learning research*, vol. 9, no. 11, 2008.
- [23] S. Ioffe and C. Szegedy, "Batch normalization: Accelerating deep network training by reducing internal covariate shift," in *ICML*, ser. JMLR Workshop and Conference Proceedings, vol. 37. JMLR.org, 2015, pp. 448–456.
- [24] Y. Wu and K. He, "Group normalization," in ECCV (13), ser. Lecture Notes in Computer Science, vol. 11217. Springer, 2018, pp. 3–19.
- [25] L. J. Ba, J. R. Kiros, and G. E. Hinton, "Layer normalization," *CoRR*, vol. abs/1607.06450, 2016.
- [26] K. Koutini, H. Eghbal-zadeh, and G. Widmer, "Receptive-fieldregularized CNN variants for acoustic scene classification," *CoRR*, vol. abs/1909.02859, 2019.
- [27] P. Goyal, P. Dollár, R. Girshick, P. Noordhuis, L. Wesolowski, A. Kyrola, A. Tulloch, Y. Jia, and K. He, "Accurate, large minibatch sgd: Training imagenet in 1 hour," *arXiv preprint* arXiv:1706.02677, 2017.
- [28] I. Loshchilov and F. Hutter, "SGDR: stochastic gradient descent with warm restarts," in *ICLR (Poster)*. OpenReview.net, 2017.
- [29] Y. Wang, P. Getreuer, T. Hughes, R. F. Lyon, and R. A. Saurous, "Trainable frontend for robust and far-field keyword spotting," in *ICASSP*. IEEE, 2017, pp. 5670–5674.
- [30] H. Zhang, M. Cissé, Y. N. Dauphin, and D. Lopez-Paz, "mixup: Beyond empirical risk minimization," in *ICLR (Poster)*. Open-Review.net, 2018.
- [31] S. Shankar, V. Piratla, S. Chakrabarti, S. Chaudhuri, P. Jyothi, and S. Sarawagi, "Generalizing across domains via cross-gradient training," in *ICLR (Poster)*. OpenReview.net, 2018.
- [32] V. Piratla, P. Netrapalli, and S. Sarawagi, "Efficient domain generalization via common-specific low-rank decomposition," in *ICML*, ser. Proceedings of Machine Learning Research, vol. 119. PMLR, 2020, pp. 7728–7738.
- [33] T. N. Sainath and C. Parada, "Convolutional neural networks for small-footprint keyword spotting," in *INTERSPEECH*. ISCA, 2015, pp. 1478–1482.
- [34] P. Warden, "Speech commands: A dataset for limited-vocabulary speech recognition," *CoRR*, vol. abs/1804.03209, 2018.
- [35] Y. Fan, J. W. Kang, L. T. Li, K. C. Li, H. L. Chen, S. T. Cheng, P. Y. Zhang, Z. Y. Zhou, Y. Q. Cai, and D. Wang, "Cn-celeb: A challenging chinese speaker recognition dataset," in *ICASSP*. IEEE, 2020, pp. 7604–7608.
- [36] L. Li, R. Liu, J. Kang, Y. Fan, H. Cui, Y. Cai, R. Vipperla, T. F. Zheng, and D. Wang, "Cn-celeb: multi-genre speaker recognition," *CoRR*, vol. abs/2012.12468, 2020.
- [37] J. S. Chung, J. Huh, S. Mun, M. Lee, H. S. Heo, S. Choe, C. Ham, S. Jung, B.-J. Lee, and I. Han, "In defence of metric learning for speaker recognition," *arXiv preprint arXiv:2003.11982*, 2020.
- [38] F. Wang, J. Cheng, W. Liu, and H. Liu, "Additive margin softmax for face verification," *IEEE Signal Processing Letters*, vol. 25, no. 7, pp. 926–930, 2018.
- [39] J. Kang, R. Liu, L. Li, Y. Cai, D. Wang, and T. F. Zheng, "Domain-invariant speaker vector projection by model-agnostic meta-learning," arXiv preprint arXiv:2005.11900, 2020.