Kleomenis Katevas Brave Software London, UK Diego Perino Telefónica Research Barcelona, Spain

ABSTRACT

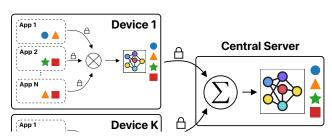
Federated Learning (FL) has recently emerged as a popular solution to distributedly train a model on user devices improving user privacy and system scalability. Major Internet companies have deployed FL in their applications for specific use cases (e.g., keyboard prediction or acoustic keyword trigger), and the research community has devoted significant attention to improving different aspects of FL (e.g., accuracy, privacy, efficiency). However, there is still a lack of a practical system to enable easy collaborative cross-silo FL training, in the context of mobile environments. In this work, we bridge this gap and propose FLaaS, an end-to-end system (i.e., client-side framework and libraries, and central server) to enable intra- and inter-app training on mobile devices with different types of IID and NonIID data distributions, in a secure and easy to deploy fashion. Our design solves major technical challenges such as on-device training, secure and private single and cross-app model training, while being offered in an "as a service" model. We implement FLaaS for Android devices and experimentally evaluate its performance in-lab and in-wild, on more than 140 users for over a month. Our results show the feasibility and benefits of the design in a realistic mobile context and provide several insights to the FL community on the practicality and usage of FL in the wild.

1 INTRODUCTION

Federated Learning (FL) [24] enables data owners to securely train a Machine Learning (ML) model between them, by sharing only private models trained locally on their data. FL, coupled with Differential Privacy (DP) [17], Trust Execution Environments (TEE) [33], or other methods, has been adopted by major tech corporations (*e.g.*, Google [7], Apple [37], Meta [21], etc.) due to its properties such as scalability, privacy-preserving (PP) data modeling and performance.

Typical FL use cases currently employed by industry focus on building an ML model for a specific ML task by applying FL across user devices, *i.e.*, *cross-device*, on user local data (*e.g.*, GBoard [7]). These deployments are based on proprietary code, embedded in owner products, and typically designed on a per application (app) basis. This clearly limits the usage of FL to a few big players able to sustain cost and risk of developing and using FL. To change this status quo, recent start-up or open source efforts (*e.g.*, [2, 4, 12, 15, 36]) aim to provide FL tools for B2B customers or end-users, where FL is performed across company servers, *i.e.*, *cross-silo*, on cloud-collected data (*e.g.*, between health providers, or financial institutions, etc.). Furthermore, [25] even advocates for an FL-as-a-Service system in mobile settings.

Despite these early efforts, there are several novel scenarios where FL can be applied that remain unexplored, such as the *cross-app* mode: a combination of *cross-silo* and *cross-device* for an ML task that apps share. For example, two e-health apps (*e.g.*, fitness and nutrition apps) that collect partially similar data, want to collaborate and solve the same ML problem with better accuracy (*e.g.*, detecting when their user is at risk of diabetes). If the apps could locally share



Nicolas Kourtellis

Telefónica Research

Barcelona, Spain

Figure 1: FLaaS Overview: A set of K devices with N installed apps securely share their heterogeneous samples or locally trained models with the local service. They are aggregated locally (denoted by \otimes) in order to produce a local model. The model parameters from all K devices are securely aggregated by applying FedAvg (denoted by Σ) following the traditional federated learning approach.

their data or models in a PP fashion, they could train a unique FL model across their users' devices that helps both apps, while not violating data owner's privacy. Under the *cross-app* mode, even multi-task ML problems [11, 28] could be collaboratively solved between apps.

Unfortunately, many system challenges remain to be solved to materialize such scenarios in the mobile context, and even democratizing FL to small and medium companies in as-a-service fashion. First, there is lack of libraries supporting background ML training on mobile devices, and especially for collaborative, cross-app scenarios. Second, there is no support for cross-app local sharing of data or models for collaborative training: it requires secure and PP mechanisms for storage, communication, and permissions management across apps. Finally, existing FL methods do not provide an easy to use model for app developers based on simple APIs and tools as ML-as-a-Service counterparts (*e.g.*, Amazon Web Services [5], Google Cloud [18] or Microsoft Azure [32]).

In this paper, we focus on solving these challenges and present FLaaS, the first practical FL framework for mobile environments that enables *cross-app* FL, and *as-a-Service* (Figure 1). Our design includes a client-side middleware and library enabling third-party mobile apps to train FL models on-device, either independently or in a joint fashion. We investigate two types of cross-app FL modeling: shared samples and shared models. Cross-app training is based on a set of secure and PP communication and storage primitives, while the library makes seamless the integration of FL into existing apps. FLaaS also includes a centralized component to automatically orchestrate the FL process, with an easy interface for app developers. Our design is end-to-end and includes several system optimizations required to deploy it in the wild in a scalable and robust fashion.

We implement FLaaS for Android-based mobile devices (*i.e.*, clientside elements), while leveraging a popular cloud-based platform for the centralized component. The complete source-code of our system is available at: https://github.com/FLaaSResearch. Finally, we evaluate FLaaS feasibility, overhead and performance via in-lab and real-world experiments with more than 140 real users. The former allows us to evaluate the cost of the system under controlled settings: we observe devices spend a limited amount of time (i.e., few minutes) and resources (i.e., energy and CPU) in training of an ML model during an FL round, and communication with the system. The evaluation with real users allows us to analyze the ML performance and cost in real settings, as well as derive critical insights for any FL system for mobile environments in the wild. We observe that even if a few 10s of devices actually report trained models, FLaaS builds a global FL model that compares in utility with a centralized model, while having very limited impact on user experience. We also observe that cross-app modeling with shared samples achieves, on average, 24.10% higher accuracy across all data distributions when compared with the shared models approach, and this difference is pronounced in 3 diverse and realistic NonIID data distributions tested across participating users. To the best of our knowledge this is the first work to design and experimentally evaluate a practical, FLas-a-Service system for collaborative cross-mobile app ML training in the wild.

2 SYSTEM OVERVIEW

In this section, we discuss 5 main challenges that FLaaS addresses with its design, in providing a practical end-to-end FL system for mobile apps.

2.1 Design Challenges

1. Easy to use. FLaaS needs to be 1) easy to incorporate in existing apps; 2) provide a simple interface to configure the FL training process. For the first issue, we design two on-device components: a service and a library. The service is to be installed in devices participating in the FL process. The library is to be integrated in existing apps and can be used by calling its APIs, thus, requiring adding only a few lines of code. For the second issue, we provide a user interface (UI) similar to the ones provided by existing MLaaS. **2. Multi use case coverage.** FLaaS should be able to support at least two types of ML modeling scenarios:

i) Single-app FL modeling: Typically, a specific app is interested in building a ML model to solve a specific task: *e.g.*, a nutrition app that wants to model its users' behavior and preferences to provide better food recommendations, and thus wants to utilize the local data per user/device.

ii) Cross-app FL modeling: A group of two or more apps, concurrently installed on the same device, want to collaborate and build a shared model to solve a task, identical for each app, but on more, shared and possibly heterogeneous data. For example, a fitness app and a nutrition app may want to build a joint ML model for better health recommendations, to push their users away from diabetes risk, based on data coming from each app's local store.

3. On-device training. Currently there are no libraries enabling background ML training, and between mobile apps, to support our envisioned use cases. Thus, we design an on-device, background ML training module building on TensorFlow Lite framework that we extend to be integrated, and support the different functionalities of FLaaS, and to provide the different training modes, *i.e.*, single-app and cross-app.

4. Secure and private training. FLaaS needs to enable a secure and private training process. First, we enable a secure communication channel between apps embedding the library and the FLaaS service supporting different types of data, *i.e.*, numerical, text and binary. Second, data and model storage on device are secured using per app and service spaces with permissions specified by developers

and enforced using an on-device data management engine. Finally, we need to guarantee secure authentication and communication between the FLaaS back-end and the training client devices. This is achieved via authentication tokens for apps and FLaaS service, and using state of art encrypted communication mechanisms. We assume developers and the system are trusted, and that attacks to the training process or models, such as membership/attribute/data inference attacks [35, 39, 41] can be solved by integrating in our design solutions with TEEs such as [33], or by injecting DP noise during the FL process [16].

5. Production ready. FLaaS needs to be deployable in the wild and to deal with production environment challenges such as scalability and robustness. To this goal, we leverage several system and software engineering optimizations both at the back-end (*e.g.*, easy scalability for load balancing, notification service, etc.), and device (*e.g.*, opportunistic ML training based on available battery, optimized data storage and inter-app communication for joint-app modeling).

2.2 Main Components

To address these challenges, we propose FLaaS. Figure 2 provides an overview of the system architecture, along with the list of steps required to perform an FL training process. The 4 core system elements (detailed in Sec. 3& 4) are:

- Admin Interface (Backend,§ 3.1): The main front-end interface for app developers, which is used to bootstrap, configure, execute and monitor an FL project within FLaaS.
- *Server* (Backend,§ 3.2): A scalable, cloud-hosted service orchestrating and monitoring the FL process on the app developer's behalf.
- *Notification Services* (Backend, § 3.3): Mobile push notification services used for push communications to client devices for new FL projects and rounds execution: typically Apple Push Notification (APNs) [22] and Firebase Cloud Messaging (FCM) [23] are used in the mobile context.
- *Client Devices* (§ 4): The set of mobile devices that could execute the FL tasks on the apps' local data. We elaborate on these elements in the next two sections.

3 FLAAS BACK-END DESIGN

3.1 Admin Interface

This is the administrator UI for developers to bootstrap, configure, monitor, and terminate an FL project executed within FLaaS. Developers can use the UI for registering their apps with the system, produce the authentication tokens that will be used in their app and configure the data and model access policies to be enforced by FLaaS at device level. Thus, they can create new FL projects to be executed from FLaaS-registered devices, make a pre-selection of participating apps and devices, and initiate the FL training process. For details on device registration with FLaaS see § 4.

Each app developer interested in running an FL project using FLaaS can configure their project with a number of available system, ML and FL parameters:

- ML model architecture: A list of available ML models that can be used in the on-device ML training task. New models can also be uploaded by the developer, as long as they are supported by the on-device ML training engine.
- ML model training mode: 1) Single-app (SA) (i.e., a model per app); 2) Joint Samples (JS) (i.e., data shared between apps); 3) Joint Models (JM) (i.e., model trained on app's local data, then model shared between apps, more:§4).

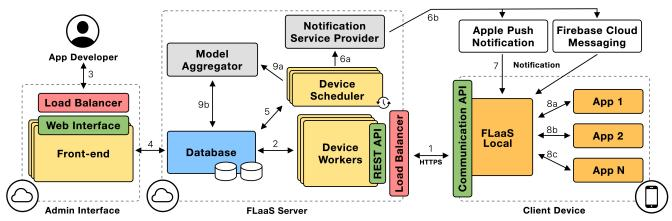


Figure 2: Overview of FLaaS ML modeling architecture. We assume a set of client devices participating in FLaaS device infrastructure, periodically reporting their status through the backend's REST API (1) to the DB for logging (2). An app developer uses the Admin Interface to create a new FLaaS FL project (3), whose configuration is stored in the DB (4). The Device Scheduler detects the new FLaaS project (5), queries the device statuses from the DB (5), and sends an FL training request using its Notification Service provider (6a) to external services such as APN and FCM (6b). Each device's FLaaS Local receives the FL training request (7) and requests from the participating third-party apps to receive either their local samples for training, or to train their own models (8a, b and c). It then conducts the necessary on-device model training (if it received samples) or model aggregation and averaging depending on the training mode. When a substantial number of reported models is received by the Server (1), the Device Scheduler instructs the Model Aggregator to accumulate the received models (9a and 9b), marks the FL round as complete, and continues with the next FL round until the project is complete (*i.e.*, stopping requirements are reached).

- ML model training epochs: Number of epochs (or iterations) the SGD will be executed on the data of an app, while training the model, during a given FL round.
- Policy Management: Depending on model training mode selected, different policy options are available to the developer: how data or model parameters would be shared between which apps, for how long, etc. More: § 4.
- FL training rounds*: Number of iterations of the FL process (*i.e.*, global model sent to clients, trained locally, and returned to server for aggregation).
- FL training round duration*: Maximum time duration that an FL training round can last.
- FL model loss*: Minimum value of optimization function loss to be achieved by the aggregated FL model.
- Device power availability: Power of devices that should participate in the FL project: only devices power-plugged AND/OR devices battery-powered, with battery level > X% (if defined). Lower X% allows more devices to participate.
- Number of available devices: Number of devices that need to be reached based on the device power availability setting, for an FL training round start request to be sent to available and responded devices.
- Number of model parameters received: Number of ML model parameters that should be successfully received for an FL training round to be considered valid.
- *: Can be used as a stopping criterion for the FL round.

When the developer defines a new project using the UI (step 3, Fig. 2), the project is pushed to the *FLaaS Server* (step 4) for (i) storing its configuration, (ii) executing the project in the available client devices, (iii) monitoring the project's health and progress, (iv) terminating the project when stopping criteria are reached. The Admin UI is highly scalable using a Load Balancer to accommodate concurrent developers managing their FLaaS projects.

3.2 FLaaS Server

It is a cloud-hosted service in charge of executing the FL project previously created at the Admin Interface, while coordinating the Client Devices. It consists of the following modules: 1) Database, 2) Device Schedulers, 3) Model Aggregator, 4) Device Workers. Next, we explain each.

3.2.1 Database (DB). The system requires two separate databases responsible for storing and querying data: a *Relational DB* and an *Object Storage DB*. On the one hand, the *Relational DB* is an SQL-based database for hosting project-related metadata. These include the FL project configuration as defined by the developer through the Admin Interface, information reported by the devices (*e.g.*, power availability, status, step 1+2), authentication credentials, project status (training or waiting), etc. On the other hand, *Object Storage DB* is a file storage for hosting files. These include the ML model parameters received by Client Devices, ML performance results, ML performance plots created and to be shown to the developer via the Admin Interface, etc.

3.2.2 Device Schedulers. This is a set of workers, one per FL project, configured to be executed every *T* minutes. *T* can be set by the system administrator depending on the FL project load, device availability and FL project requirements. The role of this module is to verify the status of all active FL projects, which can either be at *waiting* or *training* mode, and execute the related management tasks per project. Each new FL project has an initial state of *waiting* and for the scheduler there are two possible conditions:

1. FL project is in *waiting* **state.** In this case, the scheduler executes a query on the Relational DB to identify how many devices meet the device power availability criterion defined by the developer via the Admin Interface. This query also returns the list of devices available across the system that have the desired power status (battery of at least X% and/or plugged-in), for an FL training round to be performed for the specific FL project. If the criterion is reached, a new FL round can start: the specific scheduler changes

the state of the FL project to *training*, stores this information to the Relational DB for future reference and sends a *Device FL Training Request* through the *Notification Service* to the devices identified as available (see next paragraph for details).

2. FL project is in *training* **state.** In this case, the *Device Scheduler* checks how many model training responses (model training parameters and on-device ML performance results) have been received from devices. If the FL round is *completed* (*i.e.*, enough models were received), the *Device Scheduler* requests from the *Model Aggregator* to apply Federated Aggregation (FedAvg) [30] to the parameters of received models to generate a new global FL model (see details next), and sets the project in *waiting* state to begin a new round.

An alternative option supported by the system is to wait for FL training round duration expiration before it performs FedAvg and subsequent steps: this would potentially collect more models from clients thus improving accuracy, but would extend the round duration to its maximum. If this duration is reached and there are not enough ML models received (as defined earlier), the specific FL round is marked as *invalid*, and the project is set to *waiting* state to begin a new FL round.

This iterative process is followed until the requirement of number of FL rounds is fulfilled. Alternatively, the developer may also define a desired FL model loss for the project to be reached, before it is completed. If this parameter is set, at the end of each round, the scheduler also requires from the *Model Aggregator* to assess the global ML model's performance such as test accuracy (evaluated at the Server) and optimization function loss (as reported by the Client Devices), and persists them on the Object Storage DB. Thus, the Scheduler continues to initialize FL training rounds for the specific project until any of the desired model loss or rounds are reached.

3.2.3 Model Aggregator. This component requests from the *Object Storage DB* for all ML model parameters (weights) reported by devices for a specific FL project and FL round. Then, it accumulates and applies the FedAvg algorithm in order to produce the global FL model of the next (or final) FL round of the given project. Optionally, Global *DP* applied in a centralized fashion [17] can be enforced to the produced model for protecting the users' privacy from relevant model attacks, such as inference attacks [20, 31] and other types of attacks [20, 31].

3.2.4 Device Workers. This module contains a series of containerized workers responsible for interacting with the client devices for FL model training assigning and responses received. Each worker includes a dedicated REST-based communication API that allows the interaction of the worker with the client devices involved in a particular FL project. Such interaction is initiated by the client device (*e.g.*, to report its device status). However, it can also be indirectly triggered by the Server through a push notification (*e.g.*, a training request) to the device, that in turn contacts the Server. Which worker to handle what FL project is decided by the system Load Balancer, as explained in the next paragraph. Each worker includes the following REST endpoints, all exposed to the client devices using a token-based authentication:

- Report Availability: Device status (*e.g.*, battery level, charging state, memory available, etc.) reported to the system and used by the Device Scheduler to find opportune moments for requesting device training tasks.
- Get model: Download the model's parameters of a particular round of a project.

- Join Round: Declares that a device has received the training request and will execute the requested training task of a particular round.
- Submit Model: Upload the parameters of a trained model to the server.
- Submit Results: Upload training results (*i.e.*, loss, device performance during training, etc.) to the server.

3.2.5 Load Balancer. This is the entry point of the Server when interacting with the Client Devices. It automatically distributes all HTTP(S) requests sent to the Server's hostname(s) to the Device Workers. It also monitors the performance of the Device Workers and automatically creates new instances when required (*i.e.*, when the Server is under heavy network traffic load due to several, simultaneous devices reporting status, models, results, etc.).

3.3 Notification Service

The Notification Service (NS) is used for secure, asynchronous, and one-way communication from the Server to Client Devices. While it can generally depend on various types of technologies (e.g., message brokers, TCP connections, etc.), in the context of mobile computing it takes the form of a Push NS. These are cloud-based, highly efficient services for iOS and Android to propagate information to a previously registered mobile app, either in a form of a visual popup, but also invisible (silent) notifications that deliver JSON structured data to an app. They use secure TCP communication to directly push data to a device's registered app through dedicated cloud services provided by Apple (APNs) [22] and Google (FCM) [23]. To utilize such services, a NS Provider is required: either custom made or an existing one (e.g., Amazon SNS, Pushwoosh, etc.). Silent notifications (i.e., notifications that do not appear to the user but wake up the app in the background) are usually received with an unspecified delay from the app.

In our system, such communication is used for sending FL training requests to the participating devices. Each training request sent to devices consists of the following fields:

- Request ID: A unique ID per request.
- Expiration Date: The date after which the request will be ignored from the participating device.
- Project ID: A unique ID of the FL project that the ML training will be conducted.
- FL round: The round for which this request is relevant.
- ML training mode: A selection between Joint Samples (JS) or Joint Models (JM), as explained in § 4.

As it is apparent from the information included in each notification, these messages from the Notification Service are used to alert the devices of pending FL training tasks in the system, that they can contribute to if available.

3.4 Back-end Implementation

The Admin Interface and Server are hosted in Heroku Cloud Application platform [1], under the EU region. The platform uses Linuxbased shared containers called *Dynos* to enable easy deployment and scaling of the system modules. In fact, we use Standard-1X Dynos (512MB RAM) and leverage platform load balancing and scheduling functions. The NS Provider is hosted in a separate organization domain (Pushwoosh [3]). Overall, the back-end is implemented in 1.6k lines of Python code.

Admin Interface: This module is hosted on Heroku using the gunicorn web server v20.1.0. An instantiation of the Web interface is

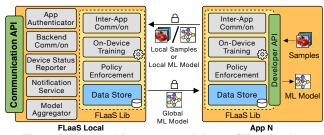


Figure 3: Inter and intra-app modules on Client Devices

executed inside a Web Dyno container. A Heroku Load Balancer allows scaling to more Dynos to accommodate concurrent developers interacting with FLaaS.

Databases: All data are stored into two separate databases, as explained earlier. A PostgreSQL v13.4 instance is used for the Relational DB, and an Amazon S3 Data Store is used as an Object Storage DB.

Device Schedulers: Each scheduler is implemented within a separate one-off (worker) Dyno that is only instantiated periodically every *T* minutes, as defined earlier. This periodic launching is handled by the *Heroku Scheduler service*, by starting a new Dyno (one per FL project) to perform its assigned tasks: 1) start a new or pending FL round (if device availability requirement is met), 2) stop an earlier FL round if completion criteria have been met, 3) launch the Model Aggregator for preparation of new global model, 4) terminate the FL project if completion criteria have been met.

Device Workers: Each Worker is implemented within a separate, continuously running Web Dyno. All HTTPS traffic is handled by a Load Balancer instantiating new Dynos to handle elevated incoming workload from Devices. Each Device Worker uses Django v3.2 under Python v3.8.12 and has a dedicated REST API based on Django REST framework v3.12.4. Communication between Device Workers and Client Devices is encrypted using TLS v1.3 over HTTPS.

Notification Service Provider: We use the Pushwoosh push notification services [3] configured with both FCM (for Android devices) and APN (for future extension to iOS).

4 FLAAS CLIENT DEVICES

The most important piece of FLaaS is the set of client devices in charge of computing the ML training tasks orchestrated by the Server for the execution of an FL project. On such devices, there are two main modules: Local and Library (Lib). These modules facilitate on-device functionalities (Figure 3): App authentication, inter-app communication, access policy management, ML model training, data storing, and status reporting. Each function is elaborated next.

4.1 FLaaS Local

This is a standalone service that needs to be installed on the device and provides the core FL functionality to the device in accordance with requests sent by the Server. We do not make any assumption on how this service is installed. We envision this service can be pre-installed on the device by the device or OS manufacturer or provider. Alternatively, an interested third-party app developer can recruit a device owner to install its app with proper user incentives (*e.g.*, promise of better app experience due to ML model personalized on user data).

Local provides authentication and secure communication of the device to the Server, and periodically reports the device status (akin to a heartbeat), with different details such as battery level, charging state, connectivity state, to the Server for consideration. The set of statuses from all participating client devices is in fact the one collected and analyzed by the Server to decide which devices to invite for upcoming FL training tasks (as explained in § 3.2.2).

Local is also the module that receives messages from the *Noti-fication Service* with configurations for pending FL project tasks related to specific third-party apps. These task configurations are then communicated to the appropriate apps for execution, within their Library (see next).

4.2 FLaaS Library

This is a mobile app library integrated within each FLaaS-enabled third-party app willing to participate in FL training processes. This library has a set of simple APIs that are called by the developer in the app code. More particularly, the API consists of calls to register the app's secure token (created through the Admin Interface) and to provide controlled (secured through policies) access to data the app is willing to share. Under the hood, it implements a set of functions that allows the app to securely communicate with Local to receive ML modeling configurations based on FL project of relevance to the app, execute the appropriate on-device ML training, and share data or model parameters with Local.

4.3 FLaaS Security

Our system depends on two communication channels:

Back-end communication of Server with each user's Local. Security, integrity, and confidentiality are automatically enforced using secure TLS communication. Device authentication is implemented using a set of pre-installed authentication tokens, saved within the device's keystore system (i.e., Android keystore or iOS keychain). Inter-app communication between Local and third-party apps. An app authenticates with the Server via its Library through the Local, to enable inter-app communication and collaborative ML model training. We use a symmetric key approach [46], based on authentication tokens produced by the Developer through the Admin Interface and also securely stored to the device's keystore system. Each token has an expiration date but can also be invalidated by Local at any moment a developer needs to. All communication takes place within the device and can support encrypted numerical, text and binary types of data. The purpose of this channel, materialized via the Library instantiated in each app and Local, is to enable communication between Local and apps, and communicate project-related settings, get training samples, or trained models, etc. In the future, we will explore advanced cryptographic methods using public key cryptography with external certification authority.

4.4 On-device ML Training

We assume a set of apps, $i \in \mathbb{N}$, installed on device $k \in \mathbb{K}$, are interested in building *FL* models with FLaaS. There are two types of ML training supported by FLaaS and executed on the client devices: Single-app and Cross-app FL modeling. Both options require ML modeling at the app or at Local level. This is performed by an on-device ML training engine that exists in the Library.

1. Single-app FL modeling. In this case, each app i of device k trains a model on its own data only. The starting configuration for this training is received by the Library of the specific app involved, and includes the base model to be trained, access policy requirements on the local data to be used (see details next), and model hyperparameters. If the developer requires DP-noise to be injected, this is done at this ML training stage.

After local training is done, each app sends to Local its model built: $F_k^i(w), \forall i \in \mathbb{N}$. When Local has all such models from unique apps, it compresses and transmits them to FLaaS Global. Global performs FedAVG across all reported local models of app *i* (i.e., $F_k^i(w), \forall k \in \mathbb{K}$) and builds one global weighted average model per app, which it then communicates back to the participating devices per app: $f^i(w), \forall i \in \mathbb{N}$. Finally, Local distributes this global model to each app for next FL round.

2. Cross-app FL Modeling. A group g of third-party apps (e.g., $g=\{i, j\}, i, j \in \mathbb{N}$), interested in collaborating to build a joint model that solves the same ML task (*e.g.*, object recognition on images from both Google Photos and Gallery apps) have two FLaaS ML training modes: JS and JM.

2a. Joint Samples (JS) mode: The apps in g share training samples with Local, appropriately packaged to a format pre-agreed by the developers. DP-noise may be added by each app, in a pre-training stage. Local checks the received samples from each app for formatting, and then merges them before performing ML model training on all. If these third-party apps require it, Local may also inject further DP-noise during the ML training. Then, Local communicates with the Server the resulting ML model as in the Single-App mode.

2b. Joint Models (JM) mode: The apps in g conduct the ML model training individually using their local samples, as in the Single-app mode (with or without DP-noise). Then, each app shares only its ML model parameters with Local, which then applies FedAvg to the received model and produces a joint model. It finally communicates to the Server the joint ML trained model across apps in g of device k: $F_k^g(w)$. Global performs FedAVG across all collected local models and builds a global weighted averaged model, for each collaborating group $g \in \mathbb{G}$ of apps. Then, it communicates each such global model back to the participating devices: $f^g(w), \forall g$. Finally, each Local distributes the global model to each app of the collaborating group $g, f^g(w), \forall i \in g$.

4.5 On-device data management

To support these two training modes, Local and Library are responsible for the following data management functions:

Access Policy Management: A policy enforcement engine (*e.g.*, [6]) defined by the developer in the Admin Interface. The developer can define:

- Which data (for *JS*) or ML models (for *JM*) to share with Local for the Cross-app training.
- What type of pre-processing (*e.g.*, data filtering) (for *JS*) should be applied before sharing.
- How much DP-noise should be added on samples before sharing (in case of *JS*), or while training the model (in case of *JM*) (following best practices in FL with DP [17]).
- Which other apps can receive these shared data or ML models (for now, only Local can receive them, but future training modes could require sharing data and/or models with other apps).
- How many times to allow this sharing between apps: a) only once, b) *N* times (*i.e.*, for *N* FL rounds), c) until certain deadline is reached.
- Minimum loss of locally trained model (in case of *JM*).

Data Store: This is a secure data store of Local and Library (one for each involved app). Local can temporarily host binary data such as training samples sent by apps and prepared for on-device training by Local, or ML weights sent by apps and prepared for model averaging by Local. Each app's Library can host training weights sent by Local and used as basis for in-app ML training. Each datum

has an expiration condition and automatically gets deleted when the condition is met (*e.g.*, trained model is sent).

4.6 Client Device Implementation

Supported Mobile Operating System: FLaaS currently supports Android-based (\geq 8.0) devices, since iOS does not provide (yet) inapp communication features necessary for instructing third-party apps to perform on-device cross-app ML training, either using shared data or shared models.

Device Authentication: Device authentication with the back-end is implemented using JWT with djangorestframework-simplejwt v5.0.0. The framework is configured to produce tokens expiring after 10 minutes but can be refreshed automatically by the client using *refresh tokens* function, with rotating expiration time of 1 day. **FLaaS Library:** Third-party apps participating in projects implement this library to: receive configuration setups and perform ML tasks in single-app or JM modes, send samples to Local for JS mode, or communicate model parameters to Local for FedAvg. The Library is implemented with 1.5k lines of Java code, with:

- TensorFlow Lite v2.6.0: Deep learning framework used for ondevice ML training.
- WorkManager v2.7.0: Android framework for scheduling deferrable, asynchronous tasks within apps.

FLaaS Local: This app can be implemented as an OS core service, or a regular app. The former implementation requires changes in Android design, and thus impacts all stakeholders involved in the chain, making it more difficult to roll-out. However, device and OS manufacturers could opt for such choice and include FLaaS Local in their customized OS. In the latter implementation, the app can be standalone, or included in other apps (*e.g.*, a phone provider main app).

The limitation of using the regular app option is the *App Standby Bucket* system introduced by Android 9 to manage app's requests for resources depending on their frequency of usage. Apps that are not essential (*i.e.*, whitelisted by the phone vendor or OS) and/or have not been used in a while by the user receive lower priority or placed on standby. As Local does not require user interaction, the app would receive lower priority. Therefore, the app may not be immediately responsive to system notifications, and may not execute, or significantly delay tasks and message processing. This issue can be solved with two approaches: 1) Local is whitelisted in the unrestricted bucket list, *i.e.*, the common case of apps installed by phone vendors. 2) Local is included in a frequently used app to remain in the high priority bucket. Regardless of this decision, the system design of § 3 remains same.

Currently, we implement Local as a standalone app and use the whitelisting approach. The implementation counts 2,414 lines of Java code and uses the following:

- FLaaS Library v0.1.0, to handle app authentication, inter-app communication, on-device ML training.
- Retrofit v2.9.0, an HTTP networking library for managing the communication with the back-end's REST API.
- Pushwoosh Android SDK v6.3.5 as a Push Notification library for receiving and parsing the push notification messages sent by the back-end.

Inter-App Communication: This functionality is required to exchange messages (*i.e.*, dictionary-based numerical and text) and data (*i.e.*, in binary format such as training samples and model parameters) between FLaaS-enabled apps and Local. In Android, inter-app communication for both messages and data can be achieved with explicit,

manifest-declared *Broadcast Receivers*. Similar communication can also be achieved with the *ContentProvider API* or Android 10's only *Scoped Storage*. In our implementation, we use the approach of Broadcast Receivers for simplicity.

App Workers: For executing ML tasks in the background, we utilize Android's WorkManager API, a robust framework for executing tasks (workers) asynchronously for optimal usage of device resources. All workers are executed sequentially when they belong to the same app. The only exception is the on-device training per app in JM mode, where the OS can decide to execute in parallel. Delays between workers can be introduced by the OS for better battery performance. We identify these delays or pauses in our experiments with real devices, discussed next.

5 EXPERIMENTAL EVALUATION

This experimental evaluation aims to answer the following questions: a) How does FLaaS operate in the wild, on real user Android devices? b) Is it easily deployable? And does it function well with respect to device availability? c) What do users think of the system's impact on their devices? d) What is the FLaaS ML performance and system overhead while computing FL projects on real user devices? e) How does this performance compare with ideal conditions assumed in past studies with FL simulations? f) How does the cross-app, on-device FL training perform?

5.1 Experimental Setup

5.1.1 Third-party apps. We create three simple apps (named Red, Green and Blue, or *RGB*), with 101 lines of Java code each. Each app includes FLaaS Library v0.1.0 for supporting system functions and to demonstrate the simplicity and efficiency of a third-party app executing FLaaS projects.

5.1.2 Dataset. As a dataset for the ML model training and testing, we use *CIFAR*-10 [26], a benchmark dataset commonly employed by FL researchers. We do not anticipate drastic changes in system overhead if we use other datasets. This dataset consists of 60k total samples of images $(32\times32\times3)$ representing one of 10 types of objects, or classes. We partition the training set into subsets of 150 samples, and each subset is assigned to an instance of a third-party app (Red, Green and Blue) to be installed on a user device.

Non-Independent and Identically Distributed (NonIID) data provide a more realistic view of how data would be distributed a) across users: real users cannot be expected to have examples of all classes of data; b) across apps: different apps would have different classes that either overlap or not, and this can be persistent across users. Thus, 4 different data distributions are constructed from *CIFAR*-10 data:

- (1) Independent and Identically Distributed (*IID*): All apps have samples of all 10 classes in the data;
- (2) NonIID Per User (*NonIIDPU*): Each user has samples from 3 random classes, consistently across its apps;
- (3) NonIID Per App Overlapping (*NonIIDPAO*): Each app has 3 random classes that can overlap between the apps.
- (4) NonIID Per App Persistent (*NonIIDPAP*): 10 classes are split across the 3 apps: R & G get 3 classes, B gets 4 classes; the class selection is persistent across all users.

5.1.3 *ML* model & hyperparameters. As a base DNN model we use MobileNetV2 [40], which is pre-trained with ImageNet [13] dataset with image size of 224x224. As a head of the DNN (used for model personalization on user local data), we use a single dense

layer with 32 neurons and *RELU* activation function, followed by *softmax* activation function (SGD optimizer with 0.001 learning rate, 0.0001 kernel regularizer, and 0.0001 for bias regularizer). Furthermore, we applied typical parameter values used in other *FL* works with *CIFAR*-10: 20 samples per batch and 20 epochs per batch. We experimented with 10 up to 30 FL rounds.

5.1.4 Performance Metrics. We measure model performance using Accuracy when testing the global FL model on 1,000 unseen samples of *CIFAR*-10. This ML performance is 1) measured on FL global models built in ideal scenarios (via simulation) when all user devices participate in all FL rounds, and 2) compared to real scenarios with real user devices freely joining and completing or dropping their FL rounds depending on their actual phone usage. The simulation environment uses Keras TensorFlow v2.6.0 under Python v3.8.12.

We assess the cost of on-device FLaaS functionalities by measuring computing cost via CPU utilization (in %), time delay (in minutes), and battery discharge (in mAh) taken to compute said ML tasks. These metrics are computed in a course-grained fashion on real user devices while training ML models, as well as in a finegrained, lab-controlled fashion on test devices using the BatteryLab infrastructure [45] that utilizes *Monsoon High Voltage Power Monitor* [34] for accurately measuring power discharge of a phone's battery.

5.2 How does FLaaS operate in the wild?

We assess system deployability and overhead by designing a user study and deploying the various FLaaS components on real user devices. Recruited users are paid for their participation over two weeks providing their consent for:

- (1) Installing 4 mobile apps: FLaaS Local and RGB apps, each preloaded with 150 *CIFAR*-10 samples for each of the 4 data distributions.
- (2) The FLaaS Server to receive regular status from their device, to decide if it is available for local ML training inside the thirdparty apps and FLaaS Local.
- (3) The FLaaS Server to invite their device to join FL projects and perform ML training on the preloaded data.

Note: the ML models are never trained on user personal data; only on *CIFAR*-10 sets of pre-allocated samples in each app installed by users. In fact, this user study followed strict principles of ethical information research and use of shared measurement data [14, 38], as well as our institution's ethical, privacy and security policies, in compliance with GDPR on getting informed consents from users for handling their data.

5.2.1 What is the device availability for FLaaS tasks? We actively recruit users for two weeks, asking each to participate for at least 2 weeks to allow us enough time to perform essential ML training tasks. However, users are free to join and exit the study at any moment creating a dynamic set of client devices available for FLaaS-related ML tasks. The overall duration of the user study is 4 weeks, with a total of 144 unique users from 5 EU countries sharing the same timezone, joining and installing the FLaaS apps for at least 1 day. We observe a fairly balanced breakdown of users with respect to gender (61% male, 39% female) and age groups (18-29y: 34%, 30-39y: 41%, 40-49y: 17%, 50+y: 8%). Furthermore, we identify 116 unique models of Android phones, from 15 unique smartphone manufacturers. The top 3 are Samsung (44%), Xiaomi (24%) and Huawei (12%).

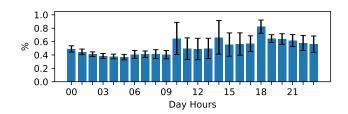


Figure 4: Portion of unique devices available for FL training per hour, during the study. Error bars: 1 st. deviation.

We found an average of 94-99% of total (or 76-94 unique) devices available per day for FLaaS ML tasks. This ratio was fairly constant across all days of the week. When studying device availability on a more granular level (*i.e.*, per hour, Fig. 4), we find that there are 37-82% of total (or 33-73 unique) devices available for training at any given hour of the day. We observe a slight diurnal behavior of user devices (since they are a proxy of users being active on their phones), with a slight dip in availability during early morning hours, and an increase during work and dinner hours.

5.2.2 What is the user perception of FLaaS impact on devices? Users are also prompted 3 times per day to fill-in a simple user survey of 4 questions to provide feedback on (i) their mobility through the day (scale 1-5), (ii) their phone usage through the day (scale 1-5), (iii) their phone performance through the day (with 3 possible answers, *e.g.*, if during the day, their phone performed slower or was heating more often than usual) and (iv) the battery performance through the day (with 3 possible answers, *e.g.*, if during the day, their phone bettery performance through the day (with 3 possible answers, *e.g.*, if during the day, their phone bettery more often than usual).

We observe these prompts produced 3 corresponding spikes in device availability at 10am, 2pm and 6pm CET (Fig. 4). We collect 3780 survey responses across users and time. In summary, 90.8%remarked no change in phone performance, 8.5% noticed some change (device was slower/warmed-up a bit), and only 0.8% noticed a drastic change (device was very slow/warmed-up a lot). Also, 73.7% remarked no change of phone battery, 22.7% noticed their battery was somewhat lower than usual and only 3.6% noticed a drastic change on battery/had to charge it more than usual. Perhaps expectedly, we noticed a significant correlation between users' declared mobility and usage of phone ($\rho=0.365$, p-value $<3e^{-16}$), stating the obvious: users use their phone more often when they moved. Similarly, we find a significant correlation between users' declared phone overall performance and phone battery consumption $(\rho=0.413, \text{ p-value} < 2.2e^{-16})$. These results confirm that users who noticed their phone having performance slowdown, also found their battery performing worse.

Summary: Overall, we find more than 94% of registered devices available per day for ML training tasks (~33-73 unique devices at any hour of day), and a slight diurnal behavior of user devices in their availability. Also, users appear to be OK with the way their phone is performing during the day and while FLaaS ML training tasks are executed at the same time as their daily phone tasks. These results demonstrate that running FL model training on real users' phones is practical when utilizing available OS APIs, even with the introduced restrictions that affect the duration of a FL round.

5.3 How well can FL models train in the wild?

The user study aims to investigate to what extend real devices can execute FL tasks with a variable number of devices. During the

study, we execute more than 50 different FL projects, while varying experimental parameters such as:

- type of local ML modeling: single-app vs. cross-app
- type of cross-app modeling: JS vs. JM
- number of apps participating in training: {1, 2, 3}
- type of data/app: IID, NonIIDPU, NonIIDPAO, NonIIDPAP
- FL round duration: {1, 1.5, 2, 8, 12, or 24} hours

Due to limited space, we only present results from the more challenging scenarios, involving cross-app FL modeling with 3 apps (RGB) computing models, in JS or JM mode, using IID, NonIIDPU, NonIIDPAO, NonIIDPAP data.

5.3.1 How does user availability impact model performance? We compare test accuracy achieved per configuration (under 90min FL rounds) on the FLaaS infrastructure using incrementally smaller subsets of user devices:

- All registered user devices (~100 at any moment) are assumed available and join FL project rounds (results from simulation on GPU cluster).
- Only user devices that reported availability are assumed to join FL project rounds; on average 30-70 devices per hour (results from simulation on GPU cluster).
- Only user devices that actually joined an FL project, but not necessarily reported a model; on average, 30-70 devices per hour (results from simulation on GPU cluster).
- Only user devices that were available, joined the FL project and actually reported a model trained for the FL project; ~20-40 devices per hour (results from real user devices).

Figure 5 shows that across all scenarios, with a few tens of devices joining an FL project, FLaaS can produce a useful model and comparable to a centralized ML model. In particular, even though the number of user devices joining and delivering ML models is much lower than the ideal, each model trained performs similarly.

5.3.2 How does data distribution impact model performance? We note that in JS mode, and expectedly, IID (Fig. 5a) leads to ML models with 21.58% higher accuracy on Replied users, than with NonIIDPU (Fig. 5b), at the 10^{th} round. NonIIDPAO (Fig. 5c) and NonIIDPAP (Fig. 5d) also perform well; in some cases slightly better (1.05% and 0.35%, respectively) than IID. Results in JM mode follow a slightly different pattern. IID performs best, NonIIDPAO performs worst (*i.e.*, 14.63% lower than IID), and NonIIDPAP 44.28% lower compared to IID. Interestingly, the performance of NonIIDPU under JM is rather unstable across rounds, with best performance at round 7 (*i.e.*, 31.21% lower than IID). With further investigation, we identified that this behaviour depends on the number of epochs executed locally per round.

5.3.3 How does cross-app model merging perform? Figure 5 shows a higher ML performance of models trained by sharing samples with FLaaS Local (*i.e.*, *JS*), vs. training individual models, one per third-party app, and then averaging them at Local (*i.e.*, *JM*). In fact, *JS* mode at the 10th round leads to a model with 6.49% higher test accuracy than *JM* mode for IID, 20.81% higher for NonIIDPU, 21.01% higher for NonIIDPAO and 48.07% higher for NonIIDPPA. The decreased performance of NonIIDPAP is expected since it enforces the distribution of data across apps, while NonIIDPAO allows the cross-silo effect to be less prominent. Additionally, the improved performance of JS is expected since sharing data with Local allows it to train the joint model on $3 \times$ more data and thus optimize it better, than averaging models from the RGB apps, trained on 1/3 of samples.

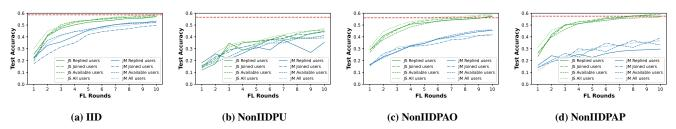


Figure 5: Test accuracy per FL round, for different experimental configurations: IID, NonIIDPU, NonIIDPAO, NonIIDPAP, with Joint Samples (JS) vs. Joint Models (JM). Horizontal dashed line: Baseline with centralized ML on all data.

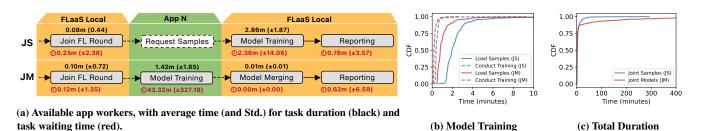


Figure 6: Duration of on-device functions of devices participating in FL round using JS or JM mode. (a) Available app workers (grey boxes) execute different tasks with duration declared with black numbers; worker dependency can be chained (black arrows) and has task execution waiting time declared with red numbers. Inter-app communication (dashed arrows) is instantaneous, but with restrictions: OS does not allow a process to take many resources for too long. (b) CDF of the most expensive worker (*i.e.*, Model Training) for the JS or JM modes, decomposed in two main tasks: Load Samples and Conduct Training. (c) CDF of total duration of on-device pipeline, for the two modes.

The overall JS performance is comparable with our baseline non-FL approach where all data are shared in a centralized ML service for training (early stopping when monitoring validation loss with validation_split=0.3, patience=5 and min_delta=0.001), with only exception the more challenging NonIIDPU that performed 26.62% lower. The decreased performance of JM compared to baseline is more obvious: 6.19% for IID, 59.89% for NonIIDPU, 23.30% for NonIIDPAO and 93.60% for NonIIDPAP.

Summary: The ML performance results show the feasibility of our design. With a few 10s of devices reporting trained models, FLaaS builds a useful FL model, comparable to ideal scenarios of all devices participating and reporting models, and even centralized ML training. We also show that cross-app modeling with shared samples, in comparison to joint models, achieves, on average, a 24.10% higher test accuracy across all data distributions. Expectedly, NonIID data across users (NonIIDPU), while being a more realistic scenario, leads to models with lower accuracy.

5.4 What is the cost of FLaaS operations?

5.4.1 Latency of FLaaS functions on user devices? We showed that real user devices with their intermittent participation in FL rounds can enable FLaaS to build a well-performing model. Next, we assess on-device cost for 3 fundamental FLaaS functions executed during an FL round, by measuring time required to execute them on user devices:

- *Join FL round:* Communicate with Server and download global FL model parameters (Fig. 6a).
- *Model Training:* Load local samples into on-device ML engine and conduct training (Fig. 6a and Fig. 6b).
- *Model Merging:* Aggregate local models and apply FedAvg (in JM only; typically very small. Fig. 6a).

• *Reporting:* Communicate with Server to report updated local model and other performance metrics (Fig. 6a).

Figure 6a presents the combination of app workers and in-app communication pipeline for executing FL tasks under JS or JM training modes. The task begins when a notification is received by the device that immediately schedules the first app worker (*i.e.*, Join FL Round) and continues with an inter-app communication with the participating apps. As expected, the most expensive task is Model Training under both JM and JS. Interestingly, though JS takes 2x more time than JM for this step, the waiting time for the task to be executed in JM is 18.4x slower. This is because the training is to be executed on three toy apps (RGB), which remain mostly inactive (*i.e.*, no user interaction takes place). Thus, the OS, while optimizing task execution for power efficiency, schedules such long tasks later. However, we expect this time to be significantly lower when apps are actively used. For all other workers, both task duration and waiting time are short.

In Figure 6b, we breakdown the execution of Model Training and measure average time needed to load samples and conduct model training. Note: results are independent of data distribution (IID, NonIIDPU, NonIIDPAO, NonIIDPAP), but dependent on type of cross-app modeling (JS vs. JM). Interestingly, the most costly operation is to load data into the on-device training engine, with median time 1.94 and 0.80 minutes, for JS and JM, respectively. Finally, there is the expected difference when conducting ML training for JS and JM (median 0.39 and 0.18 minutes, respectively).

Finally, in Figure 6c, we study the total time to complete an FL round, for the cross-app modeling (JS vs. JM). This time includes potential pauses of the FL training process, if, for example the device OS delays the worker execution (red numbers Fig. 6a). Interestingly, the great majority of FL rounds, in both JS and JM have short duration: the 80th percentile duration of an FL round is 6.15 minutes

Table 1: Device Specification (CPU and Memory)

Model	Device Specification
Pixel 3a (P3a)	8-core (2x2.0 & 6x1.7 GHz), 4GB RAM
Pixel 4 (P4)	8-core (1x2.84, 3x2.42 & 4x1.78 GHz), 4GB
Pixel 5 (P5)	8-core (1x2.4, 1x2.2 & 6x1.8 GHz), 8GB RAM

Table 2: Cost for on-device ML training: Training duration, CPU usage, and Power discharge. Means and standard deviation (SD) computed on distribution of each metric on each device and modeling mode, over 10 rounds.

	Duration(sec)		CPU usage(%)		Discharge(mAh)	
	JS	JM	JS	JM	JS	JM
	Mean(SD)	Mean(SD)	Mean(SD)	Mean(SD)	Mean(SD)	Mean(SD)
P3a	167.3(13.1)	85.3(1.5)	17.9(2.1)	29.7(0.6)	56.8(8.6)	37.8(0.5)
P4	117.1(1.1)	62.1(0.8)	15.4(0.1)	27.8(0.4)	41.3(0.9)	29.7(0.5)
P5	115.0(0.4)	62.8(0.9)	16.1(0.1)	28.8(0.4)	42.7(1.0)	32.4(0.7)

for JS and 4.65 minutes for JM. This means FLaaS or other FLbased ML systems can train full FL rounds in short periods of time. However, straggler devices needing 100s of minutes to complete their FL tasks, create a long tail: we find that $90^{th}(99^{th})$ percentile for the two modes is 12.1(48.7) minutes for JS and 40.3(2527.3) minutes for JM. These results motivate novel Asynchronous FL systems [21].

5.4.2 Device cost of FLaaS functions? Diving deeper into the system cost of on-device ML training, we perform several experiments with three popular Google Pixel devices (specs in Table 1) as test devices in a controlled setting: the devices are forced to perform the ML task on IID data, from beginning (received notification of new ML task) until the end (delivery of ML model to Server) without any breaks. All devices were updated to Android 12 and with deactivated OS-related automated process that would influence measurements (i.e., automatic updates, adaptive battery and brightness). During evaluation, all devices are connected to a stable 5GHz (IEEE 802.11ac) Wi-Fi network, while CPU utilization was collected using the Android Device Bridge (ADB) tool, and Battery Discharge using the BatteryLab [45] infrastructure. All RGB apps are whitelisted (i.e., set to Unrestricted Battery usage) aiming to measure the most optimal scenario where all apps are responsive to ML training requests, without further scheduling delays introduced by Android's Work Manager.

Table 2 shows the average time taken for a device to perform the ML training task, for the three test devices and two cross-app modes (JS vs. JM) with a total of 450 samples. As expected, the older device (Pixel 3a) takes the longest to finish, regardless of modeling mode. Also, confirming results from the user study, JS is slower than JM since apps have to first transfer data to Local, and then Local has to train the model on them. On the other hand, JM builds 3 individual models, even in parallel if the OS's Work Manager allows it. Interestingly, this parallelized execution in JM is reflected in CPU usage, which is, on average, 74.7% higher on JM than JS, across devices. Finally, the reduced execution time, even at higher CPU usage, leads to overall reduction in consumed power from JM: 41% lower than JS.

Summary: Overall, a regular user device is expected to spend small amount of time for completing an FL round: a median of 131.7s and 69.6s in optimal case (test devices) and 178.2s and 85.2s in regular case (real users), for *JS* and *JM*, respectively. Notably, there are straggler devices requiring significantly more time; a practical FL

system should stop waiting for them very early on in the FL round. Also, the most costly function in the process is loading data for the ML training. Future work could further optimize this step. Further, *JS*, in comparison to *JM*, requires 90.00% more execution time, but uses 74.68% less CPU. However, it requires 40.96% more power to process the same number of samples but in a single app (FLaaS Local). Finally, older devices (*e.g.*, Pixel 3a) require more execution time (44.2% and 36.6% increase) and power (35.2% and 21.7% increase) to perform the same ML task in JS and JM, respectively.

It is worth mentioning that in the Android ecosystem, and in contrast to Apple's iOS, on-device training is only available through TensorFlow Lite with limitations: only utilizing CPU (and not available GPU) and no support of multi-processing. Future releases from Google TensorFlow could allow great performance increases, as indicated in their roadmap [43].

6 RELATED WORK

The industrial, research and open source communities have proposed various frameworks for distributed or federated learning. On the industrial side, large Internet companies, such as Google, Meta and Apple, are using FL on Android and iOS phones for different tasks such as keyboard next word prediction, error correction, and acoustic keyword trigger [7, 21, 37]. Interestingly, Papaya from Meta AI [21] performs buffered asynchronous FL for next-word prediction using the concept of staleness to incorporate late arrivals of models from devices into the global FL model. Overall, these frameworks are tailored for mobile devices, but they are designed on a per-app basis and embedded in company products.

Training model with FL across companies (*i.e.*, cross-silo FL) has also received attention from major industry players, such as Nvidia, IBM, and Intel, as well as startups with focus on healthcare or finance [4, 8]. While these frameworks are relevant to our work, they are proprietary and not designed for generalized use in mobile apps. Similarly, other startups provide proprietary frameworks for FL or distributed training, but not for mobile environments [2]. Finally, all these efforts, including the cross-silo FL solutions, do not tackle the cross-app problem of how to enable third-party apps to collaborate and jointly build an ML model that solves same or new ML problems, on the user device. This paper proposes the first practical solution to enable this joint modeling between apps.

On the open-source community side, different frameworks have been proposed for decentralized, secured and private ML: Open source frameworks developed for simulations, optimization, high level programming language, or benchmarking for FL and decentralized computation systems, such as TensorFlow Federated (TFF) [42], coMind [10] or LEAF [9], though none of these frameworks have support for mobile environments. Also, *OpenMined* [36] proposes the libraries *PySyft* and *PyGrid* by employing *MPC*, homomorphic encryption, *DP* and *FL* for secured and *PPML* modeling. FedML [19] proposes an FL product closer to FLaaS, by allowing FL customers to seamlessly deploy their FL projects to edge devices and collaborate with other each other.

On academic side, Hermes [27] and Flower [29] are two frameworks close to this study's goals, allowing FL to be deployed on heterogeneous devices, such as phones and tablets. However, Hermes focuses on providing personalization and communication efficiency of FL models while considering data heterogeneity. Also, Flower supports Android-based devices using TFLite [44], but assumes an gRPC connection always exists between server and FL clients, who are assumed to be always available for training. This design decision

makes it unsuitable for ad-hoc or asynchronous FL modeling on mobile devices we aim to support with FLaaS. Also, both Hermes and Flower do not support cross-app modeling, nor assume the *asa-service* paradigm, both which are essential design elements of FLaaS.

Contributions: FLaaS provides an easy to use, open-source framework for mobile app developers, currently not provided by past solutions. Specifically, we advance the FL state-of-art by designing, implementing and evaluating: i) a first of its kind middleware for mobiles enabling single/cross-app on-device training; ii) a set of secure and PP mechanisms to enable cross-app training; iii) a mobile app library and easy-to-use API for app developers to enable FL usage seamlessly; iv) a robust end-to-end design for system scalability and in-the-wild deployment. Furthermore, we are the first to provide an in-depth evaluation of the benefits of cross-silo FL in the context and at the level of mobile apps (not at cross-silo servers), and in-the-wild analysis of this proposal.

7 CONCLUSION

In this paper, we presented FLaaS, the first practical Federated Learning system for mobile environments, that supports single and joint-app ML modeling, in a secure, private and "as-a-Service" fashion. We implemented FLaaS for Android-based mobile devices and performed extensive in-lab and in the wild experiments with 144 real users. Our results show the feasibility of the FLaaS design: with a few tens of devices, FLaaS can build a useful ML model having an almost negligible impact on user phone experience and requiring a few minutes to perform each FL round. We also showed the impact of different strategies for joint ML model training across third-party mobile apps and presented several insights on real devices with actual users' availability and opportunities for FL training. The complete source-code of our system is available at: https://github.com/FLaaSResearch.

ACKNOWLEDGEMENTS

The research leading to these results received partial funding from the EU H2020 Research and Innovation programme under grant agreements No 830927 (Concordia), No 871793 (Accordion), No 871370 (Pimcity), and No 101021808 (SPATIAL). These results reflect only the authors' view and the EU Commission are not responsible for any use that may be made of the information it contains.

REFERENCES

- [1] Heroku cloud application platform. https://www.heroku.com, 2021.
- [2] Machine learning for decentralized data. https://integrate.ai, 2021.
- [3] Pushwoosh notification service. https://www.pushwoosh.com, 2021.
- [4] Sherpa.ai. https://www.sherpa.ai, 2022.
- [5] AMAZON. Machine learning on aws. https://aws.amazon.com/machine-learning/, 2020.
- [6] BAGDASARYAN, E., BERLSTEIN, G., WATERMAN, J., BIRRELL, E., FOSTER, N., SCHNEIDER, F. B., AND ESTRIN, D. Ancile: Enhancing privacy for ubiquitous computing with use-based privacy. In *Proceedings of the 18th ACM Workshop* on Privacy in the Electronic Society (2019), pp. 111–124.
- [7] BONAWITZ, K., EICHNER, H., GRIESKAMP, W., HUBA, D., INGERMAN, A., IVANOV, V., KIDDON, C., KONEČNÝ, J., MAZZOCCHI, S., MCMAHAN, H., OVERVELDT, T., PETROU, D., RAMAGE, D., AND ROSELANDER, J. Towards federated learning at scale: System design. In 2nd SysML Conference (2019).
- [8] BONAWITZ, K., KAIROUZ, P., MCMAHAN, B., AND RAMAGE, D. Federated learning and privacy: Building privacy-preserving systems for machine learning and data science on decentralized data. *Queue 19*, 5 (oct 2021), 87–114.
- [9] CALDAS, S., MEHER KARTHIK DUDDU, S., WU, P., LI, T., KONEČNÝ, J., MCMAHAN, H. B., SMITH, V., AND TALWALKAR, A. Leaf: A benchmark for federated settings. https://leaf.cmu.edu, 2019.
- [10] COMIND. comind: Collaborative machine learning. https://comind.org, 2019.
- [11] CORINZIA, L., BEURET, A., AND BUHMANN, J. M. Variational federated multi-task learning. https://arxiv.org/pdf/1906.06268.pdf (2019).

- [12] DATAFLEETS. Datafleets: The federated intelligence platform. https://www. datafleets.com, 2020.
- [13] DENG, J., DONG, W., SOCHER, R., LI, L.-J., LI, K., AND FEI-FEI, L. ImageNet: A Large-Scale Hierarchical Image Database. In CVPR09 (2009).
- [14] DITTRICH, D., AND KENNEALLY, E. The menlo report: Ethical principles guiding information and communication technology research. Tech. rep., 2012.
- [15] DML. Decentralized machine learning. https://decentralizedml.com, 2018.
- [16] DWORK, C., ROTH, A., ET AL. The algorithmic foundations of differential privacy. Foundations and Trends in Theoretical Computer Science 9, 3-4 (2014), 211–407.
- [17] GEYER, R. C., KLEIN, T., AND NABI, M. Differentially private federated learning: A client level perspective. In NIPS Workshop: Machine Learning on the Phone and other Consumer Devices (2017).
- [18] GOOGLE. Ai platform. https://cloud.google.com/ai-platform, 2020.
- [19] HE, C., LI, S., SO, J., ZENG, X., ZHANG, M., WANG, H., WANG, X., VEPAKOMMA, P., SINGH, A., QIU, H., ET AL. FedML: A research library and benchmark for federated machine learning. arXiv preprint arXiv:2007.13518 (2020).
- [20] HITAJ, B., ATENIESE, G., AND PEREZ-CRUZ, F. Deep models under the gan: information leakage from collaborative deep learning. In *Proceedings of the 2017* ACM SIGSAC Conference on Computer and Communications Security (2017), pp. 603–618.
- [21] HUBA, D., NGUYEN, J., MALIK, K., ZHU, R., RABBAT, M., YOUSEFPOUR, A., WU, C.-J., ZHAN, H., USTINOV, P., SRINIVAS, H., WANG, K., SHOUMIKHIN, A., MIN, J., AND MALEK, M. Papaya: Practical, private, and scalable federated learning. In *Proceedings of Machine Learning and Systems* (2022), D. Marculescu, Y. Chi, and C. Wu, Eds., vol. 4, pp. 814–832.
- [22] INC., A. Setting up a remote notification server. https://developer.apple.com/ documentation/usernotifications/setting_up_a_remote_notification_server, 2021.
- [23] INC., G. Firebase cloud messaging. https://firebase.google.com/docs/cloudmessaging, 2021.
- [24] KONECNY, J., MCMAHAN, H. B., YU, F., RICHTARIK, P., THEERTHA SURESH, A., AND BACON, D. Federated learning: Strategies for improving communication efficiency. In 29th Conference on Neural Information Processing Systems(NIPS) (2016).
- [25] KOURTELLIS, N., KATEVAS, K., AND PERINO, D. Flaas: Federated learning as a service. In *Proceedings of the 1st Workshop on Distributed Machine Learning* (New York, NY, USA, 2020), DistributedML'20, Association for Computing Machinery, p. 7–13.
- [26] KRIZHEVSKY, A., HINTON, G., ET AL. Learning multiple layers of features from tiny images.
- [27] LI, A., SUN, J., LI, P., PU, Y., LI, H., AND CHEN, Y. Hermes: An efficient federated learning framework for heterogeneous mobile clients. In *Proceedings* of the 27th Annual International Conference on Mobile Computing and Networking (New York, NY, USA, 2021), MobiCom '21, Association for Computing Machinery, p. 420–437.
- [28] MARFOQ, O., NEGLIA, G., BELLET, A., KAMENI, L., AND VIDAL, R. Federated multi-task learning under a mixture of distributions. In *Advances in Neural Information Processing Systems* (2021), M. Ranzato, A. Beygelzimer, Y. Dauphin, P. Liang, and J. W. Vaughan, Eds., vol. 34, Curran Associates, Inc., pp. 15434– 15447.
- [29] MATHUR, A., BEUTEL, D. J., PORTO BUARQUE DE GUSMAO, P., FERNANDEZ-MARQUES, J., TOPAL, T., QIU, X., PARCOLLET, T., GAO, Y., AND D. LANE, N. On-device federated learning with FLOWER. In On-device Intelligence Workshop at the 4th Conference on Machine Learning and Systems (MLSys) (April 2021).
- [30] MCMAHAN, H. B., MOORE, E., RAMAGE, D., AND AGÜERA Y ARCAS, B. Communication-efficient learning of deep networks from decentralized data. In 20th International Conference on Artificial Intelligence and Statistics (AISTATS) (2017).
- [31] MELIS, L., SONG, C., DE CRISTOFARO, E., AND SHMATIKOV, V. Exploiting unintended feature leakage in collaborative learning. In 2019 IEEE Symposium on Security and Privacy (SP) (2019), IEEE, pp. 691–706.
- [32] MICROSOFT. Azure machine learning. https://azure.microsoft.com/en-us/ services/machine-learning/, 2020.
- [33] MO, F., HADDADI, H., KATEVAS, K., MARIN, E., PERINO, D., AND KOURTEL-LIS, N. Ppfl: Privacy-preserving federated learning with trusted execution environments. In Proceedings of the 19th Annual International Conference on Mobile Systems, Applications, and Services (New York, NY, USA, 2021), MobiSys '21, Association for Computing Machinery, p. 94–108.
- [34] MONSOON SOLUTIONS INC. Monsoon Solutions Inc. https://www.msoon.com, 2022 (accessed November 29, 2022).
- [35] NASR, M., SHOKRI, R., AND HOUMANSADR, A. Comprehensive privacy analysis of deep learning: Passive and active white-box inference attacks against centralized and federated learning. In 2019 IEEE Symposium on Security and Privacy (SP) (2019), IEEE, pp. 739–753.
- [36] OPENMINED. Openmined. https://www.openmined.org, 2020.
- [37] PAULIK, M., SEIGEL, M., MASON, H., TELAAR, D., KLUIVERS, J., VAN DALEN, R., LAU, C. W., CARLSON, L., GRANQVIST, F., VANDEVELDE, C., AGARWAL, S., FREUDIGER, J., BYDE, A., BHOWMICK, A., KAPOOR, G., BEAUMONT, S., ÁINE CAHILL, HUGHES, D., JAVIDBAKHT, O., DONG, F., RISHI, R., AND HUNG, S. Federated evaluation and tuning for on-device personalization: System design & applications, 2021.
- [38] RIVERS, C. M., AND LEWIS, B. L. Ethical research standards in a world of big. F1000Research 3 (2014).

Kleomenis Katevas, Diego Perino, and Nicolas Kourtellis

- [39] SABLAYROLLES, A., DOUZE, M., SCHMID, C., OLLIVIER, Y., AND JÉGOU, H. White-box vs black-box: Bayes optimal strategies for membership inference. In *International Conference on Machine Learning* (2019), pp. 5558–5567.
- [40] SANDLER, M., HOWARD, A., ZHU, M., ZHMOGINOV, A., AND CHEN, L.-C. Mobilenetv2: Inverted residuals and linear bottlenecks, 2018.
- [41] SHOKRI, R., STRONATI, M., SONG, C., AND SHMATIKOV, V. Membership inference attacks against machine learning models. In 2017 IEEE Symposium on Security and Privacy (SP) (2017), IEEE, pp. 3–18.
- [42] TENSORFLOW. Tensorflow federated: Machine learning on decentralized data. https://www.tensorflow.org/federated, 2020.
- [43] TENSORFLOW, G. Tensorflow lite roadmap. https://www.tensorflow.org/lite/ guide/roadmap, 2021.
- [44] TENSORFLOW, G. Deploy machine learning models on mobile and iot devices. https://www.tensorflow.org/lite, 2022.
- [45] VARVELLO, M., KATEVAS, K., PLESA, M., HADDADI, H., AND LIVSHITS, B. Batterylab, a distributed power monitoring platform for mobile devices. In *Proceedings of the 18th ACM Workshop on Hot Topics in Networks* (2019), pp. 101– 108.
- [46] YASSEIN, M. B., ALJAWARNEH, S., QAWASMEH, E., MARDINI, W., AND KHAMAYSEH, Y. Comprehensive study of symmetric key and asymmetric key encryption algorithms. In *IEEE International Conference on Engineering and Technology (ICET)* (2017).