A hot sub-Neptune in the desert and a temperate super-Earth around faint M dwarfs

Color validation of TOI-4479b and TOI-2081b

E. Esparza-Borges^{1,2} *, H. Parviainen^{1,2}, F. Murgas^{1,2}, E. Pallé^{1,2}, A. Maas^{3,4}, G. Morello^{1,2}, M.R. Zapatero-Osorio⁵, K. Barkaoui^{13,28,1}, N. Narita^{17,18,1}, A. Fukui^{17,1}, N. Casasayas-Barris⁶, M. Oshagh^{1,2}, N. Crouzet⁶, D. Galán²,

G.E. Fernández¹, T. Kagetani²³, K. Kawauchi^{1,2}, T. Kodama¹⁷, J. Korth¹⁰, N. Kusakabe^{18,20}, A. Laza-Ramos¹,

R. Luque¹¹, J. Livingston^{18,20,19}, A. Madrigal-Aguado¹, M. Mori¹⁹, J. Orell-Miquel^{1,2}, M. Puig-Subirà¹,

M. Stangret^{1,2}, Y. Terada^{24,25}, N. Watanabe²³, Y. Zou²³, A. Baliga Savel⁹, A.A. Belinski¹², K. Collins⁷,

C.D. Dressing⁸, S. Giacalone⁸, H. Gill⁸, M.V. Goliguzova¹², M. Ikoma²¹, J.M. Jenkins²⁶, M. Tamura^{18,19,20}

 K. Luque⁻⁺, J. LYIngston⁻⁻⁻, A. Madriga¹-Aguado², M. Mor¹⁺, J. Otell-Muque¹⁻⁺, M. Fulg-Subira², M. Stange¹⁻², Y. Collins², C. Collins², C. Dressing⁸, S. Giacalone⁸, H. Gill⁸, M. V. Goliguzova¹², M. Ikoma²¹, J.M. Jenkins²⁶, M. Tamura^{18,19,20}, J.D. Twicken²², G.R. Ricker^{15,16}, R.P. Schwarz¹⁴, S. Seager^{15,1,0,7,28}, A. Shporer¹⁵, R. Vanderspek^{15,16}, and J. Winn²⁹ (Affiliations can be found difer the references)
 Received September 15, 1996; accepted March 16, 1997
 ABSTRACT Altris. We report the discovery and validation of two TESS exoplanets orbiing faint M dwarfs: TOI-4479b and TOI-2081b. Methods. We have jointy analyzed space (TESS mission) and ground based (MuSCAT2, MuSCAT3 and SINISTRO instruments) lightcurves using our multi-color photometry transit analysis pipeline. This allowed us to compute contamination limits for both candidates and validate them as planetarized companions.
 Results. We found TOI-4479b to be a sub-Neptune-sized planet (*R_y* = 2.82^{+0.00}/_{-0.0001} days, lies within the Neptune desert and is in fact the largest nearly ultra-shot predop lanet around an M dwarf hor now to date. *Conclusions.* These results make TOI-4479b, rare among the currently known exoplanet population around M dwarf stars, and an especially interesting target for spectroscopic follow-up and future studies of planet formation and evolution.
 Key words. Neptune desert – Sub-Neptunes – Super-Earths – Stars: individual: TOI-4479b – Stars: individual: TOI-2081b – Planet and satellites: general – Methods: transits
 1. Introduction Since the beginning of its observations in 2018, the *Transiting planetary* transit. Although many of these objects of interest may be conjtrued to validate planet candidates (Drake 2003); Tigley 2004; Parviainen et al. 2019; Parviainen et al. 2020; P vations, which play a supporting role by being able to confirm whether the candidate is a planet or not.

Moreover, although the most reliable method to confirm a planet candidate is the mass determination through radial velocity (RV) measurements, this procedure is very difficult for those candidates orbiting a faint, active, or fast rotating star. Hence, to determine the nature of these candidates it is necessary to use other methods to validate them as planets.

super-Earth-sized TOI-2081b and the sub-Neptune-sized TOI-4479b . We find TOI-4479b to be a rare target which lays on the Neptune desert.

Our analysis is performed over space-based TESS photometry, ground-based datasets of multicolor photometry in g, r, i and z_s bands obtained through MuSCAT2 and MuSCAT3 multicolor imagers and complementary ground-based singlepassband photometry from SINISTRO camera. We also obtained low-resolution optical spectra for the stellar characterization. In addition, high angular resolution observations are used to visually discard a binary stellar companion.

^{*} emma.esparza.borges@iac.es

¹ From the NASA Exoplanet Archive

In Section 2 and Section 3 we describe the observations used in our study. In Section 5 we explain the methodology followed for the lightcurve analysis and the validation procedure. In Section 6, we present and discuss our results, which confirm the planetary nature of TOI-2081b and TOI-4479b. Finally, we conclude our study in Section 7.

2. TESS photometry

TOI-4479 (TIC 126606859) was observed by TESS (Ricker et al. 2015) with two-minute cadence during Sector 41 during 29 days (from UTC 2021 July 23 to UTC 2021 August 20) during Cycle 4, obtaining 22 full transits in total. Full frame image (FFI) observations are available also during Sector 15, but they have not been used here. In this case, a transit signal with a 1.159 days orbital period and S/N = 9.5 was identified in the TESS Science Processing Operations Center (SPOC, Jenkins et al. 2016) transiting planet search (Jenkins 2002; Jenkins et al. 2010, 2020) of the two-minute data from Sector 41. The threshold crossing event was promoted to TESS Object of Interest (TOI) planet candidate status and designated TOI 4479.01 (Guerrero et al. 2021) based on a SPOC data validation report (Twicken et al. 2018; Li et al. 2019) showing clean transiting planet model fit and diagnostic test results.

TOI-2081 (TIC 321669174) was observed by TESS with two-minute cadence during Sectors 14, 17, 20, 21, 24, 25, 26, 40, 41 and 47 (a total duration of 196 days during Cycle 2 and 59 days during Cycle 4), obtaining 22 full transits in total. A transit signal with a 10.504 days orbital period and S/N = 9.0 was identified in the TESS SPOC of the combined two-minute data from Sectors 14, 17, 20, and 21. The threshold crossing event was promoted to TOI planet candidate status and designated TOI 2081.01.

The TESS images around the position of TOI-4479 and TOI-2081 in Sector 41 are shown in Figure 1. The TESS images in the rest of sectors where TOI-2081 was observed are shown in Figure A.1.

3. Ground-based Follow-up Observations

3.1. MuSCAT2 photometry

We observed a full transit of TOI-4479b on UTC 2021 October 17 and a full transit of TOI-2081b on UTC 2020 July 22 with the MuSCAT2 instrument (Narita et al. 2019), mounted in Telescopio Carlos Sánchez (TCS) at the Teide Observatory, Spain. MuSCAT2 is a multicolor imager capable of performing simultaneous photometry in the g, r, i and z_s photometric bands using 4 independent CCDs. The exposure times used for TOI-4479 and TOI-2081 observations were set independently for each CCD (g, r, i, z_s): (15, 30, 25, 20) and (10, 25, 25, 15) seconds, respectively. As the objects are red, the exposure times are shorter in redder filters to avoid saturation. The g filter is an exception: since the flux there is small, we set a short integration time and use this channel images to auto-guide, for which we want an exposure time typically < 15s.

A dedicated MuSCAT2 pipeline, described by Parviainen et al. (2020), was used to perform the data reduction and to extract the photometry. The pipeline performs aperture photometry for a set of comparison stars and aperture sizes (see Figure 2). The final relative light curves are obtained through global optimization of a model, which aims to find the optimal comparison stars and aperture sizes while the transit and baseline variations

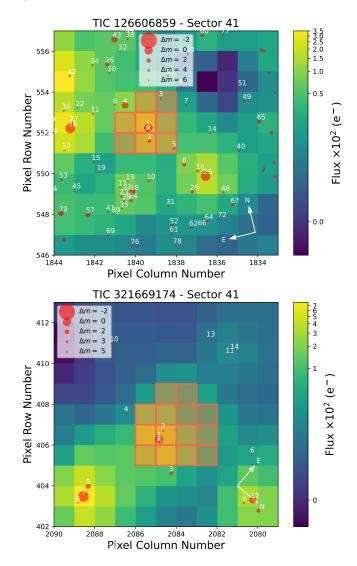


Fig. 1. TESS target pixel file images of TOI-4479 (top) and TOI-2081 (bottom) observed in Sector 41. The red circles show the sources in the field identified by the *Gaia DR2* catalogue (Gaia Collaboration et al. 2018) with scaled magnitudes. The position of the targets are indicated by white crosses and the mosaic of orange squares show the mask used by the pipeline to extract photometry. These plots were made using tpfplotter (Aller et al. 2020).

are simultaneously modeled using a linear combination of co-variates.

3.2. MuSCAT3 photometry

A full transit of TOI-4479b was observed simultaneously in Sloan *g*, *r*, *i*, and Pan-STARRS *z*-short bands on UTC 2021 October 21 using the Las Cumbres Observatory Global Telescope (LCOGT; Brown et al. 2013) 2 m Faulkes Telescope North at Haleakala Observatory on Maui, Hawai'i. The telescope is equipped with the MuSCAT3 multi-band imager (Narita et al. 2020). We used the TESS Transit Finder to schedule our transit observations. The images were calibrated using the standard LCOGT BANZAI pipeline, and the differential photometric data were extracted in each band using AstroImageJ (Collins et al. 2017) with circular apertures having radius 2".7. The apertures exclude virtually all of the flux from the nearest Gaia EDR3 (Gaia Collaboration et al. 2021) neighbor (TIC 1951208113) 8".7

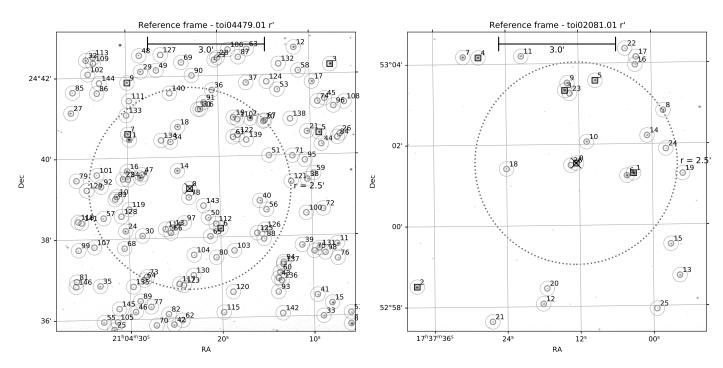


Fig. 2. MuSCAT2 field in the *r* band during the TOI-4479 (left) and TOI-2081 (right) observations. The cross indicates the position of the target, and the dotted circle marks the 2.5'-radius region centered around it.

east of the target. The transit was detected on-target in all four filter bands.

3.3. LCOGT 1 m photometry

We observed a full transit of TOI-4479b from the Las Cumbres Observatory Global Telescope LCOGT 1.0 m network on UTC 2021 October 11 in Sloan *i'* band. We used the TESS Transit Finder (Jensen 2013) to schedule our transit observations. The 1 m telescopes are equipped with 4096 \times 4096 SINISTRO cameras having an image scale of 0'.'389 per pixel, resulting in a 26' \times 26' field of view. The images were calibrated by the standard LCOGT BANZAI pipeline (McCully et al. 2018). The differential photometric data were extracted using AstroImageJ (Collins et al. 2017) with circular photometric apertures having radius 4''.7. The target star aperture excludes most of the flux of the nearest Gaia EDR3 and TESS Input Catalog neighbor (TIC 1951208113) 8''.7 east of the target. The transit was detected ontarget.

3.4. High resolution imaging of TOI-2081

We observed TOI-2081 on UTC 2021 March 29 using the ShARCS camera on the Shane 3-meter telescope at Lick Observatory (Kupke et al. 2012; Gavel et al. 2014; McGurk et al. 2014). Observations were taken with the Shane adaptive optics system in natural guide star mode in order to search for nearby, unresolved stellar companions. We collected one sequence of observations using a Ks filter ($\lambda_0 = 2.150 \ \mu m$, $\Delta \lambda = 0.320 \ \mu m$) and reduced the data using the publicly available SImMER pipeline (Savel et al. 2020).² Our reduced images and corresponding contrast curves are shown in the top panel of Figure 3. We find no nearby stellar companions within our detection limits.

We also observed TOI-2081 on UTC 2021 March 03 with the Speckle Polarimeter (SPP, Safonov et al. 2017) on the 2.5 m telescope at the Caucasian Observatory of Sternberg Astronomical Institute (SAI) of Lomonosov Moscow State University. SPP uses Electron Multiplying CCD Andor iXon 897 as a detector. The atmospheric dispersion compensator allowed observation of this relatively faint target through the wide-band I_c filter. The power spectrum was estimated from 4000 frames with 30 ms exposure. The detector has a pixel scale of 20.6 mas pixel⁻¹, and the angular resolution was 89 mas. We did not detect any stellar companions brighter than $\Delta I_c = 2.4$ and 3.1 at $\rho = 0.225$ and 1.200, respectively, where ρ is the separation between the source and the potential companion.

Nearby faint companions of the host star may remain undetected through seeing-limited photometry, but could contribute to a contamination of the flux of the target and lead to wrong estimations of the planetary radius. However, the Shane-AO and SAI-Speckle (Figure 3) observations allow us to rule out this scenario for TOI-2081 in K_s and I bands. We do not detect any nearby visual companion and TOI-2081 seems an isolated star in the data.

3.5. ALFOSC spectroscopy

TOI-2081 and TOI-4479 were spectroscopically observed with the Alhambra Faint Object Spectrograph and Camera (AL-FOSC), mounted on the Cassegrain focus of the 2.5-m Nordic Optical Telescope (NOT) on the Observatorio del Roque de los Muchachos (La Palma, Spain), on 2022 April 8 and 10 UT, respectively. ALFOSC is equipped with a monolithic 2048 × 2048 E2V detector that has a pixel size of 0''.2138 on the sky. On both nights, we used a long-slit with a slit-width of 1''.0 and the grating number 5. This instrumental configuration yields low-resolution spectra covering the optical wavelength interval from 500 through 1050 nm with a nominal dispersion of 3.38 Å pixel⁻¹ (or resolving power R = 610 at 725 nm). Fringing is,

² https://github.com/arjunsavel/SImMER

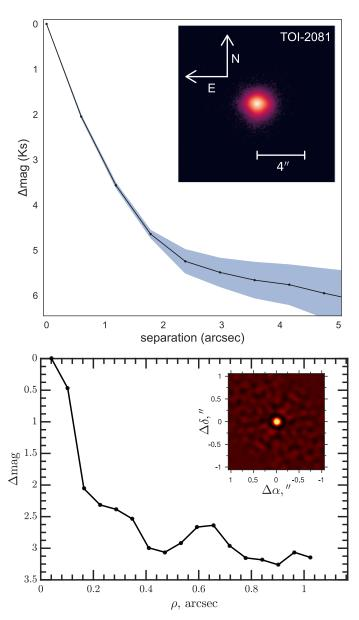


Fig. 3. Top: Adaptive optics images of TIC 321669174 taken with the ShARCS camera on the Shane 3-meter telescope at Lick Observatory. For each image, we also present a contrast curve generated by calculating the median values (solid lines) and root-mean-square errors (blue, shaded regions) in annuli centered on each target, where the bin width of each annulus is equal to the full width at half max of the point spread function. The observation rule out the presence of a possible nearby contaminant companion. Bottom: High angular resolution speckle imaging of TOI-2081 in I filter using SAI-2.5m telescope. The observation rules out the presence of a possible nearby contaminant companion. The structure in the lower contrast curve is due to the first derivative discontinuity in the frequency mask that is used to compute the autocorrelation. This discontinuity generates rings at characteristic distances from the center, which have a minor effect in the detection limit.

however, strong ($\geq 4\%$) redwards of ≈ 900 nm; therefore, we discard all data at longer wavelengths. Two exposures of 900 s each were acquired for TOI-2081 and TOI-4479 at an air mass of 1.10 and 1.58, respectively. Together with the main targets, we also observed the spectroscopic standard star BD+26 2606 at different air masses for a proper correction of the instrumental response and telluric absorption. Three exposures of 15 s each

 Table 1. TOI-4479 and TOI-2081 identifiers, coordinates, magnitudes and stellar parameters.

TOI-4479	TOI-2081		
126606859	321669174		
J21042315+2439153	J17371272+5301326		
J210423.23+243913.8	J173712.60+530132.2		
Equatorial coordinates			
21 ^h 04 ^m 23 ^s 27	17 ^h 37 ^m 12 ^s 54		
24° 39′ 13″23	53° 01′ 32″04		
12.9374 ± 0.0075	11.642 ± 0.007		
15.2 ± 0.2	13.369 ± 0.035		
14.1309 ± 0.0005	12.6594 ± 0.0003		
11.44 ± 0.02	10.36 ± 0.02		
10.85 ± 0.02	9.75 ± 0.03		
10.65 ± 0.02	9.52 ± 0.02		
Stellar parameters ¹			
$M3.0 \pm 0.5$	$M1.0 \pm 0.5$		
0.452 ± 0.090	0.540 ± 0.080		
0.451 ± 0.085	0.534 ± 0.080		
0.02487 ± 0.00015	0.04587 ± 0.00023		
≥4.5	≥ 4.5		
3400 ± 100	3800 ± 100		
≥ 0.0	≥ -0.5		
12.41 ± 0.02	16.05 ± 0.01		
80.6 ± 0.1	62.31 ± 0.05		
	$\begin{array}{c} 126606859\\ J21042315+2439153\\ J210423.23+243913.8\\ \hline \\ \hline \\ \hline \\ \hline \\ 21^h 04^m 23 &? 7\\ 24^\circ 39' 13'' &23\\ \hline \\ \hline \\ 12.9374 \pm 0.0075\\ 15.2 \pm 0.2\\ 14.1309 \pm 0.0005\\ 11.44 \pm 0.02\\ 10.85 \pm 0.02\\ 10.65 \pm 0.02\\ \hline \\ \hline \\ \hline \\ \hline \\ M3.0 \pm 0.5\\ 0.452 \pm 0.090\\ 0.451 \pm 0.085\\ 0.02487 \pm 0.00015\\ \geq 4.5\\ 3400 \pm 100\\ \geq 0.0\\ 12.41 \pm 0.02\\ \hline \end{array}$		

Notes. ¹ Derived from ALFOSC spectroscopy and alanysis of the stellar SED. ² Gaia EDR3

were acquired on each night for the stardard star. BD+26 2606 is an early-type star with known fluxes published in Oke (1990). All observations were acquired at parallactic angle to minimize light losses on the slit. We windowed the ALFOSC detector along the spatial axis (perpendicular to the dispersion axis) to a size of 500 pixels.

The ALFOSC spectra of the targets and the standard star were reduced and optimally extracted following standard steps within the IRAF environment (Tody 1993). First, we removed the detector bias at the same time we subtract "the sky" contribution using the region on both sides of the spectral trace of the stars. The spectra were calibrated in wavelength with a precision of about 1.5 Å using observations of He+Ne lamps acquired immediately after observing the main targets. The ALFOSC spectra of TOI-2081 and TOI-4479 were corrected for instrumental response using the observations of the standard star. The final step was to mask out the hydrogen lines intrinsic to the standard star and to normalize its spectra to the continuum for division with the target's spectrum (in this way, we removed the Earth's telluric lines from the spectrum). The telluric-free spectra of TOI-2081 and TOI-4479 are shown in Figure 4.

4. Stellar parameters

In Figure 4, the ALFOSC spectra are compared to spectral standard stars from the library of empirical stellar spectra of Kesseli et al. (2017). Our data are characterized by the presence of TiO absorption over the optical wavelengths, which is a signpost of M-spectral classification. Using templates of solar metallicity,

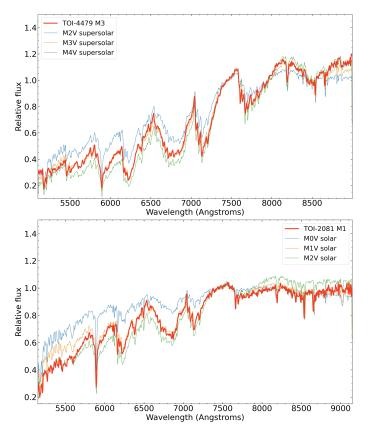


Fig. 4. ALFOSC spectra (red) of TOI-4479 (top panel) and TOI-2081 (bottom panel) are shown in comparison with solar metallicity templates of known spectral type from the library of Kesseli et al. (2017).

we derived the following spectral types: M1.0 \pm 0.5 (TOI-2081) and M3.0 \pm 0.5 (TOI-4479). The ALFOSC spectra are well reproduced by the templates with no significant deviations. H α is not in emission in any of the two dwarfs. Kesseli et al. (2017) template spectra are binned by metallicity from -2.0 dex through +1.0 dex, and are separated into main-sequence (dwarf) stars and giant stars. We also compared the ALFOSC data to the sets of different metallicities and gravities finding that TOI-2081 and TOI-4479 are better described by high-gravity surfaces and atmospheric metallicity [Fe/H] \geq -0.5 and \geq 0.0 dex, respectively, thus supporting the solar-to-metal-rich nature of both stars. At low resolution, we cannot better constrain the metallicity or surface gravity of the targets.

To derive the stellar mass and radius, we first built the stars' spectral energy distribution (SED) by combining the ALFOSC data and all available broad-band photometry from *Gaia* DR3 (Gaia Collaboration et al. 2021), the *JHK* magnitudes from 2MASS (Skrutskie et al. 2006), and the W1 - W4 magnitudes from *WISE* (Wright et al. 2010). All these data were converted into the absolute fluxes by using the *Gaia* trigonometric distances. The extension of the SEDs towards bluer and redder wavelengths was done with the BT-Settl model (Allard et al. 2012) that best reproduces the observations. The integration of the SEDs yields the bolometric luminosities provided in Table 1. We then employed the bolometric luminosities and the mass-radius–luminosity relations of Cifuentes et al. (2020) to derive TOI-2081 and TOI-4479 stellar parameters, which are listed in Table 1 and will be used in our analysis of the planetary systems.

5. Lightcurve analysis

5.1. Multicolor transit analysis

The TESS³ and ground-based lightcurves were analyzed individually and jointly following the procedure described in Parviainen et al. (2019); Parviainen et al. (2020); Parviainen et al. (2021), which performs an exoplanet-orientated Bayesian parameters estimation (Parviainen 2018). The multicolor analysis procedure can be summarized in the following steps:

- 1. A flux model is generated to fit the light curves, accounting for both the transit signal and the systematic effects present in the time series.
- 2. A noise model is defined to account for the stochastic variability in the data.
- 3. The likelihood is obtained combining the flux model, the noise model and the observations.
- 4. Finally, a Markov Chain Monte Carlo (MCMC) sampling is performed to obtain the joint parameter posterior distribution based on the priors defined from the model parameters.

The pipeline used to perform the multicolor analysis makes use of PHOENIX (Husser et al. 2013) for physics-based contamination modeling, LDTk (Parviainen & Aigrain 2015) for limbdarkening estimations, PyTRANSIT (Parviainen 2015), which provides flux and noise models, and emcee (Foreman-Mackey et al. 2013) to perform the MCMC sampling.

We applied the multicolor analysis to the complete set of photometric data of both targets. The TOI-4479 dataset is composed of 31 transits (22 TESS transits, one MuSCAT2 transit observed simultaneously in g_p , r_p , i_p , z_s bands, one MuSCAT3 transit observed simultaneously in g_p , r_p , i_p , z_s bands and one SIN-ISTRO transit in i_p band). The TOI-2081 dataset is composed of 26 transits in total (22 TESS transits and one MuSCAT2 transit observed simultaneously in g, r, i, z_s bands).

In our calculations we adopted the values for the stellar parameters shown in Table 1 taken from the TESS Input Catalog TICv8 (Stassun et al. 2019).

5.2. Contamination analysis

The possible multiplicity of the system and the subsequent presence of an unresolved companion entails a flux contamination of the host star that may affect the observed transit depth and lead to erroneous parameters of the planetary system (Daemgen et al. 2009). Single-passband photometry is not able to constrain such contamination because of the degeneracy with orbital geometry, limb darkening and planet-to-star radius ratio. Nevertheless, as described in Parviainen et al. (2019), some effects of the flux contamination are color-dependent (Rosenblatt 1971; Drake 2003; Tingley 2004), making multicolor photometry a valuable tool to constrain the degree of contamination and estimate the true planet-to-star radius ratio. On the one hand, color differences between the host star and the companion may lead to significant variations in the transit depth in different passbands. On the other hand, the transiting object produces a color-dependent signal, leaving a distinctive signature that relies either on the radius of the transiting object and the nature of the transiting object. Both effects allow to discriminate whether a transiting planet candidate is actually a planet or, conversely, a mimicked signal by flux contamination.

³ The TESS SPOC Presearch Data Conditioning Simple Aperture Photometry (PDCDAP; Stumpe et al. 2012, 2014; Smith et al. 2012) lightcurves.

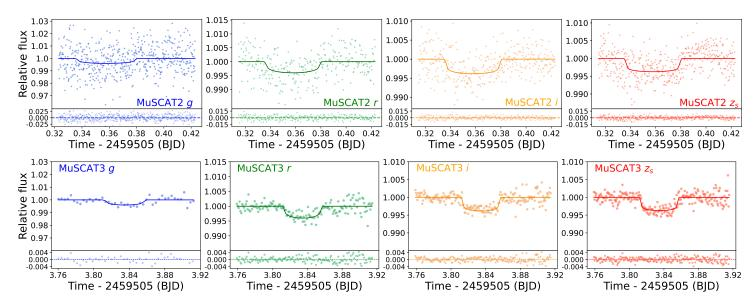


Fig. 5. MuSCAT2 (top) and MUSCAT3 (bottom) detrended lightcurves of TOI-4479b in g, r, i and z_s passbands. The dots show the MuSCAT2 and MUSCAT3 relative flux and the lines show the best lightcurve model from the MuSCAT2 pipeline for each band.

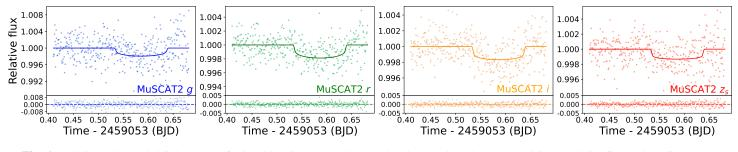


Fig. 6. MuSCAT2 detrended lightcurves of TOI-2081b in g, r, i and z_s passbands. The dots show the MuSCAT2 relative flux and the lines show the best lightcurve model.

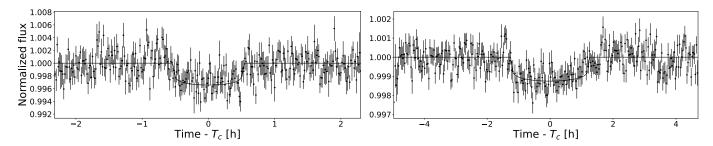


Fig. 7. TESS PDCSAP folded relative flux from the combination of all the transits and best lightcurve model of TOI-4479b (left) and TOI-2081b (right).

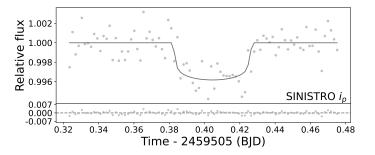


Fig. 8. SINISTRO detrended lightcurve of TOI-4479b in the i_p passband. The dots show the SINISTRO relative flux and the line shows the best lightcurve model.

Article number, page 6 of 14

Our multicolor transit analysis pipeline accounts for the effects of flux contamination and estimates, among the system parameters, the posterior distributions of the apparent radius ratio, the true radius ratio (free of the contribution of the contaminant) and the effective temperature of the possible contaminant companion. By analyzing these three parameters, we are able to evaluate the flux contamination and to validate the nature of the companion.

6. Results and discussion

In this section, we validated the planetary nature and discuss the properties of TOI-2081b and TOI-4479b. We evaluate the possible flux contamination in both systems by studying the posterior distributions of the true and apparent planet-to-star radius ratio (k_{true}, k_{app}) and the difference in effective temperature between the possible contaminant and the host star (ΔT_{eff}) parameters.

Table 2. Planetary parameters of TOI-2081b and TOI-4479b derived through the multicolor validation pipeline.

	TOI-4479b	TOI-2081b
$R_p [\mathrm{R}_\oplus]$	$2.82^{+0.65}_{-0.63}$	$2.04^{+0.50}_{-0.54}$
k_{app}	$0.0572^{+0.0024}_{-0.0017}$	$0.0350\substack{+0.0032\\-0.0041}$
k _{true}	$0.062^{+0.011}_{-0.004}$	$0.0396^{+0.0039}_{-0.0024}$
$P_{\rm orb}$ [days]	$1.15890^{+0.00001}_{-0.00002}$	$10.50534^{+0.00007}_{-0.00008}$
a/R_*	$7.8^{+0.7}_{-1.4}$	$30.3^{+1.9}_{-4.8}$
<i>a</i> [AU]	$0.0164^{+0.0015}_{-0.0029}$	$0.0752^{+0.0047}_{-0.0119}$
b	$0.43_{-0.30}^{+0.24}$	$0.35^{+0.27}_{-0.24}$
<i>i</i> [deg]	86.36 ^{+2.49} -2.72	$89.34_{-0.73}^{+0.46}$
$T_{\rm c}$ [BJD]	$2459420.7578^{+0.0013}_{-0.0011}$	$2458685.8996^{+0.0029}_{-0.0028}$
$T_{\rm eq}$ [K]	861^{+64}_{-103}	488^{+28}_{-52}
$M_p \; [M_\oplus]^1$	$8.3^{+8.0}_{-4.1}$	$5.0^{+4.8}_{-2.4}$
$F\left[F_\oplus\right]$	$92.5^{+17.5}_{-33.3}$	$8.1^{+1.1}_{-2.6}$
$K [m/s]^{2,3}$	7.12	1.72

Notes. ¹Predicted masses using Forecaster (Chen & Kipping 2017) empirical mass-radius relation. ²Taken from the TESS Input Catalog (TICv8, Stassun et al. 2019) ³Predicted RV semiamplitude.

6.1. TOI-4479

We show the phase-folded combined MuSCAT2, TESS and SINISTRO photometric datasets of TOI-4479b with the best lightcurve models in Figure 5, Figure 7 and Figure 8, respectively. Also, we show in Table 2 the derived stellar and planetary parameters from our multicolor validation pipeline. The cornerplot showing the parameter posterior distributions can be found in Figure A.2.

To evaluate the possible flux contamination, in Figure 9 we show the posterior distribution of the true radius-ratio (k_{true}) as a function of the difference in effective temperature between the contaminant and the host star (ΔT_{eff}), the apparent radius-ratio (k_{app}), the impact parameter and the stellar density. We also show

a comparison among the posterior distributions of the apparent and true radius ratio as well as the effective temperatures of the host star and contaminant for TOI-4479 system in Figure 10.

For TOI-4479, we found k_{true} to be close in value to k_{app} (Figure 9), implying a very low degree of flux contamination from a possible companion. Thus, considering the contamination negligible, we derived the size of the companion from the k_{app} , leading to a $2.82^{+0.63}_{-0.63} R_{\oplus}$ sized object. Moreover, the posterior distribution of ΔT_{eff} is centered around 0, meaning that the effective temperature of the possible contaminant would be the same as that of the host star, and the posterior distribution of the impact parameter implies a non-grazing transit. Thus, we can validate TOI-4479b as a sub-Neptune sized planet orbiting around an M dwarf with a period of $1.15890^{+0.00001}_{-0.00002}$ days.

In Figure 11 we compare TOI-4479b with the sample of confirmed planets around M dwarfs known to date in the Period-Radius plane. We also compare TOI-4479b with the entire population of confirmed planets with a radius uncertainty below 10%, showing that TOI-4479b lays in an underpopulated region of the Period-Radius plane known as the Neptune desert. This deserted region contrasts with the highly populated regions of hot-Jupiters $(R_p > 10 R_{\oplus})$ and ultra-short period (USP) rocky planets $(R_p < 2R_{\oplus})$ located above and below the Neptune desert, respectively. We have plotted with dashed-dotted lines in Figure 11 the lower and upper boundaries among these regions as derived by Mazeh et al. (2016). The dearth of short-period Neptune-sized planets has been widely studied in the literature and several formation mechanisms (e.g., photo-evaporation, high-eccentricity migration, in-situ formation) have been considered to explain the causes of the Neptune desert region (Sanchis-Ojeda et al. 2014; Mazeh et al. 2016; Lundkvist et al. 2016; Lopez 2017; Owen & Wu 2017; Owen & Lai 2018).

Although TOI-4479b has a slightly longer period that the common definition of USP planets ($P_{orb} < 1$ day), given their shared properties we associate it here to this population. TOI-4479b joins a small group of known USP intermediate-sized planets inhabiting the Neptune desert, e.g. LTT 9779b (Jenkins et al. 2020), LP 714-47 b (Dreizler et al. 2020), HATS-37Ab (Jordán et al. 2020), HATS-38b (Jordán et al. 2020), TOI-824 b (Burt et al. 2020), TOI-849b (Armstrong et al. 2020), TOI-132 b (Díaz et al. 2020), TOI-674b (Murgas et al. 2021). The existence of such uncommon planets has been interpreted as a consequence of the photo-evaporation produced in short time-scales by the strong stellar irradiation experienced by some low-mass planets, which are unable to retain the H/He envelope (Jenkins et al. 2020). However, TOI-4479b is among the biggest USP planets in the desert, meaning that it is still retaining an appreciable fraction of its volatile envelope in an early stage of the stripping process. We find TOI-4479b to be the biggest USP planet orbiting around an M dwarf known to date. We used Forecaster⁴ (Chen & Kipping 2017) to predict the plausible mass of TOI-4479b , which is $M_p = 8.3^{+8.0}_{-4.1} M_{\oplus}$. Note that the error bars on the mass are dominated by the intrinsic spread of the mass-radius distribution for Neptunian planets relative to the simple power law relation. We evaluated the prospects to spectroscopically investigate the atmosphere of TOI-4479b by computing the transmission spectroscopy metric (TSM), as defined by Kempton et al. (2018). The TSM is inversely proportional to the planetary mass, and using the forecasted mass range, the TSM ranges between 26 and 198 with a peak at TSM \sim 75. According to Kempton et al. (2018), Neptune-sized planet with TSM \gtrsim 90 are the highest-priority candidates for transmission

⁴ https://github.com/chenjj2/forecaster

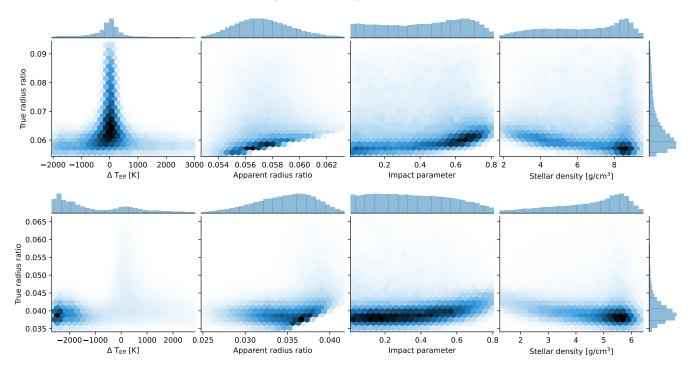


Fig. 9. Top four panels: From left to right, TOI-4479 posterior distributions of k_{true} versus ΔT_{eff} , k_{app} , the impact parameter and the stellar density from the joint multicolor lightcurve analysis. Bottom four panels: Same for TOI-2081.

spectroscopy with the JWST, where the ranking is based on the predicted S/N of atmospheric detections. However, individual planets with TSM < 90 can still be extremely suitable candidates for transmission spectroscopy with the JWST, based on scientific merit. This applies to TOI-4479b due to the fact that it orbits around an M star and its located in the Neptune desert.

6.2. TOI-2081

We show the phase-folded combined MuSCAT2 and TESS photometric datasets of TOI-2081b together with the best lightcurve models in Figure 6 and Figure 7, respectively. Also, we show in Table 2 the derived stellar and planetary parameters from our multicolor validation pipeline. The corner-plot showing the parameter posterior distributions can be found in Figure A.3.

To evaluate the possible flux contamination, in Figure 9 we show the posterior distribution k_{true} as a function of the difference in ΔT_{eff} , k_{app} , the impact parameter and the stellar density. The comparison among the posterior distributions of the apparent and true radius ratio as well as the effective temperatures of the host star and contaminant for TOI-2081 system is shown in Figure 10.

For TOI-2081, we found k_{true} to be close in value to k_{app} (Figure 9), implying a very low degree of flux contamination from the companion. Considering the contamination negligible, we derived the size of the companion from the k_{app} , leading to a $2.04^{+0.49}_{-0.54}$ R_{\oplus} sized object. Thus, we can validate TOI-2081b as a super-Earth sized planet orbiting around an M dwarf with a period of $10.50534^{+0.00007}_{-0.0008}$ days.

TOI-2081b is also included in the radius-period diagram in Figure 11. We find TOI-2081b to be a temperate super-Earth, in a well-populated parameter space region both around M dwarfs and earlier stellar type hosts.

TOI-2081b ($a \sim 0.07$ AU) is orbiting within the inner edge of the habitable zone of its star (we get a conservative habitable zone of $[0.16 \pm 0.02, 0.34 \pm 0.04]$ AU.), and in a tidally locked regime. Assuming, a zero Albedo and a cloud free atmosphere without greenhouse gases, the temperature of the day side is estimated around $T_{\text{day}} \approx 680K$. Using Forecaster, we estimated a mass of $M_p = 5.0^{+4.8}_{-2.4} M_{\oplus}$. The corresponding TSM ranges between 14 and 89 with peak at TSM ~ 35.

7. Conclusions

By using multi-color photometric observations with MuSCAT2, MuSCAT3 and LCOGT 1m we determined that the degree of contamination by a possible nearby contaminant is negligible in both the TOI-4479b and the TOI-2081b systems, and validated their planetary nature. TOI-4479b is a sub-Neptune sized planet ($R_p = 2.82^{+0.65}_{-0.63} R_{\oplus}$) and TOI-2081b is a super-Earth sized planet ($R_p = 2.04^{+0.49}_{-0.54} R_{\oplus}$). Both planets orbit around M dwarf host stars with orbital periods of 10.50534 ± 0.00007 days and 1.15890^{+0.00002}_{-0.0001} days, respectively.

We also found that the TOI-4479b lays in the Neptune desert and joins a small sample of (~ 8) short-period intermediate-sized planets, with TOI-4479b being the biggest USP planet orbiting around an M dwarf known to date. Thus, this planet is an interesting target for future radial velocity observations (which will require very large telescope apertures) and atmospheric studies, as its full characterization may provide significant observational constraints for planet formation and evolution theories.

Acknowledgements. We thank the anonymous referee for insightful suggestions, which added the clarity of this paper. Funding for the TESS mission is provided by NASA's Science Mission Directorate. We acknowledge the use of public TESS data from pipelines at the TESS Science Office and at the TESS Science Processing Operations Center. Resources supporting this work were provided by the NASA High-End Computing (HEC) Program through the NASA Advanced

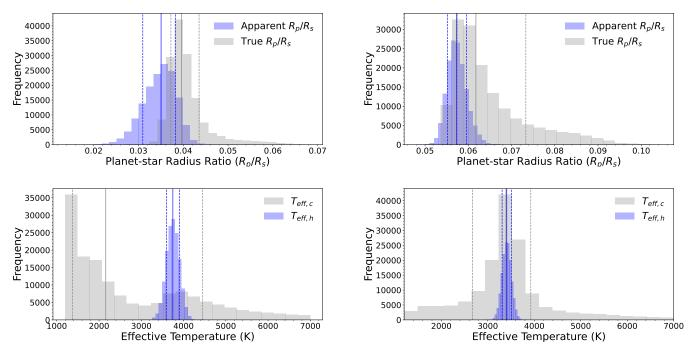


Fig. 10. Upper panels: Posterior distributions of the true radius-ratio (k_{true}) and the apparent radius-ratio (k_{app}) for TOI-2081 system (left) and TOI-4479 system (right). Lower panels: Posterior distributions of the effective temperature of the host star ($T_{eff, h}$) and the effective temperature of the contaminant ($T_{eff, c}$) for TOI-2081 system (left) and TOI-4479 system (right). The solid lines show the median of each distribution and the dashed lines show the lower and upper 1 σ .

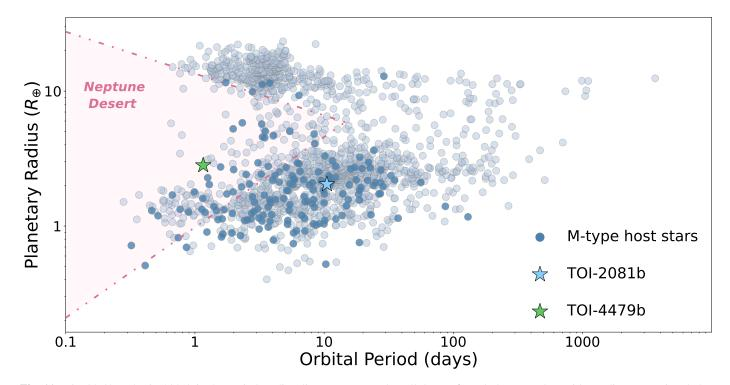


Fig. 11. TOI-4479b and TOI-2081b in the Period-Radius diagram compared to all the confirmed planets to date with a radius uncertainty below 10%. The dark blue dots show the planets around M-type stars and the dashed-dotted lines show the Neptune desert boundaries in the Period-Radius plane derived by Mazeh et al. (2016).

Supercomputing (NAS) Division at Ames Research Center for the production of the SPOC data products. We acknowledge the use of public TESS data from

pipelines at the TESS Science Office and at the TESS Science Processing Operations Center. This research has made use of the Exoplanet Follow-up Observation

Program website, which is operated by the California Institute of Technology, under contract with the National Aeronautics and Space Administration under the Exoplanet Exploration Program. This paper includes data collected by the TESS mission that are publicly available from the Mikulski Archive for Space Telescopes (MAST). This paper is based on observations made with the MuS-CAT2 instrument, developed by ABC, at Telescopio Carlos Sánchez operated on the island of Tenerife by the IAC in the Spanish Observatorio del Teide. This paper is based on observations made with the MuSCAT3 instrument, developed by the Astrobiology Center and under financial supports by JSPS KAKENHI (JP18H05439) and JST PRESTO (JPMJPR1775), at Faulkes Telescope North on Maui, HI, operated by the Las Cumbres Observatory. This work makes use of observations from the LCOGT network. Part of the LCOGT telescope time was granted by NOIRLab through the Mid-Scale Innovations Program (MSIP). MSIP is funded by NSF. Based on observations made with the Nordic Optical Telescope, owned in collaboration by the University of Turku and Aarhus University, and operated jointly by Aarhus University, the University of Turku and the University of Oslo, representing Denmark, Finland and Norway, the University of Iceland and Stockholm University at the Observatorio del Roque de los Muchachos, La Palma, Spain, of the Instituto de Astrofisica de Canarias. The data presented here were obtained in part with ALFOSC, which is provided by the Instituto de Astrofisica de Andalucia (IAA) under a joint agreement with the University of Copenhagen and NOT. This work made use of tpfplotter by J. Lillo-Box (publicly available in www.github.com/jlillo/tpfplotter), which also made use of the python packages astropy, lightkurve, matplotlib and numpy. E. E-B. acknowledges financial support from the European Union and the State Agency of Investigation of the Spanish Ministry of Science and Innovation (MICINN) under the grant PRE2020-093107 of the Pre-Doc Program for the Training of Doctors (FPI-SO) through FSE funds. G. M. has received funding from the European Union's Horizon 2020 research and innovation programme under the Marie Skłodowska-Curie grant agreement No. 895525. C.D. D. acknowledges support provided by the NASA Exoplanets Research Program (XRP) via grant 80NSSC20K0250. J.K. gratefully acknowledge the support of the Swedish National Space Agency (SNSA; DNR 2020-00104). R.L. acknowledges financial support from the Spanish Ministerio de Ciencia e Innovación, through project PID2019-109522GB-C52, and the Centre of Excellence "Severo Ochoa" award to the Instituto de Astrofísica de Andalucía (SEV-2017-0709). A.A.B. and M.V.G. acknowledge the support of Ministry of Science and Higher Education of the Russian Federation under the grant 075-15-2020-780(N13.1902.21.0039). M.T. is supported by JSPS KAKENHI grant Nos.18H05442, 15H02063, and 22000005. M.R.Z.O. acknowledges financial support from the Spanish Ministerio de Ciencia e Innovación through project PID2019-109522GB-C51. This work is partly supported by JSPS KAK-ENHI Grant Numbers 22000005, JP15H02063, JP17H04574, JP18H05439, P18H05442, JP20K14518, JP20K14521, JP21K13975, JP21K20376, Grant-in-Aid for JSPS Fellows Grant Number JP20J21872, JST CREST Grant Number JPMJCR1761, and the Astrobiology Center of National Institutes of Natural Sciences (NINS) (Grant Numbers AB022006, AB031010, AB031014).

References

- Allard, F., Homeier, D., & Freytag, B. 2012, Philosophical Transactions of the Royal Society of London Series A, 370, 2765
- Aller, A., Lillo-Box, J., Jones, D., Miranda, L. F., & Barceló Forteza, S. 2020, A&A, 635, A128
- Armstrong, D. J., Lopez, T. A., Adibekyan, V., et al. 2020, Nature, 583, 39 Brown T. M., Baliber, N., Bianco, F. B., et al. 2013, Publications of the A
- Brown, T. M., Baliber, N., Bianco, F. B., et al. 2013, Publications of the Astronomical Society of the Pacific, 125, 1031
- Burt, J. A., Nielsen, L. D., Quinn, S. N., et al. 2020, AJ, 160, 153
- Cameron, A. C. 2012, Nature, 492, 48
- Chen, J. & Kipping, D. 2017, ApJ, 834, 17
- Ciardi, D. R., Beichman, C. A., Horch, E. P., & Howell, S. B. 2015, ApJ, 805, 16
- Cifuentes, C., Caballero, J. A., Cortés-Contreras, M., et al. 2020, A&A, 642, A115
- Collins, K. A., Kielkopf, J. F., Stassun, K. G., & Hessman, F. V. 2017, AJ, 153, 77
- Daemgen, S., Hormuth, F., Brandner, W., et al. 2009, A&A, 498, 567
- Díaz, M. R., Jenkins, J. S., Gandolfi, D., et al. 2020, MNRAS, 493, 973
- Drake, A. J. 2003, ApJ, 589, 1020
- Dreizler, S., Crossfield, I. J. M., Kossakowski, D., et al. 2020, A&A, 644, A127Foreman-Mackey, D., Hogg, D. W., Lang, D., & Goodman, J. 2013, PASP, 125, 306
- Fukui, A., Kimura, T., Hirano, T., et al. 2022, PASJ, 74, L1
- Gaia Collaboration, Brown, A. G. A., Vallenari, A., et al. 2018, A&A, 616, A1
- Gaia Collaboration, Brown, A. G. A., Vallenari, A., et al. 2010, A&A, 610, A1 Gaia Collaboration, Brown, A. G. A., Vallenari, A., et al. 2021, A&A, 649, A1
- Gavel, D., Kupke, R., Dillon, D., et al. 2014, in Society of Photo-Optical Instrumentation Engineers (SPIE) Conference Series, Vol. 9148, Adaptive Optics
- Systems IV, ed. E. Marchetti, L. M. Close, & J.-P. Vran, 914805

Article number, page 10 of 14

- Guerrero, N. M., Seager, S., Huang, C. X., et al. 2021, ApJS, 254, 39
- Husser, T. O., Wende-von Berg, S., Dreizler, S., et al. 2013, A&A, 553, A6
- Jenkins, J. M. 2002, ApJ, 575, 493
- Jenkins, J. M., Chandrasekaran, H., McCauliff, S. D., et al. 2010, in Society of Photo-Optical Instrumentation Engineers (SPIE) Conference Series, Vol. 7740, Software and Cyberinfrastructure for Astronomy, ed. N. M. Radziwill & A. Bridger, 77400D
- Jenkins, J. M., Twicken, J. D., McCauliff, S., et al. 2016, in Society of Photo-Optical Instrumentation Engineers (SPIE) Conference Series, Vol. 9913, Software and Cyberinfrastructure for Astronomy IV, ed. G. Chiozzi & J. C. Guzman, 99133E
- Jenkins, J. S., Díaz, M. R., Kurtovic, N. T., et al. 2020, Nature Astronomy, 4, 1148
- Jensen, E. 2013, Tapir: A web interface for transit/eclipse observability, Astrophysics Source Code Library, record ascl:1306.007
- Jordán, A., Bakos, G. Á., Bayliss, D., et al. 2020, AJ, 160, 222
- Kempton, E. M. R., Bean, J. L., Louie, D. R., et al. 2018, PASP, 130, 114401
- Kesseli, A. Y., West, A. A., Veyette, M., et al. 2017, ApJS, 230, 16
- Kupke, R., Gavel, D., Roskosi, C., et al. 2012, in Society of Photo-Optical Instrumentation Engineers (SPIE) Conference Series, Vol. 8447, Adaptive Optics Systems III, ed. B. L. Ellerbroek, E. Marchetti, & J.-P. Véran, 84473G
- Li, J., Tenenbaum, P., Twicken, J. D., et al. 2019, PASP, 131, 024506
- Lopez, E. D. 2017, MNRAS, 472, 245
- Lundkvist, M. S., Kjeldsen, H., Albrecht, S., et al. 2016, Nature Communications, 7, 11201
- Mazeh, T., Holczer, T., & Faigler, S. 2016, A&A, 589, A75
- McCully, C., Volgenau, N. H., Harbeck, D.-R., et al. 2018, in Society of Photo-Optical Instrumentation Engineers (SPIE) Conference Series, Vol. 10707, Proc. SPIE, 107070K
- McGurk, R., Rockosi, C., Gavel, D., et al. 2014, in Society of Photo-Optical Instrumentation Engineers (SPIE) Conference Series, Vol. 9148, Adaptive Optics Systems IV, ed. E. Marchetti, L. M. Close, & J.-P. Vran, 91483A
- Murgas, F., Astudillo-Defru, N., Bonfils, X., et al. 2021, A&A, 653, A60
- Narita, N., Fukui, A., Kusakabe, N., et al. 2019, Journal of Astronomical Telescopes, Instruments, and Systems, 5, 015001
- Narita, N., Fukui, A., Yamamuro, T., et al. 2020, in Society of Photo-Optical Instrumentation Engineers (SPIE) Conference Series, Vol. 11447, Society of Photo-Optical Instrumentation Engineers (SPIE) Conference Series, 114475K
- Oke, J. B. 1990, AJ, 99, 1621
- Owen, J. E. & Lai, D. 2018, MNRAS, 479, 5012
- Owen, J. E. & Wu, Y. 2017, ApJ, 847, 29
- Parviainen, H. 2015, MNRAS, 450, 3233
- Parviainen, H. 2018, in Handbook of Exoplanets, ed. H. J. Deeg & J. A. Belmonte, 149
- Parviainen, H. & Aigrain, S. 2015, MNRAS, 453, 3821
- Parviainen, H., Palle, E., Zapatero-Osorio, M. R., et al. 2020, A&A, 633, A28
- Parviainen, H., Palle, E., Zapatero-Osorio, M. R., et al. 2021, A&A, 645, A16
- Parviainen, H., Tingley, B., Deeg, H. J., et al. 2019, A&A, 630, A89
- Ricker, G. R., Winn, J. N., Vanderspek, R., et al. 2015, Journal of Astronomical Telescopes, Instruments, and Systems, 1, 014003
- Rosenblatt, F. 1971, Icarus, 14, 71
- Safonov, B. S., Lysenko, P. A., & Dodin, A. V. 2017, Astronomy Letters, 43, 344
- Sanchis-Ojeda, R., Rappaport, S., Winn, J. N., et al. 2014, ApJ, 787, 47
- Savel, A. B., Dressing, C. D., Hirsch, L. A., et al. 2020, AJ, 160, 287
- Skrutskie, M. F., Cutri, R. M., Stiening, R., et al. 2006, AJ, 131, 1163
- Smith, J. C., Stumpe, M. C., Van Cleve, J. E., et al. 2012, PASP, 124, 1000
- Stassun, K. G., Oelkers, R. J., Paegert, M., et al. 2019, AJ, 158, 138
- Stumpe, M. C., Smith, J. C., Catanzarite, J. H., et al. 2014, PASP, 126, 100
- Stumpe, M. C., Smith, J. C., Van Cleve, J. E., et al. 2012, PASP, 124, 985
- Tingley, B. 2004, A&A, 425, 1125
- Tody, D. 1993, in Astronomical Society of the Pacific Conference Series, Vol. 52, Astronomical Data Analysis Software and Systems II, ed. R. J. Hanisch, R. J. V. Brissenden, & J. Barnes, 173
- Twicken, J. D., Catanzarite, J. H., Clarke, B. D., et al. 2018, PASP, 130, 064502
- Wright, E. L., Eisenhardt, P. R. M., Mainzer, A. K., et al. 2010, AJ, 140, 1868

- ¹ Instituto de Astrofísica de Canarias (IAC), E-38200 La Laguna, Tenerife, Spain
- ² Departamento de Astrofísica, Universidad de La Laguna (ULL), E-38206 La Laguna, Tenerife, Spain
- ³ Department for Physics and Astronomy, University of Heidelberg, Germany
- ⁴ Landesternwarte Königstuhl (LSW), Zentrum für Astronomie der Universität Heidelberg, Königstuhl 12, D-69117 Heidelberg, Germany
- ⁵ Centro de Astrobiologia (CSIC-INTA), Carretera de Ajalvir km 4, 28850 Torrejon de Ardoz, Madrid, Spain
- ⁶ Leiden Observatory, Leiden University, Postbus 9513, 2300 RA, Leiden, The Netherlands
- ⁷ Center for Astrophysics | Harvard & Smithsonian, 60 Garden Street, Cambridge, MA 02138, USA
- ⁸ Department of Astronomy, University of California Berkeley, Berkeley, CA 94720, USA
- ⁹ Department of Astronomy, University of Maryland, College Park, College Park, MD 20742 USA
- ¹⁰ Department of Space, Earth and Environment, Astronomy and Plasma Physics, Chalmers University of Technology, 412 96 Gothenburg, Sweden
- ¹¹ Instituto de Astrofísica de Andalucía (IAA-CSIC), Glorieta de la Astronomía s/n, 18008 Granada, Spain
- ¹² Sternberg Astronomical Institute, Lomonosov Moscow State University, 13 Universitetski prospekt, 119992 Moscow, Russia. University
- ¹³ Astrobiology Research Unit, Université de Liège, 19C Allée du 6 Août, 4000 Liège, Belgium
- ¹⁴ Patashnick Voorheesville Observatory, Voorheesville, NY 12186, USA
- ¹⁵ Department of Physics, Massachusetts Institute of Technology, Cambridge, MA 02139, USA
- ¹⁶ MIT Kavli Institute for Astrophysics and Space Research, Cambridge, MA 02139, USA
- ¹⁷ Komaba Institute for Science, The University of Tokyo, 3-8-1 Komaba, Meguro, Tokyo 153-8902, Japan
- ¹⁸ Astrobiology Center, 2-21-1 Osawa, Mitaka, Tokyo 181-8588, Japan
- ¹⁹ Department of Astronomy, The University of Tokyo, 7-3-1, Hongo, Bunkyo-ku, Tokyo 113-0033, Japan
- ²⁰ National Astronomical Observatory of Japan, 2-21-1 Osawa, Mitaka, Tokyo 181-8588, Japan
- ²¹ Division of Science, National Astronomical Observatory of Japan, 2-21-1 Osawa, Mitaka, Tokyo 181-8588, Japan
- ²² SETI Institute/NASA Ames Research Center
- ²³ Department of Multi-Disciplinary Sciences, Graduate School of Arts and Sciences, The University of Tokyo, 3-8-1 Komaba, Meguro, Tokyo 153-8902, Japan
- ²⁴ Institute of Astronomy and Astrophysics, Academia Sinica, P.O. Box 23-141, Taipei 10617, Taiwan, R.O.C.
- ²⁵ Department of Astrophysics, National Taiwan University, Taipei 10617, Taiwan, R.O.C.
- ²⁶ NASA Ames Research Center, Moffett Field, CA 94035, USA
- ²⁷ Department of Aeronautics and Astronautics, Massachusetts Institute of Technology, Cambridge, MA 02139, USA
- ²⁸ Department of Earth, Atmospheric, and Planetary Sciences, Massachusetts Institute of Technology, 77 Massachusetts Avenue, Cambridge, MA 02139, USA
- ²⁹ Department of Astrophysical Sciences, Princeton University, Princeton, NJ 08544, USA

Appendix A: Additional plots

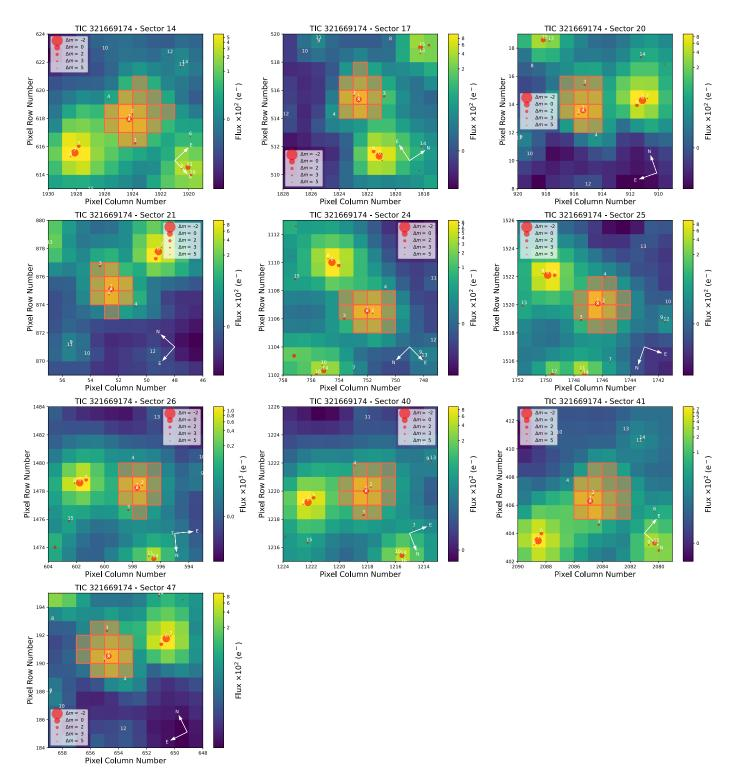


Fig. A.1. TESS target pixel file images of TOI-2081 observed in Sectors 14, 17, 20, 21, 24, 25, 26, 40, 41 and 47. The red circles show the sources in the field identified by the *Gaia DR2* catalogue with scaled magnitudes. The position of the targets is indicated by white crosses and the mosaic of orange squares show the mask used by the pipeline to extract photometry. These plots were made using tpfplotter (Aller et al. 2020).

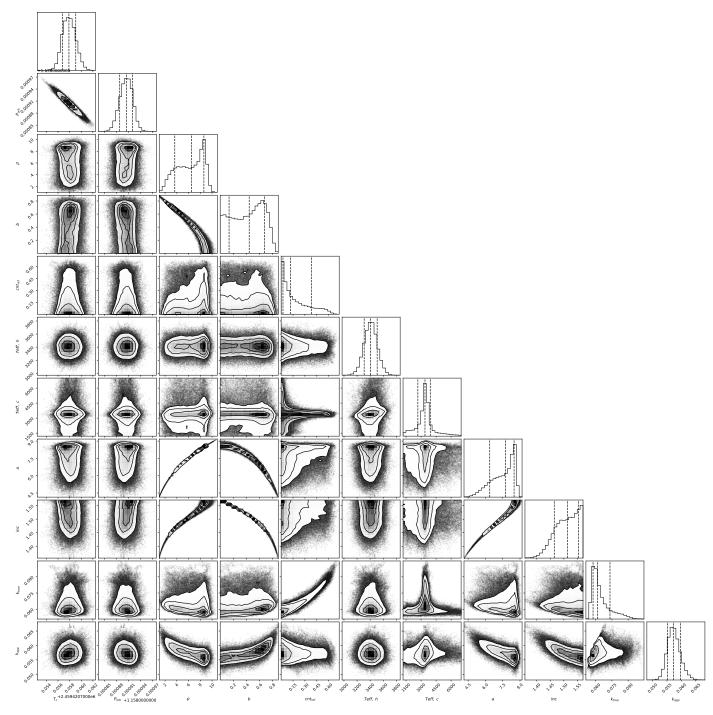
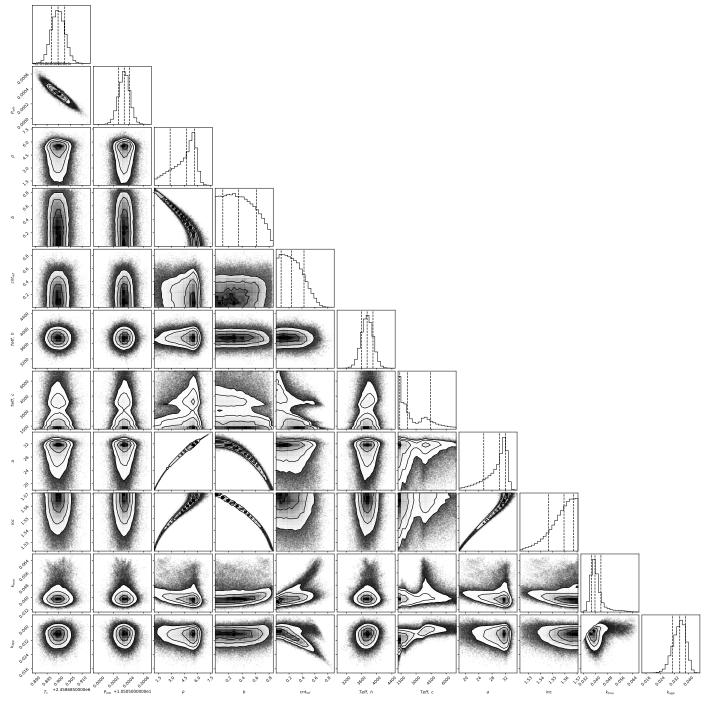


Fig. A.2. Corner plot of the posterior distributions obtained through the multicolor validation pipeline for TOI-4479 .



 $Fig. A.3. \ Corner \ plot \ of \ the \ posterior \ distributions \ obtained \ through \ the \ multicolor \ validation \ pipeline \ for \ TOI-2081 \ .$