Vicinity Vision Transformer

Weixuan Sun, Zhen Qin, Hui Deng, Jianyuan Wang, Yi Zhang, Kaihao Zhang, Nick Barnes, Stan Birchfield, Lingpeng Kong, Yiran Zhong

Abstract—Vision transformers have shown great success on numerous computer vision tasks. However, their central component, softmax attention, prohibits vision transformers from scaling up to high-resolution images, due to both the computational complexity and memory footprint being quadratic. Linear attention was introduced in natural language processing (NLP) which reorders the self-attention mechanism to mitigate a similar issue, but directly applying existing linear attention to vision may not lead to satisfactory results. We investigate this problem and point out that existing linear attention methods ignore an inductive bias in vision tasks, i.e., 2D locality. In this paper, we propose Vicinity Attention, which is a type of linear attention that integrates 2D locality. Specifically, for each image patch, we adjust its attention weight based on its 2D Manhattan distance from its neighbouring patches. In this case, we achieve 2D locality in a linear complexity where the neighbouring image patches receive stronger attention than far away patches. In addition, we propose a novel Vicinity Attention Block that is comprised of Feature Reduction Attention (FRA) and Feature Preserving Connection (FPC) in order to address the computational bottleneck of linear attention approaches, including our Vicinity Attention, whose complexity grows quadratically with respect to the feature dimension. The Vicinity Attention Block computes attention in a compressed feature space with an extra skip connection to retrieve the original feature distribution. We experimentally validate that the block further reduces computation without degenerating the accuracy. Finally, to validate the proposed methods, we build a linear vision transformer backbone named Vicinity Vision Transformer (VVT). Targeting general vision tasks, we build VVT in a pyramid structure with progressively reduced sequence length. We perform extensive experiments on CIFAR-100. ImageNet-1k, and ADE20K datasets to validate the effectiveness of our method. Our method has a slower growth rate in terms of computational overhead than previous transformer-based and convolutionbased networks when the input resolution increases. In particular, our approach achieves state-of-the-art image classification accuracy with 50% fewer parameters than previous approaches.

Index Terms—Vision Transformer, Image Classification, Linear Transformer, 2D Vicinity, Semantic Segmentation

1 INTRODUCTION

R ECENT years have witnessed the success of the transformer structure in natural language processing [1]–[3] and computer vision [4]–[6]. However, transformers inherently suffer from quadratic computational complexity and a quadratic memory footprint. As a result, vision transformer networks have to adopt patchwise image tokenization to reduce the sequence length. Despite the temporary relief provided by such a tokenization method, the quadratic complexity problem still exists. This limitation prohibits vision transformers from handling high-resolution images or finegrained image patches.

Linear attention is a promising direction to solve this issue. This group of methods reorders the self-attention mechanism of transformers with Kernelization methods to reduce the quadratic complexity to linear [7]. Numerous methods have been proposed for attention decomposition, such as approximating the softmax [8]–[10], and finding a new similarity metric [11], [12]. However, most of these methods are only verified on NLP tasks

- Weixuan Sun, Kaihao Zhang, Nick Barnes are with School of Computing, the Australian National University, Canberra, Australia.
- Description: The American Sense Time Tesearch, Shanghai, China.
- Hui Deng is with the School of Electronics and Information, Northwestern Polytechnical University, Xi'an, China.
- Jianyuan Wang is with Visual Geometry Group, University of Oxford, Oxford, United Kingdom.
- Stan Birchfield is with Nvidia, Redmond, WA, USA.
- Lingpeng Kong is with the University of Hong Kong, Hong Kong, China.
- Yiran Zhong is with Shanghai AI Lab, Shanghai, China.
- Weixuan Sun and Zhen Qin are with equal contributions.
- Our code is available at: https://github.com/OpenNLPLab/ Vicinity-Vision-Transformer.
- Corresponding author: Yiran Zhong (zhongyiran@gmail.com).

and suffer from a crucial performance drop in computer vision [13], when compared with conventional softmax attention.

We investigate this issue and point out that existing linear attention methods ignore an inductive bias in vision, i.e., 2D locality. Our intuition is based on the fact that convolutional neural networks [14]–[16] have dominated computer vision tasks since the rise of deep networks. Most of them have such locality bias, that is, 2D neighbouring regions are more likely to be highly related. Recent transformer-based methods also adopt such an assumption and obtain improved results by attaching convolution-based 2D locality bias [17]-[21]. Additionally, some efficient transformer backbones use window attention [22], [23], neighbourhood attention [24], or deformable attention [25], [26] to enable lower complexity and 2D locality, but they still suffer limited receptive field and quadratic complexity within the sampled tokens. Therefore we hypothesize that the 2D locality bias is an important property and should be incorporated into linear transformers.

In this paper, we present Vicinity Attention, a new linear attention method that effectively enforces 2D locality. Our locality re-weighting mechanism is inspired by the recently proposed cosFormer [12], which assumes locality bias in language and uses a cosine re-weighting mechanism for 1D NLP tasks. However, directly applying the cosFormer to vision tasks will lead to unsatisfactory results since the 1D locality enforces stronger connections only on the 1D tokenized neighbouring image patches, so the cosFormer is not compatible with 2D distance. In that case, it will assign less weight to vertically connected patches as they are far away when we tokenized the patches to 1D tokens as shown in Fig. 3a. To solve this issue, we propose a 2D variant of

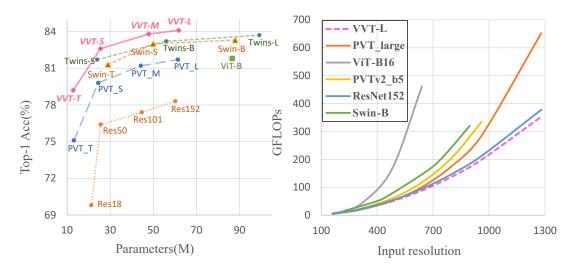


Fig. 1: Top-1 accuracy of our Vicinity Vision Transformer (VVT) with respect to parameters on the ImageNet-1k [16] dataset, and the GFLOPs corresponding to various input image sizes. Our VVT outperforms all competitors with 50% fewer parameters, and it enjoys the lowest GFLOPs growth rate.

cosFormer in this work. Specifically, we propose a 2D Manhattan distance decomposition to encode relative positions, and integrate it with the cosine function to encourage visual tokens to have a stronger connection to their neighbors in 2D (Fig. 3b-d). Since this distancing mechanism is decomposable in two directions, it can be seamlessly applied to linear attention.

Compared with vanilla transformer-based methods, linear attention complexity grows linearly with respect to sequence length but quadratically with feature dimension, which becomes a new computational bottleneck in our Vicinity Attention. To address this concern so as to further reduce computation, we propose a novel Vicinity Attention Block. First, we propose Feature Reduction Attention (FRA) to reduce the input feature dimension by half, so that the overall theoretical complexity can be reduced by a factor of four. Then a Feature Preserving Connection (FPC) is added to retrieve the original feature distribution and strengthen the representational ability. Such a block structure is seamlessly integrated with our linear Vicinity Attention and we experimentally validate that our Vicinity Vision Block further reduces computational complexity without degenerating the accuracy.

Finally, we build a general-purpose linear vision backbone, termed Vicinity Vision Transformer (VVT). Since our linear Vicinity Attention has a better efficiency advantage over vanilla self-attention [4], which enables feature maps with higher resolutions. We build VVT in a pyramid structure, which starts from high-resolution image patches and progressively shrinks to adapt to different vision tasks with multi-scale outputs.

Fig. 1 a compares our method with current state-of-the-art vision backbones on the ImageNet-1k benchmark. Our method outperforms all the competitors with only half the parameters. We also provide the growth rate of GFLOPs with different input resolutions for these methods in Fig. 1 b. Given its linear complexity in token numbers, VVT can efficiently process images with much larger resolutions. Further, our experiments validate that VVT does not compromise accuracy and achieves superior results over transformer-based methods as well as convolution-based methods of comparable model sizes.

Our main contributions are as follows: (1) We introduce a linear self-attention mechanism for vision called Vicinity Attention, which introduces a Manhattan distance-based 2D locality to linear vision transformers. (2) To further reduce computational complexity by targeting linear attention, we propose a novel attention block called the Vicinity Attention Block. It contains a feature reduction attention (FRA) to improve the efficiency and a feature preserving connection (FPC) to retain the feature extraction ability. (3) We correspondingly build the Vicinity Vision Transformer (VVT), which serves as a general-purpose vision backbone and can be easily applied to various vision tasks. Extensive experiments validate the effectiveness of VVT on various computer vision benchmarks.

2 RELATED WORK

2.1 Vision Transformer Backbones

In computer vision tasks, CNN networks [14]–[16] have achieved great successes, while recently transformers have gained strong emerging interest. In this section, we mainly discuss vision networks using self-attention.

Some works [21], [27]–[29] adopt self-attention mechanisms to replace some or all convolution layers in the CNN networks for image recognition. To further leverage the power of selfattention, [30] proposes a non-local operation and adds it within ResNet [31], the non-local block can capture long-range dependencies and lead to improvements on vision tasks such as video classification, object detection, segmentation, and pose estimation. Recently, pure transformer-based vision networks were introduced. ViT [4] splits images into local patches. Then it projects and flattens patches into embedding sequences, subsequently, it employs a pure transformer structure for image classification.

Variations of ViT like CVT [17], Swin [22], PVT [32], Twins [33] and T2T [19] were proposed. CVT [17] introduces Convolutional Token Embedding and Convolutional Projection for Attention to include desirable properties of CNNs into ViT [4] to improve both performance and efficiency. The Swin Transformer [22] introduces non-overlapping windows and applies self-attention in each window, then the window partitions are shifted between adjacent layers. Swin transformer reduces computational complexity and is suitable for different vision tasks.

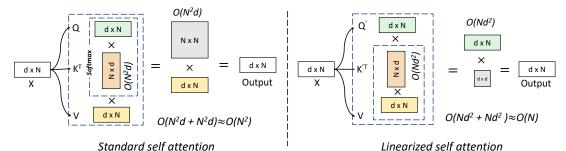


Fig. 2: Illustration of the standard self-attention (left) and linearized self-attention (right). N denotes the patch number of the input image, and d is the feature dimension. With $N \gg d$, the computational complexity of the linearized self-attention grows linearly with respect to the input length, while that of the standard self-attention is quadratic.

PVT [32] introduces a pure transformer network with a pyramid structure, and it further proposes spatial reduction attention which computes self-attention in reduced sequence length to save computation. Twins [33] combines locally-grouped self-attention from Swin [22] and sub-sampled attention from [32], which decreases the computational cost and enhances communications between sub-windows. DAT [26] builds a general vision transformer backbone with deformable attention. More recently, [34] adopts the quad-tree algorithm which progressively ignores less related image patches to improve efficiency. However, none of the above methods are able to directly process full-length selfattention on high-resolution inputs, requiring locally grouping or sub-sampling. Contrarily, our method can directly calculate selfattention on high-resolution input.

2.2 Efficient Transformers

Various works have been proposed to address the computational complexity problems of transformers in both computer vision and natural language processing. In addition to vision backbones such as CVT [17], Swin [22], PVT [32], and Twins [33] introduced in the previous section, in this section we introduce other more efficient transformer algorithms.

Existing efficient transformer methods can be generally grouped into two categories: pattern-based and kernel-based. Pattern-based methods sparsify the attention matrix with handcrafted or learnable patterns. [35] reduces the complexity by applying a combination of a strided pattern and a local pattern to the standard attention matrix. Beyond fixed diagonal windows and global windows, Longformer [36] also extends sliding windows with dilation to enlarge the receptive field. Instead of fixed patterns, Reformer [37] and [38] adopt locally sensitive hashing to group tokens into different buckets. On the other hand, kernelbased methods [8]–[10], [39] aim to replace softmax self-attention with approximations or decomposable functions, which change the order of scale dot product calculation and reduce the complexity of self-attention from quadratic to linear. [12] proposes a cosine re-weighting function to enforce locality in a 1D sequence and achieves linear complexity. Nevertheless, the aforementioned kernel-based methods only consider the linearization in a 1D sequence for natural language processing tasks, their performances on 2D vision tasks are not satisfactory. In contrast, we aim at enforcing 2D locality in linear complexity.

Two works that are similar to ours are [13] and [40]. [40] applies softmax on Q and K respectively, then changes the dot product order to access a linear complexity. However, it is not validated on a large-scale classification benchmark as a backbone

network. SOFT [13] uses a Gaussian kernel function to replace the dot-product similarity in self attention. It assumes that the similarity is symmetrical, which may not hold true in practice. Further, it does not consider the 2D locality mechanism. In this paper, we propose a linear self-attention that facilitates a 2D locality mechanism, and we validate the proposed method on various vision tasks.

3 PRELIMINARY

Self-attention was originally proposed for 1D NLP tasks [1]. To make it suitable for 2D vision tasks, we often convert an image to several patches and then embed them to a 1D sequence $x \in \mathbb{R}^{N \times d}$, where d is the embedding size and $N = \frac{H}{p} \times \frac{W}{p}$ is the patch number, with p, H, W denoting patch size, image height, and image width respectively. Mathematically, a transformer block $\mathcal{T} : \mathbb{R}^{N \times d} \to \mathbb{R}^{N \times d}$ with input x is defined as:

$$\mathcal{T}(x) = \mathcal{F}(\mathsf{Att}(x) + x) \tag{1}$$

where $Att(\cdot)$ is the self-attention module and $\mathcal{F}(\cdot)$ is a feed-forward module.

The self-attention module $\operatorname{Att}(\cdot)$ adopts three learnable weights W_Q, W_K, W_V to project x into query (Q), key (K), and value (V). It usually computes an attention matrix A by a similarity function $S(\cdot)$ over queries and keys. In standard selfattention, $S(\cdot)$ is softmax normalization. The output of the selfattention module is $\mathcal{O} = \operatorname{Att}(x) = AV$, where $A \in \mathbb{R}^{N \times N}$ suffers from a quadratic space and time complexity with respect to the patch number N. Therefore, the theoretical computation complexity here is $O(N^2d) = O(\frac{H^2W^2}{p^4}d)$. Consequently the self-attention module becomes sensitive to image size H, W and patch size p, which are the computation bottlenecks in vision transformer networks.

Linearization of self-attention aims to reduce the quadratic theoretical computation complexity to linear. It can be achieved by picking a decomposable similarity function $S(\cdot)$ to satisfy

$$\mathcal{S}(Q_i, K_j) = \phi(Q_i)\phi(K_j)^{\top} \tag{2}$$

where $\phi(\cdot)$ is a kernel function. Given such a kernel, we can write the outputs of the self-attention module as follows:

$$\mathcal{O}_{i} = \sum_{j} \frac{\mathcal{S}(Q_{i}, K_{j})}{\sum_{j} \mathcal{S}(Q_{i}, K_{j})} V_{j} = \frac{\sum_{j=1}^{N} (\phi(Q_{i})\phi(K_{j})^{\top}) V_{j}}{\sum_{j=1}^{N} (\phi(Q_{i})\phi(K_{j})^{\top})} \quad (3)$$

Fig. 2 illustrates the linearization process. Instead of calculating the attention matrix $A \in \mathbb{R}^{N \times N}$, we compute $\phi(K)^{\top}V \in \mathbb{R}^{d \times d}$ first:

$$[\phi(Q)\phi(K)^{\top}] V = \phi(Q) [\phi(K)^{\top}V]$$
(4)

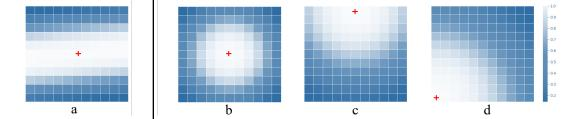


Fig. 3: Visualization of the locality re-weighting patterns. The red cross symbol denotes the query position and the mask denotes the locality weights to it. We use a lighter color to indicate a larger weight. (a) If we directly adopt 1D distance re-weighting [12] in self-attention, the query token will be assigned lower weights on vertical tokens as they are far away when processed in 1D. (b), (c), (d) In our method, although self-attention is calculated in 1D, our re-weighting mechanism ensures that a token is encouraged to have higher relation weights with its neighbours in two dimensions.

so that the $O(N^2d)$ operation is converted to an $O(Nd^2)$ one. Its computational complexity grows linearly with respect to the sequence length N. A number of linear attention approaches have been proposed for NLP tasks, which use different kernel functions $\phi(x)$ to replace the quadratic softmax, as discussed in the Related Work. However, directly applying existing linear attention [8], [10], [12] to vision suffers from a performance drop [13]. Notably, all of the aforementioned linear attention approaches and existing linear vision transformers [13], [34], [41] do not consider 2D locality in vision. To address this problem, we propose a linear self-attention that is aware of 2D position.

Locality is a widely used assumption in computer vision [14]-[20], [42], [43], i.e., neighbouring pixels should have a higher possibility to belong to the same object than distant pixels. In convolution-based networks, this assumption is inherently coupled into each layer throughout the whole model via convolutional kernels [14]–[16]. However, it does not hold for standard transformerbased networks due to the self-attention mechanism [4]. Several works show that with the same number of parameters, transformer-based networks cannot match the performance of the CNN counterparts, possibly due to the lack of locality bias [17], [44]. Recent state-of-the-art methods partially introduce locality bias to vision transformers at the architectural level. [17]–[20] directly combine convolution with transformers. Some efficient transformer backbones use window attention [22], [23], neighbourhood attention [24], or deformable attention [25], [26] to achieve lower complexity and better performance. These methods enable 2D locality, however, they still suffer limited receptive field and quadratic complexity within the sampled tokens.

In this paper, for the first time, we introduce locality bias into the linear self-attention. It can be smoothly integrated into existing vision transformer architectures for better performance. In fact, our method achieves better performance than previous state-of-the-art vision transformers in various computer vision benchmarks.

4 OUR METHOD

In this section, we start from presenting the details of Vicinity Attention mechanism in Sec. 4.1 which enforces 2D locality in linear attention. Then in Sec. 4.2, we introduce a new attention structure named Vicinity Attention Block to address the computational bottleneck for linear attention targeting linear attention. In Sec. 4.3 we introduce the overall architecture of VVT and show the structure illustration in Fig. 5. Targeting general vision tasks, we integrate our Vicinity Attention into a four-stage pyramid structure. Each stage consists of a patch embedding module followed by several Vicinity Vision Blocks and feed forward residual blocks, Image inputs are progressively down-sampled to generate multi-scale outputs. We provide a family of VVT variants and detail their configurations in Table. 1.

4.1 Vicinity Attention

It has been verified that the softmax normalization is the root of the quadratic complexity of self-attention [13]. In this section, we provide the details of our linear self-attention technique, *i.e.*, vicinity attention for vision tasks. The key insight is to replace the standard softmax operation by another similarity function, which (1) can be decomposed to simple kernel functions and (2) introduces a locality constraint that is beneficial in visual understanding. Inspired by [12], we adopt $\text{ReLU}(\cdot)$ as the kernel function, and conduct a row-wise normalization to replace softmax. Our self-attention then can be reformulated as:

$$\mathcal{O}_{i} = \frac{\sum_{j=1}^{N} [\operatorname{ReLU}(Q_{i}) \operatorname{ReLU}(K_{j})^{\top}] V_{j}}{\sum_{j=1}^{N} [\operatorname{ReLU}(Q_{i}) \operatorname{ReLU}(K_{j})^{\top}]} = \frac{\operatorname{ReLU}(Q_{i}) \sum_{j=1}^{N} [\operatorname{ReLU}(K_{j})^{\top} V_{j}]}{\operatorname{ReLU}(Q_{i}) \sum_{j=1}^{N} \operatorname{ReLU}(K_{j})^{\top}}$$
(5)

where we can reorder the calculation so the complexity is reduced to linear with respect to the sequence length N. This ReLUbased normalization method retains two important properties of softmax self-attention: (1) it is always positive, avoiding aggregating negatively-correlated information. (2) all the elements lie between [0, 1].

Enforcing 2D Locality Bias Locality bias has been discussed in language tasks [12], [45], [46] with 1D sequence distance encoding, but not considered by existing linear attention in vision. In vision transformers, the embedding sequence is flattened from a 2D mask, hence it is essential to consider token positions in 2D before being flattened. To enforce the locality bias in linear transformers, we need a kernel function that can 1) put more emphasis on 2D neighboring patches and 2) can be decomposed with Eq. (2).

Given two tokens q_i , k_j from Q and K respectively, the positions of these two tokens on the 2D feature maps before flattening are:

$$i = u_i m + r_i, \ j = u_j m + r_j, \quad 0 \le r_i, r_j < m$$
 (6)

where m is width of the feature map, u denotes the row index, and r denotes the column index. Following Eq. (2), we can define a re-weighted attention with a distance function \mathcal{D} to enforce the locality bias between two tokens as:

$$\mathcal{S}(Q_i, K_j) = \phi(Q_i) \mathcal{G}(\mathcal{D}(i, j)) \phi(K_j)^\top$$
(7)

where \mathcal{G} produces the weight according to the distance so nearby patches can be emphasized. A naive choice might be directly using the Euclidean distance $\sqrt{(r_j - r_i)^2 + (u_j - u_i)^2}$. However, since this term cannot be decomposed into two terms relating to *i* and *j* separately, it cannot be applied to the linear transformers.

Instead, since 2D Manhattan distance [47] decouples relative position in two directions, we propose to use it as the distance function:

$$\mathcal{S}(Q_i, K_j) = \phi(Q_i)\mathcal{G}(|r_j - r_i| + |u_j - u_i|)\phi(K_j)^\top \quad (8)$$

However, direct Manhattan distance decoupling is still hindered as the absolute operation cannot be decomposed.

Inspired by [12], the cosine function has two desirable features: 1) It cancels the absolute operation in Eq. (8) and applies non-linear emphasis on the nearby tokens; and 2) It can be decomposed into two terms relating to i and j separately, which fulfills the linear complexity. Thus, we propose to bind Manhattan distance and cosine function to achieve linear attention with 2D locality. First, given a feature map with size m by n, following Eq. (6) we redefine the 2D positions as:

$$a_i = \frac{\pi u_i}{2n}, \ a_j = \frac{\pi u_j}{2n}, \ b_i = \frac{\pi r_i}{2m}, \ b_j = \frac{\pi r_i}{2m}$$
 (9)

Then, using the Manhattan distance, the self-attention calculation can be decomposed into four terms:

$$S(Q_i, K_j) = \phi(Q_i)(\cos(a_i - a_j) + \cos(b_i - b_j))\phi(K_j)^{\top}$$

$$= \phi(Q_i)(\cos(a_i)\cos(a_j))\phi(K_j)^{\top} + \phi(Q_i)(\sin(a_i)\sin(a_j))\phi(K_j)^{\top} + \phi(Q_i)(\cos(b_i)\cos(b_j))\phi(K_j)^{\top} + \phi(Q_i)(\sin(b_i)\sin(b_j))\phi(K_j)^{\top}$$

$$= \phi^{\cos a_i}(Q_i)\phi^{\cos a_j}(K_j)^{\top} + \phi^{\sin a_i}(Q_i)\phi^{\sin a_j}(K_j)^{\top} + \phi^{\cos b_i}(Q_i)\phi^{\cos b_j}(K_j)^{\top} + \phi^{\sin b_i}(Q_i)\phi^{\sin b_j}(K_j)^{\top}$$
(10)

where $\phi^{\cos y}(x) \triangleq \cos(y)\phi(x), \phi^{\sin y}(x) \triangleq \sin(y)\phi(x).$

Here the queries and keys are related to their own positions i and j, and hence we can fulfill Eq. (4) to reorder the dot product in self-attention. Following our locality decomposition, we get:

$$Q'_{i} = [\phi^{\cos a_{i}}(Q_{i}), \phi^{\sin a_{i}}(Q_{i}), \phi^{\cos b_{i}}(Q_{i}), \phi^{\sin b_{i}}(Q_{i})]$$

$$K'_{j} = [\phi^{\cos a_{j}}(K_{j}), \phi^{\sin a_{j}}(K_{j}), \phi^{\cos b_{j}}(K_{j}), \phi^{\sin b_{j}}(K_{j})]$$
(11)

where

$$\phi^{\cos y}(x) \triangleq \cos(y)\phi(x), \phi^{\sin y}(x) \triangleq \sin(y)\phi(x)$$
 (12)

Finally, we have the output as:

$$\mathcal{O}_{i} = \frac{\sum_{j=1}^{N} [Q'_{i}K'_{j}^{\top}]V_{j}}{\sum_{j=1}^{N} Q'_{i}K'_{j}^{\top}} = \frac{Q'_{i}\sum_{j=1}^{N} [K'_{j}^{\top}V_{j}]}{Q'_{i}\sum_{j=1}^{N} K'_{j}^{\top}}$$
(13)

Our method provides three appealing properties: (1) *Linear* complexity: cosine re-weighting and Manhattan distance ensure decomposability, thus we avoid calculating QK. The overall computational complexity is $O(N(4d)^2)$ which grows linearly with sequence length. (2) *Locality bias*: if two tokens are close to each other in 2D feature maps, they are encouraged to have a stronger relationship, as shown in Fig. 3. (3) *Global context*: it retains a global receptive field as standard self-attention.

4.2 Vicinity Attention Block

Compared to vanilla attention, the complexity of linear attention grows linearly with sequence length but quadratically with respect to feature embedding size. Thus, the computational bottleneck of linear attention is shifted from the input resolution to feature dimension, whilst it is not considered by existing linear vision transformers [13], [34], [40]. This issue is amplified in Vicinity Attention as our theoretical computational complexity is $O(N(4d)^2)$. To achieve a better computational efficiency in linear attention, we redesign the structure of the multi-head self-attention (MSA) module to reduce the feature dimension without hindering the performance.

We present a schematic illustration of our Vicinity Attention Block in Fig. 4. Our block is generally composed of two steps: compressing and preserving. In the first compressing step, it receives an input $X \in \mathbb{R}^{N \times d}$, which is projected into a compressed feature space $Q \in \mathbb{R}^{N \times \frac{d}{2}}$, $K \in \mathbb{R}^{N \times \frac{d}{2}}$, $V \in \mathbb{R}^{N \times \frac{d}{2}}$. We call it Feature Reduction Attention (FRA). Then, following our locality decomposition in Eq. (10), we obtain $Q' \in \mathbb{R}^{N \times 2d}$, $K' \in \mathbb{R}^{N \times 2d}$ which is used to calculate linear self-attention. Due to the essence of linear attention, FRA reduces the computational complexity by a factor of four.

In the second preserving step, we propose to preserve the original feature distribution to compensate the feature compression with negligible computational overhead. Inspired by [48], [49], we add a skip connection called Feature Preserving Connection (FPC) to capture the global context features of input X. The FPC consists of an average pooling operation and two linear layers which have a complexity of $2d^2$. FPC retains the original feature distribution and can strengthen the representational ability. Finally, the outputs of FRA and FPC are fused in a residual manner to get final attention output.

In summary, our Vicinity Attention Block proposes to calculate self-attention in a compressed feature dimension while still preserving the original feature space. It reduces the theoretical complexity to $O(N(2d)^2 + 2d^2)$. Our experiments validate that it notably reduces computation without degenerating accuracy.

In the following, we discuss the relationships between our VVT and several existing methods.

Relationship to cosFormer. The cosFormer [12] was originally developed for natural language processing and achieves linear complexity in 1D. In this paper we develop a 2D variant of the cosFormer. The cosFormer [12] attention adopts cosine reweighting and considers 1D locality bias in NLP, but it shows poor results on vision tasks (Table 7). Our Vicinity Attention can be seen as a non-trivial extension of the cosFormer to vision. The combination of Manhattan distance and the cosine function composes a novel 2D positional encoding that enables the capture of long-range visual dependency with 2D locality and linear complexity. In addition, we propose a new vision attention block named the Vicinity Attention Block, which contains FRA

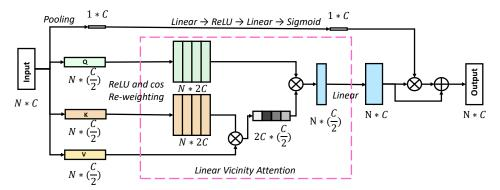


Fig. 4: Illustration of the Vicinity Attention Block. The input feature dimension is down-sampled to reduce the computational cost, while the original feature distribution is retained by the FPC (the skip connection at the top).

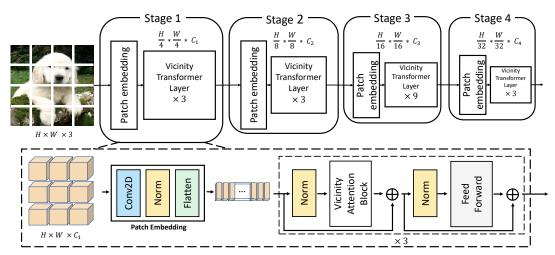


Fig. 5: Overall architecture of our VVT. VVT adopts a pyramid structure and is divided into four stages. The illustrated sample is VVT-Small. The output resolution progressively shrinks to generate multi-scale feature maps.

and FPC to further reduce the complexity without diminishing performance, The Vicinity Attention Block is then used to build vision backbones with a pyramid structure and can process highresolution images.

Relationship to existing window attention and neighborhood attention. 2D locality has been introduced into vision transformers by several methods such as window attention [22], [23], deformable attention [25], [26] and neighborhood attention [50]. A key difference between these and our Vicinity Attention lies in the receptive field. These existing methods apply hard locality, *i.e.*, they consider self-attention only within the sampled tokens (from nearby windows or deformable operations) unsampled tokens are disregarded. Further, complexity within the sampled tokens is still quadratic. Differently, Vicinity Attention has a constant global receptive field via soft locality, *i.e.*, all spatial locations are visible, but spatially nearby ones are emphasized via our linear attention.

Relationship to GCNet. The main difference between the Vicinity Attention Block and GCNet block [48] is the attention generation method, which reflects the different motivations of the two blocks. The GCNet block adds a uniform context vector to every spatial location. This uniform context vector does not vary by query location and is motivated by the observation that different attention maps are mostly similar. Our Vicinity Attention Block performs a transformer operation that is modified to reduce complexity. That is, our attention maps vary by query location using the 2D locality constraint. We also have a channel attention-like connection called FPC which is an instantiation of the squeeze-excitation (SE) connection [49], but aims to reduce complexity while preserving representation ability. Results in Table 7 show the superiority of the Vicinity Attention Block compared to the GCNet block.

4.3 The Vicinity Vision Transformer

In this section, we introduce the overall architecture of Vicinity Vision Transformer (VVT) as shown in Fig. 5.

The linear complexity of Vicinity Attention enables higherresolution inputs, so we integrate the Vicinity Attention Block into a progressively shrinking pyramid structure that has four stages to generate feature maps at different scales. Each stage contains a patch embedding layer and multiple stacked Vicinity Transformer Blocks and Feed-forward blocks. In detail, we use a patch size of 4×4 in the first stage. Given the input image of size $H \times$ $W \times 3$, we first divide it into $\frac{H}{4} \times \frac{W}{4}$ patches. Then we feed the patches into a patch embedding module to obtain a flattened embedding sequence with a size of $\frac{HW}{4^2} \times C_1$. Here we adopt the overlapping patch embedding module and Convolutional Feed-Forward proposed by Wang *et al.* [51]. The embedding sequence is subsequently fed into several successive transformer blocks with L_1 layers.

In the second stage, the feature sequence from the first stage is reshaped back to $\frac{H}{4}\times\frac{W}{4}\times C_1$ and down-sampled to an embedding

TABLE 1. **Detailed specifications of our VVT variants.** We show four variants of our VVT structure. C: Feature dimension, P: Patch size, R: Feature reduction, H: Head number, E: Expansion ratio of the feed-forward layer. The number of layers of the four stages follows the ratios of 1:1:3:1 or 1:1:9:1.

	Output Size	Layer Name	Tiny	Small	Medium	Large
Stage 1	$\frac{H}{4} \times \frac{W}{4}$	Patch Embedding		C = 9	6, P = 4	
Stage 1	$\frac{1}{4}$ \wedge $\frac{1}{4}$	Transformer Encoder	$\begin{bmatrix} R = 2\\ H = 1\\ E = 8 \end{bmatrix} \times 2$	$\begin{bmatrix} R = 2\\ H = 1\\ E = 8 \end{bmatrix} \times 3$	$\begin{bmatrix} R = 2\\ H = 1\\ E = 8 \end{bmatrix} \times 3$	$\begin{bmatrix} R=2\\ H=1\\ E=4 \end{bmatrix} \times 4$
Stage 2	$\frac{H}{8} \times \frac{W}{8}$	Patch Embedding		C = 1	60, $P = 2$	
Stage 2	8 × 8	Transformer Encoder	$\begin{bmatrix} R = 2\\ H = 2\\ E = 8 \end{bmatrix} \times 2$	$\begin{bmatrix} R = 2\\ H = 2\\ E = 8 \end{bmatrix} \times 3$	$\begin{bmatrix} R = 2\\ H = 2\\ E = 8 \end{bmatrix} \times 3$	$\begin{bmatrix} R=2\\ H=2\\ E=4 \end{bmatrix} \times 4$
Stage 3	$\frac{H}{16} \times \frac{W}{16}$	Patch Embedding		C = 3	20, $P = 2$	
Stage 5	$\overline{16}$ \times $\overline{16}$	Transformer Encoder	$\begin{bmatrix} R = 2\\ H = 5\\ E = 4 \end{bmatrix} \times 2$	$\begin{bmatrix} R = 2\\ H = 5\\ E = 4 \end{bmatrix} \times 9$	$\begin{bmatrix} R = 2\\ H = 5\\ E = 4 \end{bmatrix} \times 27$	$\begin{bmatrix} R = 2\\ H = 5\\ E = 4 \end{bmatrix} \times 36$
Stage 4	$\frac{H}{32} \times \frac{W}{32}$	Patch Embedding		C = 5	12, P = 2	
Stage 4	$\frac{H}{32} \times \frac{W}{32}$	Transformer Encoder	$\begin{bmatrix} R = 2\\ H = 8\\ E = 4 \end{bmatrix} \times 2$	$\begin{bmatrix} R = 2\\ H = 8\\ E = 4 \end{bmatrix} \times 3$	$\begin{bmatrix} R = 2\\ H = 8\\ E = 4 \end{bmatrix} \times 3$	$\begin{bmatrix} R = 2\\ H = 8\\ E = 4 \end{bmatrix} \times 4$

sequence of size $\frac{HW}{8^2} \times C_2$, and then processed by the transformer blocks of the second stage. We follow the same approach to obtain multi-scale output feature maps of the third and fourth stage with output sizes of $\frac{H}{16} \times \frac{W}{16}$ and $\frac{H}{32} \times \frac{W}{32}$, respectively. Hierarchical feature maps can be easily leveraged to many downstream vision tasks. In Fig. 6, we show qualitative examples of Grad-CAM [52] obtained from different stages of VVT and ViT [4] respectively. As shown, our approach is able to produce fine-grained features whereas the ViT [4] can only capture low-resolution features.

Table 1 details different architecture variants of VVT from VVT_Tiny to VVT_Large. We empirically choose our network settings following the common principles of vision backbones [15], [53]: (1) spatial resolution is decreased progressively with feature dimension increased. (2) stage 3 has the most of the computational cost. The architecture hyper-parameters of VVT are:

- C: the input channel dimension of the attention block.
- P: the patch size of the patch embedding.
- R: the feature reduction ratio of the Vicinity Attention Block.
- H: the number of heads in the Vicinity Attention Block.
- E: the feature expansion ratio of the feed forward layer.




Fig. 6: Grad-CAM of the proposed network and ViT [4]. Our network can generate high-resolution feature maps in early stages, which contain more fine-grained local object features.

5 EXPERIMENTS

To verify the effectiveness of our method, we conduct extensive experiments on the CIFAR-100 [59] and ImageNet-1k [54] datasets for image classification, and on the ADE20K [60] dataset for semantic segmentation. Specifically, we first make a comparison with existing state-of-the-art methods, and then give an ablation study over the design of VVT.

5.1 Image Classification

ImageNet-1k The image classification experiments are conducted on the ImageNet-1k [54] dataset, which contains 1.28 million training images and 50 thousand validation images from 1,000 categories. We follow the training hyper-parameters of [32]. In detail, the model is trained using an AdamW [61] optimizer with a weight decay of 0.05 and a momentum of 0.9. We use an initial learning rate of 5×10^{-4} and decrease it by a cosine schedule [62], with 5 epochs for warming up. We also adopt the same data augmentation strategy as in [32], including random cropping, random horizontal flipping, *etc.* All the models are trained on the training set for 300 epochs with a crop size of 224×224 . We use the top-1 accuracy as the evaluation metric.

The quantitative results are shown in Table 2, which cover the popular transformer-based and CNN-based classification networks. For fair comparison, we compare the VVT variants respectively with the networks using similar parameters, split by solid lines. For example, VVT-L performs better than PVTv2-B5 [32] but only uses around 70% parameters of the latter. In particular, our medium-size variant VVT-M surpasses the large models Twins-SVT-L [33] and Swin-B [22] with substantially fewer parameters (51.7% and 45.5% respectively). Moreover, compared to the state-of-the-art CNN-based networks such as RegNet [63] and ResNeXt [58], VVT shows stronger performance while using a similar number of parameters.

It is worth noting that VVT directly computes self-attention on the high-resolution feature maps, while the competitors such as PVT [32], Swin Transformer [22], Twins [33] and SOFT [13] rely on sub-sampling or window self-attention to reduce computational cost. The GFLOPs of VVT could be further reduced if similar subsampling or windowing was used, we validate this in Fig. 8. TABLE 2. Comparison of different backbones on ImageNet1k [54]. For a fair comparison, we compare VVT with competing models under similar parameter sizes. All models are trained and tested on 224×224 resolution. GFLOPs are also calculated under the input scale of 224×224 . "MS out" represents multi-scale outputs.

Method	Style	MS out	Param	GFLOPs	Top-1 Acc(%)
ResNet18 [31]	ConvNets	\checkmark	11.7	1.8	69.8
DeiT-Tiny/16 [55]	Transformers	×	5.7	1.3	72.2
PVTv2-B1 [51]	Transformers	\checkmark	13.1	2.1	78.7
SOFT [13]	Transformer	√	13.0	1.9	79.3
VVT-T(ours)	Transformers	\checkmark	12.9	3.0	79.4
ResNet50 [31]	ConvNets	\checkmark	25.6	4.1	76.1
PVT-Small [32]	Transformers	\checkmark	24.5	3.8	79.8
RegNetY-4G [56]	ConvNets	\checkmark	21.0	4.0	80.0
TNT-S [18]	Transformers	×	23.8	5.2	81.3
Swin-T [22]	Transformers	\checkmark	29.0	4.5	81.6
CvT-13 [17]	Hybrid	\checkmark	20.0	4.5	81.6
Twins-SVT-S [33]	Hybrid	\checkmark	24.0	2.8	81.7
XCiT-S12 [41]	Linear Transformers	×	26.0	4.8	82.0
DAT-T 26	Transformer	\checkmark	29.0	4.6	82.0
PVTv2-B2-Li 51	Transformers	\checkmark	22.6	3.9	82.1
SOFT [13]	Linear Transformers	\checkmark	24.0	3.3	82.2
Focal-Tiny 57	Transformers	\checkmark	29.1	4.9	82.2
Quadtree-B-b2 [34]	Linear Transformers	\checkmark	24.2	4.5	82.7
VVT-S(ours)	Linear Transformers	\checkmark	25.5	5.6	82.7
ResNet101 [31]	ConvNets	\checkmark	44.7	7.9	77.4
ViT-Small16 [4]	Transformers	×	48.8	9.9	80.8
PVT-Medium [32]	Transformers	✓ ×	44.2	6.7	81.2
RegNetY-8G [56]	ConvNets	, ,	39.0	8.0	81.7
CvT-21 [17]	Hybrid	√	32.0	7.1	82.5
XCiT-S24 [41]	Linear Transformers	×	48.0	9.1	82.6
SOFT [13]	Linear Transformers	✓	45.0	7.2	82.9
Swin-S [22]	Transformers	, ,	50.0	8.7	83.0
Twins-SVT-B [33]	Hybrid	, ,	56.0	8.3	83.2
PVTv2-B3 [51]	Transformers	<u> </u>	45.2	6.9	83.2
Focal-Small [57]	Transformers	, ,	51.1	9.1	83.5
PVTv2-B4 [51]	Transformers	, ,	62.6	10.1	83.6
DAT-S [26]	Transformer	, ,	50.0	9.0	83.7
Quadtree-B-b3 [34]	Linear Transformers	√	46.3	7.8	83.7
VVT-M(ours)	Linear Transformers	√	47.9	9.4	83.8
ResNet152 [31]	ConvNets	· · · · · · · · · · · · · · · · · · ·	60.2	11.6	78.3
PVT-Large [32]	Transformers	✓ ·	61.4	9.8	81.7
ViT-Base16 [4]	Transformers	×	86.6	16.0	81.8
T2T-ViT-24 [19]	Transformers	<u> </u>	63.9	13.2	82.2
XCiT-M24 [41]	Linear Transformers	×	84.0	16.2	82.7
ResNeXt101-64x4d [58]	ConvNets		84.0	16.0	82.9
TNT-B [18]	Transformers	×	65.6	14.1	82.9
RegNetY-16G [56]	ConvNets		84.0	16.0	82.9
SOFT [13]	Linear Transformers	, ,	64.0	11.0	83.1
Swin-B [22]	Transformers		88.0	15.4	83.3
Twins-SVT-L [33]	Hybrid		99.2	14.8	83.7
PVTv2-B5 [51]	Transformers	, ,	82.0	11.8	83.8
Focal-Base [57]	Transformers	, ,	89.8	16.0	83.8
DAT-B [26]	Transformer	· · ·	88.0	15.8	84.0
Quadtree-B-b4 [34]	Linear Transformers	↓ v	64.2	11.5	84.0
VVT-L(ours)	Linear Transformers		61.8	10.8	84.1
v v 1-L(OUIS)		v	01.0	10.0	04.1

TABLE 3. CIFAR-10 [59] classification results.

TABLE 4. CIFAR-100 [59] classification results.

Method	Style	MS out	Top-1 Acc(%)	Method	Style	MS out	Top-1 Acc(%)
ViT-Small [4]	Transformers	×	81.9	ViT-Small [4]	Transformers	×	47.4
TNT-S [18]	Transformers	×	85.8	TNT-S [18]	Transformers	×	71.5
Swin-T [22]	Transformers	\checkmark	89.8	Swin-T [22]	Transformers	\checkmark	74.8
PVT-Small [32]	Transformers	\checkmark	91.1	PVT-Small [32]	Transformers	\checkmark	76.3
ResNet50 [31]	ConvNets	\checkmark	92.5	ResNet50 [31]	ConvNets	\checkmark	79.2
Twins-SVT-S [33]	Hybrid	\checkmark	93.8	Twins-SVT-S [33]	Hybrid	\checkmark	81.6
PVTv2-B2 [51]	Transformers	\checkmark	95.7	PVTv2-B2 [51]	Transformers	\checkmark	83.9
VVT-S(ours)	Linear Transformers	\checkmark	96.1	VVT-S(ours)	Linear Transformers	\checkmark	84.6

CIFAR-10 and CIFAR-100. It is known that vision transformers may suffer critical performance drops on small-scale datasets. To validate the performance of our method on small-scale datasets, we use well-known CIFAR-10 and CIFAR-100 [59] as target datasets. Tables 3 and 4 show our VVT-S and competitors' results.

All models are trained from scratch using an AdamW optimizer with a weight decay of 0.05 and a momentum of 0.9. We use an initial learning rate of 5×10^{-4} and train for 300 epochs. All models are trained and tested on 224×224 resolution for fair comparison. We see that our VVT outperforms all competing

TABLE 5. Semantic segmentation results on ADE20K [60] validation set. Competing results come from PVTv2 [51] and Twins [33]. All backbone networks are pre-trained on ImageNet-1k [54].

Method	Sema	ntic FPN (PVT [32]	setting)	UP	erNet (Swin [22] se	etting)
Method	Params	GFLOPs	mIoU(%)	Params	GFLOPs	mIoU(%)
ResNet50 [31]	28.5	45.6	36.7	-	-	-
PVT-Small [32]	28.2	44.5	39.8	-	-	-
Swin-T [22]	31.9	46.0	41.5	59.9	237	44.5
Twins-SVT-S [33]	28.3	37.0	43.2	54.4	228	46.2
PVTv2-b2 [51]	29.1	45.8	45.2	-	-	-
VVT-S(ours)	29.2	50.9	45.6	55.5	240	46.8
ResNet101 [31]	47.5	65.1	38.8	-	-	-
ResNeXt101-32x4d [58]	47.1	64.7	39.7	-	-	-
PVT-Medium [32]	51.6	61.0	41.6	-	-	-
SWIN-S [22]	53.2	70.0	45.2	81.3	261	47.6
Twins-SVT-B [33]	60.4	67.0	45.3	88.5	261	47.7
PVTv2-b3 [51]	49.0	62.4	47.3	-	-	-
VVT-M(ours)	51.7	70.8	47.4	77.9	260	48.1
ResNeXt101-64x4d [58]	86.4	103.9	40.2	-	-	-
PVT-Large [32]	65.1	79.6	42.1	-	-	-
SWIN-B [22]	91.2	107.0	46.0	121	299	48.1
Twins-SVT-L [33]	103.7	102.0	46.7	133	297	48.8
PVTv2-b4 [51]	66.3	81.3	47.9	-	-	-
VVT-L(ours)	65.5	78.1	47.9	91.9	267	48.8

methods on both CIFAR-10 and CIFAR-100. We hypothesize that for small datasets, stronger inductive bias may make the model more data efficient. We can see ViT does not have inductive bias and performs poorly. Other models that have different types of locality bias achieve better results than ViT. Our VVT introduces self-attention with 2D locality and achieves the best results.

5.2 Semantic Segmentation

We utilize the challenging ADE20K [60] dataset to evaluate our idea in semantic segmentation. It has 150 semantic classes, with 20,210, 2,000 and 3,352 images for training, validation and testing. With the VVT models (pre-trained on ImageNet-1k) as the backbone, we provide the results using two segmentation methods in Table 5 and show qualitative samples in Fig. 7. Specifically, we pick Semantic FPN [64] and UPerNet [65] as the semantic segmentation architecture, respectively following the settings of PVT [32] and Swin Transformer [22]. The quantitative results show that our method is consistently superior to the competing CNN-based methods. For example, using Semantic FPN, VVT-S outperforms ResNet50 [31] by 8.9%, and VVT-L is 7.7% better than ResNeXt101-32x4d [58], using mIoU as the metric. VVT also shows a more favourable segmentation result than the transformer-based competitors such as the Swin Transformer. A similar phenomenon is observed if taking UPerNet [65] as the segmentation method. These results validate that the extracted features of VVT are also valuable for semantic segmentation, which benefits from the locality mechanism together with the global attention.

5.3 Ablation Study

Computational Overhead. We plot the GFLOPs growth rates with respect to the input image size on the right of Fig. 1. The growth rate of VVT (purple) is substantially lower than other transformer-based methods, and even slightly lower than ResNet [31]. However, theoretical GFLOPs may arguably not reflect real computational overhead. To further demonstrate the computational efficiency of Vicinity Attention, we compare GPU memory footprints of Vicinity Attention against recent efficient vision transformer methods [10], [13], [34], [39], [51] in Fig. 8.

TABLE 6. Analysis of locality constraint on CIFAR-100 [59] and ImageNet-1k [54].

Datasets	Method	Top-1 Acc(%)
	VVT w/o locality	82.13
CIFAR-100	VVT 1D locality	76.78
	VVT 2D locality	82.92
	VVT w/o locality	78.0
ImageNet-1k	VVT 1D locality	X
•	VVT 2D locality	79.4

All results are obtained under the same settings including feature dimension, number of heads *etc*. Note that although VVT, SOFT [13], Performer [10], Quad [34] and Linformer [39] all have linear complexity, their actual memory consumption may vary according to their specific algorithms.

From Fig. 8, we can make the following observations: (i) Our method consumes relatively more memory than Performer [10] and Linformer [39], as both methods are designed for 1D sequences and show inferior performance on vision tasks. (ii) Compared to efficient vision transformers, *i.e.*, PVTv2 [51], SOFT [13] and Quadtree [34], the memory consumption of Vicinity Attention grows notably slower, allowing inputs with much higher resolutions. (iii) The spatial reduction (sr) is a computation reduction technique proposed by PVT [53]. Specifically, it reduces the spatial dimensions of the key and value vectors in the self-attention module with convolution or pooling operations, thus the complexity of the self-attention computation is reduced. PVTv2 [51], SOFT [13], and Quadtree [34] all adopt the sr strategy to reduce computation, while the standard VVT directly calculates attention on the original sequence without sr. If we also integrate sr, the VVT_sr in Fig. 8 validates that the efficiency can be further improved with a spatial reduction ratio of 4. Finally, in Table. 8, we show memory footprints of the models with various attention modules that correspond to Table 7. In summary, this ablation study validates that VVT successfully mitigates the computational issue in the vision transformers.

Effect of Locality Constraint. The *Vicinity* locality mechanism is introduced in the self-attention module of VVT. We show its




Fig. 7: Qualitative results of semantic segmentation on ADE20K [60]. The results are generated by VVT-L based Semantic FPN [64].

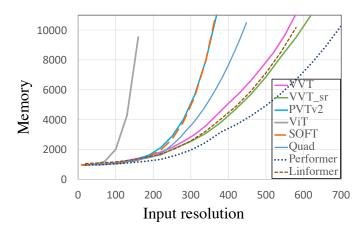


Fig. 8: Comparison of attention memory footprints growth rates between VVT and recent efficient transformer methods: PVTv2 [51], SOFT [13], Quadtree [34], Performer [10] and Linformer [39]. We set the feature dimension to 128 and the number of heads to 1 for all methods. Following their official implementation, the spatial reduction ratio is set as 8 on PVTv2 and SOFT, and 4 on Quadtree. For VVT_sr, we integrate a spatial reduction ratio of 4 into our VVT, which further improves efficiency.

effectiveness on the CIFAR-100 [59] and the ImageNet-1k [54] datasets in Table 6. Experiments are performed on the VVT-Tiny structure. We compare VVT with a variation without locality (denoted as VVT w/o locality) and the one with 1D locality based on cosFormer [12] (denoted as VVT 1D locality). As shown in the table, our VVT achieves the best performance among all the others on the CIFAR-100 dataset. By comparing the VVT w/o locality bias, the performance will drop critically. To further demonstrate its effectiveness on large-scale data, we also conduct the same ablation on ImageNet-1k. We observe that the model fails to converge with 1D locality which indicates that the 1D cosFormer cannot be trivially transplanted to 2D vision data. Finally, our VVT outperforms the VVT w/o locality by 1.2%, showing the efficiency of our linear locality attention.

Furthermore, we show the qualitative examples of Grad-CAM [52] from VVT and the competitors in Fig. 9. As shown, the locality mechanism encourages the tokens to assign higher attention to 2D neighbours, and hence the class-wise activations are more concentrated and accurately located on the target object regions of Grad-CAM. These results validate that the introduction of the 2D locality mechanism helps the VVT models generate more reliable object features, which tend to be beneficial in image classification and downstream tasks.

TABLE 7. Ablation of different attention choices. We fix the architecture to VVT-T and test different attention modules on CIFAR-100 and ImageNet-1k. cosFormer fails to converge under the same setting on ImageNet1K.

Dataset	Architecture	Attention	Memory	Top-1 Acc(%)
	VVT-T	GCNet [48]		66.34
	VVT-T	cosFormer [12]		76.78
	VVT-T	Performer [10]		79.86
CIFAR-100	VVT-T	Linformer [39]		80.95
	VVT-T	PVTv2 [51]		82.16
	VVT-T	Vanilla [1]		82.68
	VVT-T	Ours		82.92
	VVT-T	GCNet [48]		76.6
	VVT-T	cosFormer [12]		×
	VVT-T	Performer [10]		77.2
ImageNet-1k	VVT-T	Linformer [39]		79.1
-	VVT-T	PVTv2 [51]		79.3
	VVT-T	Vanilla [1]		80.0
	VVT-T	Ours		79.4

TABLE 8. Quantitative memory footprints of networks in table 7. All models have the same network structure except the attention module. All results are obtained with a batch size of 16 on a GPU with 32GB VRAM.

Resolutions	Vanilla	GCNet	cosFormer	Performer	Linformer	PVTv2	VVT
224^{2}	4.8	1.8	3.1	2.5	3.0	2.4	3.2
384^{2}	29.7	5.2	8.8	7.4	8.7	9.1	9.2
512^{2}	OOM	9.1	15.7	13.0	15.4	20.8	16.1

Comparison with Existing Attention Modules We compare with several existing self-attention methods: cosFormer [12], Performer [10], Linformer [39] PVTv2 [51] and vanilla self-attention [1] . For all methods, we adopt the VVT-Tiny network structure and only replace the attention block with competing attention modules for a fair comparison. All experiments are conducted using the same network configuration and training setting. We report results on the CIFAR-100 and the ImageNet1K in Table 7. As shown, on CIFAR-100 our Vicinity attention outperforms both the vanilla attention and all the alternative efficient methods. On ImageNet1K, we observe that cosFormer [12] fails to converge due to the false 1D locality. Compared to other efficient methods including GCNet [48], Performer [10], Linformer [39] and PVTv2 [51], VVT still achieves better classification result. Further, vanilla softmax attention [4] is 0.6% higher than our VVT but at a cost of substantially higher computational complexity (see Table. 8), which makes it implausible to extend to any larger models with pyramid structures. In Table. 8, we display the quantitative memory footprints of the aforementioned models in Table 7. All models share the same network structure except the attention module with a batch size of 16, allowing for a fair comparison of different attention mechanisms. Our VVT has linear complexity and similar memory footprints to existing




Fig. 9: We compare the class-wise attention maps of VVT against VVT w/o locality (VVT-wol in the figure), PVT [32] and ViT [4]. The attention maps are generated using Grad_CAM [52]. We observe that the activation of PVT and VVT w/o locality is more concentrated than ViT due to the fact that overlapping patch embedding or pyramid structure may also introduce locality. In VVT, we enforce 2D locality bias in terms of the attention module, so that the activation areas are more concentrated and appropriately located on the object.

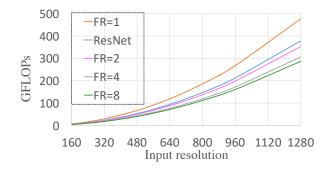


Fig. 10: GFLOPs of VVT using different feature reduction rates. When FR ratio is increased larger than 4, the growth ratio tends to be saturated.

TABLE 9. Results of VVT on CIFAR100 using different feature reduction ratio (FR). We empirically find that the FR = 2 leads to the best performance.

Method	Feature Reduction ratio	Top-1 Acc(%)
PVT [32]	-	81.67
VVT	FR=1	82.89
VVT	FR=2	82.92
VVT	FR=4	82.00
VVT	FR=8	80.60

linear attention methods, *i.e.*, cosFormer [12], Linformer [39] and Performer [10], whereas our performances on both datasets are superior. Finally, VVT has better memory efficiency than PVTv2 [51] and vanilla softmax attention [4].

Analysis of Vicinity Attention Block. In this section, we investigate the proposed Vicinity Attention Block from three perspectives: (1) we show that feature reduction attention (FRA) can significantly reduce computation without harming performance; (2) We validate that feature preserving connection (FPC) is effective to strengthen feature extraction ability; and (3) we report the effectiveness of FRA and FPC on an existing linear attention method. In summary, we demonstrate that FRA effectively reduces computational complexity and FPC preserves representation ability without causing degeneration of performance.

By FRA, we reduce the feature dimension to fulfill the assumption of $N \gg d$, which forces the computational complexity to approach linear. In Fig. 10, we ablate the computational cost under different feature reduction (FR) ratios. We can observe an obvious GFLOPs decrease when increasing the FR ratio from 1 to 2 (reducing the feature dimension by half). However, when the FR ratio further increases, the reduction tends to saturate. This is because the computational cost of the self-attention module is already significantly reduced and the remaining model parts dominate the computational overhead. Additionally, we ablate the performance under different FR ratios on the CIFAR-100 dataset. As shown in Table 9. When the FR ratio is small, the model retains a similar performance (i.e., 82.89% vs. 82.92%), indicating that the result is not affected. When the FR ratio increases to a number like 8, a clear performance drop is observed. As a trade-off, we set the FR ratio as 2 for our formal model settings.

TABLE 10. Results of VVT-tiny with and without feature preserving connection(FPC) on ImageNet-1k.

Method	FPC	Top-1 Acc(%)
VVT	×	77.9
VVT	\checkmark	79.4

TABLE 11. Results of integrating feature reduction attention (FRA) and feature preserving connection (FPC) with Performer [10] on ImageNet-1k.

Method	FRA&FPC	Top-1 Acc(%)
Performer [10]	×	77.2
Performer [10]	\checkmark	77.3

In the Vicinity Attention Block, FPC is added to compensate for reduced feature dimensions. Ablation of FPC is reported in Table 10. The results indicate that FPC effectively retains the original feature distribution, and improves the feature extraction ability of the Vicinity attention module even when the feature dimension is reduced.

To further demonstrate the effectiveness of Vicinity Attention Block, we integrate FRA and FPC with an existing linear attention method, *i.e.*, Performer [10]. As shown in Table 11, we attach the Performer attention block on VVT-T as a baseline. After integrating FRA and FPC, the computation is reduced while we

TABLE 12. Classification results on ImageNet-1k under the input scale 384×384 .

Method	Resolution	Param	GFLOPs	Top-1 Acc(%)
VVT-T	384^{2}	12.9	8.8	80.3
Swin-T [22]	384^2	29.0	14.0	82.2
CVT-21 [17]	384^2	32.0	24.9	83.3
VVT-S	384^2	25.5	16.5	83.4
Swin-S [22]	$\frac{384^2}{384^2}$	50.0	27.0	83.9
VVT-M		47.9	27.7	84.5
ViT-Base16 [4]	$384^2 \\ 384^2 \\ 384^2$	86.6	55.5	77.9
Swin-B [22]		88.0	47.0	84.5
VVT-L		61.8	31.8	84.7

can still observe an accuracy improvement (*i.e.*, 77.2% vs. 77.3%). It validates that our FRA and FPC yield performance gains in the existing linear attention approach.

Image Classification with Different Input Size Table 12 lists the performance of VVT with higher input resolution i.e., 384. Obviously, larger input resolution leads to better top-1 accuracy but requires larger computation. Compared to competing methods such as ViT [4], Swin [22] and CVT [17], VVT achieves better results with fewer parameters and a comparable computational overhead.

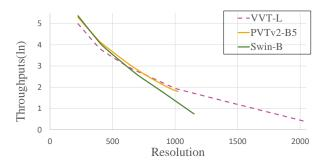


Fig. 11: Throughput-resolution curve. We take log of throughput for better readability since throughput differences saturate in the high-resolution regime.

Analysis of Overlapping Patch Embedding and Convolutional Feed-Forward. In standard VVT, we adopt the overlapping patch embedding module and Convolutional Feed-Forward proposed by Wang *et al.* [51]. Both modules may also contribute to locality bias and improve results [17]. Table 13 ablates our Vicinity Attention without these two modules, compared to existing methods under the same setting. As shown, we observe that without the contribution of the overlapping patch embedding and convolutional feed-forward, VVT also outperforms competing methods in both CIFAR-10 and ImageNet-1k which shows the efficacy of our attention method.

Throughput Fig. 11 illustrates actual image throughputs of the proposed VVT compared to PVTv2 [51] and Swin transformer [22]. We run the test on one local 2080 Ti GPU with 10 Gb memory. Since the theoretical computational complexity of Vicinity attention is $O(N(2d)^2 + 2d^2)$, in low resolution regime where sequence length N does not dominate the complexity, VVT shows a relatively slow speed compared to PVTv2 [51] and Swin [22]. When the input resolution is gradually increased, the VVT starts demonstrating better inference speed, while competing methods

TABLE 13. Results without Overlapping Patch embedding and Convolutional Feed-Forward. VVT-Tiny* indicates that we adopt the VVT-Tiny but use the vanilla patch embedding and Feed-Forward.

Method	CIFAR-10 Acc(%)	ImagNet Acc(%)
Deit-Tiny [55]	81.9	72.2
PVT-Tiny [53]	88.9	75.1
VVT-Tiny*	89.5	75.3

exhaust GPU memory in the high-resolution regime. In summary, due to the better overall efficiency curve we consider slightly increased time consumption in the low-resolution regime is a price worth paying for our better accuracy.

6 CONCLUSION

We have introduced Vicinity Vision Transformer (VVT), a general-purpose vision backbone that produces hierarchical feature representations through a pyramid structure. At its core, we propose Vicinity Attention, which introduces 2D locality into linear self-attention modules. We validate that the locality mechanism improves results and helps generate better class activation. Then, targeting the computational bottleneck of the linear attention, we propose a novel Vicinity Attention Block to further reduce computation. In addition, because VVT has linear complexity, it facilitates processing feature maps or input images with higher resolutions. The proposed VVT has been validated with strong performance on both image classification and semantic segmentation. Future work will be aimed at using neural architecture search to further improve upon architectures specifically designed for linear vision transformers.

REFERENCES

- A. Vaswani, N. Shazeer, N. Parmar, J. Uszkoreit, L. Jones, A. N. Gomez, Ł. Kaiser, and I. Polosukhin, "Attention is all you need," *Adv. in Neural Inf. Process. Syst.*, vol. 30, 2017.
- [2] T. Brown, B. Mann, N. Ryder, M. Subbiah, J. D. Kaplan, P. Dhariwal, A. Neelakantan, P. Shyam, G. Sastry, A. Askell, *et al.*, "Language models are few-shot learners," *Adv. in Neural Inf. Process. Syst.*, vol. 33, pp. 1877–1901, 2020.
- [3] J. Devlin, M.-W. Chang, K. Lee, and K. Toutanova, "Bert: Pretraining of deep bidirectional transformers for language understanding," arXiv:1810.04805, 2018.
- [4] A. Dosovitskiy, L. Beyer, A. Kolesnikov, D. Weissenborn, X. Zhai, T. Unterthiner, M. Dehghani, M. Minderer, G. Heigold, S. Gelly, J. Uszkoreit, and N. Houlsby, "An image is worth 16x16 words: Transformers for image recognition at scale," in *Int. Conf. Learn. Represent.*, 2021.
- [5] K. He, X. Chen, S. Xie, Y. Li, P. Dollár, and R. Girshick, "Masked autoencoders are scalable vision learners," in *Proc. of the IEEE/CVF Conf. Comput. Vis. Pattern Recognit. (CVPR)*, pp. 16000–16009, June 2022.
- [6] R. Ranftl, A. Bochkovskiy, and V. Koltun, "Vision transformers for dense prediction," in *Int. Conf. Comput. Vis.*, pp. 12179–12188, 2021.
- [7] Y. Tay, M. Dehghani, D. Bahri, and D. Metzler, "Efficient transformers: A survey," 2022.
- [8] Y. Xiong, Z. Zeng, R. Chakraborty, M. Tan, G. Fung, Y. Li, and V. Singh, "Nyströmformer: A Nystöm-based algorithm for approximating selfattention," in *Proc. of the AAAI Conf. on Artif. Intell*, vol. 35, 2021.
- [9] H. Peng, N. Pappas, D. Yogatama, R. Schwartz, N. A. Smith, and L. Kong, "Random feature attention," in *Int. Conf. Learn. Represent.*, 2021.
- [10] K. Choromanski, V. Likhosherstov, D. Dohan, X. Song, A. Gane, T. Sarlos, P. Hawkins, J. Davis, A. Mohiuddin, L. Kaiser, *et al.*, "Rethinking attention with performers," in *Int. Conf. Learn. Represent.*, 2021.
- [11] A. Katharopoulos, A. Vyas, N. Pappas, and F. Fleuret, "Transformers are RNNs: Fast autoregressive transformers with linear attention," in *Int. Conf. on Machine Learning*, pp. 5156–5165, 2020.

- [12] Q. Zhen, W. Sun, H. Deng, D. Li, Y. Wei, B. Lv, J. Yan, L. Kong, and Y. Zhong, "cosformer: Rethinking softmax in attention," in *Int. Conf. on Learn. Representations*, 2022.
- [13] J. Lu, J. Yao, J. Zhang, X. Zhu, H. Xu, W. Gao, C. Xu, T. Xiang, and L. Zhang, "SOFT: Softmax-free transformer with linear complexity," *Adv. in Neural Inf. Process. Syst.*, vol. 34, 2021.
- [14] K. Simonyan and A. Zisserman, "Very deep convolutional networks for large-scale image recognition," arXiv:1409.1556, 2014.
- [15] K. He, X. Zhang, S. Ren, and J. Sun, "Deep residual learning for image recognition," in *IEEE Conf. Comput. Vis. Pattern Recog.*, pp. 770–778, 2016.
- [16] A. Krizhevsky, I. Sutskever, and G. E. Hinton, "Imagenet classification with deep convolutional neural networks," *Adv. in Neural Inf. Process. Syst.*, vol. 25, 2012.
- [17] H. Wu, B. Xiao, N. Codella, M. Liu, X. Dai, L. Yuan, and L. Zhang, "Cvt: Introducing convolutions to vision transformers," in *Proc. of the IEEE/CVF Int. Conf. on Comput. Vis.*, pp. 22–31, 2021.
- [18] K. Han, A. Xiao, E. Wu, J. Guo, C. Xu, and Y. Wang, "Transformer in transformer," Adv. in Neural Inf. Process. Syst., vol. 34, 2021.
- [19] L. Yuan, Y. Chen, T. Wang, W. Yu, Y. Shi, Z.-H. Jiang, F. E. Tay, J. Feng, and S. Yan, "Tokens-to-token ViT: Training vision transformers from scratch on ImageNet," in *Proc. of the IEEE/CVF Int. Conf. on Comput. Vis.*, pp. 558–567, 2021.
- [20] Z. Dai, H. Liu, Q. Le, and M. Tan, "CoAtNet: Marrying convolution and attention for all data sizes," *Adv. in Neural Inf. Process. Syst.*, vol. 34, 2021.
- [21] A. Srinivas, T.-Y. Lin, N. Parmar, J. Shlens, P. Abbeel, and A. Vaswani, "Bottleneck transformers for visual recognition," in *Proc. of the IEEE/CVF Conf. Comput. Vis. Pattern Recognit.*, pp. 16519–16529, 2021.
- [22] Z. Liu, Y. Lin, Y. Cao, H. Hu, Y. Wei, Z. Zhang, S. Lin, and B. Guo, "Swin transformer: Hierarchical vision transformer using shifted windows," in *Int. Conf. Comput. Vis.*, 2021.
- [23] A. Vaswani, P. Ramachandran, A. Srinivas, N. Parmar, B. Hechtman, and J. Shlens, "Scaling local self-attention for parameter efficient visual backbones," in *Proc. of the IEEE/CVF Conf. Comput. Vis. Pattern Recognit.*, pp. 12894–12904, 2021.
- [24] P. Zhang, X. Dai, J. Yang, B. Xiao, L. Yuan, L. Zhang, and J. Gao, "Multiscale vision longformer: A new vision transformer for high-resolution image encoding," 2021.
- [25] X. Zhu, W. Su, L. Lu, B. Li, X. Wang, and J. Dai, "Deformable DETR: Deformable transformers for end-to-end object detection," in *Int. Conf. Learn. Represent.*, 2021.
- [26] Z. Xia, X. Pan, S. Song, L. E. Li, and G. Huang, "Vision transformer with deformable attention," in *Proc. of the IEEE/CVF Conf. Comput. Vis. Pattern Recognit.*, pp. 4794–4803, 2022.
- [27] H. Hu, Z. Zhang, Z. Xie, and S. Lin, "Local relation networks for image recognition," in *Proc. of the IEEE/CVF Int. Conf. on Comput. Vis.*, pp. 3464–3473, 2019.
- [28] P. Ramachandran, N. Parmar, A. Vaswani, I. Bello, A. Levskaya, and J. Shlens, "Stand-alone self-attention in vision models," *Adv. in Neural Inf. Process. Syst.*, vol. 32, 2019.
- [29] H. Zhao, J. Jia, and V. Koltun, "Exploring self-attention for image recognition," in *Proc. of the IEEE/CVF Conf. Comput. Vis. Pattern Recognit.*, pp. 10076–10085, 2020.
- [30] X. Wang, R. Girshick, A. Gupta, and K. He, "Non-local neural networks," in *Proc. of the IEEE Conf. Comput. Vis. Pattern Recognit. (CVPR)*, June 2018.
- [31] K. He, X. Zhang, S. Ren, and J. Sun, "Deep residual learning for image recognition," in *Proc. of the IEEE Conf. Comput. Vis. Pattern Recognit.*, pp. 770–778, 2016.
- [32] W. Wang, E. Xie, X. Li, D.-P. Fan, K. Song, D. Liang, T. Lu, P. Luo, and L. Shao, "Pyramid vision transformer: A versatile backbone for dense prediction without convolutions," in *Proc. of the IEEE/CVF Int. Conf. on Comput. Vis. (ICCV)*, pp. 568–578, October 2021.
- [33] X. Chu, Z. Tian, Y. Wang, B. Zhang, H. Ren, X. Wei, H. Xia, and C. Shen, "Twins: Revisiting the design of spatial attention in vision transformers," *Adv. in Neural Inf. Process. Syst.*, vol. 34, 2021.
- [34] S. Tang, J. Zhang, S. Zhu, and P. Tan, "Quadtree attention for vision transformers," arXiv:2201.02767, 2022.
- [35] R. Child, S. Gray, A. Radford, and I. Sutskever, "Generating long sequences with sparse transformers," arXiv:1904.10509, 2019.
- [36] I. Beltagy, M. E. Peters, and A. Cohan, "Longformer: The long-document transformer," arXiv:2004.05150, 2020.
- [37] N. Kitaev, Ł. Kaiser, and A. Levskaya, "Reformer: The efficient transformer," in *Int. Conf. Learn. Represent.*, 2020.

- [38] G. Daras, N. Kitaev, A. Odena, and A. G. Dimakis, "SMYRF: Efficient attention using asymmetric clustering," *Adv. in Neural Inf. Process. Syst.*, vol. 33, pp. 6476–6489, 2020.
- [39] S. Wang, B. Z. Li, M. Khabsa, H. Fang, and H. Ma, "Linformer: Selfattention with linear complexity," arXiv:2006.04768, 2020.
- [40] Z. Shen, M. Zhang, H. Zhao, S. Yi, and H. Li, "Efficient attention: Attention with linear complexities," in *Proc. of the IEEE/CVF Winter Conf. on Appl. of Comput. Vis.*, pp. 3531–3539, 2021.
- [41] A. Ali, H. Touvron, M. Caron, P. Bojanowski, M. Douze, A. Joulin, I. Laptev, N. Neverova, G. Synnaeve, J. Verbeek, et al., "XCiT: Crosscovariance image transformers," Adv. in Neural Inf. Process. Syst., vol. 34, 2021.
- [42] J. Wang, Y. Zhong, Y. Dai, S. Birchfield, K. Zhang, N. Smolyanskiy, and H. Li, "Deep two-view structure-from-motion revisited," in *Proceed*ings of the IEEE/CVF Conf. Comput. Vis. Pattern Recognit. (CVPR), pp. 8953–8962, June 2021.
- [43] X. Cheng, Y. Zhong, Y. Dai, P. Ji, and H. Li, "Noise-aware unsupervised deep lidar-stereo fusion," in CVPR, 2019.
- [44] X. Chu, B. Zhang, Z. Tian, X. Wei, and H. Xia, "Do we really need explicit position encodings for vision transformers?," *arXiv preprint* 2102.10882v1, 2021.
- [45] K. Clark, U. Khandelwal, O. Levy, and C. D. Manning, "What does BERT look at? An analysis of BERT's attention," arXiv:1906.04341, 2019.
- [46] O. Kovaleva, A. Romanov, A. Rogers, and A. Rumshisky, "Revealing the dark secrets of BERT," arXiv:1908.08593, 2019.
- [47] H. Minkowski, Geometrie der zahlen, vol. 40. Teubner, 1910.
- [48] Y. Cao, J. Xu, S. Lin, F. Wei, and H. Hu, "Gcnet: Non-local networks meet squeeze-excitation networks and beyond," in *Proc. of the IEEE/CVF Int. Conf. on Comput. Vis. (ICCV) Workshops*, Oct 2019.
- [49] J. Hu, L. Shen, and G. Sun, "Squeeze-and-excitation networks," in Proc. of the IEEE Conf. Comput. Vis. Pattern Recognit., pp. 7132–7141, 2018.
- [50] A. Hassani, S. Walton, J. Li, S. Li, and H. Shi, "Neighborhood attention transformer," arXiv:2204.07143, 2022.
- [51] W. Wang, E. Xie, X. Li, D.-P. Fan, K. Song, D. Liang, T. Lu, P. Luo, and L. Shao, "PVT v2: Improved baselines with pyramid vision transformer," *Computational Visual Media*, vol. 8, no. 3, pp. 1–10, 2022.
- [52] R. R. Selvaraju, M. Cogswell, A. Das, R. Vedantam, D. Parikh, and D. Batra, "Grad-CAM: Visual explanations from deep networks via gradient-based localization," in *Proc. of the IEEE Int. Conf. on Comput. Vis.*, pp. 618–626, 2017.
- [53] W. Wang, E. Xie, X. Li, D.-P. Fan, K. Song, D. Liang, T. Lu, P. Luo, and L. Shao, "Pyramid vision transformer: A versatile backbone for dense prediction without convolutions," in *Int. Conf. Comput. Vis.*, pp. 568– 578, 2021.
- [54] J. Deng, W. Dong, R. Socher, L.-J. Li, K. Li, and L. Fei-Fei, "ImageNet: A large-scale hierarchical image database," in *IEEE Conf. Comput. Vis. Pattern Recog.*, pp. 248–255, 2009.
- [55] H. Touvron, M. Cord, M. Douze, F. Massa, A. Sablayrolles, and H. Jégou, "Training data-efficient image transformers and distillation through attention," arXiv:2012.12877, 2021.
- [56] J. Xu, Y. Pan, X. Pan, S. Hoi, Z. Yi, and Z. Xu, "RegNet: Self-regulated network for image classification," arXiv:2101.00590, 2021.
- [57] J. Yang, C. Li, P. Zhang, X. Dai, B. Xiao, L. Yuan, and J. Gao, "Focal self-attention for local-global interactions in vision transformers," arXiv:2107.00641, 2021.
- [58] S. Xie, R. Girshick, P. Dollár, Z. Tu, and K. He, "Aggregated residual transformations for deep neural networks," in *CVPR*, 2017.
- [59] A. Krizhevsky, "Learning multiple layers of features from tiny images," tech. rep., University of Toronto, 2009.
- [60] B. Zhou, H. Zhao, X. Puig, S. Fidler, A. Barriuso, and A. Torralba, "Scene parsing through ADE20K dataset," in *IEEE Conf. Comput. Vis. Pattern Recog.*, pp. 633–641, 2017.
- [61] D. P. Kingma and J. Ba, "Adam: A method for stochastic optimization," in Int. Conf. Learn. Represent., 2015.
- [62] I. Loshchilov and F. Hutter, "SGDR: Stochastic gradient descent with warm restarts," in *Int. Conf. Learn. Represent.*, 2017.
- [63] I. Radosavovic, R. P. Kosaraju, R. Girshick, K. He, and P. Dollár, "Designing network design spaces," in *IEEE Conf. Comput. Vis. Pattern Recog.*, 2020.
- [64] A. Kirillov, R. Girshick, K. He, and P. Dollár, "Panoptic feature pyramid networks," in *Proc. of the IEEE/CVF Conf. Comput. Vis. Pattern Recognit.*, pp. 6399–6408, 2019.
- [65] T. Xiao, Y. Liu, B. Zhou, Y. Jiang, and J. Sun, "Unified perceptual parsing for scene understanding," in *Proc. of the European Conf. on Comput. Vis.* (ECCV), pp. 418–434, 2018.

JOURNAL OF LATEX CLASS FILES, VOL. 14, NO. 8, AUGUST 2015



Weixuan Sun Weixuan Sun is a Ph.D student at the Australian National University(ANU), Canberra, Australia. He received the double B.E. degrees in Mechatronics engineering and Mechanics engineering from ANU and Beijing Institute of Technology, Beijing, China. During his Ph.D he joined Sensetime research as a intern to work on Multi-Modal learning. His research interests include weakly-supervised segmentation and efficient transformer.



Kaihao Zhang Kaihao Zhang is pursuing the Ph.D. degree with the College of Engineering and Computer Science, The Australian National University, Canberra, ACT, Australia. His research interests focus on computer vision and deep learning. He has more than 30 referred publications in international conferences and journals, including CVPR, ICCV, ECCV, NeurIPS, AAAI, ACMMM, IJCV, TIP, TMM, etc.



Zhen Qin Zhen Qin is a researcher from Sensetime. He received his B.S. degree in mathematics and applied mathematics from Fudan University in 2017 and his M.S. degree in applied statistics from Tsinghua University in 2020. His current research areas are Efficient Network Design and Transformer.



Nick Barnes Nick Barnes is a Professor with the School of Computing at the Australian National University. He received his B.Sc. (Hons) degree and PhD in Robotic Vision from the University of Melbourne, in 1994 and 1999. With NICTA, 2003-16, and CSIRO, he was a Senior Principal Researcher and led the Computer Vision Research Group. He has best paper awards and nominations including from CVPR, Robotics and Systems Science, IROS, and DICTA.



Hui Deng Hui Deng is a Ph.D student at the Northwestern Polytechnical University(NWPU).He received the B.E. degree and M.E degree from Northwestern Polytechnical University Xi'an, China in 2019 and 2022 resprctively. During his Ph.D he joined sensetime research as a research intern to work on MultiModal Machine Learning. His current research interests including gernerative models, non-rigid structure from motion and depth estimation.



Stan Birchfield Stan Birchfield is a Principal Research Scientist and Senior Research Manager. from NVIDIA. He remains an adjunct faculty member at Clemson. He conducted research at Microsoft, was the principal architect of a commercial product at a startup company in the Bay Area, co-founded a startup with collaborators at Clemson, and consulted for various companies. He has authored or co-authored more than 100 publications and a textbook on image processing and analysis. He regularly serves on the pro-

gram committees and editorial boards of various leading conferences and journals in computer vision and robotics. He received his Ph.D. in electrical engineering, with a minor in computer science, from Stanford University.



Jianyuan Wang Jianyuan Wang is currently a DPhil student in the Visual Geometry Group, University of Oxford. He achieved his B.E. degree with first-class honors from the Australian National University in 2019. He serves as the reviewer for TPAMI, ICLR, CVPR, ICCV, and so on. His research interests include visual geometry and generative modelling.



Lingpeng Kong Lingpeng Kong is an assistant professor in the Department of Computer Science at the University of Hong Kong (HKU), and a co-director of the HKU NLP Lab. His work lies at the intersection of natural language processing (NLP) and machine learning (ML), with a focus on representation learning, structured prediction, and generative models. Before joining HKU, he was a research scientist at Google DeepMind. He obtained his Ph.D. from School of Computer Science, Carnegie Mellon University.



Yi Zhang Yi Zhang is currently a computer vision researcher at SenseTime. He received his M.S. degree in advanced computer science from the University of Birmingham(UOB), Birmingham, UK, in 2019. His research interests include deep learning, computer vision and object detection, especially dense pedestrian detection, cross-modality object detection, and 3D reconstruction.



Yiran Zhong Yiran Zhong is currently a principal investigator in Shanghai AI Laboratory. He received a Ph.D. degree of Engineering from The Australian National University, in 2021 and a M.Eng with the first class honor in information and electronics engineering from The Australian National University, in 2014. His research interests include self-supervised learning, visual geometry learning, multimodality leaning, machine learning, and natural language processing. He won the ICIP Best Student Paper Award in 2014.